

VSP[®] Provider Reference Manual

Check out the Manuals on VSPOnline.

Note: This manual remains the sole and exclusive property of VSP. The information contained in this manual is confidential and proprietary, and the VSP network provider is granted a limited personal and nontransferrable license for use of the content of this manual during participation on the VSP network. The contents of this manual may not be used, copied, and/or reproduced for any other purpose, or disclosed and/or disseminated to any third party for any purpose whatsoever, without the prior written consent of VSP. If, for any reason, the manual recipient no longer participates on the VSP network, the doctor hereby agrees, and is directed, to immediately destroy this manual, all copies, and any and all amendments and addenda that may be issued by VSP from time to time.

WELCOME TO VSP	3
SCOPE OF THE MANUAL	4
CONTACTING VSP	5
GLOSSARY	7
ELIGIBILITY AND AUTHORIZATION	10
DETERMINING A PATIENT'S ELIGIBILITY	10
SUBMITTING CLAIMS/TIMELINESS	
CLAIM APPEALS	
COORDINATION OF BENEFITS	
DETERMINING AND APPLYING BENEFITS	
COB ROUTINE SECONDARY ALLOWANCES	32
COB CLIENT EXCEPTION RULES	
SUBMITTING COB CLAIMS	
COB RESOURCES	
PLANS AND COVERAGES	
PLANS AND COVERAGES	40
VSP SIGNATURE PLAN®	
VSP Access Plan® & VSP Access Indemnity Plansm	45
CONTACT LENS BENEFITS	
VSP Access Plan® & VSP Access Indemnity Plansm	56
VSP INTEGRATED PRIMARY EYECARE PROGRAM SM	
VSP PRIMARY EYECARE PLANSM	
VSP DIABETIC EYECARE PLUS PROGRAM SM	
VSP EASYOPTIONS	
VSP ELEMENTS PROGRAM®	
VSP EXAM PLUS PLANSM AND VSP EXAM PLUS WITH ALLOWANCES PLANSM	
LASER VISIONCARE SM PROGRAM	
Low Vision	
SAFETY EYECARE PLAN	
PROTEC SAFETY® PLAN	
COMPUTER VISIONCARE SM PLAN	
VISION THERAPY	
INTERIM BENEFITSREPAIR/REPLACE BENEFITS	
RETINAL SCREENING	
SUNCARE ENHANCEMENT	
EYE EXAMS	
LEVELS OF SERVICE	
PEDIATRIC EYE EXAMS	
SUPPLEMENTAL TESTING	
EXAM DOCUMENTATION	
MEDICAL-RECORD DOCUMENTATION	
CONTACT LENS CASE MANAGEMENT PROCEDURES	
CLINICAL PRACTICE GUIDELINES (ALGORITHMS)	
DISPENSING & PATIENT LENS ENHANCEMENTS	
	_
USING OUR CONTRACT LAB SYSTEMUSING OUR CONTRACT LAB SYSTEM (AL, AR, FL, GA, KS, ME, MO, NJ, OH, OR, PA, TX,	175 VA VT and WV
ONLY)	
VSP® In-Office Finishing Program	179
NATIONAL CONTRACT LAB LIST	
PATIENT LENS ENHANCEMENT FEES INSTRUCTIONS	
PATIENT LENS ENHANCEMENT EXPLANATIONS	

VSP® PROVIDER REFERENCE MANUAL

SALES TAX	198
PRODUCT INDEX	199
PROPRIETARY LENS AND FRAME	402
DOCTOR IN-OFFICE LENS ENHANCEMENTS	406
PROVIDING FRAMES	408
FRAME COMPANIES/LINES	411
FIRST-TIME DOCTOR REDOS	416
CLIENT DETAILS	419
ANTHEM BLUE CROSS	419
ARCTIC SLOPE	421
BCBSM-MESSA (Blue Cross Blue Shield of Michigan - MESSA)	423
CENTERPOINT ENERGY	427
CLOUD PEAK ENERGY LLC CLIENT DETAILS	428
COVENTRY HEALTH CARE OF VIRGINIA, COVENTRY HEALTH CARE OF WEST VIRGINIA, COVENTRY	Y HEALTH AND
LIFE INSURANCE COMPANY	429
ELECTIVE CONTACT LENS COPAYMENT EXCEPTION CLIENTS	431
ELECTIVE CONTACT LENS COVERED IN FULL EXCEPTION CLIENTS	433
HEXCEL CORP CLIENTS DETAILS (UTAH EMPLOYEES ONLY)	434
HOMETOWN HEALTH PLAN INTEGRATED PRIMARY EYECARE	435
IDAHO POWER COMPANY CLIENT DETAILS	437
L3 TECHNOLOGIES	438
NV ENERGY CLIENT DETAILS	
POST-CATARACT ENHANCEMENT CLIENTS	
PRINCIPAL FINANCIAL GROUP	441
RAYTHEON COMPANY	
TELEPHONE AND DATA SYSTEMS INC. (TDS)	
THE GREENBRIER COMPANIES INC	
Tucson Electric Power	
Union Benefits Trust	
UNITED PARCEL SERVICE (UPS)	
VSP GLOBAL® CLIENT DETAILS	
VULCAN MATERIALS CLIENT DETAILS (ALABAMA EMPLOYEES ONLY)	
POLICIES	
BUSINESS CONTINUITY PLAN	
COMPLAINTS AND GRIEVANCES	
CREDENTIALING AND RECREDENTIALING	
INSURANCE, LICENSURE AND CERTIFICATION	
MEDICAID & MEDICARE COMPLIANCE	
OFFICE STANDARDS	
PROVIDER DISPUTE RESOLUTION PROCEDURE	
PATIENTS' RIGHTS AND RESPONSIBILITIES	
SERVICES SUBJECT TO REVIEW/AUDIT	
QUALITY ASSURANCE PROGRAM	
QUALITY MANAGEMENT PROGRAM	
EYE HEALTH MANAGEMENT PROGRAM®	
REIMBURSEMENT	
USE OF THE VSP® NAME AND LOGO	
VSP's PRIVACY COMMITMENT	
VSP's FRAUD, WASTE AND ABUSE POLICY	
VSP ELECTRONIC FUNDS TRANSFER AND EXPLANATION OF PAYMENT POLICIES	
VSP SAVINGS STATEMENT	
VSP SIGNATURE PLAN® LENS ENHANCEMENTS CHART	499

WELCOME TO VSP

Welcome to VSP® Vision Care. We're committed to providing access to high-quality, affordable eye care, and eyewear. Partnering with 38,000 network doctors and 85 million members worldwide, our focus is creating value for patients and opportunities for VSP network doctors.

©2019 Vision Service Plan. All rights reserved. VSP and VSP Global are registered trademarks of Vision Service Plan.

This material is confidential, intended for the use by VSP doctors only. The contents may not be shared with any unauthorized person. This manual is the property of VSP.

SCOPE OF THE MANUAL

Use this manual in combination with your patient's Patient Record Report. If you participate in other VSP networks, we'll provide those manuals to you.

The **VSP Provider Reference Manual** contains guidelines for your partnership with VSP. The core sections and their contents are:

- **Eligibility and Authorization:** Processes for verifying patient eligibility for VSP coverage, determining which benefits apply, and submitting claims for reimbursement.
- **Plans and Coverages:** Covered services and administration of Vision Service Plan® eyecare plans.
- **Eye Exams:** Standard exam and supplemental test procedures for children and adults. Also includes processes for documentation requirements and referrals.
- Dispensing and Patient Lens Enhancements: Procedures for dispensing spectacle lenses and frames to patients. Also explains the use of contract labs and how to administer a necessary redo.
- Client Details: Specifics about benefits, coordination of benefits, and reimbursement.
- **Policies:** A listing of VSP's policies and procedures for quality management, reimbursement, office standards, advertising, and safety.

Tools for Locating Information

The **Table of Contents**, lists the main manual topics by section.

The Glossary, located in the back of the manual, provides an alphabetical listing of common terms used throughout this manual. A concise definition is provided for each term.

CONTACTING VSP

Contacting VSP by Phone and Email

Service	Number	Notes
Provider Services	800.615.1883	Representatives are available to answer questions from:
		Monday - Friday 5:00 a.m. to 8:00 p.m. PST Saturday - 7:00 a.m. to 8:00 p.m. PST Sunday - 7:00 a.m. – 8 p.m. PST
		You may also refer VSP members to vsp.com. After dialing, you'll be greeted by our Interactive Voice Response (IVR) system. After the salutation, you may reach a representative by selecting from the following options:
1		Press 1: Eligibility and authorization information
		Press 2: All other inquiries
Provider Relations	providernetworkd	Provider Relations will answer the following questions:
	evelopment@ vsp.com	Becoming a VSP Provider, revenue generating opportunities and training opportunities for doctors and staff.
		Credentialing/recredentialing and updating practice information.
Member Services (Patients)	800.877.7195	Representatives are available to answer questions from patients:
		Monday - Friday 5:00 a.m. to 8:00 p.m. PST Saturday - 7:00 a.m. to 8:00 p.m. PST Sunday - 7:00 a.m. – 8 p.m. PST
		You may also refer VSP members to vsp.com.

Contacting VSP by Mail

Correspondence	In-Network Claims	Out-of-Network Claims
VSP	VSP	VSP
PO Box 997100	PO Box 385020	PO Box 358018
Sacramento, CA 95899-7100	Birmingham, AL 35238-5020	Birmingham, AL 35238-5018

Ordering Supplies and Forms

SHIPPING TIME

Most shipments will be sent UPS ground. Please allow the appropriate time for shipment. If you need faster delivery, please make note of the priority on your request.

ORDERING ONLINE

You may order supplies through VSPOnline on eyefinity.com.

ORDERING BY PHONE

Call the Provider Services Support Line at 800.615.1883.

GLOSSARY

Acute EyeCare	A VSP product covering patients who need urgent care.
Administrative Simplification	Administrative Simplification, or Title II of the Health Insurance Portability and Accountability Act (HIPAA), will standardize specific electronic transactions used in the healthcare industry. This requires protecting patient privacy and ensuring the security, integrity and authenticity of health information.
Algorithm	In this context, a step-by-step description of the suggested procedure for monitoring and/or treating certain conditions. Algorithms are intended to provide guidance only; they never replace a doctor's professional judgment.
Allowance	The maximum amount, in dollars, we will pay toward a certain service.
Authorization	The process of making sure a patient's eyecare may be covered by VSP. Authorization doesn't guarantee payment for a service.
Benefit	In this context, the type and amount of coverage for a service.
Birthday Rule	A way to determine the primary vision plan for dependent children covered by more than one plan. In this case, the primary plan is the one held by the parent whose birthday comes first in the calendar year.
Claim	A healthcare provider's request to a health plan for payment and the necessary accompanying information.
CMS-1500	Formerly HCFA-1500. A federally approved claim form used to record the patient's condition and bill for services rendered.
Coordination of Benefits	Also called COB. The process of coordinating multiple plans for a single patient visit.
Contract Lab	An optical lab that has signed a contract with us to make lenses for our patients.
Copay	Payment collected from a patient before services are given. Copays vary between plans, clients and levels of coverage.
Coverage	A term showing that the cost of a certain service provided to a patient will be reimbursed by us in part or in full.
CPT Code	"Current Procedural Technology Code." An identifying code and descriptive term used to report services and procedures.
Credentialing	The process of ensuring our doctors meet standards including current licensing and board certification, as applicable.
Diabetic Eyecare Program	A VSP product that provides medical eyecare services for patients with Type 1 diabetes.
Dispensing	The process of providing materials, such as lenses, frames and contact lenses to patients.
Eligibility	Whether a patient can get VSP benefits.
Encounter Data	Detailed patient demographic, health and health insurance information collected from a CMS-1500 claim form.
Fee-For-Service Plan (FFS)	Health coverage in which doctors and other providers receive a fee for each service such as an office visit, test, procedure or other healthcare service. The plan will either pay the medical provider directly or reimburse the patient for covered services after the patient has paid the bill and filed an insurance claim. Patients can get medical care from doctors they choose.
First-Time Redo	The one-time remaking of a lens that falls within our first-time redo policy.
Frame Overage	The dollar amount patients must pay when they choose a frame whose cost exceeds both the patient's wholesale and retail frame allowance.

Gender Rule	A way to designate a primary vision plan for dependent children covered by more than one vision plan. In this case, the father usually holds the primary plan.
Half-Pair Lens enhancement	Typically refers to a patient lens enhancement when the doctor or patient requests the enhancement on only one lens, rather than a pair of prescription lenses.
HCPCS	HCFA's Common Procedure-Coding System. A list of descriptive terms and identifying codes for reporting medical services given by healthcare providers.
Health Maintenance Organization (HMO)	A type of health plan that provides care through a network of doctors in particular geographic or service areas. HMOs coordinate the healthcare services patients receive.
HEDIS	Healthcare Effectiveness Data and Information Set. A set of standardized measures designed to assess health plan performance.
HIPAA	The Health Insurance Portability and Accountability Act (HIPAA) is federal legislation intended to improve the portability and continuity of health benefits, to ensure greater accountability for healthcare fraud and to simplify administering health insurance.
Independent Lab	An optical lab not under contract with us.
Interim Benefit	A supplemental benefit (offered by some VSP clients) that covers services before the patient's next eligibility date. Interim benefits particularly apply when there are significant changes in the patient's prescription.
IVR	Interactive Voice Response. This is our automated system allowing doctors to access patient eligibility and coverage by phone.
Laser VisionCare	A VSP eyecare plan offering coverage for laser procedures.
Lens Enhancements	Cosmetic lens features or enhancements. Patients pay the Patient Copay unless their plans cover that enhancement. Examples of lens enhancements include tints, polycarbonate and anti-reflective coatings.
Medical Record Review	Patient medical records are submitted to VSP and reviewed by OD/MD auditors who verify the exam and treatment for each patient follows established criteria and is properly documented.
Member	A person enrolled in a VSP plan who is the primary insured.
NCQA	National Committee for Quality Assurance. This is an independent, not-for-profit organization setting health plan accreditation standards.
Order of Benefits	The sequence in which benefits are exhausted, beginning with primary plans, secondary plans and then numerically succeeding plans.
Overage	Amount the patient pays the doctor (in addition to the copay) for services and products not covered by any plan.
Medical Record Review	Patient medical records are submitted to VSP and reviewed by OD/MD auditors who verify the exam and treatment for each patient follows established criteria and is properly documented.
PCP	Primary Care Physician. The doctor the patient usually visits.
Preferred Provider Organization (PPO)	A fee-for-service option where a member can choose plan-selected providers who have agreements with the plan. When a member uses a PPO provider, they pay less money out-of-pocket for medical service than when they use a non-PPO provider.

Primary Coverage	In coordination of benefits, the primary coverage is held by the person whose benefits will be exhausted before benefits from secondary and other plans are used.
Primary EyeCare	A VSP product that provides supplemental medical eyecare services for the detection, treatment and management of ocular and/or systemic conditions that produce ocular or visual symptoms.
Primary Plan	The plan held by the person whose benefits are exhausted first, following the order of benefits.
Referral	The process doctors use to direct patients to consult with another doctor.
Reimbursement	Money paid to doctors for covered services.
Explanation of Payment (EOP)	A statement explaining service payments and adjustments included in VSP doctor reimbursements. Also called an Explanation of Benefits (EOB) or Remittance Advice (RA).
Schedule of Allowances	A list of services patients are covered for, and the amounts to which patients are covered, according to their plans.
Secondary Allowance	The amount available for each benefit when VSP is the secondary plan.
Secondary Coverage	In coordination of benefits, secondary coverage is held by the person whose benefits are used after benefits from the primary plan have been exhausted.
Secondary Plan	The plan held by the person whose benefits are used after primary plan benefits have been used.
Service for Service	The secondary allowance is applied first to the same service or product of the primary plan (exam to exam, lens to lens, frame to frame, etc.). Any benefit amounts remaining after applying the allowance to a like benefit can be used for other services.
Service Verification	The process for making sure a service is covered and we'll reimburse you for that service before you give that service. You'll be notified which services need special processing to obtain a case number.
U&C U&C Fees	Usual and Customary Fees. These are a doctor's standard, unmodified charges for given services.
VDT	Video Display Terminal. This term is used mainly when talking about our VDT VisionCare plan.
VSP Network Doctor	An optometrist or ophthalmologist who's signed a contract to take part in our doctor network.

ELIGIBILITY AND AUTHORIZATION

DETERMINING A PATIENT'S ELIGIBILITY

Authorizing Coverage and Benefits

Before providing services, make sure your patient is eligible for benefits by retrieving an authorization. At that time, you'll get information about your patient's plan, coverage, and current benefit eligibility. You'll also get a unique authorization number for your patient. Remember: an authorization number **doesn't** guarantee payment. Review any comments or notations at the bottom of the Patient Record Report to confirm patient eligibility. Confirmation is required to show that the services and materials provided meet our plan requirements before issuing payment.

Obtaining an Authorization Number

There are two ways to get it:

1. **eClaim:** Log onto eyefinity.com, go to the elnsurance tab or select Get Authorizations & Check Eligibility.

Click **Member Search**. Enter any one of the following valid search combinations:

- Full Member ID only.
- Last 4 SSN, member last name, and member first name.
- Last 4 SSN, member last name, member first name, and date of birth (DOB).
- Last 4 SSN, member last name, and DOB.

Quick Tip: Enter more information for best results.

Important! Make sure you choose the correct member and patient prior to issuing an authorization. If you're not sure which member to choose, call VSP at **800.615.1883** for assistance.

2. **Customer Service:** Call VSP at **800.615.1883**. Select "1" to use our automated phone system. Or, you can talk with a Customer Service representative who'll check the patient's current eligibility, provide plan information, and issue an authorization number.

Important! Authorizations are usually effective for 30 days from the issue date. You'll receive an 'Invalid Authorization' error message in eClaim if you submit a claim for a date of service not within the effective dates. If this happens, obtain a new authorization valid for the date of service and resubmit.

When you contact us, please provide the following information:

- Member and patient's name
- Member and patient's DOB
- Date of service

- Last 4 digits of the member's SSN or the full client-assigned ID number
- Relationship to insured, if needed

Understanding Your Patient's Coverage

Refer to the Patient Record Report or the Lens Enhancements Charges Report for an explanation of your patient's coverage.

Important! Before ordering or providing services, tell your patients that they're responsible for payment of non-covered services and materials.

Member Vision Card

VSP patients have the ability to access and/or print a Member Vision Card from **vsp.com**, and may provide a card when visiting your practice for services.

Note: A Member Vision Card isn't required for services.

While the card will provide basic benefit/plan information, please don't rely on it solely for benefit coverage information. You must verify your patient's eligibility and obtain an authorization on **eyefinity.com**. To view what information is available on the card, please refer to the **Member Vision Card Quick Reference Guide**.

11/19

SUBMITTING CLAIMS/TIMELINESS

In most cases, we process claims that are received within 180 days of the date of service. Please note that when glasses are ordered, we won't receive a claim until the lab finishes the order and submits the claim to VSP.

Remember to bill your U&C fees on **all** claims. We'll pay the lesser of the billed amount or your assigned fee. To confirm claim status, visit eyefinity.com, or call VSP at **800.615.1883**.

A "clean" claim is a claim that can be processed without additional information from you, your patient, or someone else.

When any part of a claim is found to be false, VSP will deny payment for the entire claim. There is no entitlement to partial payment of a claim. Denial of the claim may occur when the claim is submitted or upon subsequent review during the course of an audit.

Dates of Service

When we request dates of service, we're looking for:

Exam: the date you performed your patient's eye exam.

Glasses: the date your patient ordered their glasses.

Contacts: the date the contact lens fitting and evaluation started. If you didn't perform a contact lens fitting and evaluation, use the date when contact lens materials were ordered by your patient.

Your Responsibility for Accuracy

It's **your** responsibility to get an authorization and ensure the information is accurate. Payment could be delayed if you submit a claim without an authorization number. An incorrect authorization number could result in claim denial and/or you may incur lab charges. Authorization numbers can't be transferred between claims.

When submitting claims, please complete all fields to accurately show the services you provided.

Important! You're responsible for all claims submitted by you, your employees, and agents of your practice.

Please remember you can't disclose any information about your patient to any other person or organization without the written consent of your patient, legal guardian, parent, or his/her authorized representative unless:

- your patient is unable to give written consent, or
- state or federal law requires disclosure.

Encounter Data Reporting

Standard procedure requires you to collect and report encounter data, which is specific patient information that serves the purposes stated below:

- Supports the role of optometrists as healthcare providers.
- Meets reporting guidelines required by regulatory agencies.
- Documents the efficiency, quality, and cost effectiveness of care provided.
- Demonstrates the value of vision care in treating and managing diseases, as well as maintaining overall good health.

Eye Health Management Program Data Requirement

The VSP Eye Health Management Program focuses on early detection and aids in the treatment and coordination of care for eye and related health conditions. It integrates data collected through VSP providers with the healthcare system in a HIPAA-compliant manner.

Doctors are required to report Eye Health Management patient conditions through eClaim on **eyefinity.com**, practice management software, or paper claims. Eye Health Management reporting is monitored as part of the Quality Assurance (QA) Program and results are provided in the QA Review Summary.

When you report patient conditions, VSP can demonstrate to clients, health plans, and disease management companies the full scope of services that you provide, and reinforce the role of vision care as a key component of a wellness program. VSP also helps health plans to increase their quality ratings by demonstrating that members with diabetes are receiving annual dilated retinal exams. VSP also uses this information to direct patients with diabetes back to your office annually for their dilated eye exam.

The Patient Record Report also includes Eye Health Management information and links to patient education fliers for patients with diabetes, hypertension, or high cholesterol. Use this information to educate your patients and demonstrate that your role in their care may include more than an annual eye exam.

REIMBURSEMENT OPPORTUNITY

By reporting chronic health conditions to VSP, we'll reimburse* you for the additional education and services you provide to patients.

For each patient identified, you can earn:

- \$5 for reporting diabetes and/or diabetic retinopathy.
- \$2 for reporting hypertension and/or high cholesterol.

Note: Payment won't exceed \$5 and isn't cumulative. If a \$5 condition and a \$2 condition are checked, then \$5 is paid. If two \$2 conditions are checked, \$2 is paid. The patient's medical record must include the applicable condition that is submitted on a claim.

*Additional reimbursement only applies to VSP Signature Plan® and VSP Choice Plan® claims billed with one of the following exam codes: 92002, 92004, 92012, 92014, S0620, or S0621.

Patient condition reporting just got easier. Follow these three simple steps.

- Before seeing the patient, print the Patient Record Report or place an Eye Health Management sticky note on each patient file. You can order free sticky notes to help you track and report patient conditions through the Supply Request Form on VSPOnline at eyefinity.com
- During the exam, check the appropriate patient condition box(es) on the Patient Record Report or an Eye Health Management sticky note.
- When submitting a claim, check the appropriate box(es) or enter diagnosis codes, using the information on the Patient Record Report or an Eye Health Management sticky note.

Note: The Patient Record Report now includes an Eye Health Management section, making it even easier to collect and report patient conditions.

CHECK THE APPROPRIATE BOXES IN ECLAIM.

Patient Conditions

Check the patient's conditions (diabetes, diabetic retinopathy, hypertension, high cholesterol) using the check boxes on eClaim or diagnosis codes. Report glaucoma, age-related macular degeneration, and other conditions using diagnosis codes.

Quick tip: if you enter an equivalent diagnosis code, eClaim will check the box for you.

For all practice management systems, including OfficeMate®/ExamWRITER, you can report patient conditions using one or more of the applicable diagnosis codes.

Dilation

Choose Yes or No in the drop-down menu in eClaim when asked if dilation was performed. If dilation is not performed for a patient with diabetes, be sure to document the clinical rationale in the patient's medical record.

Primary Care Physician (PCP) Communication

Choose Yes or No in the drop-down menu when asked if the PCP Communication was completed. If you did not communicate with the PCP for a patient with diabetes, be sure to document the reason in the patient's medical record.

For more information on Eye Health Management visit **VSPOnline** at **eyefinity.com**, go to Programs, and click Eye Health Management Program.

Submitting a Claim Electronically

GLASSES

- Complete the Invoice Services page first to provide the material order details.
- Select a VSP contract lab.
- Click on Calculate HCPCS & Continue.
- Enter refractive error reason(s), then any additional diagnosis codes for any other medical conditions.
- Select the appropriate patient condition checkbox(es).
- Complete the Diagnosis & Services page by entering your U&C fees next to the correct CPT/HCPCS code.

CONTACT LENSES

- Select the type of contacts dispensed.
- Select the contact lens reason (see Contact Lens Plans in the "Plans & Coverages" section of this manual).
- If contact lens exam services (fitting and evaluation) were performed, include this in the correct drop-down box.
- Indicate the contact lens manufacturer
- Specify the contact lens brand
- Enter the number of boxes
- Specify the Modality
- Click on Calculate HCPCS
- Enter refractive error reason(s), then enter any additional diagnosis codes for other medical conditions.
- Select the appropriate patient condition checkbox(es).
- Complete the Diagnosis & Services page by entering your U&C fees next to the correct CPT/HCPCS code.

FLEXIBLE SPENDING ACCOUNT (FSA)

Some of our clients have asked us to collect and report patients' total FSA eligible out-of-pocket expenses to their flexible spending account vendors. For these patients, the Patient Record Report will indicate, "This patient may participate in a Flexible Spending Account (FSA) program."

You'll also notice a field titled FSA on eClaim to collect the patient's total FSA out-of-pocket expenses. This amount includes both the VSP out-of-pocket charges you calculated in Box 29 and any eligible charges for non-covered items you do not include on the VSP claim (like second pairs and contact lens solution). Report the total for the FSA after the secondary COB payment has been deducted from the patient's primary out-of-pocket charges.

Here's a list of common FSA eligible expenses, which is subject to change based on IRS regulations:

- Copays
- Lens enhancements
- Frame overages
- Contact lens overages
- Contact lens solution
- Additional prescription glasses not covered by the benefit
- Prescription sunglasses not covered by the benefit
- Plano sunglasses not covered by the benefit (if deemed medically necessary by the doctor)

Here's an example to help you calculate what should be entered in the FSA box for a patient who uses VSP benefits for glasses and pays for contact lenses, contact lenses services, and solution privately:

VSP copay	\$20
Frame overage (VSP prescription glasses)	\$50
Box 29: Total VSP Patient out-of-pocket expenses	\$70
85% of contact lens exam services (fitting and evaluation)private pay	\$100
Contacts (private pay)	\$150
Contact lens solution (private pay)	\$20
Total non-VSP out-of-pocket expenses	\$270
+ Total VSP out-of-pocket expenses (calculated above)	\$70
TOTAL eligible FSA (reported in FSA box)	\$340

Submitting a Claim on Paper

We primarily use two paper claim forms: the CMS-1500 form and the VSP Materials Invoice form. Please refer to the CMS-1500 Claim Form Quick Reference Card and the Materials Invoice Quick Reference Card in the Tools & Forms section of this manual for instructions on completing these forms, including where to enter the Authorization Number and/or the Materials Verification number.

Using the CMS-1500 Form

Refer to the CMS-1500 Claim Form Quick Reference Card for detailed instructions. We will only accept original, red copy CMS-1500 forms. Photocopies or faxed forms will be rejected.

To expedite processing when submitting CMS-1500 claims, be sure to:

- Check that all patient information is complete and correct.
- Check that Boxes 12 and 13 have correct signatures or indicate a signature is on file.
- Use valid, complete diagnosis codes. Always code to the highest degree of specificity when indicating diagnosis.

- Enter additional diagnosis codes for any other medical conditions your patient may have.
- Enter the correct place of service in Box 24B.
- Include a letter in Box 24E that "points" to the appropriate diagnosis in Box 21.
- Include doctor NPI in Box 24J if multiple doctors are using the tax ID in Box 25.
- Complete Box 32 with the practice's physical address, not a PO Box.

Mail completed claim forms to:

In-Network Claims	Out-of-Network Claims
VSP	VSP
PO Box 385020	PO Box 385018
Birmingham, AL 35238-5020	Birmingham, AL 35238-5018

CMS Plus Materials Invoice (CMS-Plus)

If a plan requires the use of a contract lab, and you dispense lenses and/or frames to an eligible patient, use a Materials Invoice Form with the CMS-1500 Claim Form. If you don't use a contract lab, or if you provide only an exam or dispense contact lenses, submit only the CMS-1500 Form.

If you need to submit a Materials Invoice Form with the CMS-1500 Form:

- 1. Complete both forms.
- 2. Attach the two completed forms.
- 3. Send both claim forms to the lab. (The lab will forward the claim to VSP for payment after the glasses have been made)

CONTRACT LAB ORDERS

The lab will fill orders that contain lenses and frames, and forward the claims to us for payment.

If the lab contacts you about a missing or incomplete CMS-1500 Claim Form, submit a completed form to the lab as soon as possible. If a completed form isn't received within 10 working days of initial notification, the lab can't fill your order and will return the Materials Invoice Form to you.

It's your responsibility to check patient eligibility for materials and to correctly complete the forms. If a material claim is denied payment, any materials you order will be billed to you, and you'll be responsible for paying the lab.

In most cases, we process claims that are received within 180 days following the date of service.

Remember: when lenses and frames are ordered, we don't get the claim until the lab completes the order and submits the claim to us.

MATERIALS CODES ON CMS-1500 FORM

It's important that you list any materials sold (lenses, frames, and lens enhancements), with the appropriate V code, on the CMS-1500 Claim Form as we'll reimburse you only for services listed on the CMS-1500 Form. The information provided on the Materials Invoice Form is only for lab use. The following are samples of Comment Codes and the appropriate forms and actions:

CMS-1500 Form Comment Codes and Claim Filing Actions

Comment Code	Billed Service(s)	Type of Form(s)	Submit to
L064	Exam	CMS	VSP
L064	Exam and CL	CMS	VSP
L071	Any Service	CMS	VSP

L083	Exam w/ Lenses and/or Frame	CMS + Materials Invoice	Contract lab	1
------	-----------------------------	-------------------------	--------------	---

Submitting a Claim for Substitute or Fill In Providers

If you're away for a period of time and use a substitute or fill in provider, you can submit a claim using eClaim or paper.

- Submit the claim under your NPI and Tax ID number
- Include the substitute or fill in provider's NPI or SSN in box 19 "Reserved for Local Use" and a modifier for each line – use modifier Q5

In most cases, we process claims that are received within 180 days of the date of service. Please note that when glasses are ordered, we won't receive a claim until the lab finishes the order and submits the claim to VSP.

Remember to bill your U&C fees on **all** claims. We'll pay the lesser of the billed amount or your assigned fee. To confirm claim status, visit eyefinity.com, or call VSP at **800.615.1883**.

A "clean" claim is a claim that can be processed without additional information from you, your patient, or someone else. If a doctor is under investigation for potential fraud and/or abuse, the claims they submit won't be considered clean claims.

When a claim is found to be inappropriately billed, VSP may deny payment for the entire claim. In some cases, only the materials portion will be denied. There is no entitlement to partial payment of a claim, or payment for what you would have received had the claim been billed appropriately.

Dates of Service

When we request dates of service, we're looking for:

Exam: the date you performed your patient's eye exam.

Glasses: the date your patient ordered their glasses.

Contacts: the date the contact lens fitting and evaluation started. If you didn't perform a contact lens fitting and evaluation, use the date when contact lens materials were ordered by your patient.

Your Responsibility for Accuracy

It's **your** responsibility to get an authorization and ensure the information is accurate. Payment could be delayed if you submit a claim without an authorization number. An incorrect authorization number could result in claim denial and/or you may incur lab charges. Authorization numbers can't be transferred between claims.

When submitting claims, please complete all fields to accurately show the services you provided.

Important! You're responsible for all claims submitted by you, your employees, and agents of your practice.

Please remember you can't disclose any information about your patient to any other person or organization without the written consent of your patient, legal guardian, parent, or his/her authorized representative unless:

- · your patient is unable to give written consent, or
- state or federal law requires disclosure.

Encounter Data Reporting

Standard procedure requires you to collect and report encounter data, which is specific patient information that serves the purposes stated below:

- Supports the role of optometrists as healthcare providers.
- Meets reporting guidelines required by regulatory agencies.
- Documents the efficiency, quality, and cost effectiveness of care provided.
- Demonstrates the value of vision care in treating and managing diseases, as well as maintaining overall good health.

Eye Health Management Program Data Requirement

The VSP Eye Health Management Program focuses on early detection and aids in the treatment and coordination of care for eye and related health conditions. It integrates data collected through VSP providers with the healthcare system in a HIPAA-compliant manner.

Doctors are required to report Eye Health Management patient conditions through eClaim on **eyefinity.com**, practice management software, or paper claims. Eye Health Management reporting is monitored as part of the Quality Assurance (QA) Program and results are provided in the QA Review Summary.

When you report patient conditions, VSP can demonstrate to clients, health plans, and disease management companies the full scope of services that you provide, and reinforce the role of vision care as a key component of a wellness program. VSP also helps health plans to increase their quality ratings by demonstrating that members with diabetes are receiving annual dilated retinal exams. VSP also uses this information to direct patients with diabetes back to your office annually for their dilated eye exam.

The Patient Record Report also includes Eye Health Management information and links to patient education fliers for patients with diabetes, hypertension, or high cholesterol. Use this information to educate your patients and demonstrate that your role in their care may include more than an annual eye exam.

REIMBURSEMENT OPPORTUNITY

By reporting chronic health conditions to VSP, we'll reimburse* you for the additional education and services you provide to patients.

For each patient identified, you can earn:

- \$5 for reporting diabetes and/or diabetic retinopathy.
- \$2 for reporting hypertension and/or high cholesterol.

Note: Payment won't exceed \$5 and isn't cumulative. If a \$5 condition and a \$2 condition are checked, then \$5 is paid. If two \$2 conditions are checked, \$2 is paid. The patient's medical record must include the applicable condition that is submitted on a claim.

*Additional reimbursement only applies to VSP Signature Plan® and VSP Choice Plan® claims billed with one of the following exam codes: 92002, 92004, 92012, 92014, S0620, or S0621.

Patient condition reporting just got easier. Follow these three simple steps.

- Before seeing the patient, print the Patient Record Report or place an Eye Health Management sticky note on each patient file. You can order free sticky notes to help you track and report patient conditions through the Supply Request Form on VSPOnline at eyefinity.com
- During the exam, check the appropriate patient condition box(es) on the Patient Record Report
 or an Eye Health Management sticky note.

 When submitting a claim, check the appropriate box(es) or enter diagnosis codes, using the information on the Patient Record Report or an Eye Health Management sticky note.

Note: The Patient Record Report now includes an Eye Health Management section, making it even easier to collect and report patient conditions.

CHECK THE APPROPRIATE BOXES IN ECLAIM.

Patient Conditions

Check the patient's conditions (diabetes, diabetic retinopathy, hypertension, high cholesterol) using the check boxes on eClaim or diagnosis codes. Report glaucoma, age-related macular degeneration, and other conditions using diagnosis codes.

Quick tip: if you enter an equivalent diagnosis code, eClaim will check the box for you.

For all practice management systems, including OfficeMate®/ExamWRITER, you can report patient conditions using one or more of the applicable diagnosis codes.

Dilation

Choose Yes or No in the drop-down menu in eClaim when asked if dilation was performed. If dilation is not performed for a patient with diabetes, be sure to document the clinical rationale in the patient's medical record.

Primary Care Physician (PCP) Communication

Choose Yes or No in the drop-down menu when asked if the PCP Communication was completed. If you did not communicate with the PCP for a patient with diabetes, be sure to document the reason in the patient's medical record.

For more information on Eye Health Management visit **VSPOnline** at **eyefinity.com**, go to Programs, and click Eye Health Management Program.

Submitting a Claim Electronically

GLASSES

- Complete the Invoice Services page first to provide the material order details.
- Select a VSP contract lab.
- Click on Calculate HCPCS & Continue.
- Enter refractive error reason(s), then any additional diagnosis codes for any other medical conditions.
- Select the appropriate patient condition checkbox(es).
- Complete the Diagnosis & Services page by entering your U&C fees next to the correct CPT/HCPCS code.

CONTACT LENSES

- Select the type of contacts dispensed.
- Select the contact lens reason (see Contact Lens Plans in the "Plans & Coverages" section of this manual).
- If contact lens exam services (fitting and evaluation) were performed, include this in the correct drop-down box.
- Indicate the contact lens manufacturer
- Specify the contact lens brand

- Enter the number of boxes
- Specify the Modality
- Click on Calculate HCPCS
- Enter refractive error reason(s), then enter any additional diagnosis codes for other medical conditions.
- Select the appropriate patient condition checkbox(es).
- Complete the Diagnosis & Services page by entering your U&C fees next to the correct CPT/HCPCS code.

FLEXIBLE SPENDING ACCOUNT (FSA)

Some of our clients have asked us to collect and report patients' total FSA eligible out-of-pocket expenses to their flexible spending account vendors. For these patients, the Patient Record Report will indicate, "This patient may participate in a Flexible Spending Account (FSA) program."

You'll also notice a field titled FSA on eClaim to collect the patient's total FSA out-of-pocket expenses. This amount includes both the VSP out-of-pocket charges you calculated in Box 29 and any eligible charges for non-covered items you do not include on the VSP claim (like second pairs and contact lens solution). Report the total for the FSA after the secondary COB payment has been deducted from the patient's primary out-of-pocket charges.

Here's a list of common FSA eligible expenses, which is subject to change based on IRS regulations:

- Copays
- Lens enhancements
- Frame overages
- Contact lens overages
- · Contact lens solution
- Additional prescription glasses not covered by the benefit
- Prescription sunglasses not covered by the benefit
- Plano sunglasses not covered by the benefit (if deemed medically necessary by the doctor)

Here's an example to help you calculate what should be entered in the FSA box for a patient who uses VSP benefits for glasses and pays for contact lenses, contact lenses services, and solution privately:

VSP copay	\$20
Frame overage (VSP prescription glasses)	\$50
Box 29: Total VSP Patient out-of-pocket expenses	\$70
85% of contact lens exam services (fitting and evaluation)private pay	\$100
Contacts (private pay)	\$150
Contact lens solution (private pay)	\$20
Total non-VSP out-of-pocket expenses	\$270
+ Total VSP out-of-pocket expenses (calculated above)	\$70
TOTAL eligible FSA (reported in FSA box)	\$340

Submitting a Claim on Paper

We primarily use two paper claim forms: the CMS-1500 form and the VSP Materials Invoice form. Please refer to the CMS-1500 Claim Form Quick Reference Card and the Materials Invoice Quick Reference Card in the Tools & Forms section of this manual for instructions on completing these forms, including where to enter the Authorization Number and/or the Materials Verification number.

USING THE CMS-1500 FORM

Refer to the CMS-1500 Claim Form Quick Reference Card for detailed instructions. We will only accept original, red copy CMS-1500 forms. Photocopies or faxed forms will be rejected.

To expedite processing when submitting CMS-1500 claims, be sure to:

- Check that all patient information is complete and correct.
- Check that Boxes 12 and 13 have correct signatures or indicate a signature is on file.
- Use valid, complete diagnosis codes. Always code to the highest degree of specificity when indicating diagnosis.
- Enter additional diagnosis codes for any other medical conditions your patient may have.
- Enter the correct place of service in Box 24B.
- Include a letter in Box 24E that "points" to the appropriate diagnosis in Box 21.
- Include doctor NPI in Box 24J if multiple doctors are using the tax ID in Box 25.
- Complete Box 32 with the practice's physical address, not a PO Box.

Mail completed claim forms to:

In-Network Claims	Out-of-Network Claims
VSP	VSP
PO Box 385020	PO Box 385018
Birmingham, AL 35238-5020	Birmingham, AL 35238-5018

CMS Plus Materials Invoice (CMS-Plus)

If a plan requires the use of a contract lab, and you dispense lenses and/or frames to an eligible patient, use a Materials Invoice Form with the CMS-1500 Claim Form. If you don't use a contract lab, or if you provide only an exam or dispense contact lenses, submit only the CMS-1500 Form.

If you need to submit a Materials Invoice Form with the CMS-1500 Form:

- 4. Complete both forms.
- 5. Attach the two completed forms.
- 6. Send both claim forms to the lab. (The lab will forward the claim to VSP for payment after the glasses have been made)

CONTRACT LAB ORDERS

The lab will fill orders that contain lenses and frames, and forward the claims to us for payment.

If the lab contacts you about a missing or incomplete CMS-1500 Claim Form, submit a completed form to the lab as soon as possible. If a completed form isn't received within 10 working days of initial notification, the lab can't fill your order and will return the Materials Invoice Form to you.

It's your responsibility to check patient eligibility for materials and to correctly complete the forms. If a material claim is denied payment, any materials you order will be billed to you, and you'll be responsible for paying the lab.

In most cases, we process claims that are received within 180 days following the date of service.

Remember: when lenses and frames are ordered, we don't get the claim until the lab completes the order and submits the claim to us.

MATERIALS CODES ON CMS-1500 FORM

It's important that you list any materials sold (lenses, frames, and lens enhancements), with the appropriate V code, on the CMS-1500 Claim Form as we'll reimburse you only for services listed on the CMS-1500 Form. The information provided on the Materials Invoice Form is only for lab use. The following are samples of Comment Codes and the appropriate forms and actions:

CMS-1500 Form Comment Codes and Claim Filing Actions

Comment Code	Billed Service(s)	Type of Form(s)	Submit to
L064	Exam	CMS	VSP
L064	Exam and CL	CMS	VSP
L071	Any Service	CMS	VSP
L083	Exam w/ Lenses and/or Frame	CMS + Materials Invoice	Contract lab

Submitting a Claim for Substitute or Fill In Providers

If you're away for a period of time and use a substitute or fill in provider, you can submit a claim using eClaim or paper.

- Submit the claim under your NPI and Tax ID number
- Include the substitute or fill in provider's NPI or SSN in box 19 "Reserved for Local Use" and a modifier for each line use modifier Q5

CLAIM APPEALS

To dispute/appeal a claim based on an individual claim denial, a bundle of claims denial or dissatisfaction with a claim payment, you may appeal by filing a claim dispute or appeal. See Appeal Process below.

For other disputes, including disputes related to Network Doctor Adverse Actions and actions as a result of an audit conducted pursuant to VSP's Fraud, Waste and Abuse Policy, please see VSP's Dispute Resolution Policy under the **Policies** section of this manual. The Fraud, Waste and Abuse Policy can be found under this same section.

To check the status of a claim, call VSP at 800.615.1883 or access eyefinity.com.

For claim corrections, such as a diagnosis code, billed amount or service code, call VSP at **800.615.1883** or complete the claim correction form on **eyefinity.com**.

Your Responsibility

VSP considers you to be authorized to act on behalf of your patient in pursuing appeals of denied claims. It's your responsibility to:

- Inform patients of their right to appeal a claim denial.
- Explain the appeal process to your patients.
- Get your patients' approval to act as their authorized representative in the appeal process. If your patients don't agree to you representing them in the appeal process, please direct them to contact VSP Member Services at 800.877.7195.

Appeal Process

This Appeal process is for disputes/appeals related to individual claim denials, a bundle of claims denial or your dissatisfaction with a claim payment. All other disputes shall be submitted pursuant to VSP's Dispute Resolution Policy cited above.

All Appeals under this section can be submitted online, by mail, or by phone. Incomplete appeals will be returned.

A sample Provider Dispute Resolution Request form is provided in the Tools & Forms section of this manual. If you prefer to submit a written appeal without using the form, please include the following information with your written appeal:

- Your name and Payment Arrangement ID number
- Your contact information
- Original claim number (listed on the Explanation of Payment)
- Supporting documentation

You can appeal multiple "like" denials (i.e., numerous claims denied for untimely filing) at the same time by using the Multiple Provider Dispute Resolution Form with the Provider Dispute Resolution Request.

For most states and plans, appeals must be submitted to us within 180 calendar days from the date of the Explanation of Payment. See state and plan exceptions for specific timeframes and rules.

- Online: Complete the Provider Dispute Resolution Request Form available in the Forms Library under Administration on VSPOnline on eyefinity.com.
- Mail: Send appeals to: VSP Claim Appeals, PO Box 2350, Rancho Cordova, CA 95741-2350.
- Phone: Call VSP at 800.615.1883

We'll review your appeal and send a written response within 30 calendar days for most states and plans. Should the initial denial be upheld, you have the right to pursue a second-level appeal. Second-level appeals must be received within **60 calendar days** from the date of the letter stating that the appeal has been denied. Follow the same process listed above to submit second-level appeals.

ARIZONA

Arizona Medicaid has unique requirements. For more information, see Submitting Claims/Billing, Reimbursement, & Appeals section in the **Arizona Medicaid Manual.**

CALIFORNIA

Appeals unrelated to Notices of Adverse Action and actions as a result of an audit conducted pursuant to VSP's Fraud and Abuse Policy (See above under "Claim Appeals")must be submitted to us within 365 calendar days from the date of the denial. We'll review your appeal and send a written response within 45 working days.

NEW JERSEY

Appeals submitted from providers in New Jersey must be received within 90 calendar days of original receipt of claim denial. We'll review your appeal and send a written response within 10 business days from the date of receipt of all information needed to process the appeal.

Our internal second-level appeal is optional for New Jersey doctors. Following state law, New Jersey doctors have the right to use an external second-level appeal after participating in our first-level appeal process.

If you choose this option, we'll share the cost of the arbitration equally. To initiate this process, submit the appeal in writing to an independent arbitrator listed with the American Arbitration Association and send a copy to us at: VSP Claim Appeals, PO Box 2350, Rancho Cordova, CA 95741-2350.

Here is additional contact information if you need additional information:

American Arbitration Association

Customer Service: 800.778.7879, 212.484.4181

Web site: adr.org

NJ E-mail: casefiling@adr.org

Employee Retirement Income Security Act (ERISA) Patient Rights

ERISA is a federal law that sets minimum standards for most voluntarily established pension and health plans in private industry to provide protection for people covered under these plans. If your patient's employer pays for all or part of the patient's benefits, the patient has additional appeal rights mandated by ERISA.

Under this law, patients can get copies of all documents, records, and other information relevant to their appeal free of charge.

Once all mandatory appeals have been completed, ERISA patients may have other voluntary alternative dispute resolution options, such as mediation. Your patients may refer to their Evidence of Coverage (EOC) or Standard Plan Description (SPD), contact their local U.S. Department of Labor Office or their State Insurance regulatory agency to find out what's available.

ERISA patients have the right to contest the decision of the appeal process. Under ERISA Section 502(a)(I)(B), patients have the right to bring civil actions. This right can be exercised when all required reviews of their claims (including the appeal process) have been completed, the claim wasn't approved (in whole or in part), and a patient disagrees with the outcome.

Vision Benefit Statement

Some clients require VSP to provide their members with a Vision Benefit Statement (VBS) instead of the current VSP Savings Statement. The VBS provides patients with a summary of the amount they have been charged for the services received and will also provide any denial procedures directly to the patient. If a client requires VSP to provide a VBS, the Patient Record Report will state: Patient will

receive Vision Benefit Statement (VBS) directly from VSP; a VSP Savings Statement will not be available.

View a sample of the Vision Benefit Statement.

COORDINATION OF BENEFITS

Some patients have vision coverage from more than one benefits plan, either multiple VSP plans or a VSP plan and a medical plan. In these situations, coordinating benefits will help your patients maximize their coverage and lower costs. This section includes guidelines for coordinating benefits for your VSP patients. Every practice and patient is unique, and these guidelines are intended to provide best practices to help realize the full value of your patient's coverage. You can also find guidelines for supplemental plans under that plan's information in **Plans and Coverages section**.

Please discuss billing options, including coordination of benefits (COB), with your VSP patient to identify ways to maximize value for them and create additional revenue opportunities for your practice.

If your patient requests COB, the following guidelines apply when your patient's coverage is with two VSP plans or when a non-VSP plan is primary and a VSP plan is secondary.

If your patient's VSP plan is primary and any other insurance plan is secondary, call VSP at **800.615.1883** to request a letter detailing your patient's out-of-pocket expenses that can be shared with the secondary insurer.

DETERMINING AND APPLYING BENEFITS

There are several common COB situations, including VSP primary to another carrier, multiple VSP plans, routine versus medical services, health plan or Medicare with VSP coverage, and VSP secondary to another vision carrier. This section includes guidelines for coordinating benefits for your VSP patients.

Administering Coordination of Benefits

Use the following to assist your patient in maximizing the eyecare benefits (vision or medical).

- 1. Based on your professional judgment, determine if the service is routine or medical.
- 2. Determine the primary and secondary plans.
- 3. Verify eligibility and available services under each plan.
- 4. Determine patient responsibility, based on primary insurance.
- 5. Submit the primary and secondary claims, following the appropriate Submitting Claim instructions.
- 6. Apply total COB secondary allowance to patient's total primary out-of-pocket expense. Patient pays remaining balance.

Determining Primary and Secondary Plans

Review the scenarios below to help determine your patient's primary and secondary plans, if your patient is covered under multiple plans and isn't a dependent child. If none of the scenarios fit, the plan that's covered your patient longest is primary.

Patient has	and	then
VSP coverage	the spouse has non-VSP coverage	the patient's VSP plan is primary.
VSP coverage	the spouse has VSP coverage	the patient's VSP plan is primary.
non-VSP coverage	the spouse has VSP coverage	the patient's non-VSP plan is primary. The spouse's VSP plan is secondary.
VSP and non-VSP coverage	none of the Coordination of Benefits Rules listed below apply	the plan covering your patient longest is primary.*
Medicaid coverage through VSP	has other coverage (through a health plan or Medicare)	Medicare or the other coverage is primary.
		The VSP Medicaid plan is secondary
one or more VSP plans	is not eligible for Medicare	the plan covering your patient longest is primary.*
VSP coverage as an active employee	VSP coverage as a retiree under another VSP plan	the active employee VSP plan is primary. The VSP retiree plan is secondary.
COBRA coverage (a continuation plan)	is active with another plan as an employee or dependent	the active employee or dependent VSP plan is primary.
		The COBRA VSP plan is secondary.
VSP coverage as a retiree	is active under a COBRA plan	the COBRA plan is primary. The retiree plan is secondary.
VSP coverage as a dependent of a	is an active employee in another VSP plan	the plan covering the patient as an active employee is primary.
retired employee		The VSP plan covering the patient as a dependent is secondary.
VSP or non-VSP	is covered under parents' plan	patient's or spouse's plan is primary.
coverage through self or spouse		Parents' plan is secondary.

Use the following char	t if vour patie	ent is a depender	it child with VSP	coverage as	primary and	secondary.

Patient is	and	then			
dependent child	the parents are NOT separated	The plan of the parent whose birthday is first in the year is primary.*			
	or divorced	If both parents have the same birthday, the plan that's covered a parent longer is primary.*			
		If the other plan doesn't have a birthday rule, the gender rule applies (the father's plan is primary).			
dependent child	the parents ARE the custodial parent's plan is primary.*				
	separated or divorced with NO	The plan of the custodial parent's spouse (if any) is secondary.			
	court decree	Followed by the plan of the non-custodial parent, and then the plan of the non-custodial parent's spouse.			
dependent child	the parents ARE	the plan decreed by the court as primary is primary.*			
	separated or divorced WITH a court decree	If the decree states both parents have joint custody without stating who's responsible for healthcare expenses, follow the birthday rule.			

^{*}Important! Obtain the length of coverage or custody information from your patient or member. Parental custody information may apply when determining coverage for a child.

Applying Benefits

VSP PRIMARY TO ANOTHER CARRIER

When a VSP plan is primary, apply benefits as you would in the absence of any other plan.

QUICK TIP: If your patient isn't eligible for a service under the primary plan, the secondary plan may be used as primary for that service.

MULTIPLE VSP PLANS FOR ROUTINE SERVICES:

- 1. Determine the primary and secondary plans.
- 2. Review Coordination of Benefits between Multiple VSP Plans to verify VSP plans can coordinate.
- 3. Verify eligibility and if any services are exhausted under either plan.
- 4. Determine the patient's out-of-pocket expenses from the primary plan.
- 5. Refer to the Secondary Allowances schedule to determine the COB amount for each service payable under the primary plan that is also available under the secondary plan.

QUICK TIP: Be sure to review COB rules on primary and secondary authorizations prior to calculating COB secondary allowance.

6. Deduct total COB secondary allowance from patient's total primary out-of-pocket expense. Patient pays remaining balance.

QUICK TIP: You can also access the COB Calculator on VSPOnline to help determine the amounts a person can coordinate when VSP is secondary.

7. Bill VSP using the primary plan authorization number and reference the secondary plan's authorization. See Submitting COB Claims for detailed instructions.

WHEN A VSP PLAN IS SECONDARY, FOLLOW THESE STEPS:

- 1. Determine whether your patient has exhausted benefits under the primary plan.
- 2. Determine whether your patient is eligible for benefits under the secondary plan.
- 3. Determine the patient's out-of-pocket expenses from the primary plan.
- 4. Refer to the Secondary Allowances schedule to determine the COB amount for each service payable under the primary plan that is also available under the secondary plan. For patients with an Elective Contact Lens Benefit, refer to the Patient Record Report for the contact lens allowance. (Note: A covered-in-full contact lens exam does not have a secondary COB dollar value).
- 5. Deduct total COB secondary allowance from patient's total primary out-of-pocket expense. Patient pays remaining balance.

Members may have coverage under both VSP and a health plan or Medicare.

If the exam is medical, bill the health plan or Medicare as primary. If the exam is routine, bill VSP as primary unless the patient has routine coverage through their health plan.*

• If the health plan covers the exam only, submit the exam claim to the health plan as primary and the materials claim to VSP as primary.

Quick Tip: Be sure to obtain two separate authorizations – one to electronically submit your exam to coordinate benefits and one to submit the materials to VSP as primary.

 Medical plans generally have higher copays than VSP and may have deductibles. They also don't typically pay for refraction. To save money for your patient, coordinate benefits with VSP to cover the unpaid portion of the exam, if any, including the refraction.

*Patients covered under the Federal Employees Dental and Vision Insurance Program may have routine coverage through their health plan. For more information, check the Federal Government Client Details in the Choice Network Manual.

Common Scenarios: Routine vs. Medical Services

Description	Coverage	Billing
Patient comes in for routine exam and is also seen for a medical eye issue. Provider determines chief complaint is medical. Refraction is performed with medical and routine diagnosis. Member has both VSP and coverage through a health plan or Medicare.	Medical and Routine	Bill the health plan or Medicare as primary. Use WellVision as the secondary VSP benefit to coordinate benefits if routine dx code is billed, including refraction. Exam only claims can be submitted electronically on eClaim. See Submitting COB Claims instructions.
Patient comes in for routine exam and is also seen for a medical eye issue. Provider determines chief complaint is medical. Refraction is performed with medical diagnosis, no routine diagnosis.	Medical only	Bill the health plan or Medicare as primary.

Member has both VSP (PEC/DEP Plus) and coverage through a health plan or Medicare.		Use PEC/DEP as secondary benefit for medical only exam, refraction will be denied.
		 Claim must be submitted on paper. See Submitting COB Claims instructions.
Patient comes in for routine exam and a	Medical only	Determine primary VSP plan.
medical condition is identified. Provider performs medical exam. Refraction is performed with medical diagnosis, no routine diagnosis. Member has two VSP plans with routine		Bill VSP under the primary plan's PEC/DEP Plus claim electronically with the secondary authorization to coordinate benefits.
and medical eyecare plan (PEC/DEP Plus).		Use PEC/DEP Plus as the secondary VSP benefit for medical only exam, refraction will be denied.

Coordination of Benefits between Multiple VSP Plans

IMPORTANT: The primary and secondary plans must be under different ID numbers or different clients, unless there are special comment codes, or if COB rule 11 applies.

Interim benefits are **not** available for coordination under any plan benefit type whether considered primary or secondary.

If the primary plan is	The	Then COB is allowed with the following plans as secondary.														
	Not allowed	Access Indemnity	Advantage	Covered Contacts	Diabetic Evecare Plus	Exam Only	Exam <u>Plus, Choice</u> Exam Plus, and Advantage Exam Plus	Exam Plus w/ Allowances, Choice Exam Plus w/ Allowance, and Advantage Exam Plus w/ Allowances	Medicaid	Primary Execate	Second Pair	Signature	Choice	LVC Preferred	Low Vision	Vision Therapy
Access	•															
Indemnity		•	•	•		•	•	•	•		•	•	•			
Advantage		•	•	•		•	•	•	•		•	•	•			
Covered Contacts		٠	٠	•				•	•		٠	٠	•			
Elements		•	•			•	•	•	•		•	•	•			
Exam Plus, Choice Exam Plus, Advantage Exam Plus and Exam Only		•	•			•	•	•	•			•	•			
Exam Plus w/ Allowances, Choice Exam Plus w/ Allowances and Advantage Exam Plus w/ Allowances		•	•	•		•	•	•	•		•	•	•			
Diabetic ExeCare Plus					•					•						
LVC Preferred														•		
Low Vision															٠	
Medicaid									•							
Primary EveCare					•					•						
Repair and Replace	•															
Safety EveCare/ProTec Safety	•															
Second Pair		٠	٠	•				•	•		٠	٠	•			
Signature		٠	٠	•		•	•	•	•		٠	٠	•			
Choice		٠	•	•		•	•	•	•		٠	٠	•			
CVC	•															
Vision Savings Pass	•															
Vision Therapy																•

Note: If your patients have <u>plano</u> coverage available on the primary benefit, they must have plano coverage available on the secondary benefit to coordinate both plans when receiving <u>plano</u> materials.

COB ROUTINE SECONDARY ALLOWANCES

Signature, Choice and Advantage Secondary Allowances

Service	VSP Signature and VSP Choice	Advantage
Eye exam	\$66 less secondary plan copays	\$50 less secondary plan copays
Lenses	\$51 less secondary plan copays	\$36 less secondary plan copays
Frame	\$76 less secondary plan copays	\$58 less secondary plan copays
Maximum for Exam, Lens and Frame	\$193 less secondary plan copays	\$144 less secondary plan copays

Secondary allowances are less secondary plan copays and are cumulative. For patients with an Elective Contact Lens Benefit, refer to the Patient Record Report for the contact lens allowance. (Note: A covered-in-full contact lens exam does not have a secondary COB dollar value). For patients with allowance plans, refer to the Patient Record Report for the material allowance. For patients with retinal screening coverage available under a secondary benefit, you can coordinate the secondary exam allowance with the exam, refraction and/or retinal screening out-of-pocket expense from the primary plan.

MEDICAID NETWORK COORDINATION OF BENEFITS SECONDARY ALLOWANCES

Refer to your Medicaid Manual for state-specific Medicaid COB guidelines.

Applying Allowance Examples

VSP to VSP for Exam. Lens and Frame

Here's a VSP Signature Plan example:					
Calculate the patient's out-of-pocket expenses under their primary plan					
Exam copay	\$10				
Lens copay + lens enhancements	+ \$133				
Frame overage: + \$122					
VSP will COB the patient's out-of-pocket expenses up to secondary allo	owance:				
Maximum for Exam, Lens and Frame secondary allowance:	\$193				
Lens secondary plan copay - \$20 -\$					
Patient pays remaining balance	•	= \$92			

Health Plan or Medicare, VSP secondary for Exam and Refraction

Here's a VSP Choice Plan example:	Refraction	
Bill the health plan or Medicare your U&C fee	\$35	
Subtract the amount paid by the primary insurance carrier:	\$0	
VSP will COB the patient's out-of-pocket expenses up to this amount:	= \$35	
Total submits secondary claim to VSP	\$60	
VSP pays up to the secondary allowance \$66, less secondary plan copays	- \$60	
Patient pays remaining balance		= \$0

Note: Provider is paid **\$135 for exam and refraction** (\$75 from health plan/Medicare + \$60 VSP). If the primary plan's allowed amount is lower than U&C, subtract the primary plan's paid amount from allowed amount to determine the patient's responsibility.

Coordination of Benefits by Network Participation

With the exception of the secondary allowances, the VSP Advantage Plan and VSP Essentials Plan COB guidelines are the same as the VSP Signature Plan and VSP Choice Plan. If you're not participating in the Advantage Network and the member wants to use their secondary plan to coordinate benefits, we'll reimburse the patient based on their non-VSP provider reimbursement schedule (if out-of-network coverage is available).

Patient's primary plan	Patient's secondary plan	Your network participation is	Then
VSP Advantage Plan or	VSP Signature Plan or	Advantage	You'll be reimbursed based on the VSP Signature and Choice COB allowances. (See COB Client Exception Rules for exceptions).
VSP Essentials Plan	VSP Choice Plan	Network	
VSP Advantage Plan or	VSP Signature Plan or	Non-Advantage	We'll reimburse the patient based on their non-VSP provider reimbursement schedule if out-of-network coverage is available.
VSP Essentials Plan	VSP Choice Plan	Network	
VSP Signature Plan or	VSP Advantage Plan or	Advantage	You'll be reimbursed according to the Advantage Secondary Allowances.
VSP Choice Plan	VSP Essentials Plan	Network	
VSP Signature Plan or	VSP Advantage Plan or	Non-Advantage	We'll reimburse the patient based on their non-VSP provider reimbursement schedule if out-of-network coverage is available.
VSP Choice Plan	VSP Essentials Plan	Network	

COB CLIENT EXCEPTION RULES

There may be a client exception to how you would handle your patient's COB. Before providing services to your patient, please obtain a **Patient Record Report** from **eClaim** on **eyefinity.com**. The Patient Record Report will highlight the rules from the following list that may apply to your patient's coverage and ability to coordinate benefits. Call VSP at **800.615.1883** if you have questions.

- COB rule 1: If both members are covered by the same client, COB isn't allowed for either of
 the members or their children. If the member is covered twice by the same client, COB isn't
 allowed.
- **COB rule 2:** If both members are covered by the same client, children are covered only under one parent's plan. COB can't be applied and the child may only receive one set of services. This applies both to biological parents and step-parents.
- **COB rule 3:** If both members are covered by the same client, the secondary plan can be used to cover copays only, which will use all service areas.
- COB rule 4: This rule applies only when the patient has an insurance carrier other than VSP as
 primary. If both plans are through VSP, this rule doesn't apply. However, other COB rules may
 still apply. COB reimbursement is calculated by subtracting what the primary carrier paid from
 what VSP would have paid as primary.

Here's an example:	
Calculate the amount VSP would pay your practice if VSP was primary:	\$100
Subtract the amount paid by the primary insurance carrier:	- \$75
VSP will COB the patient's out-of-pocket expenses up to this amount:	= \$25

- **COB rule 5:** A married couple, or domestic partners, who are covered by the same client may coordinate benefits, but can't receive two sets of services.
- **COB rule 6:** COB isn't allowed for Computer Vision Care (CVC), Repair, Safety Eyecare, or ProTec Safety benefit types.
- COB rule 7: A married couple, or domestic partners, who work for the same client may either
 use both of their benefit plans separately to receive two sets of services, OR COB their
 secondary benefits to pick up only the primary copays (using all services).
- COB rule 8: If a member's dependents have vision coverage through their own employment, coverage through that employment is primary. If dependents have coverage under Medicaid State Children's Healthy Insurance Program (SCHIP), there's no COB.
- COB rule 9: COB isn't allowed. Call VSP at 800.615.1883 for client exceptions and specific instructions.
- COB rule 10: A child covered under both parents' plans will always use the father's plan as primary.
- COB rule 11: Employees and dependents can use their second-pair coverage towards overages from their first-pair coverage.
- **COB rule 12:** If both members are covered by the same client, COB is allowed to cover out-of-pocket expenses only, but the patient can't receive two sets of services.

SUBMITTING COB CLAIMS

When a VSP plan is primary, submit the claim as you would in the absence of any other plan.

QUICK TIP: If your patient isn't eligible for a service on the primary plan, the secondary plan may be used as primary for that service

When VSP is Both Primary and Secondary

Submitting the claim electronically:

- Get authorizations for both primary and secondary benefits.
- Submit the claim using the primary authorization. Mark "No" for question 11D on the "Diagnosis
 and Services" page.

IMPORTANT: Enter the secondary authorization number in the "VSP COB Secondary Authorization Number" field.

Complete the Diagnosis and Services and Invoice Services pages as you normally would.

QUICK TIP: Be sure to enter the patient's chronic health conditions to VSP, we'll reimburse* you for the additional education and services you provide to patients.

For each patient identified, you can earn:

\$5 for reporting diabetes and/or diabetic retinopathy.

\$2 for reporting hypertension and/or high cholesterol.

Submitting the claim on paper:

Write the primary plan's authorization number in Box 23 and write "COB with ####### (secondary authorization #)" in Box 19, and submit the claim to VSP.

If materials are ordered, submit the claim form with a Materials Invoice Form to a contract lab. If no materials are ordered, send the claim directly to VSP at:

In-Network Claims	Out-of-Network Claims		
VSP	VSP		
PO Box 385020	PO Box 385018		
Birmingham, AL 35238-5020	Birmingham, AL 35238-5018		

VSP is Secondary to Another Vision Plan

If we're the secondary payor, bill us for your patient's out-of-pocket expenses. Examples are copays, coinsurance or charges for non-covered services by the primary carrier. We follow plan policies for reimbursing these charges. However, we don't pay more for approved services than what you would have received if we were the primary carrier.

VSP will coordinate the non-covered portion of the services (exam, refraction, materials) with a patient's routine benefits, if the claim includes a routine diagnosis in addition to a medical code. We'll only coordinate Primary EyeCare and Diabetic EyeCare Plus benefits with services provided for medical eyecare.

^{*}Payment won't exceed \$5 and isn't cumulative. Additional reimbursement only applies to VSP Signature Plan® and VSP Choice Plan® claims billed with one of the following exam codes: 92002, 92004, 92012, 92014, S0620, or S0621.

QUICK TIP: Claims for COB between health plans or Medicare and VSP for routine exams can be submitted electronically through eClaim on **eyefinity.com**. See Submitting the Claim – Medical and Routine Services section for details.

Submitting the Claim on paper

To coordinate benefits, submit the following information to us within six months from the issue date of the Explanation of Payment (EOP) or Explanation of Benefits (EOB) of the primary carrier:

- A copy of the EOP indicating patient expenses and/or service denials from the primary carrier. Don't send a summary.
- A copy of the original CMS-1500 claim form

VSP is Secondary to Health Plan or Medicare

Some patients may have coverage through their health plan or Medicare. In these situations, coordinating benefits will help your patients maximize their coverage. VSP will coordinate the non-covered portion (includes copay, coinsurance, deductibles on High Deductible Health Plans, and non-covered refractions).

If your patient requests COB, the following guidelines apply when your patient's coverage is with two VSP plans or when a non-VSP plan is primary and a VSP plan is secondary.

SUBMITTING THE CLAIM - MEDICAL AND ROUTINE SERVICES

- Coordinate benefits between the health plan and VSP for the exam/refraction. Tell your
 patient that coordinating benefits will exhaust their VSP exam benefit for the eligibility
 period, but will save them money.
- Submit the claim to the health plan carrier for the exam and refraction. Be sure to include a
 refractive diagnosis for the refraction and the appropriate diagnosis for the exam, based on
 your professional opinion.
- For us to consider payment under a WellVision exam benefit, the CPT code(s) billed to the
 primary carrier must include an appropriate exam code plus a routine or refractive
 diagnosis code for the refraction. Indication of post-cataract (presence of intraocular lens diagnosis code Z96.1) will preempt the requirement for a routine or refractive diagnosis
 code for clients that offer a post-cataract material benefit to their members through VSP.
- We'll pay up to the secondary exam allowance, less any copay, but not more than the
 patient's out-of-pocket expense.

SUBMITTING THE CLAIM - ROUTINE SERVICES

For Paper Claims

When you receive payment from the health plan, send a copy of the original CMS-1500 form showing the exam and refraction services submitted to the health plan, along with the Explanation of Payment or Explanation of Benefits from the health plan, to VSP. Don't send a summary.

For Electronic Claims - Available for Routine Exam Only Claims

When you receive payment from the health plan, keep a copy of the original CMS-1500 form showing the exam and refraction services submitted to the health plan, along with the Explanation of Payment or Explanation of Benefits from the health plan/Medicare, in the patient's file. If the claim has additional services beyond an exam (with or without refraction and/or with or without retinal screening 92250 modifier 52), you'll need to submit on paper. If the patient has a covered retinal screening benefit with VSP and the health plan denied it, VSP will process it as primary and will require a paper claim.

NEW: If you are able to verify the health plan or Medicare's eligible services and non-covered patient responsibility amount at the time of billing, you can now submit the Secondary Plan exam only claim electronically on the same day. You'll still need to keep a copy of the original claim and Explanation of Payment or Explanation of Benefits in the

patient's file.

If you are unable to verify the patient responsibility, wait until you receive payment from the health plan or Medicare before submitting the Secondary claim to avoid unnecessary claim corrections, as you are responsible for reconciling payments. For Medicare or Medicaid patients, overpayments must be corrected within 60 days.

Follow these instructions:

- Provide the same diagnosis, exam, and refraction codes from primary claim
- Select Yes (box 11d) there is another health benefit plan for eyecare. This will open a new section. Be sure to leave the field for Secondary Authorization Number blank
- Skip the Additional Information Detail section (boxes 10, 15 18, 22 & 23). This section isn't needed.
- Complete the Other Insured section as below:
- Enter "Same" in box 9
- Enter "NA" in box 9a
- Enter primary health plan in box 9d
- · Click "Calculate and Continue" at the top left
- List amount paid by primary carrier(s) in box 29
- Enter this exact language in box 19: "secondary COB claim patient resp exam \$XX.XX retinal screening \$XX.XX" (Indicate the dollar amount of the patient's responsibility in place of the XX.XX). If retinal screening billed, list the patient responsibility separately.

Download our step-by-step guide to filling out your claim electronically.

SUBMITTING THE CLAIM - MEDICAL ONLY SERVICES

COB applies to the payment of medical eyecare benefits when a member is covered under two or more benefit plans. If a member has medical benefits under another plan, that plan is primary and VSP is secondary. You're responsible for verifying other coverage, as well as billing and collecting from other carriers. Follow **Submitting the Claim on Paper** instructions.

IMPORTANT: We'll only coordinate Primary EyeCare and Diabetic EyeCare Plus benefits with services provided for medical eyecare.

COB RESOURCES

The following are resources to help you when coordination of benefits for you patients.

For Electronic Claims – Exam (including refraction) only claims

Download our step-by-step guide to filling out your claim electronically

Why Medical Cards Are Needed

Download and print in your office today

Coordination of Benefit (COB) Calculator

The COB Calculator is available to providers in the Calculators section on VSPOnline.

Available for Signature, Choice, Advantage and MESSA plans.

Be sure to verify who is primary versus secondary before using the calculator.

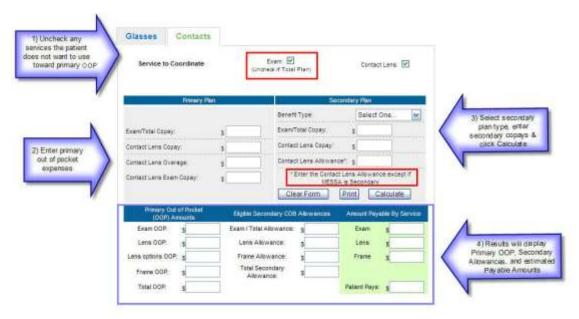
Since some clients have restrictions, check for COB rules that would over-ride the COB Calculator.

For Exam-only claims, you can select either the Glasses or the Contacts tab.

- Be sure to check for eligible services:
- Verify whether the patient has already used or is using all applicable services under the primary plan to maximize their coverage.
- Verify service availability on the Secondary Plan that the patient will use toward the Primary Plan's out-of-pocket expenses.

STEPS TO USING THE CALCULATOR

- 1. On the appropriate Tab (Glasses or Contacts), uncheck any services the patient does not want to use or is not eligible.
- 2. Calculate the patient's out-of-pocket expenses from the primary plan and enter them into the calculator.
- 3. Select the Secondary Plans Benefit type, enter secondary copays, and select calculate to determine the COB amount.
 - For contact lenses, providers can refer to the patient record report and enter the secondary contact lens allowance, except for MESSA.
 - Uncheck the Exam for Total Plans. This will block the value for the exam, which is only available for Exam And plan.



4. The results section will summarize the Primary Plan's out of pocket, the eligible Secondary Allowances (based on the services checked to coordinate) and Payable amounts.

VSP will apply secondary allowances to similar services first. If any allowance remains, VSP will apply the amount to any other eligible services.

FAQs

- How do I determine primary versus secondary?
 - Please refer to the Coordination of Benefits section of the Provider Reference Manual.
- Which services can coordinate?
 - The secondary plan may COB using only those services that were provided under the primary plan, as long as the patient is eligible for those services under the secondary plan. For example, if the patient receives exam and lenses, the secondary plan can only COB the exam and lens services, if eligible.
 - Secondary allowances are cumulative. The value of the secondary plan's eligible services can be applied to all applicable services received on the primary plan.
- How does the calculator know what the secondary allowances are?
 - The calculator has been designed with the secondary allowances for each service checked under "Service to Coordinate" section based on the VSP Secondary plan type.
 - The calculator is not available for Allowance, Medicaid or secondary plans with another carrier.
- How does the calculator know the patient's contact lens allowance for the Secondary plan?
 - Since it varies by each group's plan, enter the Secondary Contact Lens Allowance for all plans, except if MESSA is the Secondary Plan.
 - Enter the contact lens copay for the Secondary plan, if the client has one. This is not common. Do not include the Secondary plan's copay for a covered contact lens exam.

PLANS AND COVERAGES

VSP SIGNATURE PLAN®

Enrollment/Doctor Participation

All VSP doctors are part of the VSP Network.

Eligibility & Authorization

COPAYS

Copays are indicated on the Patient Record Report when you receive an authorization. There are two types of copays:

• Exam and Materials: Separate copays are applied to the exam and to the materials.

Exam and Material copays are collected as the service is provided. For example, if you provide an exam on the patient's first visit, and materials on a subsequent visit, collect the exam copay at the first visit and materials copay(s) at the second visit.

Total: A one-time copay is applied to the first service received.

Total copays are collected in full when the patient's first service is received. If all services are not provided on the first visit, collect the copay on the first visit and do not collect a copay for any subsequent visits during the same benefit period. **Please do not split authorizations when the patient has a total copay unless necessary.** If the authorization was split, please follow these quidelines:

- If the same office uses split authorizations, collect a total copay only on the patient's first service.
- If a patient receives an exam through one doctor and materials through another, the copay would apply to the first service received (typically the exam), and a copay would not apply to the materials.

Note: You may not waive copays.

Exam Coverage

Fully covered comprehensive eye exams are generally available to the patient once every 12 or 24 months, calculated on a service year, calendar year or fiscal year basis. Refer to Eye Exams for levels of service.

Materials Coverage

Coverage typically includes necessary prescription lenses and a frame up to a client-specified wholesale/retail allowance, or an allowance toward contact lenses. Please review the Patient Record Report for complete coverage details before providing materials.

Patients are also eligible for established benefits on additional services and materials (see Value-Added Discounts, below).

LENSES

- Single vision, bifocal, trifocal, or lenticular lenses in glass or plastic.
- Eye sizes up to and including 60mm.
- Lined multifocal lenses in all segment widths, including occupational lenses. See the
 Dispensing & Patient Lens Enhancements section for specific details on occupational lenses.
- Prism and slab off.

Base curves (regardless of curve).

Note: VSP only covers lenses that meet the minimum prescription criteria. Lenses that do not meet VSP's minimum prescription criteria are considered to be plano lenses. Plano lenses, including plano sunwear, are not considered to be covered materials, unless the patient is eligible for such materials under their plan benefit coverage.

VSP's minimum prescription criteria:

The combined power in any meridian is ±0.50 diopters or greater in at least one eye or one of the following exceptions occurs:

- —Necessary prism of 0.50 diopters or greater in at least one eye
- —Anisometropia is 0.50 diopters or greater
- —Cylinder power is ±0.50 diopters or greater

If the patient chooses a lens enhancement not covered by the plan, charge the patient either the fee shown on the VSP Signature Plan Lens Enhancements Chart or your U&C fee, whichever is lower. (See Patient Lens Enhancements Fees Instructions for information on determining your U&C fee for lens enhancements.)

FRAMES

Note: VSP only covers frames when the lenses meet VSP's minimum prescription criteria, unless the patient is eligible for plano lenses under their plan benefit coverage. Most VSP Signature Plan patients who've had laser correction surgery may use their frame benefit for plano sunglasses. Exclusions are noted in the Patient Record Report.

Most VSP plans provide a blended wholesale/retail allowance toward the purchase of a new frame. Patients may also use a serviceable existing frame.

Frame overages: The amount the patient pays varies among plans. Please review the patient's coverage and refer to Providing Frames for more information.

CONTACT LENSES

Many clients provide coverage for contact lenses in lieu of prescription glasses. To be eligible for contact lens coverage, a patient must usually first be eligible for eyeglasses. Refer to the Contact Lens Benefits in this section.

LAB

The VSP Signature Plan does not cover fabrication or supply of lenses from your office. Covered lenses dispensed to VSP patients must be fabricated entirely by a participating VSP Lab or VSP contract lab (unless you are providing a Doctor In-Office Lens Enhancements or there is an emergency).

Submitting Claims/Billing & Reimbursement

- You may bill WellVision Exams[®] using S0620 (routine ophthalmological examination, including refraction, new patient) or S0621 (routine ophthalmological examination, including refraction, established patient). Be sure to complete a comprehensive exam when using these codes, VSP pays at the comprehensive level.
- If you choose to use 920XX codes to bill your WellVision Exams, please remember to bill refraction (92015) separately for accurate reimbursement.
- All WellVision[®] Exams should be billed with Z01.00, Z01.01 or Z13.5 or the appropriate refractive diagnosis code; materials must be billed with the appropriate refractive disorder diagnosis code.
- Enter additional diagnosis codes if other medical conditions exist.

- Bill non-covered materials on a private invoice, even if a VSP contract lab is used. Non-covered lenses may be fabricated at any lab of your choice, including in-office labs.
- When billing progressive lenses remember to bill your U&C fee on two lines, one for the base bifocal lenses and the second for the progressive add-on.
- For Post-Lasik patients only: When billing plano sunglasses for VSP Signature Plan members:
 - Bill as frame only (don't include lenses). The patient is responsible for the cost of lab supplied plano lenses and lens enhancements.
 - Indicate "frame only" in the box.
 - Document your patient's LVC history in their medical file.

Value-Added Benefits

The Value-Added benefits* below are considered a private transaction between you and the patient. The patient is fully responsible for the payment of any additional items.

EXAM SERVICES

Deduct 20% on additional eye exams, including if only a refraction is performed.

MATERIALS

Under the VSP Signature Plan, patients are eligible for additional materials at 70% U&C when they purchase a complete pair of glasses, including plano sunglasses, on the same day as their eye exam from your office. If a patient purchases a complete pair of glasses, including plano sunglasses, within 12 months of the exam, charge 80% U&C.

For all other plans, charge 80% U&C for additional materials when a complete pair of glasses, including plano sunglasses, is dispensed within 12 months of the exam.

Benefits should:

- be based on your total U&C fee,
- be unlimited for 12 months on or following the date of the last covered eye exam,
- be available through a VSP Network Doctor. Use professional judgment when evaluating prescriptions from another provider. You may request an additional exam at 80% of your U&C fee
- apply to prescription and non-prescription lenses,
- not apply to cleaning products or repairs of prescription lenses or frames.

Note: If eligible for lens only or frame only and a complete pair of glasses is purchased, charge 80% of U&C for the non-covered material.

CONTACT LENS SERVICE BENEFIT

Charge 85% of U&C on all elective, and replacement contact lens services. The benefit:

- is subtracted from your U&C fee for evaluation/fitting services;
- is unlimited for 12 months on or following the date of the covered eye exam;
- is available only through a VSP Network Doctor. Use professional judgment when evaluating prescriptions from another provider. You may request an additional exam at 80% of your U&C fee:
- does not apply to materials, solutions, cleaning products, and service agreements.

RETINAL SCREENING VALUE ADDED FEATURE

• Effective July 1, 2010, patients are eligible for routine retinal screening as a value added feature to complement their WellVision Exam® benefit.

Please see the Retinal Screening section on the VSP Manual for more information.

VSP LASER VISIONCARESM PROGRAM

- The program includes access to either Photorefractive Keratectomy (PRK) or Laser In-Situ Keratomileusis (LASIK) at a reduced cost, up to a maximum fee to the patient of \$1,500 per eye for PRK, \$1,800 per eye for LASIK, and \$2,300 per eye for Custom LASIK with wavefront technology using microkeratome, Custom PRK, or Bladeless LASIK.
- Members receive a complimentary screening as well as preoperative and postoperative services through participating VSP network doctors. Most VSP Signature Plan patients who've had laser correction surgery can use their frame benefit for plano sunglasses.
- If the laser center is offering a temporary price reduction, VSP members will receive 5% off the advertised price if it is less than the usual discount price.
- Please see the Laser VisionCare Program section under Programs on VSPOnline for information on how to participate or for a list of participating facilities.

DIABETIC EYECARE PLUS PROGRAMSM

- The Diabetic Eyecare Plus Program provides medical eye care services for members with diabetic eye disease, glaucoma, or age-related macular degeneration (AMD). Retinal screening is also available to eligible patients who have diabetes but don't show signs of diabetic eye disease.
- Please see the **Diabetic Eyecare Plus Program**SM section for more information

*VSP does not require providers to provide discounts on non-covered services in states where it's prohibited by law to require it. However, unless you've opted out, you should continue to provide all Value Added Benefits to all VSP members. For more information, including details regarding how to opt out, call VSP at 800.615.1883.

Refractive Diagnosis Codes				
ICD-10	Description	ICD-10	Description	
H52.00	Hypermetropia, unspecified eye	H52.32	Aniseikonia	
H52.01	Hypermetropia, right eye	H52.4	Presbyopia	
H52.02	Hypermetropia, left eye	H52.511	Internal ophthalmoplegia (complete) (total), right eye	
H52.03	Hypermetropia, bilateral	H52.512	Internal ophthalmoplegia (complete) (total), left eye	
H52.10	Myopia, unspecified eye	H52.513	Internal ophthalmoplegia (complete) (total), bilateral	
H52.11	Myopia, right eye	H52.519	Internal ophthalmoplegia (complete) (total), unspecified eye	
H52.12	Myopia, left eye	H52.521	Paresis of accommodation, right eye	
H52.13	Myopia, bilateral	H52.522	Paresis of accommodation, left eye	
H52.201	Unspecified astigmatism, right eye	H52.523	Paresis of accommodation, bilateral	
H52.202	Unspecified astigmatism, left eye	H52.529	Paresis of accommodation, unspecified eye	
H52.203	Unspecified astigmatism, bilateral	H52.531	Spasm of accommodation, right eye	
H52.209	Unspecified astigmatism, unspecified eye	H52.532	Spasm of accommodation, left eye	
H52.211	Irregular astigmatism, right eye	H52.533	Spasm of accommodation, bilateral	
H52.212	Irregular astigmatism, left eye	H52.539	Spasm of accommodation, unspecified eye	

H52.213	Irregular astigmatism, bilateral	H52.6	Other disorders of refraction
H52.219	Irregular astigmatism, unspecified eye	H52.7	Unspecified disorder of refraction
H52.221	Regular astigmatism, right eye	Z01.00	Encounter for examination of eyes and vision without abnormal findings
H52.222	Regular astigmatism, left eye	Z01.01	Encounter for examination of eyes and vision with abnormal findings
H52.223	Regular astigmatism, bilateral	Z13.5	Encounter for screening for eye and ear disorders
H52.229	Regular astigmatism, unspecified eye	Z46.0	Encounter for fitting and adjustment of spectacles and contact lenses
H52.31	Anisometropia		

VSP Access Plan® & VSP Access Indemnity PlanSM

VSP's Access Plan is a vision savings program on an eye exam and eyewear through a VSP network provider. The Access Indemnity Plan combines the Access Plan with an indemnity schedule of allowances, established by the client.

VSP Access Plan®

ELIGIBILITY & AUTHORIZATION

Eligibility can be obtained on **eyefinity.com** or by calling VSP at **800.615.1883**.

EXAM SERVICES

- Patients are eligible for eye exams, including if only a refraction is performed at 80% of U&C.
- Coverage only applies to services and procedures included in a WellVision® Exam. It doesn't
 apply to additional diagnoses and treatment.

MATERIALS

Charge patients 80% of U&C for frames, lenses, and lens enhancements when a complete pair of prescription glasses or non-prescription sunglasses is dispensed. The benefit:

- Is unlimited for 12 months on or following an exam from a VSP doctor.
- Use professional judgment when evaluating prescriptions from another doctor.
- You can request additional routine exams at 80% of U&C.
- Doesn't apply to cleaning products or repairs of prescription lenses or frames.

CONTACT LENS SERVICES

Charge patients 85% of U&C for contact lens exam services (F&E) and follow-up services. The benefit:

- Applies to services for prescription lenses only.
- Is unlimited for 12 months on or following an exam from a VSP Network Doctor.
- Use professional judgment when evaluating prescriptions from another doctor.
- Doesn't apply to contact lens materials, solutions, cleaning products or service agreements.

The benefits are considered a private transaction between you and your patient; your patient is responsible for paying for the services or materials.

VSP LASER VISIONCARESM PROGRAM

- The program includes access to either Photorefractive Keratectomy (PRK) or Laser In-Situ Keratomileusis (LASIK) at a reduced cost, up to a maximum fee to the patient of \$1,500 per eye for PRK, \$1,800 per eye for LASIK, and \$2,300 per eye for Custom LASIK with wavefront technology using the microkeratome, Custom PRK, or Bladeless LASIK.
- Members receive a complimentary screening as well as preoperative, and postoperative services through participating VSP doctors.
- If the laser center is offering a temporary price reduction, VSP members will get 5% off the advertised price if that's less than the usual discount price.
- Please see the Laser VisionCare section under Programs on VSPOnline on eyefinity.com for information on how to participate or for a list of participating facilities.

CONTACT LENS BENEFITS

VSP patients may have the following contact lens benefits:

- Contact Lens Exam Copay with Materials Allowance: The routine eye exam is covered. Your
 patient has a not-to-exceed patient copay toward contact lens exam services (initial fitting and
 evaluation, or F&E) and a separate allowance for contact lens materials.
- Exam And (Combined Contact Lens Allowance): The routine eye exam is covered. Your patient
 has a combined allowance toward contact lens exam services (initial fitting and evaluation, or
 F&E) and materials.
- Total Allowance: Your patient has a single allowance for the routine eye exam, contact lens exam services (initial fitting and evaluation, or F&E), and materials.
- Visually Necessary Contact Lenses: With an approved diagnosis, your patient is covered for the
 routine eye exam plus initial contact lens fitting and evaluation and visually necessary contact
 lenses. See Visually Necessary Contact Lenses in this section for specific benefit coverage
 criteria.
- Covered Contact Lenses: Your patient is covered after a copay for contact lens exam services (initial fitting and evaluation, or F&E) and an annual supply of contact lenses.
- Frequency: If the plan is 12 months frequency, they cannot exceed an annual year supply. If the frequency is 24 months, they cannot exceed a two-year supply.

Note: For Visually Necessary Contact Lenses and Covered Contact Lenses, VSP will only cover an annual supply of materials based on the manufacturer's replacement schedule. No additional contact lens materials may be billed to VSP through additional VSP plans/coverage the patient may have.

This rule also applies to Elective Contact Lens patients when the allowance exceeds an annual supply of contact lens materials based on the manufacturer's replacement schedule.

You may only coordinate benefits up to the annual supply of contact lens materials if plans permit. See Coordination of Benefits Between Multiple VSP® Plans in the VSP Manual.

Contact lens exam services are also known as the contact lens fitting and evaluation (or F&E). These services are separate from the WellVision Exam and should be dispensed only to patients who wear or want to wear contact lenses and specifically request a contact lens exam. Contact lens insertion and removal training services are not separately reimbursed.

Note: The "initial" contact lens fitting period for all contact lens benefits is 90 days. Additional services outside of the initial fitting period (whether finalizing the fitting, or additional services throughout the year for ongoing management of a patient's condition) should be handled privately between you and the patient.

Eligibility & Authorization

You can find client-specific exceptions in the special comments section of the Patient Record Report.

Copays

Contact Lens Exam Copay with Materials Allowance: Your patient pays an exam copay if you provide WellVision Exam. Your patients who request a contact lens exam pay a contact lens exam services (initial fitting and evaluation, or F&E) copay or 85% of your U&C fees, whichever is less. There is no copay for contact lens materials, which are covered under a separate allowance.

Exam And (Combined Contact Lens Allowance): Your patient pays an exam copay if you provide a WellVision Exam. There is no copay for contact lens materials.

Total Allowance: No exam or materials copay is required if materials are purchased on the same date of service. The exam copay may apply if the WellVision Exam is given on a different date of service.

Covered Contact Lenses: Your patient pays the contact lens copay.

Materials and Services Coverage

EXCLUSIONS

Some materials aren't covered under VSP's contact lens benefits. There are no benefits for professional services or materials connected with the following:

- Corneal refractive therapy or orthokeratology are not covered under Necessary Contacts, the
 Covered Contact Lens benefit and the Elements Plan. Under the Elective Contact Lens benefit,
 the contact lens materials allowance can be used toward the cost of corneal refractive therapy
 or orthokeratology materials; however, any costs for contact lens exam services (fitting and
 evaluation) are a private matter between your office and the patient.
- Replacement of lost or damaged lenses
- Modifications of lenses
- Plano (non-prescription) artistically painted lenses.
- Routine maintenance such as polishing, cleaning, etc.
- Refitting after the initial (90-day) fitting period
- Insurance policies or service agreements
- Plano (non-prescription) lenses or lenses that don't meet our minimum prescription requirement
- Plano lenses to change eye color cosmetically
- More office visits to treat contact lens pathology
- Solutions and other contact lens supplies
- Bandage contact lenses aren't covered under VSP® plans, but can be billed under Primary EyeCare for eligible patients. See VSP Primary EyeCare PlanSM in this section.

Visually Necessary Contact Lenses

Contact lenses are covered in full for patients meeting the established conditions below. Those patients must be eligible for materials on the date of service. Coverage is limited and may require special handling to ensure proper reimbursement. Exam and material (prescription lenses and frame) copays for contact lenses apply unless otherwise specified.

Note: Visually necessary contact lenses aren't typically covered for patients who have received any elective cosmetic eye surgery (e.g., LASIK, PRK, or RK). However, procedures resulting with concerns such as ectasia, scarring or irregular corneas causing vision problems that require contact lenses to provide functional vision, are covered under the NCL benefit, so long as patients meet the NCL criteria.

Note: If piggyback lenses are needed, see the Piggyback Lenses Benefit below.

Note: The Contact Lens Exam Services (CLEX) benefit cannot be used for fitting and evaluation under either the NCL or Covered Contact Lens benefits.

Benefit Coverage Criteria for Base Lenses

- Nystagmus H55.00 through H55.09, H81.10 through H81.23, or H81.41 through H81.49
- Anisometropia greater than or equal to 3.00 diopters difference based on the spectacle prescription.
- High ametropia greater than or equal to ±10.00 diopters in either eye based on the spectacle prescription.
- Please see Visually Necessary Contact Lens Specialty Maximums below for a complete listing of covered diagnosis codes.

Note: Irregular astigmatism billed in the primary position as the chief medical complaint does not meet NCL coverage criteria. Irregular astigmatism is a condition caused by other underlying disorders.

Colored contact lenses are a covered benefit for patients with the following conditions:

- Achromatopsia H53.51
- Albinism E70.30
- Aniridia Q13.1
- Polycoria; anisocoria (congenital) Q13.0
- Pupillary abnormalities H21.561 through H21.569

To submit necessary contact lens claims through eClaim for any of the conditions above, do the following:

Select Necessary Contact Lens as the Contact Lens Reason. Indicate the appropriate diagnosis code and/or spectacle prescription verifying the condition. For anisometropia and/or high ametropia, enter the spectacle prescription on the lab invoice for verification purposes. Not all conditions can be verified on Eyefinity. See Submitting Claims for additional instructions.

SCLERAL LENSES (FOR COVERED CONTACTS AND VISUALLY NECESSARY CONTACTS)

Bill scleral lenses using HCPCS V2530 or V2531. Please note that hybrid contact lenses are not scleral lenses and will not be reimbursed as sclerals. Bill hybrid lenses using V2599.

When submitting a claim using V2531, you must provide the following information in Box 19:

- Type of lens Scleral
- The scleral lens manufacturer/brand

If this information is missing or incomplete, it may result in claim reimbursement at the V2599 rate.

HYBRID AND PROPRIETARY LENSES (FOR COVERED CONTACTS AND VISUALLY NECESSARY CONTACTS)

Use V2599 for hybrid lenses, as well as proprietary lenses that do not have specific HCPCS codes.

When submitting a claim using V2599, you must provide the following information in Box 19:

Type of lens (e.g., hybrid contact lens, Rose K[™])

The lens manufacturer/brand

If the information is missing or incomplete, it will result in claim reimbursement at the V2510 rate.

PIGGYBACK LENSES BENEFIT

Piggyback lenses are a covered benefit for patients meeting one of the conditions above, and who aren't able to tolerate rigid gas permeable contact lenses. This requires the use of soft contact lenses and rigid gas permeable contact lenses, in the manner of a piggyback fitting.

When submitting a claim for piggyback lenses, you must provide the following information in Box 19:

Piggyback lenses

SPECTACLE LENSES TO WEAR OVER CONTACTS BENEFIT

Contacts with spectacle lenses to wear over contacts are covered benefits for patients with the following conditions:

- Aphakia H27.00 H27.03 or Q12.3
- High ametropia—10.00 diopters or greater
- Presbyopia H52.4
- Pseudophakia Z96.1
- Accommodative disorder
- Binocular function disorder
- Different prism requirements for distance and near vision

A prescription is required for the lenses. Plano lenses aren't a covered benefit.

When your patient qualifies for spectacle lenses to be worn over contact lenses, request the spectacle lenses claim number at the same time or within 30 days of the contact lens claim submission date. For patients with keratoconus, request a claim number for spectacle lenses to be worn over contact lenses within 12 months of the contact lens claim submission date. Frames are a private transaction between you and your patient.

If your patient meets the benefit criteria for visually necessary contact lenses above and also requires spectacle lenses to wear over the contacts, please verify that the above criteria is met, and call VSP at 800.615.1883 to obtain a claim number. Please have the relevant criteria information available when calling.

SUBMITTING CLAIMS

Request a case number when your patient meets the benefit coverage criteria above, but you can't submit your claim through eClaim at **eyefinity.com**. To get a case number so you can submit your claim through eClaim, complete a **Materials Verification Form**, which must include at least one of the qualifying criteria listed above. Please allow 5 business days for a response. Put your case number in Box 23. The following situations also require the submittal of a **Materials Verification Form**:

- ECL claims with DOS over 6 months
- Physical condition of ears or nose which prohibits the use of eyeglasses
- Physical symptoms associated with paraplegia or quadriplegia (be specific)

Fax the **Materials Verification Form** to us at **916.851.4733**. Or mail them to VSP, PO Box 385020, Birmingham, AL 35238-5020. You can find the form on VSPOnline on **eyefinity.com** or in the Tools and Forms section of this manual.

Reimbursement for Visually Necessary Contact Lenses

An annual supply of contact lenses is covered in full for patients meeting the stated benefit criteria. We'll reimburse you:

- Your assigned fee for the examination
- Allowed amount for the type and quantity of contacts provided (85% of your U&C fee for the contact lens exam services, including initial fitting and evaluation plus U&C fee for contact lens materials)

Do not balance bill your patient the difference between VSP's allowed amounts and your U&C fees for materials. Exam and material (spectacle lenses and frame) copays apply unless otherwise specified. Any fitting fees incurred after the initial 90 day period are considered a private matter between you and the patient.

Note: Fees billed to VSP for all contact lens plan benefits must be consistent with your U&C charges, regardless of the patient's coverage or allowances.

Covered Contacts and Base Visually Necessary Contact Lens Maximums			
HCPCS	Annual Replacement ¹	Planned Replacement ¹	Daily Replacement ¹
V2500*	\$251	_	_
V2501*	\$385	_	_
V2502*	\$491	_	_
V2503*	\$405	_	_
V2510*	\$450	_	_
V2511*	\$650	_	_
V2512*	\$750	_	_
V2513*	\$500	_	_
V2520	\$375	\$525	\$750
V2521	\$525	\$650	\$810
V2522	\$537	\$650	\$1000
V2523	\$475	\$600	\$625
V2530*	\$499	_	_
V2531*	\$987	_	_
V2599**	\$1,150	\$1,500	_
Piggyback	\$1,150	\$1,500	_

¹Annual Replacement is 1-2 units. Planned Replacement is 3-360 units. Daily Replacement is 361+ units.

^{*}These services shouldn't be billed for more than 2 units. If billed with higher unit counts, we'll pay up to the Annual Replacement lens maximum. Refer to billing instructions for scleral lenses above.

^{**}These services shouldn't be billed for more than 360 units. If billed with higher unit counts, we'll pay up to the Planned Replacement lens maximum. Refer to billing instructions for hybrid and proprietary lenses above.

Visually Necessary Specialty Contact Lenses If billing with CPT code 92072*, 92311*, 92312* or 92313* – or one of these			
diagnosis codes:			
*Codes may not be billed together on the same of	laim.		
Description	ICD-10 Codes:		
Absence of iris (Aniridia)	Q13.1		
Achromatopsia	H53.51		
Adherent leukoma	H17.00 through H17.03		
Albinism	E70.30		
Aphakia	H27.00 through H27.03		
Band keratopathy	H18.421 through H18.429		
Breakdown (mechanical) of other ocular prosthetic devices, implants and grafts	T85.318A through T85.318S		
Bullous keratopathy	H18.10 through H18.13		
Central corneal opacity	H17.10 through H17.13		
Coloboma of iris	Q13.0		
Congenital aphakia	Q12.3		
Congenital corneal opacity	Q13.3		
Corneal ectasia	H18.711 through H18.719		
Corneal scars and opacities	H17.00 through H17.9, A18.59		
Corneal staphyloma	H18.721 through H18.729		
Corneal transplant failure	T86.841		
Corneal transplant rejection	T86.840		
Corneal transplant status	Z94.7		
Corrosion of cornea and conjunctival sac	T26.60XA through T26.62XS		
Deep vascularization of cornea	H16.441 through H16.449		
Displacement of other ocular prosthetic devices, implants and grafts	T85.328A through T85.328S		
Endothelial corneal dystrophy	H18.51		
Enophthalmos due to atrophy of orbital tissue	H05.419		
Epithelial (juvenile) corneal dystrophy	H18.52		
Folds and rupture in Bowman's membrane	H18.311 through H18.319		
Graft-versus-host disease	D89.813		
Granular corneal dystrophy	H18.53		
Keratitis	H16.001 through H16.079		
Keratoconus, stable	H18.611 through H18.619		
Keratoconus, unspecified	H18.601 through H18.629		
Keratoconus, unstable	H18.621 through H18.629		
Keratoconjunctivitis sicca, in Sjogren's syndrome	M35.01		
Keratomalacia	H18.441 through H18.449		
Lattice corneal dystrophy	H18.54		
Localized vascularization of cornea	H16.431 - H16.439		
	i .		

Macular corneal dystrophy	H18.55
Minor opacity of cornea	H17.811 through H17.819
Nodular corneal degeneration	H18.451 through H18.459
Ocular laceration and rupture with prolapse or loss of intraocular tissue	S05.20XA through S05.22XS
Ocular laceration without prolapse or loss of intraocular tissue	S05.30XA through S05.32XS
Other calcerous corneal degeneration	H18.43
Other congenital corneal malformations	Q13.4
Other corneal degeneration	H18.49
Other corneal scars and opacities	H17.89
Other hereditary corneal dystrophies	H18.59
Other injuries of eye and orbit	S05.8X1A through S05.8X9S
Other keratitis	H16.8
Other mechanical complication of other ocular prosthetic devices, implants and grafts	T85.398A through T85.398S
Other tuberculosis of eye	A18.59
Penetrating wound with foreign body	S05.50XA through S05.52XS
Peripheral corneal degeneration	H18.461 through H18.469
Peripheral opacity of cornea	H17.821 through H17.829
Pupillary abnormality	H21.561 through H21.569
Recurrent erosion of cornea	H18.831 through H18.839
Unspecified corneal deformity	H18.70
Unspecified corneal degeneration	H18.40
Unspecified corneal membrane change	H18.30
Unspecified corneal scar and opacity	H17.9
Unspecified hereditary corneal dystrophies	H18.50 through H18.59
Unspecified injury of unspecified eye and orbit	S05.90XA through S05.92XS
Vitamin A deficiency with xerophthalmic scars of cornea	E50.6

Note: To substantiate billing for Keratoconus, be sure your records include: patient history; K readings; BCVA with refraction; slit lamp examination of the cornea; corneal topography or anterior OCT of the cornea.

Visually Necessary Contact Lens Specialty Maximums					
HCPCS Annual Planned Daily Replacement Replacement Replacement					
V2500*	\$451	_	_		
V2501*	\$585	_	_		
V2502*	\$691	_	_		

V2503*	\$605	_	_
V2510*	\$657	_	_
V2511*	\$800	_	_
V2512*	\$900	_	_
V2513*	\$825	_	_
V2520**	\$500	\$650	_
V2521**	\$679	\$804	_
V2522**	\$750	\$863	_
V2523	\$650	\$775	\$800
V2530*	\$700	_	_
V2531*	\$2,300	_	_
V2599**	\$1,300	\$1,650	_
Piggyback	\$1,300	\$1,650	_

¹Annual Replacement is 1-2 units. Planned Replacement is 3-360 units. Daily Replacement is 361+ units.

Submitting Claims/Billing & Reimbursement

SUBMITTING THE CLAIM

Important! Global fees are not appropriate. Fees must be itemized and include separate charges for contact lens fitting and materials. You must bill for both the contact lens fitting and materials, to be reimbursed.

	Contact Lens Exam Copay with Materials Allowance	Exam And (Combined Contact Lens Allowance)	Total Allowance	Covered Contacts or Visually Necessary Contact Lenses
Eye Exam (WellVision Exam)	Use your patient's routine benefit for exam services.		Bill the appropriate CPT code and your U&C fee.	Use your patient's routine benefit for exam services.
Contact Lens Exam Services (Fitting and Evaluation)	Bill the appropriate CPT code and your U&C fee for the contact lens exam services (initial fitting and evaluation) provided.		Bill the appropriate CPT code and your U&C fee for the contact lens exam services (initial fitting and evaluation) provided. Must be billed with materials.	
Contact Lens Materials	 Bill the appropriate HCPCS code(s) for the materials provided. Submit your U&C fee and indicate the number of units (contacts) dispensed. To maximize your patient's benefit, dispensing an annual supply of contact 			

^{*}These services shouldn't be billed for more than 2 units. If billed with higher unit counts, we'll pay up to the Annual Replacement lens maximum.

^{**}These services shouldn't be billed for more than 360 units. If billed with higher unit counts, we'll pay up to the Planned Replacement lens maximum.

lenses at one time is required under the Covered Contact Lenses and the NCL benefit, and we recommend it for all contact lens benefits, if the patient is going to need an annual supply. VSP should only be billed for an annual supply of lenses and shouldn't be billed for additional lenses. Additional lenses should be handled as a private transaction between you and the patient.

 Each contact lens is considered one unit. Bill the total number of units provided based on the type of lenses dispensed:

Unit Count, Type of contacts

1–2 units, Conventional (non-disposable) contacts

3-52 units, Planned replacement (month/quarter) or 14-day disposables

53-106 units, 7-day disposables

107-361+ units, 1-day disposables

To ensure proper payment for piggyback contact lenses, bill all the appropriate HCPCS code(s) for materials provided. For hybrid contacts, bill with the miscellaneous contact lens code.

REIMBURSEMENT

Important! Determine your U&C fees for contact lens exam services (initial fitting and evaluation), then add taxes if applicable (see chart below). Bill this amount on the claim. Follow your state tax guidelines.

New Mexico doctors: Determine your total fees for services and materials. Bill this amount on the claim.

	Contact Lens Exam Copay with Materials Allowance	Exam And (Combined Contact Lens Allowance)		
VSP Payment	You'll receive your assigned fee for the eye exam.	You'll receive your assigned fee for the eye exam.		
	In addition, we'll pay you 85% of your U&C fees, less the patient copay, for contact lens exam services (initial fitting and evaluation). We will also pay your U&C fees for	In addition, we'll pay 85% of your contact lens exam services (initial fitting and evaluation) U&C fees and your U&C fees for materials up to your patient's Exam And contact lens allowance.		
	materials up to your patient's contact lens materials allowance.	Contact lens exam services (fitting and evaluation) only (no materials): VSP will reimburse you up to \$60.		
		Contact lens materials only (contact lens exam services received elsewhere): If your patient is not eligible for services, contact VSP at 800.615.1883 for more information.		
Balance Billing	Your patient is responsible for the contact lens exam services copay or 85% of your U&C fees, whichever is less, and the difference between their contact lens materials allowance and	Your patient is responsible for the difference between their allowance and 85% of U&C fee for contact lens exam services (initial fitting and evaluation) fee and 100% of your U&C fee for materials.		
	U&C fee for materials.	Contact lens exam services (initial fitting and evaluation) only (no materials): Your patient is responsible for your U&C fees for contact lens exam services (initial fitting and evaluation) at 85% of U&C, less the \$60 paid by VSP.		

	Total Allowance	Visually Necessary Contact Lenses	Covered Contact Lenses
VSP Payment	We'll pay your exam and contact lens exam services (initial fitting and evaluation) fees at 85% of U&C plus your U&C fees for materials up to the patient's Total contact lens allowance.	You'll receive your assigned fee for the eye exam. In addition, we'll pay your contact lens exam services (initial fitting and evaluation) fees at 85% of U&C and your U&C fees for materials up to the maximum allowed for the type of contact lenses provided.	We'll pay your contact lens exam services (initial fitting and evaluation) fees at 85% of U&C and your U&C fees for materials up to the maximum allowed for the type of contact lenses provided.
Balance Billing	Your patient is responsible for the difference between their allowance and your discounted fees for the eye exam and contact lens exam services (initial fitting and evaluation) plus your U&C fees for materials.	For an annual supply, don't balance bill your patient for the difference between your U&C fees and our allowable amount.	For an annual supply, don't balance bill your patient for the difference between your U&C fees and our allowable amount.

Note: Failure to record your contact lens evaluations, fittings and follow-ups may result in the denial of payment for services.

Ensure that your medical records accurately support the diagnosis submitted on the claim when billing for Visually Necessary Contact Lenses. By doing so your payment will not be denied if the diagnosis billed is substantiated by the clinical findings documented in the patient's record.

VSP Access Plan® & VSP Access Indemnity PlanSM

VSP's Access Plan is a vision savings program on an eye exam and eyewear through a VSP network provider. The Access Indemnity Plan combines the Access Plan with an indemnity schedule of allowances, established by the client.

VSP Access Plan®

ELIGIBILITY & AUTHORIZATION

Eligibility can be obtained on eyefinity.com or by calling VSP at 800.615.1883.

EXAM SERVICES

- Patients are eligible for eye exams, including if only a refraction is performed at 80% of U&C.
- Coverage only applies to services and procedures included in a WellVision[®] Exam. It
 doesn't apply to additional diagnoses and treatment.

MATERIALS

Charge patients 80% of U&C for frames, lenses, and lens enhancements when a complete pair of prescription glasses or non-prescription sunglasses is dispensed. The benefit:

- Is unlimited for 12 months on or following an exam from a VSP doctor.
- Use professional judgment when evaluating prescriptions from another doctor.
- You can request additional routine exams at 80% of U&C.
- Doesn't apply to cleaning products or repairs of prescription lenses or frames.

CONTACT LENS SERVICES

Charge patients 85% of U&C for contact lens exam services (F&E) and follow-up services. The benefit:

- Applies to services for prescription lenses only.
- Is unlimited for 12 months on or following an exam from a VSP Network Doctor.
- Use professional judgment when evaluating prescriptions from another doctor.
- Doesn't apply to contact lens materials, solutions, cleaning products or service agreements.

The benefits are considered a private transaction between you and your patient; your patient is responsible for paying for the services or materials.

VSP LASER VISIONCARESM PROGRAM

- The program includes access to either Photorefractive Keratectomy (PRK) or Laser In-Situ Keratomileusis (LASIK) at a reduced cost, up to a maximum fee to the patient of \$1,500 per eye for PRK, \$1,800 per eye for LASIK, and \$2,300 per eye for Custom LASIK with wavefront technology using the microkeratome, Custom PRK, or Bladeless LASIK.
- Members receive a complimentary screening as well as preoperative, and postoperative services through participating VSP doctors.
- If the laser center is offering a temporary price reduction, VSP members will get 5% off the advertised price if that's less than the usual discount price.

 Please see the Laser VisionCare section under Programs on VSPOnline on eyefinity.com for information on how to participate or for a list of participating facilities.

VSP Access Indemnity PlanSM

ELIGIBILITY & AUTHORIZATION

Eligibility can be obtained on eyefinity.com or by calling VSP at 800.615.1883.

Allowances are paid by us only once during each eligibility period.

EXAM COVERAGE

- Patients are eligible for an eye exam and additional eye exams, including if only a refraction is performed at 80% of U&C. However, the allowance schedule applies only once.
- Coverage only applies to services and procedures included in an eye exam. It doesn't apply to additional diagnoses and treatment.
- Deduct 20% from the exam first, then apply the allowance.

MATERIALS COVERAGE

Patients are eligible for prescription lens, lens enhancements **and/or** frame (complete pair not required) at 80% of U&C, plus a group-specific schedule of allowances. The benefit:

- Is unlimited for 12 months on or following the date of the last covered eye exam, however the allowance schedule apples only once.
- Use professional judgment when evaluating prescriptions from another doctor.
- You can request additional routine exams at 80% U&C.
- Doesn't apply to cleaning products or repairs of prescription lenses or frames.
- Deduct 20% from the materials first, then apply the allowance.

CONTACT LENSES

Patients are eligible for contact lens exam services (evaluation/fitting services and follow-up services) at 85% U&C. You may charge your U&C fees for contact lens materials. Elective or visually necessary contact lenses are chosen in place of a complete pair of prescription glasses. You may bill the patient for any fees over the allowance and any applicable copay amount. The benefit:

- Is based on your total U&C fee.
- Applies to services for prescription contact lenses only.
- Is unlimited for 12 months on or following the date of the last covered eye exam, however the allowance schedule apples only once.
- Use professional judgment when evaluating prescriptions from another doctor.
- Doesn't apply to contact lens materials, solutions, cleaning products or service agreements.
- Deduct 15% from contact lens exam services (F&E) charge, then add your U&C fees for contact lens materials and apply the allowance.

LAB

Lab work is handled privately. You may provide lenses through any lab, including in-office labs.

VALUE-ADDED BENEFITS

The value-added benefits below are considered a private transaction between you and your patient; your patient must pay for any additional items:

- Patients are eligible for additional complete sets of prescription glasses or nonprescription sunglasses from any VSP doctor within 12 months of the last eye exam at 80% of U&C. The benefit:
- Is based on your total U&C fee.
- Is unlimited for 12 months on or following the date of the last covered eye exam.
- Use professional judgment when evaluating prescriptions from another doctor.
- You can request an additional routine exam at 80% of U&C.
- Doesn't apply to cleaning products or repairs of prescription lenses or frames.
 - Patients are eligible for contact lens exam services (evaluation/fitting services and follow-up services) at 85% of U&C. The benefit:
- Is based on your total U&C fee.
- Applies to services for prescription contact lenses only.
- Is unlimited for 12 months on or following the date of the last covered eye exam.
- Use professional judgment when evaluating prescriptions from another doctor.
- Doesn't apply to solutions, cleaning products or service agreements.

VSP LASER VISIONCARESM PROGRAM

- The program includes access to either Photorefractive Keratectomy (PRK) or Laser In-Situ Keratomileusis (LASIK) at a reduced cost, up to a maximum fee to the patient of \$1,500 per eye for PRK, \$1,800 per eye for LASIK, and \$2,300 per eye for Custom LASIK with wavefront technology using the microkeratome, Custom PRK, or Bladeless LASIK.
- Members receive a complimentary screening as well as preoperative, and postoperative services through participating VSP doctors.
- If the laser center is offering a temporary price reduction, VSP members will get 5% off the advertised price if that's less than the usual discount price.
- Please see the Laser VisionCare page under the Programs section of VSPOnline on eyefinity.com for information on how to participate or for a list of participating facilities.

Submitting Claims/Billing & Reimbursement

VSP Access Plan®

Apply the VSP Access Plan vision savings, as follows: exam at 80% of U&C; glasses at80% of U&C; contact lens exam at 85% of U&C. Handle the visit as a private pay transaction. Don't submit a claim to VSP. Collect the appropriate fees from the patient.

VSP ACCESS INDEMNITY PLANSM

- Apply the VSP Access Indemnity Plan benefit to your U&C professional fees.
- Subtract your patient's indemnity allowance (found on the Patient Record Report) from adjusted U&C fees.
- Bill your patient for the difference between your adjusted U&C fees and the indemnity allowance.
- Bill VSP for services.
- Your patients may use their benefits for prescription glasses (lens and/or frame) or contact lens fitting/materials.
- For your patients with combined allowances, bill all services at the same time so your patients get their full benefits.

Glasses: Bill using eClaim.

- Complete the Invoice Services page and select "Non-VSP lab (Private Invoice)."
- Click on the "Calculate HCPCS and Continue" button.
- Complete the Diagnosis and Services page by entering your full U&C fees next to the appropriate CPT/HCPCS code.

Contact Lenses: Bill using eClaim.

- · Choose the type of contacts dispensed.
- Click on the "Calculate HCPCS and Continue" button.
- Complete the Diagnosis and Services page by entering your full U&C fees next to the appropriate CPT/HCPCS code.
- Please see the Necessary Contact Lens Benefit Criteria section of your VSP Provider Reference Manual for more information regarding benefit criteria and claim submission.

Following is an example of an exam, prescription lenses and frame provided under the VSP Access Indemnity Plan. The indicated U&C fees and indemnity allowance amounts are examples only.

Patient pays:	\$22	\$6	\$ 16	\$40
Subtract indemnity allowance:	-\$30	-\$30	-\$0	-\$40
Subtract 20% from your U&C fee:	-\$13	-\$9	-\$4	-\$20
Your U&C fee is:	\$65	\$45	\$20	\$100
	Eye Exam	Lenses	Tint	Frame

VSP INTEGRATED PRIMARY EYECARE PROGRAMSM

The Integrated Primary EyeCare Program lets VSP network doctors work directly with VSP's health plan clients to obtain eligibility, authorizations, and submit claims for medical eyecare. The program is an addition to the VSP medical product portfolio that supports the ability of all VSP network doctors to practice to their full scope of licensure.

Through Integrated Primary EyeCare, enrollees of VSP-contracted health plan clients will gain access to VSP network doctors. At the time a health plan client contracts with VSP to provide this program in your area, you will be provided with specific health plan client information, including the negotiated reimbursement rate.

Enrollment/Doctor Participation

Enrollment will be automatic for each network in which a doctor participates (e.g., VSP, Select, Advantage, Choice, and Medicaid). Integrated Primary EyeCare patients can only be referred to another doctor or refused service, if you're not licensed to perform the service needed.

To render services through this program, VSP network doctors agree to:

- Maintain an active status with VSP.
- Follow each health plan client's policies and procedures relating to the delivery of medical eyecare.
- Be listed in the health plan's provider directory.
- Accept compensation that is based on a percentage of the Medicare or Medicaid fee schedule for your locality and/or state, and which may vary by client. (See Client Details pages of the VSP Provider Reference Manual for specific details.)
- See all eligible members of VSP-contracted health plan clients.
- Submit Integrated Primary EyeCare claims to the patient's health plan carrier, not to VSP.
- Accept payment for services under the program from the patient's health plan carrier or its administrative services provider, not VSP.
- Accept payment, less any copays or coinsurance by the VSP-contracted health plan client, as payment in full for services covered under the Integrated Primary EyeCare Program.
- Submit all complaints and grievances regarding Integrated Primary EyeCare patients and claims to the health plan client, and hold VSP harmless from such complaints and grievances.

Eligibility & Authorization

Please refer to Client Details for additional information.

Submitting Claims/Billing & Reimbursement

Compensation is based on a percentage of either the Medicare RBRVS allowables for your location or the state Medicaid fee schedule. VSP will negotiate the reimbursement rate with the health plan client on the doctors' behalf. Each client contract requires clients to follow state and federal guidelines when paying doctors.

VSP PRIMARY EYECARE PLANSM

Primary EyeCare plans are designed to provide supplemental medical eyecare coverage to VSP patients. VSP Primary EyeCare coverage is secondary to other medical eye insurance coverage that may reimburse you, if you are a participating provider with the patient's medical plan. Please refer to Coordination of Benefits in this section for more information.

The VSP Primary EyeCare Plan covers detection, treatment and management of ocular and/or systemic conditions that produce ocular or visual symptoms. The Primary EyeCare Core Benefits List lists all covered procedures and related service and frequency limitations.

Primary Eyecare also covers retinal screening; a service linked to measurable health benefits and cost savings. Retinal screening is available only to eligible Signature and Choice patients who have diabetes but don't show signs of diabetic eye disease. Refer to CPT 92250 below for information on claims submittal.

Symptoms & Conditions

Examples of conditions that may be covered under the Primary EyeCare Plan include, but aren't limited to:

- Ocular discomfort or pain
- Episodic or recent field loss
- Red eyes
- Conjunctivitis

- Ocular foreign body sensation
- Recent onset of flashes or floaters
- Swollen lids
- Pain in or around the eyes

Exclusions

The following services aren't covered under the Primary EyeCare Plan:

- Pre- and post-operative services
- Laser surgery
- Services provided for refractive diagnoses (this may be covered under your patient's routine benefit).
- Most lab tests, including surgical pathology and microbiology (coordinate this with your patient's primary medical doctor).
- Prescriptions (Depending on your license and state law, you may be able to write prescriptions for your patients to submit directly to their medical prescription plans. Otherwise, give your prescription recommendation to your patient's primary care physician.)
- Materials such as glasses or contact lenses

Eligibility & Authorization

Your patients don't need a referral from their primary care physician before their first visit, unless the employer requires it. Patients can call for an appointment or be seen immediately if they need urgent care.

Check your patient's eligibility before giving services. Refer ineligible patients back to their primary care physicians, unless you participate on their medical plan panel. Patients choosing to get services without checking eligibility should sign a Patient Responsibility Statement before receiving services. You can find the statement on **VSPOnline** on **eyefinity.com**.

Note: Bill according to the reason the patient stated for making the appointment (chief complaint). If, during the course of the routine exam, you discover a medical condition, you should still report and bill the visit as routine. You can then follow up with additional

services and/or procedures, as appropriate, to treat or monitor the pathology and bill the appropriate medical CPT codes.

Referrals

If your patient needs more treatment than you're licensed for, or if your patient does not have Primary EyeCare coverage and does not agree to pay out of pocket for services, refer the patient to a doctor in the patient's network whose office can provide such services or to the patient's primary care physician.

When making referrals, use the following guidelines and those listed under Patient Referrals in **Eye Exams** section:

- Follow all referral protocols set by your patient's health plan. Typically, an HMO requires that
 patient referrals be coordinated by the primary care physician (PCP). However, a PPO allows
 patients to receive care from any medical provider without a PCP referral.
- Provide your findings, in writing, to the doctor you're referring the patient to.
- Forward your diagnostic findings, treatment plan and follow-up results to your patient's primary
 care physician. To help you coordinate care for patients with diabetes, we provide the optional
 Eye Health Management Primary Care Physician Communication Form, available on
 VSPOnline on eyefinity.com and in eClaim. This easy-to-use form is a convenient way to help
 manage eye health for patients with diabetes and underscores the importance of regular eye
 exams.

Instructions for the administration of specific client plans are outlined in **Client Details.** Please check client details before providing services to covered patients.

Copays

Copays apply only to exams and consultations. HMO patients' ID cards may show copay amounts. Or you can contact VSP for copay information.

Note: Patient's paid copay amount should never exceed your VSP payable fee for the service provided.

Coordination of Benefits

Coordination of benefits (COB) applies to the payment of medical eyecare benefits when a member is covered under two or more benefit plans. If a member has medical benefits under another plan that you're contracted with, that plan is primary and VSP is secondary. You're responsible for verifying other coverage, which may also include out-of-network reimbursement, as well as billing and collecting from the other carrier(s).

Note: We'll only coordinate Primary EyeCare benefits with services provided for medical eyecare.

VSP AS SECONDARY PAYOR

If we're the secondary payor, bill us for your patient's out-of-pocket expenses. Examples are copays, deductibles, charges for non-covered services, or charges for services not covered fully by the primary carrier. We follow plan policies for reimbursing these charges. However, we don't pay more for approved services than what you would have received if we were the primary carrier.

To coordinate benefits, submit the following information to us within six months from the issue date of the Explanation of Payment (EOP) or Explanation of Benefits (EOB) of the primary carrier:

A copy of the EOP indicating patient expenses and/or service denials from the primary carrier

A copy of the original CMS-1500 claim form

Exam Coverage

A new patient is someone who hasn't received services from you, or any doctor of the same specialty in your practice, in the past three years.

Note: Comprehensive exams are covered once in a 12-month period. We'll reimburse additional comprehensive exams at the intermediate level.

Code	Services
92002, 92004	Ophthalmological services, new patient
92012, 92014	Ophthalmological services, established patient
99201-99205	Office or other outpatient visit, new patient
99211-99215	Office or other outpatient visit, established patient

Exceptions: Reimbursements aren't available for ophthalmological exams or office visits when:

- An intermediate or comprehensive general ophthalmological exam with the same date of service was already submitted for this or any other VSP plan.
- An evaluation and management office visit with the same date of service was already submitted for this or any other VSP plan.
- Established benefit criteria hasn't been met.

Note: If any of the above Evaluation and Management Services are performed remotely for the patient, bill the CPT code with a GQ or 95 modifier, as appropriate.

Eye Exams for Diabetic Patients

Bill annual eye exams for diabetic patients without ocular complications or symptoms as a routine exam to your patient's VSP WellVision plan, if available. If WellVision benefits aren't available and ocular complications or symptoms exist, you can bill these exams under the Primary EyeCare Plan, if your patient has Primary EyeCare. Indicate evidence and progression of retinopathy with diagnosis codes. Use the most specific diagnosis codes whenever possible.

Note: We consider fundus photos and **opto**map[®] retinal exams to be separate procedures. They are not acceptable as a replacement for performing direct or indirect ophthalmoscopy or dilation for diabetic patients. When billing eye exams or other services for patients with diabetes, remember to include code 3072F to indicate no evidence of retinopathy in the prior year, when applicable. Always bill 3072F with a \$0.00 charge amount.

Medical and Surgical Services

Use the following procedure codes to report only those services appropriate for your licensure and your state's current regulations.

Coverage for some services is limited to the allowance guidelines. These allowances should accommodate the required quality eyecare needs of most patients.

Billing must include all appropriate medical diagnosis codes that support the diagnoses and services rendered.

If applicable, bill the diagnosis code with the correct eye location: left, right or bilateral.

SPECIAL OPHTHALMOLOGICAL SERVICES

Code	Description
76510	Ophthalmic ultrasound, diagnostic; B-scan and quantitative A-scan performed during the same patient encounter
	Provide location modifier RT or LT.
76511	Ophthalmic ultrasound, diagnostic; quantitative A-scan only
	Provide location modifier RT or LT.
76512	Ophthalmic ultrasound, diagnostic; quantitative B-scan only
	Provide location modifier RT or LT.
76513	Ophthalmic ultrasound, diagnostic; anterior segment ultrasound, immersion B-scan or height resolution biomicroscopy
	Provide location modifier RT or LT.
76514	Corneal pachymetry
	Allowable once per lifetime per patient.
	Allowable twice per lifetime with the following diagnoses:
	Z98.83 Filtering (vitreous) bleb after glaucoma surgery status
	Allowable once per 12-month period for the following diagnoses: H18.601- H18.603 Keratoconus, unspecified
	H18.611- H18.613 Keratoconus, stable
76516	Ophthalmic biometry by ultrasound echography, A-scan
76519	Ophthalmic biometry by ultrasound echography, A-scan, with intraocular lens power calculation
70319	Provide location modifier RT or LT.
76529	Ophthalmic ultrasonic foreign body localization
	Provide location modifier RT or LT.
92020	Gonioscopy (separate procedure)
	If applicable, bill the diagnosis code with the correct eye location: left, right or bilateral.
	Allowable once per 12-month period when visual necessity is established.
	Allowable twice per 12-month period for patients with the following diagnoses:
	E08.311 - E13.3599 Diabetes mellitus with diabetic retinopathy H34.00 - H34.9 Retinal Vascular Occlusion
	H40.001 - H40.063 Glaucoma Suspect
	H40.10X0 - H40.1194 Primary open-angle glaucoma
	H40.20X0 - H40.243 Primary Angle-closure Glaucoma
	H40.61X0 - H40.63X4 Glaucoma Secondary to Drugs
	Q15.0 Congenital Glaucoma
92025	Computerized corneal topography with interpretation and report
	Allowable once per 12-month period for the following diagnoses:
	H11.001 - H11.063 Pterygium
	H52.211 - H52.213 Irregular astigmatism
	Q13.4 Congenital anomalies of corneal size and shape

Code	Description
	Allowable twice per 12-month period for the following diagnoses:
	H16.001 - H16.053 Corneal ulcer
	H17.00 - H17.9 Corneal scars and opacities
	H18.11 - H18.13 Bullous keratopathy
	H18.20 Unspecified corneal edema
	H18.221 - H18.223 Other corneal edema
	H18.40 Corneal degeneration, unspecified
	H18.451 - H18.453 Nodular degeneration of cornea H18.461 - H18.463 Peripheral degenerations of cornea
	H18.49 Other corneal degenerations
	H18.50 - H18.59 Hereditary corneal dystrophies
	H18.601 - H18.623 Keratoconus H18.70 - H18.793 Other corneal deformities
	H18.831 - H18.833 Recurrent erosion of cornea T26.11XA - T26.12XS Burn of cornea and conjunctival sac
	T26.61XA - T26.62XS Corrosion of cornea and conjunctival sac
	Z94.7 Corneal transplant status
92060	Sensorimotor exam
	As visually necessary.
92071	Fitting of contact lens for treatment of ocular surface disease
	Allowable diagnosis codes:
	H16.101 - H16.103 Unspecified superficial keratitis
	H16.141 - H16.143 Punctate keratitis
	H16.9 Unspecified keratitis
	H18.11 - H18.13 Bullous keratopathy
	H18.51 Endothelial corneal dystrophy
	H18.54 Lattice corneal dystrophy
	H18.59 Other hereditary corneal dystrophies
	H18.831 - H18.833 Recurrent erosion cornea
	H18.821 - H18.823 Corneal disorder due to contact lens
	H18.451 - H18.453 Nodular corneal degeneration
	S05.00XA - S05.02XS Injury of conjunctiva and corneal abrasion without foreign body
	T15.00XA - T15.02XS Foreign body in cornea
	T85.318A - T85.318S Breakdown (mechanical) of other ocular prosthetic devices, implants and grafts
	T85.328A - T85.328S Displacement of other ocular prosthetic devices, implants and grafts
	T85.398A - T85.398S Other mechanical complication of other ocular prosthetic devices, implants and grafts
	T86.840 Corneal transplant rejection
	T86.841 Corneal transplant failure
	Z94.7 Corneal transplant status
	Provide location modifier RT or LT.
99070	Supplies are materials (except spectacles). Use for bandage contact lens only. Bill with 92071
	only.
1	

Code	Description
	Provide location modifier RT or LT.
92081- 92083	Visual field exam, unilateral or bilateral, with interpretation and report
	Service Allowance:
	Allowable twice per 12-month period when visual necessity is established.
	Bill with an appropriate medical diagnosis code.
92100	Serial tonometry with multiple measurements of intraocular pressure over an extended interval of time with interpretation and report, same day. See Special Handling Procedures for more information.
92132	Scanning computerized ophthalmic diagnostic imaging, anterior segment, with interpretation and report, bilateral
	Allowable up to two times per 12-month period for the following diagnoses:
	A18.59 Other tuberculosis of eye
	H17.01 - H17.03 Adherent leukoma
	H17.11 - H17.13 Central corneal opacity
	H17.811 - H17.813 Minor opacity of cornea
	H17.821 - H17.823 Peripheral opacity of cornea
	H17.89 Other corneal scars and opacities
	H17.9 Unspecified corneal scar and opacity
	H18.11 - H18.13 Bullous keratopathy
	H18.20 Unspecified corneal edema
	H18.211 - H18.213 Corneal edema secondary to contact lens
	H18.221 - H18.223 Idiopathic corneal edema
	H18.231 - H18.233 Secondary corneal edema
	H21.89 Other specified disorders of iris and ciliary body
	H22 Disorders of iris and ciliary body in diseases classified elsewhere
	H40.1210 - H40.1294 Low-tension glaucoma
	H40.1310 - H40.1394 Pigmentary glaucoma
	H40.1410 - H40.1494 Capsular glaucoma with pseudoexfoliation of lens
	H40.20X0 - H40.20X4 Unspecified primary angle-closure glaucoma
	H40.211 - H40.213 Acute angle-closure glaucoma
	H40.2210 - H40.2294 Chronic angle-closure glaucoma
	H40.231 - H40.233 Intermittent angle-closure glaucoma
	H40.241 - H40.243 Residual stage of angle-closure glaucoma
	H40.30X0 - H40.33X4 Glaucoma secondary to eye trauma
	H40.40X0 - H40.43X4 Glaucoma secondary to eye inflammation
	H40.50X0 - H40.53X4 Glaucoma secondary to other eye disorders
	H40.60X0 - H40.63X4 Glaucoma secondary to drugs
	H40.811 - H40.813 Glaucoma with increased episcleral venous pressure
	H40.821 - H40.823 Hypersecretion glaucoma
	H40.831 - H40.833 Aqueous misdirection
	H40.89 Other specified glaucoma
	H42 Glaucoma in diseases classified elsewhere

Code	Description
92133	Scanning computerized ophthalmic diagnostic imaging, posterior segment, with interpretation
	and report, bilateral; optic nerve
	Allowable once per 12-month period for the following diagnoses:
	E08.311 Diabetes mellitus due to underlying condition with unspecified diabetic retinopathy with
	macular edema
	E08.319 Diabetes mellitus due to underlying condition with unspecified diabetic retinopathy without macular edema
	E08.3211 – E08.3399 Diabetes mellitus due to underlying condition with diabetic retinopathy
	E09.3211 – E09.3399 Drug or chemical induced diabetes mellitus with diabetic retinopathy
	E10.311 Type 1 diabetes mellitus with unspecified diabetic retinopathy with macular edema
	E10.319 Type 1 diabetes mellitus with unspecified diabetic retinopathy without macular edema
	E10.3211 - E10.3219 Type 1 diabetes mellitus with mild nonproliferative diabetic retinopathy with macular edema
	E10.3291 - E10.3299 Type 1 diabetes mellitus with mild nonproliferative diabetic retinopathy without macular edema
	E10.3311 - E10.3319 Type 1 diabetes mellitus with moderate nonproliferative diabetic retinopathy with macular edema
	E10.3391 - E10.3399 Type 1 diabetes mellitus with moderate nonproliferative diabetic retinopathy without macular edema
	E11.311 Type 2 diabetes mellitus with unspecified diabetic retinopathy with macular edema
	E11.319 Type 2 diabetes mellitus with unspecified diabetic retinopathy without macular edema
	E11.3211 - E11.3219 Type 2 diabetes mellitus with mild nonproliferative diabetic retinopathy with macular edema
	E11.3291 - E11.3299 Type 2 diabetes mellitus with mild nonproliferative diabetic retinopathy without macular edema
	E11.3311 - E11.3319 Type 2 diabetes mellitus with moderate nonproliferative diabetic retinopathy with macular edema
	E11.3391 - E11.3399 Type 2 diabetes mellitus with moderate nonproliferative diabetic retinopathy without macular edema
	E13.311 Other specified diabetes mellitus with unspecified diabetic retinopathy with macular edema
	E13.319 Other specified diabetes mellitus with unspecified diabetic retinopathy without macular edema
	E13.3211 - E13.3219 Other specified diabetes mellitus with mild nonproliferative diabetic retinopathy with macular edema
	E13.3291 - E13.3299 Other specified diabetes mellitus with mild nonproliferative diabetic retinopathy without macular edema
	E13.3311 - E13.3319 Other specified diabetes mellitus with moderate nonproliferative diabetic retinopathy with macular edema
	E13.3391 - E13.3399 Other specified diabetes mellitus with moderate nonproliferative diabetic retinopathy without macular edema
	H31.101 - H31.103 Choroidal degeneration
	H31.111 - H31.113 Age-related choroidal atrophy
	H31.121 - H31.123 Diffuse secondary atrophy of choroid
	H33.331 - H33.333 Multiple defects of retina without detachment
	H35.00 Unspecified background retinopathy
	H35.40 - H35.469 Peripheral retinal degeneration

Code	Description
	H35.50 Unspecified hereditary retinal dystrophy
	H35.51 Vitreoretinal dystrophy
	H35.52 Pigmentary retinal dystrophy
	H35.53 Other dystrophies primarily involving the sensory retina
	H35.54 Dystrophies primarily involving the retinal pigment epithelium
	H35.361 - H35.363 Drusen (degenerative) of macula
	H36 Retinal disorders in diseases classified elsewhere
	H46.01 - H46.03 Optic papillitis
	H46.11 - H46.13 Retrobulbar neuritis
	H46.2 Nutritional optic neuropathy
	H46.3 Toxic optic neuropathy
	H46.8 Other optic neuritis
	H46.9 Unspecified optic neuritis
	H47.011 - H47.013 Ischemic optic neuropathy
	H47.021 - H47.023 Hemorrhage in optic nerve sheath
	H47.031 - H47.033 Optic nerve hypoplasia
	H47.091 - H47.093 Other disorders of optic nerve, not elsewhere classified
	H47.10 - H47.13 Papilledema
	H47.141 - H47.143 Foster-Kennedy syndrome
	H47.20 - H47.299 Optic atrophy
	H47.311 - H47.313 Coloboma of optic disc
	H47.321 - H47.323 Drusen of optic disc
	H47.331 - H47.333 Pseudopapilledema of optic disc
	H47.391 - H47.393 Other disorders of optic disc
	H47.41 - H47.49 Disorders of optic chiasm
	H47.511 - H47.539 Disorders of visual pathways
	H47.611 - H47.619 Cortical blindness
	H47.621 - H47.649 Disorders of visual cortex
	H47.9 Unspecified disorder of visual pathways
	H53.40 - H53.489 Visual field defects
	Q15.0 Congenital glaucoma
	Allowable twice per 12-month period for the following diagnoses:
	D31.30 Benign neoplasm of unspecified choroid
	E08.3411 - E08.3599 Diabetes mellitus due to underlying condition with diabetic retinopathy
	E09.3411 - E09.3599 Drug or chemical induced diabetes mellitus with diabetic retinopathy
	E10.3411 - E10.3419 Type 1 diabetes mellitus with severe nonproliferative diabetic retinopathy with macular edema
	E10.3491 - E10.3499 Type 1 diabetes mellitus with severe nonproliferative diabetic retinopathy without macular edema
	E10.3511 - E10.3519 Type 1 diabetes mellitus with proliferative diabetic retinopathy with macular edema
	E10.3521 - E10.3529 Type 1 diabetes mellitus with proliferative diabetic retinopathy with traction retinal detachment involving the macula

Code	Description
	E10.3531 - E10.3539 Type 1 diabetes mellitus with proliferative diabetic retinopathy with traction
	retinal detachment not involving the macula
	E10.3541 - E10.3549 Type 1 diabetes mellitus with proliferative diabetic retinopathy with combined traction retinal detachment and rhegmatogenous retinal detachment
	E10.3551 - E10.3559 Type 1 diabetes mellitus with stable proliferative diabetic retinopathy
	E10.3591 - E10.3599 Type 1 diabetes mellitus with proliferative diabetic retinopathy without macular edema
	E11.3411 - E11.3419 Type 2 diabetes mellitus with severe nonproliferative diabetic retinopathy with macular edema
	E11.3491 - E11.3499 Type 2 diabetes mellitus with severe nonproliferative diabetic retinopathy without macular edema
	E11.3511 - E11.3519 Type 2 diabetes mellitus with proliferative diabetic retinopathy with macular edema, unspecified eye
	E11.3521 - E11.3529 Type 2 diabetes mellitus with proliferative diabetic retinopathy with traction retinal detachment involving the macula
	E11.3531 - E11.3539 Type 2 diabetes mellitus with proliferative diabetic retinopathy with traction retinal detachment not involving the macula
	E11.3541 - E11.3549 Type 2 diabetes mellitus with proliferative diabetic retinopathy with combined traction retinal detachment and rhegmatogenous retinal detachment
	E11.3551 - E11.3559 Type 2 diabetes mellitus with stable proliferative diabetic retinopathy
	E11.3591 - E11.3599 Type 2 diabetes mellitus with proliferative diabetic retinopathy without macular edema
	E13.3411 - E13.3419 Other specified diabetes mellitus with severe nonproliferative diabetic retinopathy with macular edema
	E13.3491 - E13.3499 Other specified diabetes mellitus with severe nonproliferative diabetic retinopathy without macular edema
	E13.3511 - E13.3519 Other specified diabetes mellitus with proliferative diabetic retinopathy with macular edema
	E13.3521 - E13.3529 Other specified diabetes mellitus with proliferative diabetic retinopathy with traction retinal detachment involving the macula
	E13.3531 - E13.3539 Other specified diabetes mellitus with proliferative diabetic retinopathy with traction retinal detachment not involving the macula
	E13.3541 - E13.3549 Other specified diabetes mellitus with proliferative diabetic retinopathy with combined traction retinal detachment and rhegmatogenous retinal detachment
	E13.3551 - E13.3559 Other specified diabetes mellitus with stable proliferative diabetic retinopathy
	E13.3591 - E13.3599 Other specified diabetes mellitus with proliferative diabetic retinopathy without macular edema
	H33.001 - H33.059 Retinal detachment with retinal break
	H33.101 - H33.103 Unspecified retinoschisis
	H33.111 - H33.113 Cyst of ora serrate
	H33.191 - H33.193 Other retinoschisis and retinal cysts
	H33.21 - H33.23 Serous retinal detachment
	H33.301 - H33.303 Unspecified retinal break
	H33.311 - H33.313 Horseshoe tear of retina without detachment
	H33.321 - H33.323 Round hole
	H33.41 - H33.43 Traction detachment of retina
	H33.8 Other retinal detachments

Code	Description
	H34.00 - H34.9 Retinal vascular occlusion
	H35.011 - H35.079 Background retinopathy and retinal vascular changes
	H35.171 - H35.173 Retrolental fibroplasia
	H35.21 - H35.22 Other non-diabetic proliferative retinopathy
	H35.30 - H35.389 Degeneration of macula and posterior pole
	H35.61 - H35.63 Retinal hemorrhage
	H35.70 - H35.739 Separation of retinal layers
	H35.81 Retinal edema
	H35.82 Retinal ischemia
	H35.89 Other specified retinal disorders
	H35.9 Unspecified retinal disorder
	H40.001 - H40.9 Glaucoma
	H42 Glaucoma in diseases classified elsewhere
	H44.21 - H44.23 Degenerative myopia
	H44.2A - H44.2A9 Degenerative myopia with choroidal neovascularization
	H44.2B - H44.2B9 Degenerative myopia with macular hole
	H44.2C - H44.2C9 Degenerative myopia with retinal detachment
	H44.2D - H44.2D9 Degenerative myopia with foveoschisis
	H44.2E - H44.2E9 Degenerative myopia with other maculopathy
	Q14.2 Congenital malformation of optic disc
	Q14.3 Congenital malformation of choroid
	Q14.8 Other congenital malformations of posterior segment of eye
	Q15.0 Congenital glaucoma
	S05.10XA - S05.12XS Contusion of eyeball and orbital tissues
	Cannot be billed with extended ophthalmoscopy (initial or subsequent) or fundus photography.
92134	Scanning computerized ophthalmic diagnostic imaging, posterior segment, with interpretation and report, bilateral; retina
	Allowable once per 12-month period for the following diagnoses:
	E08.311 Diabetes mellitus due to underlying condition with unspecified diabetic retinopathy with macular edema
	E08.319 Diabetes mellitus due to underlying condition with unspecified diabetic retinopathy without macular edema
	E08.3211 – E08.3399 Diabetes mellitus due to underlying condition with diabetic retinopathy
	E09.3211 – E09.3399 Drug or chemical induced diabetes mellitus with diabetic retinopathy
	E10.311 Type 1 diabetes mellitus with unspecified diabetic retinopathy with macular edema
	E10.319 Type 1 diabetes mellitus with unspecified diabetic retinopathy without macular edema
	E10.3211 - E10.3219 Type 1 diabetes mellitus with mild nonproliferative diabetic retinopathy with macular edema
	E10.3291 - E10.3299 Type 1 diabetes mellitus with mild nonproliferative diabetic retinopathy without macular edema
	E10.3311 - E10.3319 Type 1 diabetes mellitus with moderate nonproliferative diabetic retinopathy with macular edema
	E10.3391 - E10.3399 Type 1 diabetes mellitus with moderate nonproliferative diabetic retinopathy without macular edema

Code	Description
	E11.311 Type 2 diabetes mellitus with unspecified diabetic retinopathy with macular edema
	E11.319 Type 2 diabetes mellitus with unspecified diabetic retinopathy without macular edema
	E11.3211 - E11.3219 Type 2 diabetes mellitus with mild nonproliferative diabetic retinopathy with macular edema
	E11.3291 - E11.3299 Type 2 diabetes mellitus with mild nonproliferative diabetic retinopathy without macular edema
	E11.3311 - E11.3319 Type 2 diabetes mellitus with moderate nonproliferative diabetic retinopathy with macular edema
	E11.3391 - E11.3399 Type 2 diabetes mellitus with moderate nonproliferative diabetic retinopathy without macular edema
	E13.311 Other specified diabetes mellitus with unspecified diabetic retinopathy with macular edema
	E13.319 Other specified diabetes mellitus with unspecified diabetic retinopathy without macular edema
	E13.3211 - E13.3219 Other specified diabetes mellitus with mild nonproliferative diabetic retinopathy with macular edema
	E13.3291 - E13.3299 Other specified diabetes mellitus with mild nonproliferative diabetic retinopathy without macular edema
	E13.3311 - E13.3319 Other specified diabetes mellitus with moderate nonproliferative diabetic retinopathy with macular edema
	E13.3391 - E13.3399 Other specified diabetes mellitus with moderate nonproliferative diabetic retinopathy without macular edema
	H31.101 - H31.103 Choroidal degeneration
	H31.111 - H31.113 Age-related choroidal atrophy
	H31.121 - H31.123 Diffuse secondary atrophy of choroid
	H33.331 - H33.333 Multiple defects of retina without detachment
	H35.00 Unspecified background retinopathy
	H35.40 - H35.469 Peripheral retinal degeneration
	H35.50 Unspecified hereditary retinal dystrophy
	H35.51 Vitreoretinal dystrophy
	H35.52 Pigmentary retinal dystrophy
	H35.53 Other dystrophies primarily involving the sensory retina
	H35.54 Dystrophies primarily involving the retinal pigment epithelium
	H35.361 - H35.363 Drusen (degenerative) of macula
	H36 Retinal disorders in diseases classified elsewhere
	H46.01 - H46.03 Optic papillitis
	H46.11 - H46.13 Retrobulbar neuritis
	H46.2 Nutritional optic neuropathy
	H46.3 Toxic optic neuropathy
	H46.8 Other optic neuritis
	H46.9 Unspecified optic neuritis
	H47.011 - H47.013 Ischemic optic neuropathy
	H47.021 - H47.023 Hemorrhage in optic nerve sheath
	H47.031 - H47.033 Optic nerve hypoplasia
	H47.091 - H47.093 Other disorders of optic nerve, not elsewhere classified
	·
	H47.10 - H47.13 Papilledema H47.141 - H47.143 Foster-Kennedy syndrome
	1147.141 - 1147.145 FUSICI-NCHINCUT SYMUTOTIC

Code	Description
	H47.20 - H47.299 Optic atrophy
	H47.311 - H47.313 Coloboma of optic disc
	H47.321 - H47.323 Drusen of optic disc
	H47.331 - H47.333 Pseudopapilledema of optic disc
	H47.391 - H47.393 Other disorders of optic disc
	H47.41 - H47.49 Disorders of optic chiasm
	H47.511 - H47.539 Disorders of visual pathways
	H47.611 - H47.619 Cortical blindness
	H47.621 - H47.649 Disorders of visual cortex
	H47.9 Unspecified disorder of visual pathways
	H53.40 - H53.489 Visual field defects
	L93.0 Discoid lupus erythematosus
	L93.2 Other local lupus erythematosus
	M05.40 or M05.49 Rheumatoid myopathy with rheumatoid arthritis
	M05.50 or M05.59 Rheumatoid polyneuropathy with rheumatoid arthritis
	M05.70 or M05.79 Rheumatoid arthritis with rheumatoid factor
	M05.80 or M05.89 Other rheumatoid arthritis with rheumatoid factor
	M05.9 Rheumatoid arthritis with rheumatoid factor, unspecified
	M06.00 or M06.09 Rheumatoid arthritis without rheumatoid factor
	M06.80 or M06.89 Other specified rheumatoid arthritis
	M06.9 Rheumatoid arthritis, unspecified
	Q15.0 Congenital glaucoma
	T37.2X1A - T37.2X4S Poisoning by antimalarials and drugs
	Z09 Encounter for follow-up examination after completed treatment for conditions other than malignant neoplasm
	Z79.84 Long term (current) use of oral hypoglycemic drugs
	Allowable twice per 12-month period for the following diagnoses:
	D31.30 Benign neoplasm of unspecified choroid
	E08.3411 - E08.3599 Diabetes mellitus due to underlying condition with diabetic retinopathy
	E09.3411 - E09.3599 Drug or chemical induced diabetes mellitus with diabetic retinopathy
	E10.3411 - E10.3419 Type 1 diabetes mellitus with severe nonproliferative diabetic retinopathy with macular edema
	E10.3491 - E10.3499 Type 1 diabetes mellitus with severe nonproliferative diabetic retinopathy without macular edema
	E10.3511 - E10.3519 Type 1 diabetes mellitus with proliferative diabetic retinopathy with macular edema
	E10.3521 - E10.3529 Type 1 diabetes mellitus with proliferative diabetic retinopathy with traction retinal detachment involving the macula
	E10.3531 - E10.3539 Type 1 diabetes mellitus with proliferative diabetic retinopathy with traction retinal detachment not involving the macula
	E10.3541 - E10.3549 Type 1 diabetes mellitus with proliferative diabetic retinopathy with combined traction retinal detachment and rhegmatogenous retinal detachment
	E10.3551 - E10.3559 Type 1 diabetes mellitus with stable proliferative diabetic retinopathy

Code	Description
	E10.3591 - E10.3599 Type 1 diabetes mellitus with proliferative diabetic retinopathy without
	macular edema
	E11.3411 - E11.3419 Type 2 diabetes mellitus with severe nonproliferative diabetic retinopathy with macular edema
	E11.3491 - E11.3499 Type 2 diabetes mellitus with severe nonproliferative diabetic retinopathy without macular edema
	E11.3511 - E11.3519 Type 2 diabetes mellitus with proliferative diabetic retinopathy with macular edema, unspecified eye
	E11.3521 - E11.3529 Type 2 diabetes mellitus with proliferative diabetic retinopathy with traction retinal detachment involving the macula
	E11.3531 - E11.3539 Type 2 diabetes mellitus with proliferative diabetic retinopathy with traction retinal detachment not involving the macula
	E11.3541 - E11.3549 Type 2 diabetes mellitus with proliferative diabetic retinopathy with combined traction retinal detachment and rhegmatogenous retinal detachment
	E11.3551 - E11.3559 Type 2 diabetes mellitus with stable proliferative diabetic retinopathy
	E11.3591 - E11.3599 Type 2 diabetes mellitus with proliferative diabetic retinopathy without macular edema
	E13.3411 - E13.3419 Other specified diabetes mellitus with severe nonproliferative diabetic retinopathy with macular edema
	E13.3491 - E13.3499 Other specified diabetes mellitus with severe nonproliferative diabetic retinopathy without macular edema
	E13.3511 - E13.3519 Other specified diabetes mellitus with proliferative diabetic retinopathy with macular edema
	E13.3521 - E13.3529 Other specified diabetes mellitus with proliferative diabetic retinopathy with traction retinal detachment involving the macula
	E13.3531 - E13.3539 Other specified diabetes mellitus with proliferative diabetic retinopathy with traction retinal detachment not involving the macula
	E13.3541 - E13.3549 Other specified diabetes mellitus with proliferative diabetic retinopathy with combined traction retinal detachment and rhegmatogenous retinal detachment
	E13.3551 - E13.3559 Other specified diabetes mellitus with stable proliferative diabetic retinopathy
	E13.3591 - E13.3599 Other specified diabetes mellitus with proliferative diabetic retinopathy without macular edema
	H33.001 - H33.059 Retinal detachment with retinal break
	H33.101 - H33.103 Unspecified retinoschisis
	H33.111 - H33.113 Cyst of ora serrate
	H33.191 - H33.193 Other retinoschisis and retinal cysts
	H33.21 - H33.23 Serous retinal detachment
	H33.301 - H33.303 Unspecified retinal break
	H33.311 - H33.313 Horseshoe tear of retina without detachment
	H33.321 - H33.323 Round hole
	H33.41 - H33.43 Traction detachment of retina
	H33.8 Other retinal detachments
	H34.00 - H34.9 Retinal vascular occlusion
	H35.011 - H35.079 Background retinopathy and retinal vascular changes
	H35.171 - H35.173 Retrolental fibroplasia
	H35.21 - H35.23 Other non-diabetic proliferative retinopathy
	H35.30 - H35.389 Degeneration of macula and posterior pole

Code	Description
	H35.61 - H35.63 Retinal hemorrhage
	H35.70 - H35.739 Separation of retinal layers
	H35.81 Retinal edema
	H35.82 Retinal ischemia
	H35.89 Other specified retinal disorders
	H35.9 Unspecified retinal disorder
	H40.001 - H40.9 Glaucoma
	H42 Glaucoma in diseases classified elsewhere
	H44.21 - H44.23 Degenerative myopia
	H44.2A - H44.2A9 Degenerative myopia with choroidal neovascularization
	H44.2B - H44.2B9 Degenerative myopia with macular hole
	H44.2C - H44.2C9 Degenerative myopia with retinal detachment
	H44.2D - H44.2D9 Degenerative myopia with foveoschisis
	H44.2E - H44.2E9 Degenerative myopia with other maculopathy
	Q14.2 Congenital malformation of optic disc
	Q14.3 Congenital malformation of choroid
	Q14.8 Other congenital malformations of posterior segment of eye
	Q15.0 Congenital glaucoma
	S05.10XA - S05.12XS Contusion of eyeball and orbital tissues
	Cannot be billed with extended ophthalmoscopy (initial or subsequent) or fundus photography.
92136	Ophthalmic biometry by partial coherence interferometry with intraocular lens power calculation
92225	Extended ophthalmoscopy with retinal drawing, with interpretation and report; initial
92226	Extended ophthalmoscopy with retinal drawing, with interpretation and report; subsequent
	If applicable, bill the diagnosis code with the correct eye location:left, right or bilateral.
	Allowable once per 12-month period per eye for the following diagnoses:
	A39.82 Meningococcal retrobulbar neuritis
	A51.43 Secondary syphilitic oculopathy
	A52.19 Other symptomatic neurosyphilis
	B39.4 - B39.9 Histoplasmosis
	B58.01 Toxoplasma chorioretinitis
	C69.00 - C69.92 Malignant neoplasm of eye and adnexa
	D09.21 - D09.22 Carcinoma in situ
	D31.21 - D31.22 Benign neoplasm of retina
	D31.31 - D31.32 Benign neoplasm of choroid
	E08.311 - E08.3599 Diabetes mellitus due to underlying condition with diabetic retinopathy
	E09.311 - E09.3599 Drug or chemical induced diabetes mellitus with diabetic retinopathy
	E10.311 - E10.3599 Type 1 diabetes mellitus with diabetic retinopathy
	E10.36 Type 1 diabetes mellitus with diabetic cataract
	E10.39 Type 1 diabetes mellitus with other diabetic ophthalmic complication

Code	Description
	E10.65 Type 1 diabetes mellitus with hyperglycemia
	E11.311 - E11.3599 Type 2 diabetes mellitus with diabetic retinopathy
	E11.36 Type 2 diabetes mellitus with diabetic cataract
	E11.39 Type 2 diabetes mellitus with other diabetic ophthalmic complication
	E11.65 Type 2 diabetes mellitus with hyperglycemia
	E13.311 - E13.3599 Other specified diabetes mellitus with diabetic retinopathy
	E13.36 Other specified diabetes mellitus with diabetic cataract
	E13.39 Other specified diabetes mellitus with other diabetic ophthalmic complication
	H05.30 - H05.359 Deformity of the orbit
	H05.401 - H05.429 Enophthalmos
	H05.50 - H05.53 Retained (old) foreign body following penetrating wound
	H05.89 Other disorders of orbit
	H15.811 - H15.9 Other disorders of sclera
	H16.241 - H16.243 Ophthalmia nodosa
	H20.00 - H20.9 Iridocyclitis
	H21.00 - H21.9 Degeneration of iris and ciliary body
	H21.331 - H21.333 Parasitic cyst of iris, ciliary body or anterior chamber
	H22 Disorders of iris and ciliary body in diseases classified elsewhere
	H30.001 - H30.93 Chorioretinal inflammations
	H31.101 - H31.129 Choroidal degeneration
	H33.001 - H33.8 Retinal detachments and breaks
	H34.00 - H34.9 Retinal vascular occlusion
	H35.00 - H36 Other retinal disorders
	H40.001 - H40.9 Glaucoma
	H42 Glaucoma in diseases classified elsewhere
	H43.00 - H43.9 Disorders of vitreous body
	H44.001 - H44.029 Purulent endophthalmitis
	H44.111 - H44.9 Disorders of the globe
	H46.00 - H46.9 Optic neuritis
	H47.011 - H47.099 Disorders of optic nerve, nec
	H47.10 - H47.149 Papilledema
	H47.20 - H47.299 Optic atrophy
	H47.311 - H47.399 Other disorders of optic disc
	H47.41 - H47.49 Disorders of optic chiasm
	M05.40 Rheumatoid myopathy with rheumatoid arthritis of unspecified site
	M05.49 Rheumatoid myopathy with rheumatoid arthritis of multiple sites
	M05.50 Rheumatoid polyneuropathy with rheumatoid arthritis of unspecified site
	M05.59 Rheumatoid polyneuropathy with rheumatoid arthritis of multiple sites
	M05.70 Rheumatoid arthritis with rheumatoid factor of unspecified site without organ or systems involvement
	M05.79 Rheumatoid arthritis with rheumatoid factor of multiple sites without organ or systems involvement
	M05.80 Other rheumatoid arthritis with rheumatoid factor of unspecified site
	M05.89 Other rheumatoid arthritis with rheumatoid factor of multiple sites
	M05.9 Rheumatoid arthritis with rheumatoid factor, unspecified

Code	Description
	M06.00 Rheumatoid arthritis without rheumatoid factor, unspecified site
	M06.09 Rheumatoid arthritis without rheumatoid factor, multiple sites
	M06.80 Other specified rheumatoid arthritis, unspecified site
	M06.89 Other specified rheumatoid arthritis, multiple sites
	M06.9 Rheumatoid arthritis, unspecified
	M08.00 Unspecified juvenile rheumatoid arthritis of unspecified site
	M08.09 Unspecified juvenile rheumatoid arthritis, multiple sites
	M08.20 Juvenile rheumatoid arthritis with systemic onset, unspecified site
	M08.29 Juvenile rheumatoid arthritis with systemic onset, multiple sites
	M08.3 Juvenile rheumatoid polyarthritis (seronegative)
	M08.40 Pauciarticular juvenile rheumatoid arthritis, unspecified site
	M08.89 Other juvenile arthritis, multiple sites
	M35.2 Behcet's disease
	Q14.0 - Q14.9 Congenital malformation
	Q15.0 Congenital glaucoma
	Q85.00 - Q85.02 Neurofibromatosis
	S05.10XA - S05.12XS Contusion of eye and adnexa
	S05.50XA - S05.52XS Penetrating wound with foreign body
	S05.60XA - S05.62XS Penetrating wound without foreign body
	S05.8X1A - S05.92XS Other injuries of eye and orbit
	Substitute
	Provide location modifier RT or LT.
	Cannot be billed with fundus photography or scanning computerized ophthalmic diagnostic imaging (of optic nerve or retina).
92227	Remote imaging for detection of retinal disease (e.g., retinopathy in a patient with diabetes) with analysis and report under physician supervision, unilateral or bilateral
	Allowable once per 12-month period.
	Bill diagnosis code Z13.5 in the primary position.
	Bill any of the following additional diagnosis codes as appropriate:
	E10.9 Type 1 diabetes mellitus without complications
	E11.9 Type 2 diabetes mellitus without complications
	E13.9 Other specified diabetes mellitus without complications
	Bill with Place of Service code "11."
	Cannot be billed with remote imaging for monitoring and management of active retinal disease (CPT 92228) or fundus photography (CPT 92250).
92228	Remote imaging for monitoring and management of active retinal disease (e.g., diabetic retinopathy) with physician review, interpretation and report, unilateral or bilateral
	If applicable, bill the diagnosis code with the correct eye location: left, right or bilateral.
	Allowable once per 12-month period.

Code	Description
	Bill diagnosis code Z13.5 in the primary position.
	Bill any of the following additional diagnosis codes as appropriate, coding to the highest level of specificity:
	E10.311 – E10.3599 Type 1 diabetes mellitus with diabetic retinopathy
	E11.311 – E11.3599 Type 2 diabetes mellitus with diabetic retinopathy
	E13.311 – E13.3599 Other specified diabetes mellitus with diabetic retinopathy
	Bill with modifier 26.
	Bill with Place of Service Code "11."
	Cannot be billed with remote imaging for detection of retinal disease (CPT 92227) or fundus photography (CPT 92250).
92250	Fundus photography with interpretation and report
	If applicable, bill the diagnosis code with the correct eye location: left, right or bilateral.
	Allowable once per 12-month period.
	Allowable twice per 12-month period for the following diagnoses:
	E08.311 - E08.3599 Diabetes mellitus due to underlying condition with diabetic retinopathy
	E09.311 - E09.3599 Drug or chemical induced diabetes mellitus with diabetic retinopathy
	E10.311 - E10.3599 Type 1 diabetes mellitus with diabetic retinopathy
	E11.311 - E11.3599 Type 2 diabetes mellitus with diabetic retinopathy
	E13.311 - E13.3599 Other specified diabetes mellitus with diabetic retinopathy
	H30.001 - H30.93 Chorioretinal inflammations
	H31.001 - H31.9 Other disorders of the choroid
	H32 Chorioretinal disorders in diseases classified elsewhere
	H33.001 - H33.8 Retinal detachments and breaks
	H34.00 - H34.9 Retinal vascular occlusion
	H35.00 - H36 Other retinal disorders
	Cannot be billed with extended ophthalmoscopy (initial or subsequent) or scanning computerized ophthalmic diagnostic imaging (of optic nerve or retina).
92250	Fundus photography (retinal screening)
	Allowable once per 12-month period. Only Signature, Choice and Advantage patients who have diabetes but do not show signs of diabetic eye disease are eligible.
	Bill diagnosis code Z13.5 in the primary position and diagnosis code E10.9, E11.9 or E13.9 in the secondary position.
	Submit claims for retinal screening with modifier 52.
92260	Ophthalmodynamometry
	Service Allowance: Allowable once per 12-month period
92270	Electro-oculography with interpretation and report

Code	Description
	Service Allowance: Allowable once per 12-month period.
92273	Electroretinography (ERG), with interpretation and report; full field (i.e., ffERG, flash ERG, Ganzfeld ERG)
	Allowable once per 12-month period, as visually necessary.
	Provide location modifier RT or LT.
92274	Electroretinography (ERG), with interpretation and report; multifocal (mfERG)
	Allowable once per 12-month period, as visually necessary.
	Provide location modifier RT or LT.
92283	Color vision exam, extended
	Service Allowance: Allowable once per 12-month period.
92284	Dark adaptation exam with interpretation and report
0000	Service Allowance: Allowable once per 12-month period.
92285	External ocular photography with interpretation and report for documentation medical progress. Procedure 92285 is covered for monitoring possible progression of anterior chamber neoplasm and is not covered for pre-cataract diagnoses.
	Provide location modifier RT or LT.
92286	Special anterior segment photography with interpretation and report; with specular microscopy/cell count
	Only covered for the following diagnoses:
	H18.11 - H18.13 Bullous keratopathy
	H18.51 Endothelial corneal dystrophy
	Provide location modifier RT or LT.
92287	Special anterior segment photography with interpretation and report; with fluorescein angiography
	Provide location modifier RT or LT.
92499	Exam with refraction for diabetic patients only who experience vision shifts of ± 1.00 diopters or greater in at least one eye due to diabetes medications (must be documented in the patient's file). Cannot be billed with another exam service on the same day. Refraction not reimbursed separately; payment is bundled with exam.
	If applicable, bill the diagnosis code with the correct eye location: left, right or bilateral.
	Allowable once per 12-month period for the following diagnoses:
	E10.311 Type 1 diabetes mellitus with unspecified diabetic retinopathy with macular edema
	E10.319 Type 1 diabetes mellitus with unspecified diabetic retinopathy without macular edema E10.3211 - E10.3219 Type 1 diabetes mellitus with mild nonproliferative diabetic retinopathy
	with macular edema E10.3291 - E10.3299 Type 1 diabetes mellitus with mild nonproliferative diabetic retinopathy without macular edema

Code	Description
	E10.3311 - E10.3319 Type 1 diabetes mellitus with moderate nonproliferative diabetic
	retinopathy with macular edema
	E10.3391 - E10.3399 Type 1 diabetes mellitus with moderate nonproliferative diabetic retinopathy without macular edema
	E10.3411 - E10.3419 Type 1 diabetes mellitus with severe nonproliferative diabetic retinopathy with macular edema
	E10.3491 - E10.3499 Type 1 diabetes mellitus with severe nonproliferative diabetic retinopathy without macular edema
	E10.3511 - E10.3519 Type 1 diabetes mellitus with proliferative diabetic retinopathy with macular edema
	E10.3521 - E10.3529 Type 1 diabetes mellitus with proliferative diabetic retinopathy with traction retinal detachment involving the macula
	E10.3531 - E10.3539 Type 1 diabetes mellitus with proliferative diabetic retinopathy with traction retinal detachment not involving the macula
	E10.3541 - E10.3549 Type 1 diabetes mellitus with proliferative diabetic retinopathy with combined traction retinal detachment and rhegmatogenous retinal detachment
	E10.3551 - E10.3559 Type 1 diabetes mellitus with stable proliferative diabetic retinopathy
	E10.3591 - E10.3599 Type 1 diabetes mellitus with proliferative diabetic retinopathy without macular edema
	E11.311 Type 2 diabetes mellitus with unspecified diabetic retinopathy with macular edema
	E11.319 Type 2 diabetes mellitus with unspecified diabetic retinopathy without macular edema
	E11.3211 - E11.3219 Type 2 diabetes mellitus with mild nonproliferative diabetic retinopathy with macular edema
	E11.3291 - E11.3299 Type 2 diabetes mellitus with mild nonproliferative diabetic retinopathy without macular edema
	E11.3311 - E11.3319 Type 2 diabetes mellitus with moderate nonproliferative diabetic retinopathy with macular edema
	E11.3391 - E11.3399 Type 2 diabetes mellitus with moderate nonproliferative diabetic retinopathy without macular edema
	E11.3411 - E11.3419 Type 2 diabetes mellitus with severe nonproliferative diabetic retinopathy with macular edema
	E11.3491 - E11.3499 Type 2 diabetes mellitus with severe nonproliferative diabetic retinopathy without macular edema
	E11.3511 - E11.3519 Type 2 diabetes mellitus with proliferative diabetic retinopathy with macular edema, unspecified eye
	E11.3521 - E11.3529 Type 2 diabetes mellitus with proliferative diabetic retinopathy with traction retinal detachment involving the macula
	E11.3531 - E11.3539 Type 2 diabetes mellitus with proliferative diabetic retinopathy with traction retinal detachment not involving the macula
	E11.3541 - E11.3549 Type 2 diabetes mellitus with proliferative diabetic retinopathy with combined traction retinal detachment and rhegmatogenous retinal detachment
	E11.3551 - E11.3559 Type 2 diabetes mellitus with stable proliferative diabetic retinopathy
	E11.3591 - E11.3599 Type 2 diabetes mellitus with proliferative diabetic retinopathy without macular edemaE13.311 Other specified diabetes mellitus with unspecified diabetic retinopathy with macular edema
	E13.319 Other specified diabetes mellitus with unspecified diabetic retinopathy without macular edema
	E13.3211 - E13.3219 Other specified diabetes mellitus with mild nonproliferative diabetic retinopathy with macular edema

Code	Description
	E13.3291 - E13.3299 Other specified diabetes mellitus with mild nonproliferative diabetic
	retinopathy without macular edema
	E13.3311 - E13.3319 Other specified diabetes mellitus with moderate nonproliferative diabetic retinopathy with macular edema
	E13.3391 - E13.3399 Other specified diabetes mellitus with moderate nonproliferative diabetic retinopathy without macular edema
	E13.3411 - E13.3419 Other specified diabetes mellitus with severe nonproliferative diabetic retinopathy with macular edema
	E13.3491 - E13.3499 Other specified diabetes mellitus with severe nonproliferative diabetic retinopathy without macular edema
	E13.3511 - E13.3519 Other specified diabetes mellitus with proliferative diabetic retinopathy with macular edema
	E13.3521 - E13.3529 Other specified diabetes mellitus with proliferative diabetic retinopathy with traction retinal detachment involving the macula
	E13.3531 - E13.3539 Other specified diabetes mellitus with proliferative diabetic retinopathy with traction retinal detachment not involving the macula
	E13.3541 - E13.3549 Other specified diabetes mellitus with proliferative diabetic retinopathy with combined traction retinal detachment and rhegmatogenous retinal detachment
	E13.3551 - E13.3559 Other specified diabetes mellitus with stable proliferative diabetic retinopathy
	E13.3591 - E13.3599 Other specified diabetes mellitus with proliferative diabetic retinopathy without macular edema
	Rubeosis iridis
	H21.1X1 Other vascular disorders of iris and ciliary body (rubeosis iridis), right eye
	H21.1X2 Other vascular disorders of iris and ciliary body (rubeosis iridis), left eye
	H21.1X3 Other vascular disorders of iris and ciliary body (rubeosis iridis), bilateral
95930	Visual evoked potential (VEP) checkerboard or flash testing, central nervous system except glaucoma, with interpretation and report.
	Service Allowance: Allowable once per 12-month period.
	VSP will not reimburse fundus photography, extended ophthalmoscopy (initial or subsequent) or scanning computerized ophthalmic diagnostic imaging (of optic nerve or retina) on the same day as VEP testing.

SURGICAL SERVICES

Code	Description
65205	Removal of foreign body, external eye; conjunctival superficial
	Provide location modifier RT or LT.
65210	Removal of foreign body, external eye; conjunctival embedded, subconjunctival or scleral nonperforating
	Provide location modifier RT or LT.
65220	Removal of foreign body, external eye; corneal, without slit lamp
	Provide location modifier RT or LT.
65222	Removal of foreign body, external eye; corneal, with slit lamp
	Provide location modifier RT or LT.

Code	Description
65430	Scraping of cornea, diagnostic, for smear and/or culture
	Provide location modifier RT or LT.
65435	Removal of corneal epithelium; with or without chemocauterization (abrasion, curettage)
	Provide location modifier RT or LT.
67820	Correction of trichiasis; epilation, by forceps only
	Provide location modifier E1, E2, E3 or E4.
67938	Removal of embedded foreign body, eyelid
	Provide location modifier RT or LT.
68020	Incision of conjunctiva, drainage of cyst
	Provide location modifier E1, E2, E3 or E4.
68040	Expression of conjunctival follicles
	Provide location modifier E1, E2, E3 or E4
68761	Closure of lacrimal punctum; by plug, each
	Allowable diagnosis codes:
	H00.011 - H00.039 Hordeolum externum
	H00.11 - H00.19 Chalazion
	H01.001 - H01.9 Inflammation of eyelids
	H04.001 - H04.9 Disorders of lacrimal system
	H16.141 - H16.143 Punctate keratitis
	H16.221 - H16.223 Keratoconjunctivitis sicca, not specified as Sjogren's
	Temporary plugs are limited to one per lid per 24-month period four (4).
	Permanent plugs are limited to one per lid per 24-month period with two additional plugs (with no more than two per lid) six (6).
	Provide location modifier E1, E2, E3 or E4 for permanent plugs.
	Provide location modifier E1, E2, E3 or E4 plus –SC for temporary plugs.
68801	Dilation of lacrimal punctum, with or without irrigation
	Provide location modifier RT or LT.
68810	Probing of nasolacrimal duct, with or without irrigation
	Provide location modifier RT or LT.
68815	Probing of nasolacrimal duct, with or without irrigation; with insertion of tube or stent
	Provide location modifier RT or LT.

PATHOLOGY AND LABORATORY

Code	Description
83516	Immunoassay for analyte other than infectious agent antibody or infectious agent antigen; qualitative or semiquantitative, multiple step method
	If applicable, bill the diagnosis code with the correct eye location: left, right or bilateral.
	Allowable diagnosis codes include, but are not limited to, the following:
	H00.021 - H00.029 Hordeolum internum
	H01.011 - H01.019 Ulcerative blepharitis

	H01.01A - Ulcerative blepharitis right eye, upper and lower eyelids
	H01.01B - Ulcerative blepharitis left eye, upper and lower eyelids
	H02.031 - H02.039 Senile entropion
	H02.101 - H02.109 Unspecified ectropion
	H04.121 - H04.129 Dry eye syndrome
	H04.211 - H04.229 Epiphora
	H04.421 - H04.429 Chronic lacrimal canaliculitis
	H04.521 - H04.529 Eversion
	H04.561 - H04.569 Stenosis
	H10.521 - H10.539 Blepharoconjunctivitis
	H16.121 - H16.123 Filamentary keratitis
	H16.221 - H16.223 Keratoconjunctivitis sicca, not specified as Sjogren's
	H18.831 - H18.833 Recurrent erosion of cornea
	H40.10X0 - H40.1194 Primary open-angle glaucoma
	M35.00 - M35.03 Sicca syndrome
	Provide location modifier RT or LT.
	Provide modifier QW.
83861	Microfluidic analysis utilizing an integrated collection and analysis device, tear osmolarity
	If applicable, bill the diagnosis code with the correct eye location: left, right or bilateral.
	, , , ,
	Allowable diagnosis codes include, but are not limited to, the following:
	H00.021 - H00.029 Hordeolum internum
	H01.011 - H01.019 Ulcerative blepharitis
	H01.01A - Ulcerative blepharitis right eye, upper and lower eyelids
	H01.01B - Ulcerative blepharitis left eye, upper and lower eyelids
	H02.031 - H02.039 Senile entropion
	H02.101 - H02.109 Unspecified ectropion
	H04.121 - H04.129 Dry eye syndrome
	H04.211 - H04.229 Epiphora
	H04.421 - H04.429 Chronic lacrimal canaliculitis
	H04.521 - H04.529 Eversion
	H04.561 - H04.569 Stenosis
	H10.521 - H10.539 Blepharoconjunctivitis
	H16.121 - H16.123 Filamentary keratitis
	H16.221 - H16.223 Keratoconjunctivitis sicca, not specified as Sjogren's
	H18.831 - H18.833 Recurrent erosion of cornea
	H40.10X0 - H40.1194 Primary open-angle glaucoma
	M35.00 - M35.03 Sicca syndrome
	Woo.oo - Woo.oo Gloca Syndrome
	Provide location modifier RT or LT.
	Provide modifier QW.
87809	Infectious agent antigen detection by immunoassay with direct optical observation; Adenovirus
07009	intections agent antigen detection by infinitions as with direct optical observation, Adenovirus
	Allowable diagnosis codes:
	Allowable diagnosis codes:

H10.011 - H10.029 Mucopurulent conjunctivitis
H10.11 - H10.13 Acute atopic conjunctivitis
H10.221 - H10.223 Pseudomembranous conjunctivitis
H10.231 - H10.233 Serous conjunctivitis
H10.31 - H10.33 Unspecified acute conjunctivitis
H10.401 - H10.403 Unspecified chronic conjunctivitis
H10.411 - H10.413 Chronic giant papillary conjunctivitis
H10.421 - H10.423 Simple chronic conjunctivitis
H10.431 - H10.433 Chronic follicular conjunctivitis
H10.44 Vernal conjunctivitis
H10.45 Other chronic allergic conjunctivitis
H10.89 Other conjunctivitis
H16.261 - H16.263 Vernal keratoconjunctivitis
Provide modifier QW.

URGENT/EMERGENCY SERVICES

Code	Description	
99050	Service(s) provided in the office at times other than regularly scheduled office hours, or day when the office is normally closed (e.g., holidays, Saturday or Sunday), in addition to basic service	
99051	Service(s) provided in the office during regularly scheduled evening, weekend or holiday office hours, in addition to basic service	
99058	Service(s) provided on an emergency basis in the office, which disrupts other scheduled office services in addition to basic service	

Consultations

Use the following procedure codes to report your office's consultation services only when another doctor requested the consultation or you don't assume responsibility for managing the patient's condition.

Code	Description
99241–99245	Office consultation, new or established patient

SPECIAL HANDLING PROCEDURES

Procedure	Special Handling Procedures
92100	Serial tonometry is defined as a separate procedure with multiple measurements, interpretation and report of intraocular pressure over an extended time period during a single day (e.g., diurnal curve or medical treatment of acute elevation of intraocular pressure). A single tonometry check is considered part of the ophthalmic exam and is not reported separately.
92225-92226	Extended ophthalmoscopy is included in the global reimbursement for retinal surgery. Extended ophthalmoscopy (direct or binocular indirect) may not be billed separately during an exam except when all of the following conditions are met: patient's presenting symptoms and/or diagnosis of retinal or vitreoretinal problems support the need for extended ophthalmoscopy.

The medical record indicates that extended ophthalmoscopy was performed. Dilated retinal evaluation with direct or binocular indirect ophthalmoscopy does not constitute extended ophthalmoscopy unless additional procedures (e.g., contact lens or three mirror evaluations) were required. Additional procedures must be clearly indicated in the patient's chart. The medical record should contain a detailed drawing that describes the retina, including defects. The drawing does not have to accompany the claim but should be available for review upon request. 92250 Fundus photography is a procedure in which bilateral photographs of the retina are Fundus obtained for diagnostic purposes. Coverage is provided when fundus photography is: Photography with Interpretation and Performed during initial glaucoma care, if: Report 1. intraocular pressures are clearly documented in the patient's medical record and are at or above 21 mm Hg; or 2. intraocular pressures are between 15 and 20 mm Hg and there is clear funduscopic evidence of glaucomatous optic nerve damage (such as abnormal cup size, thinning or notching of the disc rim, progressive change, disc hemorrhage or nerve fiber layer defects). In either instance, repeat studies by the same doctor are covered if submitted at greater than one-year intervals, unless there are other clinical indications to justify the study. Preglaucoma, borderline glaucoma and glaucoma are generally slow disease processes that can be followed by modalities other than fundus photography. Used in evaluating rapid, progressive diabetic retinopathy. In this instance, coverage is provided only when there is no prior retinal laser surgery and photography is not performed more than once every six months. Fundus photography is not covered if used to evaluate stable or minimal diabetic retinopathy. 92285-92286 Procedure 92285 is covered for monitoring possible progression of anterior chamber neoplasm. It is not covered for pre-cataract diagnoses. Procedure 92286 is covered only for the following diagnoses: H18.11 - H18.13 Bullous keratopathy H18.51 Endothelial corneal dystrophy 95930 Visual evoked potentials (VEPs) are appropriate for 1) detecting optic neuritis at an Visually evoked early, subclinical stage, and 2) evaluating the following diseases of the optic nerve: potential (VEP) Ischemic optic neuropathy checkerboard or Pseudotumor cerebri flash testing, central Toxic amblyopias nervous system Nutritional amblyopias except glaucoma, Neoplasms compressing the anterior visual pathways with interpretation Optic nerve injury or atrophy and report Hysterical blindness (to rule out) The patient's medical record must contain documentation that fully supports the visual necessity for VEPs, including, but not limited to, relevant medical history, physical examination and results of pertinent diagnostic tests or procedures. If your technician is certified, a VEP test may be performed under **general** supervision (the doctor is not immediately available). If your technician is not certified, a VEP test must be performed with direct supervision (doctor is immediately available).

Note: For more information about the Interpretation and Report requirement for medical procedures, refer to Guidelines for the Interpretation and Report of Diagnostic Procedures.

Submitting Claims/Billing & Reimbursement

Indicate each procedure code and related diagnosis codes when completing the claim online or manually on the CMS-1500 Claim Form. For full procedure code descriptions, refer to a current CPT code book. **Note:** Don't bill your patients for services denied as a result of incorrect coding.

Billing must include all appropriate medical diagnosis codes that support the diagnoses and services rendered.

Always code to the highest degree of specificity when indicating diagnosis

If applicable, bill the diagnosis code with the correct eye location: left, right or bilateral.

Provide location modifier when required

REIMBURSEMENT

Reimbursement for non-Medicaid eye exams will meet your current Signature Plan payable fees. For eligible retinal screening claims, you'll be reimbursed \$39 or your U&C fees (whichever is lower). Approved additional services (except Pathology/Laboratory and Urgent/Emergency services) are reimbursed at 80% of your U&C fee, up to the VSP Primary EyeCare maximum allowables. Reimbursement for approved Medicaid procedures will be the lesser of 80% of your U&C fee or your state's VSP Medicaid fee schedule.

Note: Primary EyeCare claims must be submitted on a separate claim from routine vision.

VSP DIABETIC EYECARE PLUS PROGRAMSM

The Diabetic Eyecare Plus Program is designed to provide supplemental medical eye care services for members with diabetes, diabetic eye disease, glaucoma, or age-related macular degeneration (AMD). Diabetic Eyecare Plus coverage is secondary to other medical eye insurance coverage that may reimburse you, if you are a participating provider with the patient's medical plan. Please refer to Coordination of Benefits section for more information.

Covered-in-full Retinal Screening

Covered-in-full retinal screening (use CPT code 92250 and modifier 52) is available to patients who have diabetes but don't show signs of diabetic eye disease. There is no copay for the member and VSP will reimburse \$39.00 or your U&C fees, whichever is lower. Retinal screening (photos) can be billed on the same day as the WellVision® exam, under the Diabetic Eyecare Plus authorization. For additional information, refer to retinal screening in the detailed list of covered services below.

Covered Services for Diabetic Eye Disease

Members with type 1 and type 2 diabetes need an annual eye exam that includes dilation to allow for the most thorough examination of the retina and optic nerve. If diabetic eye disease (e.g., diabetic retinopathy or rubeosis) is detected during a comprehensive exam and follow-up care is needed, additional medical eye care services are available under VSP's Diabetic Eyecare Plus Program to track and monitor diabetic eye disease progression.

Additional medical eye care services available for patients with diabetes **and** diabetic eye disease include:

- medical follow-up exams
- fundus photography with interpretation and report
- extended ophthalmoscopy
- scanning computerized ophthalmic diagnostic imaging (SCODI) including optical coherence tomography (OCT)
- remote imaging for detection, monitoring and management of retinal disease
- one additional exam with refraction for changes in vision due to diabetes medication(s).

Covered Services for Glaucoma and AMD

Coverage is also available for VSP members with glaucoma and/or age-related macular degeneration (AMD) including:

- medical follow-up exams
- Scanning computerized ophthalmic diagnostic imaging (SCODI) including optical coherence tomography (OCT)
- visual field and acuity tests
- tonometry (used to monitor and measure intraocular pressure)
- gonioscopy (examines the drainage angle of the eye)
- pachymetry (process of measuring the thickness of the cornea)

Copays

Copays, if required, apply to exams only (92002-92014, 99201-99205, 99211-99215). Copays do not apply to additional professional services (e.g., retinal screening). A patient's copay amount should never exceed your VSP payable fee for the service provided.

Eligibility & Authorization

Check the Patient Record Report to confirm Diabetic Eyecare Plus coverage. Patients don't need a primary care physician's referral before their visit. Patients can make appointments or be seen immediately. Refer ineligible patients back to their medical primary care doctors, unless you participate on their medical plan panel. Patients choosing non-covered services should be informed of any out-of-pocket cost and asked to sign the Patient Responsibility Statement prior to receiving services. You can find the form under the **Forms** section of the **Administration** menu on **VSPOnline** on **eyefinity.com**.

Submitting Claims

Enter the specific procedure code and related diagnosis code(s), when completing the claim online or manually on the **CMS-1500 Claim Form**. For full procedure code descriptions, refer to the Current Procedural Terminology (CPT®) maintained by the American Medical Association (AMA).

Reminders:

- Diabetic Eyecare Plus services must be submitted on a separate authorization from routine vision claims
- Report only those services appropriate for your licensure and your state's current regulations.
- Code to the highest degree of specificity when indicating diagnosis.
- When applicable, bill the diagnosis code with the correct eye location: left, right or bilateral.
- If evaluation and management services are performed remotely, bill the CPT code with a GQ or 95 modifier, as appropriate.
- · Standard timely filing guidelines apply.
- When billing eye exams or other services for patients with diabetes, remember to include code 3072F to indicate no evidence of retinopathy in the prior year, when applicable. Data collection codes, including 3072F, should be billed with a \$0.00 amount.

Reimbursement

Reimbursement for eye exams will meet your current VSP Signature Plan payable fees. For retinal screening (photos) you'll be reimbursed \$39.00 or your U&C fees, whichever is lower. Approved additional services are reimbursed at 80% of your U&C fee, up to the VSP Primary EyeCare maximum allowables.

Note: For more information about the Interpretation and Report requirement for medical procedures, refer to Guidelines for the Interpretation and Report of Diagnostic Procedures.

Coordination of Benefits

Coordination of benefits (COB) applies to the payment of medical eyecare benefits when a member is covered under two or more benefit plans. If a member has medical benefits under a medical health insurance plan that you're contracted with, that plan is primary and VSP is secondary. In the event VSP is the secondary payer, VSP may be billed for the member's out-of-pocket expenses. Examples are copayments, deductibles, charges for noncovered services, or charges for services not covered in full by the primary carrier. Providers are responsible for verifying coverage, as well as billing the other carrier(s).

See Coordination of Benefits section for more information about how to coordinate benefits.

92002,	Medical follow-up exam
92004,	Service Allowance:
92012, 92014, 99201 - 99205,	Allowable once per 12-month period for patients with type 1 or type 2 diabetes and diabetic retinopathy or rubeosis. Use the diagnosis codes below which include both diabetes and diabetic retinopathy. For rubeosis, include a rubeosis and a 1 or type 2 diabetes diagnosis code.
99203,	If applicable, bill the diagnosis code with the correct eye location: left, right or bilateral.

99215

Type 1 diabetes mellitus with diabetic retinopathy

E10.311 Type 1 diabetes mellitus with unspecified diabetic retinopathy with macular edema E10.319 Type 1 diabetes mellitus with unspecified diabetic retinopathy without macular edema E10.3211 - E10.3219 Type 1 diabetes mellitus with mild nonproliferative diabetic retinopathy with macular edema

E10.3291 - E10.3299 Type 1 diabetes mellitus with mild nonproliferative diabetic retinopathy without macular edema

E10.3311 - E10.3319 Type 1 diabetes mellitus with moderate nonproliferative diabetic retinopathy with macular edema

E10.3391 - E10.3399 Type 1 diabetes mellitus with moderate nonproliferative diabetic retinopathy without macular edema

E10.3411 - E10.3419 Type 1 diabetes mellitus with severe nonproliferative diabetic retinopathy with macular edema

E10.3491 - E10.3499 Type 1 diabetes mellitus with severe nonproliferative diabetic retinopathy without macular edema

E10.3511 - E10.3519 Type 1 diabetes mellitus with proliferative diabetic retinopathy with macular edema

E10.3521 - E10.3529 Type 1 diabetes mellitus with proliferative diabetic retinopathy with traction retinal detachment involving the macula

E10.3531 - E10.3539 Type 1 diabetes mellitus with proliferative diabetic retinopathy with traction retinal detachment not involving the macula

E10.3541 - E10.3549 Type 1 diabetes mellitus with proliferative diabetic retinopathy with combined traction retinal detachment and rhegmatogenous retinal detachment

E10.3551 - E10.3559 Type 1 diabetes mellitus with stable proliferative diabetic retinopathy

E10.3591 - E10.3599 Type 1 diabetes mellitus with proliferative diabetic retinopathy without macular edema

Type 2 diabetes mellitus with diabetic retinopathy

E11.311 Type 2 diabetes mellitus with unspecified diabetic retinopathy with macular edema

E11.319 Type 2 diabetes mellitus with unspecified diabetic retinopathy without macular edema

E11.3211 - E11.3219 Type 2 diabetes mellitus with mild nonproliferative diabetic retinopathy with macular edema

E11.3291 - E11.3299 Type 2 diabetes mellitus with mild nonproliferative diabetic retinopathy without macular edema

E11.3311 - E11.3319 Type 2 diabetes mellitus with moderate nonproliferative diabetic retinopathy with macular edema

E11.3391 - E11.3399 Type 2 diabetes mellitus with moderate nonproliferative diabetic retinopathy without macular edema

E11.3411 - E11.3419 Type 2 diabetes mellitus with severe nonproliferative diabetic retinopathy with macular edema

E11.3491 - E11.3499 Type 2 diabetes mellitus with severe nonproliferative diabetic retinopathy without macular edema

E11.3511 - E11.3519 Type 2 diabetes mellitus with proliferative diabetic retinopathy with macular edema, unspecified eye

E11.3521 - E11.3529 Type 2 diabetes mellitus with proliferative diabetic retinopathy with traction retinal detachment involving the macula E11.3531 - E11.3539 Type 2 diabetes mellitus with proliferative diabetic retinopathy with traction retinal detachment not involving the macula E11.3541 - E11.3549 Type 2 diabetes mellitus with proliferative diabetic retinopathy with combined traction retinal detachment and rhegmatogenous retinal detachment E11.3551 - E11.3559 Type 2 diabetes mellitus with stable proliferative diabetic retinopathy E11.3591 - E11.3599 Type 2 diabetes mellitus with proliferative diabetic retinopathy without macular edema

Rubeosis iridis

- H21.1X1 Other vascular disorders of iris and ciliary body, right eye (rubeosis iridis)
- H21.1X2 Other vascular disorders of iris and ciliary body, left eye (rubeosis iridis)
- H21.1X3 Other vascular disorders of iris and ciliary body, bilateral (rubeosis iridis)

Type 1 diabetes mellitus

- E10.10 Type 1 diabetes mellitus with ketoacidosis without coma*
- E10.21 Type 1 diabetes mellitus with diabetic nephropathy*
- E10.22 Type 1 diabetes mellitus with diabetic chronic kidney disease*
- E10.29 Type 1 diabetes mellitus with other diabetic kidney complication*
- E10.36 Type 1 diabetes mellitus with diabetic cataract*
- E10.39 Type 1 diabetes mellitus with other diabetic ophthalmic complication*
- E10.40 Type 1 diabetes mellitus with diabetic neuropathy, unspecified*
- E10.41 Type 1 diabetes mellitus with diabetic mononeuropathy*
- E10.42 Type 1 diabetes mellitus with diabetic polyneuropathy*
- E10.43 Type 1 diabetes mellitus with diabetic autonomic (poly)neuropathy*
- E10.44 Type 1 diabetes mellitus with diabetic amyotrophy*
- E10.49 Type 1 diabetes mellitus with other diabetic neurological complication*
- E10.51 Type 1 diabetes mellitus with diabetic peripheral angiopathy without gangrene*
- E10.59 Type 1 diabetes mellitus with other circulatory complications*
- E10.610 Type 1 diabetes mellitus with diabetic neuropathic arthropathy*
- E10.618 Type 1 diabetes mellitus with other diabetic arthropathy*
- E10.620 Type 1 diabetes mellitus with diabetic dermatitis*
- E10.621 Type 1 diabetes mellitus with foot ulcer*
- E10.622 Type 1 diabetes mellitus with other skin ulcer*
- E10.628 Type 1 diabetes mellitus with other skin complications*
- E10.630 Type 1 diabetes mellitus with periodontal disease*
- E10.638 Type 1 diabetes mellitus with other oral complications*
- E10.649 Type 1 diabetes mellitus with hypoglycemia without coma*
- E10.65 Type 1 diabetes mellitus with hyperglycemia*
- E10.69 Type 1 diabetes mellitus with other specified complication*
- E10.8 Type 1 diabetes mellitus with unspecified complications*

Type 2 diabetes mellitus

E11.00 Type 2 diabetes mellitus with hyperosmolarity without nonketotic hyperglycemic-hyperosmolar coma*

E11.10 Type 2 diabetes mellitus with ketoacidosis without coma*

E11.21 Type 2 diabetes mellitus with diabetic nephropathy*

E11.22 Type 2 diabetes mellitus with diabetic chronic kidney disease*

E11.29 Type 2 diabetes mellitus with other diabetic kidney complication*

E11.36 Type 2 diabetes mellitus with diabetic cataract*

E11.39 Type 2 diabetes mellitus with other diabetic ophthalmic complication*

E11.40 Type 2 diabetes mellitus with diabetic neuropathy, unspecified*

E11.41 Type 2 diabetes mellitus with diabetic mononeuropathy*

E11.42 Type 2 diabetes mellitus with diabetic polyneuropathy*

E11.43 Type 2 diabetes mellitus with diabetic autonomic (poly)neuropathy*

E11.44 Type 2 diabetes mellitus with diabetic amyotrophy*

E11.49 Type 2 diabetes mellitus with other diabetic neurological complication*

E11.51 Type 2 diabetes mellitus with diabetic peripheral angiopathy without gangrene*

E11.59 Type 2 diabetes mellitus with other circulatory complications*

E11.610 Type 2 diabetes mellitus with diabetic neuropathic arthropathy*

E11.618 Type 2 diabetes mellitus with other diabetic arthropathy*

E11.620 Type 2 diabetes mellitus with diabetic dermatitis*

E11.621 Type 2 diabetes mellitus with foot ulcer*

E11.622 Type 2 diabetes mellitus with other skin ulcer*

E11.628 Type 2 diabetes mellitus with other skin complications*

E11.630 Type 2 diabetes mellitus with periodontal disease*

E11.638 Type 2 diabetes mellitus with other oral complications*

E11.649 Type 2 diabetes mellitus with hypoglycemia without coma*

E11.65 Type 2 diabetes mellitus with hyperglycemia*

E11.69 Type 2 diabetes mellitus with other specified complication*

E11.8 Type 2 diabetes mellitus with unspecified complications*

^{*}Not billable in primary position

92020 Gonioscopy

Service Allowance:

Allowable once per 12-month period for patients with type 1 or type 2 diabetes <u>and</u> rubeosis. Use the diagnosis codes below. Include <u>both</u> rubeosis and diabetes diagnosis codes.

Rubeosis iridis

- H21.1X1 Other vascular disorders of iris and ciliary body, right eye (rubeosis iridis)
- H21.1X2 Other vascular disorders of iris and ciliary body, left eye (rubeosis iridis)
- H21.1X3 Other vascular disorders of iris and ciliary body, bilateral (rubeosis iridis)

Type 1 diabetes mellitus

- E10.10 Type 1 diabetes mellitus with ketoacidosis without coma*
- E10.21 Type 1 diabetes mellitus with diabetic nephropathy*
- E10.22 Type 1 diabetes mellitus with diabetic chronic kidney disease*
- E10.29 Type 1 diabetes mellitus with other diabetic kidney complication*
- E10.36 Type 1 diabetes mellitus with diabetic cataract*
- E10.39 Type 1 diabetes mellitus with other diabetic ophthalmic complication*
- E10.40 Type 1 diabetes mellitus with diabetic neuropathy, unspecified*
- E10.41 Type 1 diabetes mellitus with diabetic mononeuropathy*
- E10.42 Type 1 diabetes mellitus with diabetic polyneuropathy*
- E10.43 Type 1 diabetes mellitus with diabetic autonomic (poly)neuropathy*
- E10.44 Type 1 diabetes mellitus with diabetic amyotrophy*
- E10.49 Type 1 diabetes mellitus with other diabetic neurological complication*
- E10.51 Type 1 diabetes mellitus with diabetic peripheral angiopathy without gangrene*
- E10.59 Type 1 diabetes mellitus with other circulatory complications*
- E10.610 Type 1 diabetes mellitus with diabetic neuropathic arthropathy*
- E10.618 Type 1 diabetes mellitus with other diabetic arthropathy*
- E10.620 Type 1 diabetes mellitus with diabetic dermatitis*
- E10.621 Type 1 diabetes mellitus with foot ulcer*
- E10.622 Type 1 diabetes mellitus with other skin ulcer*
- E10.628 Type 1 diabetes mellitus with other skin complications*
- E10.630 Type 1 diabetes mellitus with periodontal disease*
- E10.638 Type 1 diabetes mellitus with other oral complications*
- E10.649 Type 1 diabetes mellitus with hypoglycemia without coma*
- E10.65 Type 1 diabetes mellitus with hyperglycemia*
- E10.69 Type 1 diabetes mellitus with other specified complication*
- E10.8 Type 1 diabetes mellitus with unspecified complications*

Type 2 diabetes mellitus

E11.00 Type 2 diabetes mellitus with hyperosmolarity without nonketotic hyperglycemic-hyperosmolar coma *

E11.10 Type 2 diabetes mellitus with ketoacidosis without coma*

E11.21 Type 2 diabetes mellitus with diabetic nephropathy*

E11.22 Type 2 diabetes mellitus with diabetic chronic kidney disease*

E11.29 Type 2 diabetes mellitus with other diabetic kidney complication*

E11.36 Type 2 diabetes mellitus with diabetic cataract*

E11.39 Type 2 diabetes mellitus with other diabetic ophthalmic complication*

E11.40 Type 2 diabetes mellitus with diabetic neuropathy, unspecified*

E11.41 Type 2 diabetes mellitus with diabetic mononeuropathy*

E11.42 Type 2 diabetes mellitus with diabetic polyneuropathy*

E11.43 Type 2 diabetes mellitus with diabetic autonomic (poly)neuropathy*

E11.44 Type 2 diabetes mellitus with diabetic amyotrophy*

E11.49 Type 2 diabetes mellitus with other diabetic neurological complication*

E11.51 Type 2 diabetes mellitus with diabetic peripheral angiopathy without gangrene*

E11.59 Type 2 diabetes mellitus with other circulatory complications*

E11.610 Type 2 diabetes mellitus with diabetic neuropathic arthropathy*

E11.618 Type 2 diabetes mellitus with other diabetic arthropathy*

E11.620 Type 2 diabetes mellitus with diabetic dermatitis*

E11.621 Type 2 diabetes mellitus with foot ulcer*

E11.622 Type 2 diabetes mellitus with other skin ulcer*

E11.628 Type 2 diabetes mellitus with other skin complications*

E11.630 Type 2 diabetes mellitus with periodontal disease*

E11.638 Type 2 diabetes mellitus with other oral complications*

E11.649 Type 2 diabetes mellitus with hypoglycemia without coma*

E11.65 Type 2 diabetes mellitus with hyperglycemia*

E11.69 Type 2 diabetes mellitus with other specified complication*

E11.8 Type 2 diabetes mellitus with unspecified complications*

*Not billable in primary position

92133 (1x per 12-month period) Scanning computerized ophthalmic diagnostic imaging, posterior segment, with interpretation and report, bilateral; optic nerve

Service Allowance:

Allowable once per 12-month period for patients with type 1 or type 2 diabetes and diabetic retinopathy. Use the diagnosis codes below which include diabetes and diabetic retinopathy.

Type 1 diabetes mellitus with diabetic retinopathy

E10.319 Type 1 diabetes mellitus with unspecified diabetic retinopathy without macular edema E10.3211 - E10.3219 Type 1 diabetes mellitus with mild nonproliferative diabetic retinopathy with macular edema

E10.3291 - E10.3299 Type 1 diabetes mellitus with mild nonproliferative diabetic retinopathy without macular edema

E10.3311 - E10.3319 Type 1 diabetes mellitus with moderate nonproliferative diabetic retinopathy with macular edema

E10.3391 - E10.3399 Type 1 diabetes mellitus with moderate nonproliferative diabetic retinopathy without macular edema

Type 2 diabetes mellitus with diabetic retinopathy

E11.319 Type 2 diabetes mellitus with unspecified diabetic retinopathy without macular edema E11.3211 - E11.3219 Type 2 diabetes mellitus with mild nonproliferative diabetic retinopathy with macular edema

E11.3291 - E11.3299 Type 2 diabetes mellitus with mild nonproliferative diabetic retinopathy without macular edema

 ${\tt E11.3311-E11.3319\ Type\ 2\ diabetes\ mellitus\ with\ moderate\ nonproliferative\ diabetic\ retinopathy\ with\ macular\ edema}$

E11.3391 - E11.3399 Type 2 diabetes mellitus with moderate nonproliferative diabetic retinopathy without macular edema

Not billable with either extended ophthalmoscopy (initial or subsequent) or fundus photography.

92133 (2x per 12-month period)

Scanning computerized ophthalmic diagnostic imaging, posterior segment, with interpretation and report, bilateral; optic nerve

Service Allowance:

Allowable twice per 12-month period for patients with type 1 or type 2 diabetes <u>and</u> diabetic retinopathy. Use the diagnosis codes below which include diabetes and diabetic retinopathy.

Type 1 diabetes mellitus with diabetic retinopathy

E10.311 Type 1 diabetes mellitus with unspecified diabetic retinopathy with macular edema E10.3411 - E10.3419 Type 1 diabetes mellitus with severe nonproliferative diabetic retinopathy with macular edema

E10.3491 - E10.3499 Type 1 diabetes mellitus with severe nonproliferative diabetic retinopathy without macular edema

E10.3511 - E10.3519 Type 1 diabetes mellitus with proliferative diabetic retinopathy with macular edema

E10.3521 - E10.3529 Type 1 diabetes mellitus with proliferative diabetic retinopathy with traction retinal detachment involving the macula

E10.3531 - E10.3539 Type 1 diabetes mellitus with proliferative diabetic retinopathy with traction retinal detachment not involving the macula

E10.3541 - E10.3549 Type 1 diabetes mellitus with proliferative diabetic retinopathy with combined traction retinal detachment and rhegmatogenous retinal detachment

E10.3551 - E10.3559 Type 1 diabetes mellitus with stable proliferative diabetic retinopathy E10.3591 - E10.3599 Type 1 diabetes mellitus with proliferative diabetic retinopathy without macular edema

Type 2 diabetes mellitus with diabetic retinopathy

E11.311 Type 2 diabetes mellitus with unspecified diabetic retinopathy with macular edema E11.3411 - E11.3419 Type 2 diabetes mellitus with severe nonproliferative diabetic retinopathy with macular edema

E11.3491 - E11.3499 Type 2 diabetes mellitus with severe nonproliferative diabetic retinopathy without macular edema

E11.3511 - E11.3519 Type 2 diabetes mellitus with proliferative diabetic retinopathy with macular edema, unspecified eye

E11.3521 - E11.3529 Type 2 diabetes mellitus with proliferative diabetic retinopathy with traction retinal detachment involving the macula

E11.3531 - E11.3539 Type 2 diabetes mellitus with proliferative diabetic retinopathy with traction retinal detachment not involving the macula

E11.3541 - E11.3549 Type 2 diabetes mellitus with proliferative diabetic retinopathy with combined traction retinal detachment and rhegmatogenous retinal detachment

E11.3551 - E11.3559 Type 2 diabetes mellitus with stable proliferative diabetic retinopathy E11.3591 - E11.3599 Type 2 diabetes mellitus with proliferative diabetic retinopathy without macular edema

Not billable with either extended ophthalmoscopy (initial or subsequent) or fundus photography.

92134 (1x per 12-month period)

Scanning computerized ophthalmic diagnostic imaging, posterior segment, with interpretation and report, bilateral; retina

Service Allowance:

Allowable once per 12-month period for patients with type 1 or type 2 diabetes <u>and</u> diabetic retinopathy. Use the diagnosis codes below which include diabetes and diabetic retinopathy.

Type 1 diabetes mellitus with diabetic retinopathy

E10.319 Type 1 diabetes mellitus with unspecified diabetic retinopathy without macular edema E10.3211 - E10.3219 Type 1 diabetes mellitus with mild nonproliferative diabetic retinopathy with macular edema

E10.3291 - E10.3299 Type 1 diabetes mellitus with mild nonproliferative diabetic retinopathy without macular edema

E10.3311 - E10.3319 Type 1 diabetes mellitus with moderate nonproliferative diabetic retinopathy with macular edema

E10.3391 - E10.3399 Type 1 diabetes mellitus with moderate nonproliferative diabetic retinopathy without macular edema

Type 2 diabetes mellitus with diabetic retinopathy

E11.319 Type 2 diabetes mellitus with unspecified diabetic retinopathy without macular edema E11.3211 - E11.3219 Type 2 diabetes mellitus with mild nonproliferative diabetic retinopathy with macular edema

E11.3291 - E11.3299 Type 2 diabetes mellitus with mild nonproliferative diabetic retinopathy without macular edema

E11.3311 - E11.3319 Type 2 diabetes mellitus with moderate nonproliferative diabetic retinopathy with macular edema

E11.3391 - E11.3399 Type 2 diabetes mellitus with moderate nonproliferative diabetic retinopathy without macular edema

Not billable with either extended ophthalmoscopy (initial or subsequent) or fundus photography.

92134 (2x per 12-month period)

Scanning computerized ophthalmic diagnostic imaging, posterior segment, with interpretation and report, bilateral; retina

Service Allowance:

Allowable twice per 12-month period for patients with type 1 or type 2 diabetes <u>and</u> diabetic retinopathy. Use the diagnosis codes below which include diabetes and diabetic retinopathy.

Type 1 diabetes mellitus with diabetic retinopathy

E10.311 Type 1 diabetes mellitus with unspecified diabetic retinopathy with macular edema E10.3411 - E10.3419 Type 1 diabetes mellitus with severe nonproliferative diabetic retinopathy with macular edema

E10.3491 - E10.3499 Type 1 diabetes mellitus with severe nonproliferative diabetic retinopathy without macular edema

E10.3511 - E10.3519 Type 1 diabetes mellitus with proliferative diabetic retinopathy with macular edema

E10.3521 - E10.3529 Type 1 diabetes mellitus with proliferative diabetic retinopathy with traction retinal detachment involving the macula

E10.3531 - E10.3539 Type 1 diabetes mellitus with proliferative diabetic retinopathy with traction retinal detachment not involving the macula

E10.3541 - E10.3549 Type 1 diabetes mellitus with proliferative diabetic retinopathy with combined traction retinal detachment and rhegmatogenous retinal detachment

E10.3551 - E10.3559 Type 1 diabetes mellitus with stable proliferative diabetic retinopathy

E10.3591 - E10.3599 Type 1 diabetes mellitus with proliferative diabetic retinopathy without macular edema

Type 2 diabetes mellitus with diabetic retinopathy

E11.311 Type 2 diabetes mellitus with unspecified diabetic retinopathy with macular edema E11.3411 - E11.3419 Type 2 diabetes mellitus with severe nonproliferative diabetic retinopathy

with macular edema

E11.3491 - E11.3499 Type 2 diabetes mellitus with severe nonproliferative diabetic retinopathy without macular edema

E11.3511 - E11.3519 Type 2 diabetes mellitus with proliferative diabetic retinopathy with macular edema, unspecified eye

E11.3521 - E11.3529 Type 2 diabetes mellitus with proliferative diabetic retinopathy with traction retinal detachment involving the macula

E11.3531 - E11.3539 Type 2 diabetes mellitus with proliferative diabetic retinopathy with traction retinal detachment not involving the macula

E11.3541 - E11.3549 Type 2 diabetes mellitus with proliferative diabetic retinopathy with combined traction retinal detachment and rhegmatogenous retinal detachment

E11.3551 - E11.3559 Type 2 diabetes mellitus with stable proliferative diabetic retinopathy E11.3591 - E11.3599 Type 2 diabetes mellitus with proliferative diabetic retinopathy without

macular edema

Not billable with either extended ophthalmoscopy (initial or subsequent) or fundus photography.

92225 92226

Extended Ophthalmoscopy (initial and subsequent)

Service Allowance:

Allowable once per 6-month period for patients with type 1 or type 2 diabetes <u>and</u> diabetic retinopathy Use the diagnosis codes below which include diabetes and diabetic retinopathy.

Type 1 diabetes mellitus with diabetic retinopathy

E10.311 Type 1 diabetes mellitus with unspecified diabetic retinopathy with macular edema

E10.319 Type 1 diabetes mellitus with unspecified diabetic retinopathy without macular edema

E10.3211 - E10.3219 Type 1 diabetes mellitus with mild nonproliferative diabetic retinopathy with macular edema

E10.3291 - E10.3299 Type 1 diabetes mellitus with mild nonproliferative diabetic retinopathy without macular edema

E10.3311 - E10.3319 Type 1 diabetes mellitus with moderate nonproliferative diabetic retinopathy with macular edema

E10.3391 - E10.3399 Type 1 diabetes mellitus with moderate nonproliferative diabetic retinopathy without macular edema

E10.3411 - E10.3419 Type 1 diabetes mellitus with severe nonproliferative diabetic retinopathy with macular edema

E10.3491 - E10.3499 Type 1 diabetes mellitus with severe nonproliferative diabetic retinopathy without macular edema

E10.3511 - E10.3519 Type 1 diabetes mellitus with proliferative diabetic retinopathy with macular edema

E10.3521 - E10.3529 Type 1 diabetes mellitus with proliferative diabetic retinopathy with traction retinal detachment involving the macula

E10.3531 - E10.3539 Type 1 diabetes mellitus with proliferative diabetic retinopathy with traction retinal detachment not involving the macula

E10.3541 - E10.3549 Type 1 diabetes mellitus with proliferative diabetic retinopathy with combined traction retinal detachment and rhegmatogenous retinal detachment

E10.3551 - E10.3559 Type 1 diabetes mellitus with stable proliferative diabetic retinopathy

E10.3591 - E10.3599 Type 1 diabetes mellitus with proliferative diabetic retinopathy without macular edema

Type 2 diabetes mellitus with diabetic retinopathy

E11.311 Type 2 diabetes mellitus with unspecified diabetic retinopathy with macular edema

E11.319 Type 2 diabetes mellitus with unspecified diabetic retinopathy without macular edema

E11.3211 - E11.3219 Type 2 diabetes mellitus with mild nonproliferative diabetic retinopathy with macular edema

E11.3291 - E11.3299 Type 2 diabetes mellitus with mild nonproliferative diabetic retinopathy without macular edema

E11.3311 - E11.3319 Type 2 diabetes mellitus with moderate nonproliferative diabetic retinopathy with macular edema

E11.3391 - E11.3399 Type 2 diabetes mellitus with moderate nonproliferative diabetic retinopathy without macular edema

E11.3411 - E11.3419 Type 2 diabetes mellitus with severe nonproliferative diabetic retinopathy with macular edema

E11.3491 - E11.3499 Type 2 diabetes mellitus with severe nonproliferative diabetic retinopathy without macular edema

E11.3511 - E11.3519 Type 2 diabetes mellitus with proliferative diabetic retinopathy with macular edema, unspecified eye

E11.3521 - E11.3529 Type 2 diabetes mellitus with proliferative diabetic retinopathy with traction retinal detachment involving the macula

E11.3531 - E11.3539 Type 2 diabetes mellitus with proliferative diabetic retinopathy with traction retinal detachment not involving the macula
E11.3541 - E11.3549 Type 2 diabetes mellitus with proliferative diabetic retinopathy with combined traction retinal detachment and rhegmatogenous retinal detachment
E11.3551 - E11.3559 Type 2 diabetes mellitus with stable proliferative diabetic retinopathy
E11.3591 - E11.3599 Type 2 diabetes mellitus with proliferative diabetic retinopathy without macular edema
Provide location modifier RT or LT.
Not covered if fundus photography is provided within six months.

92227	Remote imaging for detection of retinal disease (e.g., retinopathy in a patient with diabetes) with analysis and report under physician supervision, unilateral or bilateral
	Allowable once per 12-month period.
	Bill diagnosis code Z13.5 in the primary position.
	Bill any of the following additional diagnosis codes as appropriate:
	E10.9 Type 1 diabetes mellitus without complications
	E11.9 Type 2 diabetes mellitus without complications
	E13.9 Other specified diabetes mellitus without complications
	Bill with Place of Service code "11."
	Cannot be billed with remote imaging for monitoring and management of active retinal disease (CPT 92228) or fundus photography (CPT 92250).
92228	Remote imaging for monitoring and management of active retinal disease (e.g., diabetic retinopathy) with physician review, interpretation and report, unilateral or bilateral
	If applicable, bill the diagnosis code with the correct eye location: left, right or bilateral.
	Allowable once per 12-month period.
	Bill diagnosis code Z13.5 in the primary position.
	Bill any of the following additional diagnosis codes as appropriate, coding to the highest level of specificity:
	E10.311 – E10.3599 Type 1 diabetes mellitus with diabetic retinopathy
	E11.311 – E11.3599 Type 2 diabetes mellitus with diabetic retinopathy
	E13.311 – E13.3599 Other specified diabetes mellitus with diabetic retinopathy
	Bill with modifier 26.
	Bill with Place of Service Code "11."
	Cannot be billed with remote imaging for detection of retinal disease (CPT 92227) or fundus photography (CPT 92250).

11/19

92250 Fundus photography with interpretation and report

Service Allowance:

Allowable once per 6-month period for patients with type 1 or type 2 diabetes <u>and</u> diabetic retinopathy. Use the diagnosis codes below which include diabetes and diabetic retinopathy. If applicable, bill the diagnosis code with the correct eve location; left, right or bilateral.

Type 1 diabetes mellitus with diabetic retinopathy

E10.311 Type 1 diabetes mellitus with unspecified diabetic retinopathy with macular edema E10.319 Type 1 diabetes mellitus with unspecified diabetic retinopathy without macular edema E10.3211 - E10.3219 Type 1 diabetes mellitus with mild nonproliferative diabetic retinopathy with macular edema

E10.3291 - E10.3299 Type 1 diabetes mellitus with mild nonproliferative diabetic retinopathy without macular edema

E10.3311 - E10.3319 Type 1 diabetes mellitus with moderate nonproliferative diabetic retinopathy with macular edema

E10.3391 - E10.3399 Type 1 diabetes mellitus with moderate nonproliferative diabetic retinopathy without macular edema

E10.3411 - E10.3419 Type 1 diabetes mellitus with severe nonproliferative diabetic retinopathy with macular edema

E10.3491 - E10.3499 Type 1 diabetes mellitus with severe nonproliferative diabetic retinopathy without macular edema

E10.3511 - E10.3519 Type 1 diabetes mellitus with proliferative diabetic retinopathy with macular edema

E10.3521 - E10.3529 Type 1 diabetes mellitus with proliferative diabetic retinopathy with traction retinal detachment involving the macula

E10.3531 - E10.3539 Type 1 diabetes mellitus with proliferative diabetic retinopathy with traction retinal detachment not involving the macula

E10.3541 - E10.3549 Type 1 diabetes mellitus with proliferative diabetic retinopathy with combined traction retinal detachment and rhegmatogenous retinal detachment

E10.3551 - E10.3559 Type 1 diabetes mellitus with stable proliferative diabetic retinopathy E10.3591 - E10.3599 Type 1 diabetes mellitus with proliferative diabetic retinopathy without macular edema

Type 2 diabetes mellitus with diabetic retinopathy

E11.311 Type 2 diabetes mellitus with unspecified diabetic retinopathy with macular edema E11.319 Type 2 diabetes mellitus with unspecified diabetic retinopathy without macular edema

E11.3211 - E11.3219 Type 2 diabetes mellitus with mild nonproliferative diabetic retinopathy with macular edema

E11.3291 - E11.3299 Type 2 diabetes mellitus with mild nonproliferative diabetic retinopathy without macular edema

E11.3311 - E11.3319 Type 2 diabetes mellitus with moderate nonproliferative diabetic retinopathy with macular edema

 ${\rm E}11.3391$ - ${\rm E}11.3399$ Type 2 diabetes mellitus with moderate nonproliferative diabetic retinopathy without macular edema

E11.3411 - E11.3419 Type 2 diabetes mellitus with severe nonproliferative diabetic retinopathy with macular edema

E11.3491 - E11.3499 Type 2 diabetes mellitus with severe nonproliferative diabetic retinopathy without macular edema

E11.3511 - E11.3519 Type 2 diabetes mellitus with proliferative diabetic retinopathy with macular edema, unspecified eye

E44.0504 E44.0500 T
E11.3521 - E11.3529 Type 2 diabetes mellitus with proliferative diabetic retinopathy with traction retinal detachment involving the macula
E11.3531 - E11.3539 Type 2 diabetes mellitus with proliferative diabetic retinopathy with traction retinal detachment not involving the macula
E11.3541 - E11.3549 Type 2 diabetes mellitus with proliferative diabetic retinopathy with combined traction retinal detachment and rhegmatogenous retinal detachment
E11.3551 - E11.3559 Type 2 diabetes mellitus with stable proliferative diabetic retinopathy
E11.3591 - E11.3599 Type 2 diabetes mellitus with proliferative diabetic retinopathy without macular edema
Not covered if extended ophthalmoscopy is provided within six months.

92250 Retinal Screening (the image capture portion of fundus photography)

Covered-in-full retinal screening is available to Signature, Choice and Advantage patients who have diabetes but don't show signs of diabetic eye disease. There is no copay for the member and VSP will reimburse \$39.00. Retinal screening can be billed on the same day as the WellVision® eye exam, under the Diabetic Eyecare Plus authorization

Service Allowance:

Allowable once per 12-month period.

Use CPT code 92250 with modifier 52

Bill diagnosis code Z13.5 in the primary position and diagnosis code E10.9, E11.9 or E13.9 in the secondary position.

92499

Exam with refraction for diabetic patients only who experience vision shifts of \pm 1.00 diopters or greater in at least one eye due to diabetes medications (must be documented in the patient's file). Cannot be billed with another exam service on the same day. Refraction not reimbursed separately; payment is bundled with exam.

Service Allowance:

with macular edema

Allowable once per 12-month period for patients with type 1 or type 2 diabetes and diabetic retinopathy or rubeosis. Use the diagnosis codes below which include both diabetes and diabetic retinopathy. For rubeosis, include a rubeosis and a type 1 or type 2 diabetes diagnosis code.

If applicable, bill the diagnosis code with the correct eye location: left, right or bilateral.

Type 1 or type 2 diabetes with diabetic retinopathy

E10.311 Type 1 diabetes mellitus with unspecified diabetic retinopathy with macular edema

E10.319 Type 1 diabetes mellitus with unspecified diabetic retinopathy without macular edema

E10.3211 - E10.3219 Type 1 diabetes mellitus with mild nonproliferative diabetic retinopathy with macular edema

E10.3291 - E10.3299 Type 1 diabetes mellitus with mild nonproliferative diabetic retinopathy without macular edema

E10.3311 - E10.3319 Type 1 diabetes mellitus with moderate nonproliferative diabetic retinopathy with macular edema

E10.3391 - E10.3399 Type 1 diabetes mellitus with moderate nonproliferative diabetic retinopathy without macular edema

E10.3411 - E10.3419 Type 1 diabetes mellitus with severe nonproliferative diabetic retinopathy with macular edema

E10.3491 - E10.3499 Type 1 diabetes mellitus with severe nonproliferative diabetic retinopathy without macular edema

E10.3511 - E10.3519 Type 1 diabetes mellitus with proliferative diabetic retinopathy with macular edema

E10.3521 - E10.3529 Type 1 diabetes mellitus with proliferative diabetic retinopathy with traction retinal detachment involving the macula

E10.3531 - E10.3539 Type 1 diabetes mellitus with proliferative diabetic retinopathy with traction retinal detachment not involving the macula

E10.3541 - E10.3549 Type 1 diabetes mellitus with proliferative diabetic retinopathy with combined traction retinal detachment and rhegmatogenous retinal detachment

E10.3551 - E10.3559 Type 1 diabetes mellitus with stable proliferative diabetic retinopathy

E10.3591 - E10.3599 Type 1 diabetes mellitus with proliferative diabetic retinopathy without macular edema

E11.311 Type 2 diabetes mellitus with unspecified diabetic retinopathy with macular edema

E11.319 Type 2 diabetes mellitus with unspecified diabetic retinopathy without macular edema E11.3211 - E11.3219 Type 2 diabetes mellitus with mild nonproliferative diabetic retinopathy

E11.3291 - E11.3299 Type 2 diabetes mellitus with mild nonproliferative diabetic retinopathy without macular edema

E11.3311 - E11.3319 Type 2 diabetes mellitus with moderate nonproliferative diabetic retinopathy with macular edema

E11.3391 - E11.3399 Type 2 diabetes mellitus with moderate nonproliferative diabetic retinopathy without macular edema

E11.3411 - E11.3419 Type 2 diabetes mellitus with severe nonproliferative diabetic retinopathy with macular edema

E11.3491 - E11.3499 Type 2 diabetes mellitus with severe nonproliferative diabetic retinopathy without macular edema

E11.3511 - E11.3519 Type 2 diabetes mellitus with proliferative diabetic retinopathy with macular edema, unspecified eye E11.3521 - E11.3529 Type 2 diabetes mellitus with proliferative diabetic retinopathy with traction retinal detachment involving the macula E11.3531 - E11.3539 Type 2 diabetes mellitus with proliferative diabetic retinopathy with traction retinal detachment not involving the macula E11.3541 - E11.3549 Type 2 diabetes mellitus with proliferative diabetic retinopathy with combined traction retinal detachment and rhegmatogenous retinal detachment E11.3551 - E11.3559 Type 2 diabetes mellitus with stable proliferative diabetic retinopathy E11.3591 - E11.3599 Type 2 diabetes mellitus with proliferative diabetic retinopathy without macular

Covered Services for Members with AMD

Members with AMD and coverage under the Diabetic Eyecare Plus Program are eligible for the services listed below. All services must be billed with appropriate diagnosis codes (see VSP AMD Approved Diagnosis Codes chart below).

VSP AMD Covered Services

Service Allowance: Allowable once per 12-month period for patients with AMD.		
92002, 92004, 92012, 92014, 99201 - 99205, 99211 - 99215	Medical follow-up exam	
92081-92083*	Visual Field Exams	
92133	SCODI-P (optic nerve)	
92134	SCODI-P (retina)	
92250	Fundus photography	

^{*}Allowable twice per 12-month period when visual necessity is established.

VSP AMD Approved Diagnosis Codes

Always code to the highest degree of specificity when indicating diagnosis.

If applicable, bill the diagnosis code with the correct eye location: left, right or bilateral.

Provide location modifier when required.

AMD services must be billed with one of the following diagnosis codes.	
H35.30	Unspecified macular degeneration
H35.3110	Nonexudative age-related macular degeneration, right eye, stage unspecified
H35.3111	Nonexudative age-related macular degeneration, right eye, early dry stage
H35.3112	Nonexudative age-related macular degeneration, right eye, intermediate dry stage
H35.3113	Nonexudative age-related macular degeneration, right eye, advanced atrophic without subfoveal involvement
H35.3114	Nonexudative age-related macular degeneration, right eye, advanced atrophic with subfoveal involvement
H35.3120	Nonexudative age-related macular degeneration, left eye, stage unspecified
H35.3121	Nonexudative age-related macular degeneration, left eye, early dry stage
H35.3122	Nonexudative age-related macular degeneration, left eye, intermediate dry stage
H35.3123	Nonexudative age-related macular degeneration, left eye, advanced atrophic without subfoveal involvement
H35.3124	Nonexudative age-related macular degeneration, left eye, advanced atrophic with subfoveal involvement
H35.3130	Nonexudative age-related macular degeneration, bilateral, stage unspecified
H35.3131	Nonexudative age-related macular degeneration, bilateral, early dry stage
H35.3132	Nonexudative age-related macular degeneration, bilateral, intermediate dry stage
H35.3133	Nonexudative age-related macular degeneration, bilateral, advanced atrophic without subfoveal involvement
H35.3134	Nonexudative age-related macular degeneration, bilateral, advanced atrophic with subfoveal involvement

r				
H35.3190	Nonexudative age-related macular degeneration, unspecified eye, stage unspecified			
H35.3191	Nonexudative age-related macular degeneration, unspecified eye, early dry stage			
H35.3192	Nonexudative age-related macular degeneration, unspecified eye, intermediate dry stage			
H35.3193	Nonexudative age-related macular degeneration, unspecified eye, advanced atrophic without subfoveal involvement			
H35.3194	Nonexudative age-related macular degeneration, unspecified eye, advanced atrophic with subfoveal involvement			
H35.3210	Exudative age-related macular degeneration, right eye, stage unspecified			
H35.3211	Exudative age-related macular degeneration, right eye, with active choroidal neovascularization			
H35.3212	Exudative age-related macular degeneration, right eye, with inactive choroidal neovascularization			
H35.3213	Exudative age-related macular degeneration, right eye, with inactive scar			
H35.3220	Exudative age-related macular degeneration, left eye, stage unspecified			
H35.3221	Exudative age-related macular degeneration, left eye, with active choroidal neovascularization			
H35.3222	Exudative age-related macular degeneration, left eye, with inactive choroidal neovascularization			
H35.3223	Exudative age-related macular degeneration, left eye, with inactive scar			
H35.3230	Exudative age-related macular degeneration, bilateral, stage unspecified			
H35.3231	Exudative age-related macular degeneration, bilateral, with active choroidal neovascularization			
H35.3232	Exudative age-related macular degeneration, bilateral, with inactive choroidal neovascularization			
H35.3233	Exudative age-related macular degeneration, bilateral, with inactive scar			
H35.3290	Exudative age-related macular degeneration, unspecified eye, stage unspecified			
H35.3291	Exudative age-related macular degeneration, unspecified eye, with active choroidal neovascularization			
H35.3292	Exudative age-related macular degeneration, unspecified eye, with inactive choroidal neovascularization			
H35.3293	Exudative age-related macular degeneration, unspecified eye, with inactive scar			
H35.341	Macular cyst, hole, or pseudohole, right eye			
H35.342	Macular cyst, hole, or pseudohole, left eye			
H35.343	Macular cyst, hole, or pseudohole, bilateral			
H35.351	Cystoid macular degeneration, right eye			
H35.352	Cystoid macular degeneration, left eye			
H35.353	Cystoid macular degeneration, bilateral			
H35.361	Drusen (degenerative) of macula, right eye			
H35.362	Drusen (degenerative) of macula, left eye			
H35.363	Drusen (degenerative) of macula, bilateral			
H35.371	Puckering of macula, right eye			
H35.372	Puckering of macula, left eye			
H35.373	Puckering of macula, bilateral			
H35.381	Toxic maculopathy, right eye			
H35.382	Toxic maculopathy, left eye			
H35.383	Toxic maculopathy, bilateral			

Covered Services for Members with Glaucoma

Members with glaucoma and coverage under the Diabetic Eyecare Plus Program are eligible for the services listed below. All services must be billed with appropriate diagnosis codes (see VSP Glaucoma Approved Diagnosis Codes chart below).

VSP Glaucoma Covered Services

02002 02004 02042 02044 00204 00205 00244 00245	Medical fallow up avem
92002, 92004, 92012, 92014, 99201 - 99205, 99211 - 99215	Medical follow-up exam
76514	Pachymetry
92020	Gonioscopy
92081-92083*	Visual Field Exams
92100	Tonometry
92133	SCODI-P (optic nerve)
92134	SCODI-P (retina)
92225-92226	Extended ophthalmoscopy
92250	Fundus photography

^{*}Allowable twice per 12-month period when visual necessity is established.

VSP Glaucoma Approved Diagnosis Codes

Always code to the highest degree of specificity when indicating diagnosis.

If applicable, bill the diagnosis code with the correct eye location: left, right or bilateral.

Provide location modifier when required.

Glaucoma services must be billed with one of the following diagnosis codes				
H40.001	Preglaucoma, unspecified, right eye			
H40.002	Preglaucoma, unspecified, left eye			
H40.003	Preglaucoma, unspecified, bilateral			
H40.011	Open angle with borderline findings, low risk, right eye			
H40.012	Open angle with borderline findings, low risk, left eye			
H40.013	Open angle with borderline findings, low risk, bilateral			
H40.019	Open angle with borderline findings, low risk, unspecified			
H40.021	Open angle with borderline findings, high risk, right eye			
H40.022	Open angle with borderline findings, high risk, left eye			
H40.023	Open angle with borderline findings, high risk, bilateral			
H40.031	Anatomical narrow angle, right eye			
H40.032	Anatomical narrow angle, left eye			
H40.033	Anatomical narrow angle, bilateral			
H40.041	Steroid responder, right eye			
H40.042	Steroid responder, left eye			
H40.043	Steroid responder, bilateral			
H40.051	Ocular hypertension, right eye			
H40.052	Ocular hypertension, left eye			
H40.053	Ocular hypertension, bilateral			
H40.061	Primary angle closure without glaucoma damage, right eye			
H40.062	Primary angle closure without glaucoma damage, left eye			
H40.063	Primary angle closure without glaucoma damage, bilateral			
H40.10X0	Unspecified open-angle glaucoma, stage unspecified			

H40.10X1	Unspecified open-angle glaucoma, mild stage			
H40.10X2	Unspecified open-angle glaucoma, moderate stage			
H40.10X3	Unspecified open-angle glaucoma, severe stage			
H40.10X4	Unspecified open-angle glaucoma, indeterminate stage			
H40.1110	Primary open-angle glaucoma, right eye, stage unspecified			
H40.1111	Primary open-angle glaucoma, right eye, mild stage			
H40.1112	Primary open-angle glaucoma, right eye, moderate stage			
H40.1113	Primary open-angle glaucoma, right eye, severe stage			
H40.1114	Primary open-angle glaucoma, right eye, indeterminate stage			
H40.1120	Primary open-angle glaucoma, left eye, stage unspecified			
H40.1121	Primary open-angle glaucoma, left eye, mild stage			
H40.1122	Primary open-angle glaucoma, left eye, moderate stage			
H40.1123	Primary open-angle glaucoma, left eye, severe stage			
H40.1124	Primary open-angle glaucoma, left eye, indeterminate stage			
H40.1130	Primary open-angle glaucoma, bilateral, stage unspecified			
H40.1131	Primary open-angle glaucoma, bilateral, mild stage			
H40.1132	Primary open-angle glaucoma, bilateral, moderate stage			
H40.1133	Primary open-angle glaucoma, bilateral, severe stage			
H40.1134	Primary open-angle glaucoma, bilateral, indeterminate stage			
H40.1190	Primary open-angle glaucoma, unspecified eye, stage unspecified			
H40.1191	Primary open-angle glaucoma, unspecified eye, mild stage			
H40.1192	Primary open-angle glaucoma, unspecified eye, moderate stage			
H40.1193	Primary open-angle glaucoma, unspecified eye, severe stage			
H40.1194	Primary open-angle glaucoma, unspecified eye, indeterminate stage			
H40.1210	Low-tension glaucoma, right eye, stage unspecified			
H40.1211	Low-tension glaucoma, right eye, mild stage			
H40.1212	Low-tension glaucoma, right eye, moderate stage			
H40.1213	Low-tension glaucoma, right eye, severe stage			
H40.1214	Low-tension glaucoma, right eye, indeterminate stage			
H40.1220	Low-tension glaucoma, left eye, stage unspecified			
H40.1221	Low-tension glaucoma, left eye, mild stage			
H40.1222	Low-tension glaucoma, left eye, moderate stage			
H40.1223	Low-tension glaucoma, left eye, severe stage			
H40.1224	Low-tension glaucoma, left eye, indeterminate stage			
H40.1230	Low-tension glaucoma, bilateral, stage unspecified			
H40.1231	Low-tension glaucoma, bilateral, mild stage			
H40.1232	Low-tension glaucoma, bilateral, moderate stage			
H40.1233	Low-tension glaucoma, bilateral, severe stage			
H40.1234	Low-tension glaucoma, bilateral, indeterminate stage			
H40.1310	Pigmentary glaucoma, right eye, stage unspecified			
H40.1311	Pigmentary glaucoma, right eye, mild stage			
H40.1312	Pigmentary glaucoma, right eye, moderate stage			
H40.1313	Pigmentary glaucoma, right eye, severe stage			
H40.1314	Pigmentary glaucoma, right eye, indeterminate stage			

H40.1320	Pigmentary glaucoma, left eye, stage unspecified		
H40.1321	Pigmentary glaucoma, left eye, mild stage		
H40.1321	Pigmentary glaucoma, left eye, moderate stage		
H40.1323	Pigmentary glaucoma, left eye, severe stage		
H40.1323	Pigmentary glaucoma, left eye, severe stage Pigmentary glaucoma, left eye, indeterminate stage		
	Pigmentary glaucoma, left eye, indeterminate stage Pigmentary glaucoma, bilateral, stage unspecified		
H40.1330			
H40.1331	Pigmentary glaucoma, bilateral, mild stage		
H40.1332	Pigmentary glaucoma, bilateral, moderate stage		
H40.1333	Pigmentary glaucoma, bilateral, severe stage		
H40.1334	Pigmentary glaucoma, bilateral, indeterminate stage		
H40.1410	Capsular glaucoma with pseudoexfoliation of lens, right eye, stage unspecified		
H40.1411	Capsular glaucoma with pseudoexfoliation of lens, right eye, mild stage		
H40.1412	Capsular glaucoma with pseudoexfoliation of lens, right eye, moderate stage		
H40.1413	Capsular glaucoma with pseudoexfoliation of lens, right eye, severe stage		
H40.1414	Capsular glaucoma with pseudoexfoliation of lens, right eye, indeterminate stage		
H40.1420	Capsular glaucoma with pseudoexfoliation of lens, left eye, stage unspecified		
H40.1421	Capsular glaucoma with pseudoexfoliation of lens, left eye, mild stage		
H40.1422	Capsular glaucoma with pseudoexfoliation of lens, left eye, moderate stage		
H40.1423	Capsular glaucoma with pseudoexfoliation of lens, left eye, severe stage		
H40.1424	Capsular glaucoma with pseudoexfoliation of lens, left eye, indeterminate stage		
H40.1430	Capsular glaucoma with pseudoexfoliation of lens, bilateral, stage unspecified		
H40.1431	Capsular glaucoma with pseudoexfoliation of lens, bilateral, mild stage		
H40.1432	Capsular glaucoma with pseudoexfoliation of lens, bilateral, moderate stage		
H40.1433	Capsular glaucoma with pseudoexfoliation of lens, bilateral, severe stage		
H40.1434	Capsular glaucoma with pseudoexfoliation of lens, bilateral, indeterminate stage		
H40.151	Residual stage of open-angle glaucoma, right eye		
H40.152	Residual stage of open-angle glaucoma, left eye		
H40.153	Residual stage of open-angle glaucoma, bilateral		
H40.20X0	Unspecified primary angle-closure glaucoma, stage unspecified		
H40.20X1	Unspecified primary angle-closure glaucoma, mild stage		
H40.20X2	Unspecified primary angle-closure glaucoma, moderate stage		
H40.20X3	Unspecified primary angle-closure glaucoma, severe stage		
H40.20X4	Unspecified primary angle-closure glaucoma, indeterminate stage		
H40.211	Acute angle-closure glaucoma, right eye		
H40.212	Acute angle-closure glaucoma, left eye		
H40.213	Acute angle-closure glaucoma, bilateral		
H40.2210	Chronic angle-closure glaucoma, right eye, stage unspecified		
H40.2211	Chronic angle-closure glaucoma, right eye, mild stage		
H40.2212	Chronic angle-closure glaucoma, right eye, moderate stage		
H40.2213	Chronic angle-closure glaucoma, right eye, severe stage		
H40.2214	Chronic angle-closure glaucoma, right eye, indeterminate stage		
H40.2220	Chronic angle-closure glaucoma, left eye, stage unspecified		
H40.2221	Chronic angle-closure glaucoma, left eye, mild stage		
H40.2222	Chronic angle-closure glaucoma, left eye, moderate stage		
L	<u> </u>		

	1			
H40.2223	Chronic angle-closure glaucoma, left eye, severe stage			
H40.2224	Chronic angle-closure glaucoma, left eye, indeterminate stage			
H40.2230	Chronic angle-closure glaucoma, bilateral, stage unspecified			
H40.2231	Chronic angle-closure glaucoma, bilateral, mild stage			
H40.2232	Chronic angle-closure glaucoma, bilateral, moderate stage			
H40.2233	Chronic angle-closure glaucoma, bilateral, severe stage			
H40.2234	Chronic angle-closure glaucoma, bilateral, indeterminate stage			
H40.231	Intermittent angle-closure glaucoma, right eye			
H40.232	Intermittent angle-closure glaucoma, left eye			
H40.233	Intermittent angle-closure glaucoma, bilateral			
H40.241	Residual stage of angle-closure glaucoma, right eye			
H40.242	Residual stage of angle-closure glaucoma, left eye			
H40.243	Residual stage of angle-closure glaucoma, bilateral			
H40.31X0	Glaucoma secondary to eye trauma, right eye, stage unspecified			
H40.31X1	Glaucoma secondary to eye trauma, right eye, mild stage			
H40.31X2	Glaucoma secondary to eye trauma, right eye, moderate stage			
H40.31X3	Glaucoma secondary to eye trauma, right eye, severe stage			
H40.31X4	Glaucoma secondary to eye trauma, right eye, indeterminate stage			
H40.32X0	Glaucoma secondary to eye trauma, left eye, stage unspecified			
H40.32X1	Glaucoma secondary to eye trauma, left eye, mild stage			
H40.32X2	Glaucoma secondary to eye trauma, left eye, moderate stage			
H40.32X3				
H40.32X4	Glaucoma secondary to eye trauma, left eye, indeterminate stage			
H40.33X0	Glaucoma secondary to eye trauma, bilateral, stage unspecified			
H40.33X1	Glaucoma secondary to eye trauma, bilateral, mild stage			
H40.33X2	Glaucoma secondary to eye trauma, bilateral, moderate stage			
H40.33X3	Glaucoma secondary to eye trauma, bilateral, severe stage			
H40.33X4	Glaucoma secondary to eye trauma, bilateral, indeterminate stage			
H40.41X0	Glaucoma secondary to eye inflammation, right eye, stage unspecified			
H40.41X1	Glaucoma secondary to eye inflammation, right eye, mild stage			
H40.41X2	Glaucoma secondary to eye inflammation, right eye, moderate stage			
H40.41X3	Glaucoma secondary to eye inflammation, right eye, severe stage			
H40.41X4	Glaucoma secondary to eye inflammation, right eye, indeterminate stage			
H40.42X0	Glaucoma secondary to eye inflammation, left eye, stage unspecified			
H40.42X1	Glaucoma secondary to eye inflammation, left eye, mild stage			
H40.42X2	Glaucoma secondary to eye inflammation, left eye, moderate stage			
H40.42X3	Glaucoma secondary to eye inflammation, left eye, severe stage			
H40.42X4	Glaucoma secondary to eye inflammation, left eye, indeterminate stage			
H40.43X0	Glaucoma secondary to eye inflammation, bilateral, stage unspecified			
H40.43X1	Glaucoma secondary to eye inflammation, bilateral, mild stage			
H40.43X2	Glaucoma secondary to eye inflammation, bilateral, moderate stage			
H40.43X3	Glaucoma secondary to eye inflammation, bilateral, severe stage			
H40.43X4	Glaucoma secondary to eye inflammation, bilateral, indeterminate stage			
H40.51X0	Glaucoma secondary to other eye disorders, right eye, stage unspecified			

1140 54344				
H40.51X1	Glaucoma secondary to other eye disorders, right eye, mild stage			
H40.51X2	Glaucoma secondary to other eye disorders, right eye, moderate stage Glaucoma secondary to other eye disorders, right eye, severe stage			
H40.51X3	Glaucoma secondary to other eye disorders, right eye, severe stage			
H40.51X4	Glaucoma secondary to other eye disorders, right eye, indeterminate stage			
H40.52X0	Glaucoma secondary to other eye disorders, left eye, stage unspecified			
H40.52X1	Glaucoma secondary to other eye disorders, left eye, mild stage			
H40.52X2	Glaucoma secondary to other eye disorders, left eye, moderate stage			
H40.52X3	Glaucoma secondary to other eye disorders, left eye, severe stage			
H40.52X4	Glaucoma secondary to other eye disorders, left eye, indeterminate stage			
H40.53X0	Glaucoma secondary to other eye disorders, bilateral, stage unspecified			
H40.53X1	Glaucoma secondary to other eye disorders, bilateral, mild stage			
H40.53X2	Glaucoma secondary to other eye disorders, bilateral, moderate stage			
H40.53X3	Glaucoma secondary to other eye disorders, bilateral, severe stage			
H40.53X4	Glaucoma secondary to other eye disorders, bilateral, indeterminate stage			
H40.61X0	Glaucoma secondary to drugs, right eye, stage unspecified			
H40.61X1	Glaucoma secondary to drugs, right eye, mild stage			
H40.61X2	Glaucoma secondary to drugs, right eye, moderate stage			
H40.61X3	Glaucoma secondary to drugs, right eye, severe stage			
H40.61X4	Glaucoma secondary to drugs, right eye, indeterminate stage			
H40.62X0	Glaucoma secondary to drugs, left eye, stage unspecified			
H40.62X1	Glaucoma secondary to drugs, left eye, mild stage			
H40.62X2	Glaucoma secondary to drugs, left eye, moderate stage			
H40.62X3	Glaucoma secondary to drugs, left eye, severe stage			
H40.62X4	Glaucoma secondary to drugs, left eye, indeterminate stage			
H40.63X0	Glaucoma secondary to drugs, bilateral, stage unspecified			
H40.63X1	Glaucoma secondary to drugs, bilateral, mild stage			
H40.63X2	Glaucoma secondary to drugs, bilateral, moderate stage			
H40.63X3	Glaucoma secondary to drugs, bilateral, severe stage			
H40.63X4	Glaucoma secondary to drugs, bilateral, indeterminate stage			
H40.811	Glaucoma with increased episcleral venous pressure, right eye			
H40.812	Glaucoma with increased episcleral venous pressure, left eye			
H40.813	Glaucoma with increased episcleral venous pressure, bilateral			
H40.821	Hypersecretion glaucoma, right eye			
H40.822	Hypersecretion glaucoma, left eye			
H40.823	Hypersecretion glaucoma, bilateral			
H40.831	Aqueous misdirection, right eye			
H40.832	Aqueous misdirection, left eye			
H40.833	Aqueous misdirection, bilateral			
H40.89	Other specified glaucoma			
H40.9	Unspecified glaucoma			
H42	Glaucoma in diseases classified elsewhere			
Q15.0	Congenital glaucoma			
	1			

VSP EASYOPTIONS

VSP EasyOptions is an enhancement to the VSP Signature and Choice plans that enables doctors and patients to customize VSP materials coverage to meet the patient's lifestyle and visual needs.

Eligibility & Authorization

Obtain eligibility on eyefinity.com or by calling VSP at 800.615.1883.

When retrieving an authorization, an alert box will appear on **eyefinity.com** and the VSP Patient Record Report will show VSP EasyOptions under Plan Details.

Exam Coverage

The VSP EasyOptions enhancement does not affect exam coverage. Refer to the VSP Patient Record Report for exam coverage information.

Materials Coverage

Potential materials coverage upgrades with VSP EasyOptions vary by client, and are shown on the VSP Patient Record Report. Example upgrades include but are not limited to:

- Fully covered progressive lenses, or
- · Fully covered photochromic lenses, or
- Fully covered anti-reflective coating, or
- · Increased frame allowance, or
- Increased contact lens allowance

Assist the patient with frame and lens selection as normal, and then determine which upgrade provides the best value for the patient. Charge the patient for the other choices/upgrades as normal for their plan.

Reimbursement

You'll be reimbursed for exam and materials according to the patient's Signature or Choice Plan coverage as normal. The best value for the patient will be calculated upon claim submission, and this selection will show on your VSP Explanation of Payment as "EasyOptions—[name] Upgrade." Other upgrades will show as "EasyOptions—No Upgrade."

Client Exception

Boston Children's Hospital patients have an an additional \$50 frame allowance upgrade for Marchon/Altair frames. You will see this upgrade on the VSP Patient Record Report under Plan Details.

VSP ELEMENTS PROGRAM®

VSP Elements is a covered-in-full program that supports the pediatric vision essential health benefit under the Affordable Care Act (ACA). Featuring Otis & Piper™ Eyewear, VSP Elements offers a covered-in-full annual eye exam and quality eyewear from a collection of frames designed specifically for children.

Enrollment/Doctor Participation

VSP Elements can be offered to patients with a Signature, Choice, or Advantage Plan. Only participating Choice Network doctors can provide services to VSP Elements patients with the Choice Plan. Only participating Advantage Network doctors can provide services to VSP Elements patients with the Advantage Plan.

Plan Type

Refer to the Patient Record Report to determine which Plan type the patient has. For Cigna Vision Patients, refer to the Cigna Quick Reference Chart on VSPOnline at eyefinity.com.

Eligibility & Authorization

COPAYS

Copay information is provided on the Patient Record Report when you obtain an authorization.

EXAM COVERAGE

Covered comprehensive eye exams are generally available to patients once every 12 months on a calendar year basis. Other exam frequencies can also be accommodated. Refer to the Patient Record Report for specific coverage details.

MATERIALS COVERAGE

VSP Elements coverage is for children typically age 0 to 19 and includes covered prescription lenses and a frame. Covered-in-full frames are available from the Otis & Piper Eyewear Collection. Patients can select a non-Otis & Piper frame, but it will not be covered. Contact lenses in lieu of eyeglasses are also covered with a minimum three-month's supply for varying modalities (see below for details). Please review your patient's coverage before providing materials.

Patients are also eligible for savings on additional services and materials (see Value-Added Benefits below).

LENSES

Single vision, bifocal, trifocal, or lenticular lenses in polycarbonate, plastic or glass are covered, as well as UV protection and scratch-resistant coatings. You receive a combined \$25 lens and frame dispensing fee for covered lenses.

VSP only covers lenses that meet the minimum prescription criteria. The minimum prescription criteria are:

The combined power in any meridian must be ±0.50 diopter or greater in at least one eye. If not, you can apply one of the following exceptions:

- Necessary prism is 0.50 diopter or greater in at least one eye.
- Anisometropia is 0.50 diopter or greater.
- Cylinder power is ±0.50 diopter or greater.

LENS ENHANCEMENTS

Some clients, who offer VSP Elements, provide the following coverage. Patients must be eligible for materials on the date of service.

- Photochromic lenses
- Solid and gradient tints

Covered with Copay

For lens enhancements that are covered with a copay, charge the patient according to the appropriate Lens Enhancements Charts (Signature, Choice, or Advantage) depending on the network selected as indicated on the Patient Record Report.

COVERED FRAMES

Frames from the Otis & Piper Eyewear Collection are covered for patients and will be lab supplied through VSP**One™** Columbus. You receive a combined \$25 lens and frame dispensing fee.

To ensure correct claims processing, enter \$0.00 for both wholesale and retail amounts.

You can also use Otis & Piper frames to satisfy the needs of non-Elements patients. Order frames through Altair just as you do today. You may choose any lab or in-office finishing to fill patient prescriptions.

To request an Otis & Piper frame kit, contact Altair® at 800.505.5557.

Frame Warranty

An unlimited warranty is included with the frame.

OUT-OF-KIT FRAMES

Elective Frame

A patient has the option of providing their own frame or purchasing a non-Otis & Piper frame from you at 80% of U&C. If the patient purchases a non-Otis & Piper frame, it would be a private transaction and the frame will not be covered by VSP. You'll still receive a combined \$25 dispensing fee for the lens and frame, regardless of the frame brand selected. Regardless of the frame brand that's purchased, the benefit for lenses and a frame will be exhausted for the patient's eligibility period.

Lenses

Lenses in out-of-kit frames remain covered for the patient under VSP Elements. Your fee for polycarbonate, scratch-coating, and UV protection is included in the reimbursement for the base lens.

All orders for VSP Elements patients must be fulfilled at VSPOne Columbus.

Medically Necessary Frame:

Out-of-kit frames are allowed and covered if medically necessary due to frame material allergies and/or the appropriate eye size is unavailable within the kit selection. For Signature and Choice plans, you receive reimbursement of combined \$25 dispensing for lenses and frame, plus the wholesale cost. Advantage frames are reimbursed up to 55% of your billed amount.

Use a KX modifier to indicate medical necessity, and be sure to complete the frame section and provide your wholesale frame cost.

Lenses, as outlined in the lens section, will still be covered under VSP Elements.

CONTACT LENSES

Elective Contact Lenses

VSP Elements provides coverage for contact lens services and materials in lieu of prescription glasses with a minimum three-month's supply (limited to two boxes of lenses) for the following modalities:

- Standard (one pair annually)
- Monthly (six-month supply)
- Bi-weekly (three-month supply)
- Dailies (three-month supply)

To qualify, patients must first be eligible for contact lenses. Refer to the Patient Record Report for the patient's specific type of coverage. The contact lens exam (fitting and evaluation) is covered in full. Providers will be reimbursed 85% of their U&C fees for the contact lens exam, and 100% for materials up to the quantity allowed.

When submitting a paper claim, please indicate the contact lens modality and number of boxes in Box 19 on the CMS-1500 claim form.

Note: Contact lens exam services are also known as the contact lens fitting and evaluation, or F&E. These services are separate from the WellVision Exam and should be dispensed only to patients who wear or want to wear contact lenses and specifically request a contact lens exam.

Visually Necessary Contact Lenses

We'll cover contacts in full for patients meeting the established necessary contact lens benefit criteria if those patients are eligible for materials on the date of service. Refer to the Visually Necessary Contact Lenses section in the VSP Manual for more information.

Don't balance bill your patient. Apply material (spectacle lenses and frame) copays for necessary contact lenses, unless otherwise specified.

Visually necessary contact lenses aren't typically covered for patients who've received any elective cosmetic surgery, such as LASIK, PRK, or RK.

Note: For Visually Necessary Contact Lenses and Covered Contact Lenses, VSP will only cover an annual supply of materials based on the manufacturer's replacement schedule.

Lab

Use of private labs or In-Office Finishing equipment is not permitted for VSP Elements patients. All orders must be submitted to VSP**One** Columbus.

Low Vision

Some VSP Elements clients provide this coverage. Low vision evaluations and aids are covered for eligible enrollees. Pre-service verification is required. Submit a Low Vision Verification Form.

A low vision evaluation is covered for members who present with moderate, severe, or profound visual impairment. A low vision evaluation includes, but is not limited to, a detailed case history, effectiveness of any low vision aids in use, visual acuity in each eye with best spectacle correction, steadiness of fixation, assessment of aids required for distance vision and near vision, evaluation of any supplemental aids, evaluation of therapeutic filters, development of treatment, counseling of patient, and advice to patient's family (if appropriate).

Note: The diagnosis code describes the level of visual impairment in each eye. The AMA defines the level of visual impairment using best corrected visual acuity (BCVA) and/or visual field limitation. For example, severe visual impairment ranges are BCVA from 20/200 to 20/400, or visual field of 20 degrees or less, whichever is worse. Profound visual impairment ranges are BCVA 20/500 to 20/1000, or visual field of 10 degrees or less. VSP follows these guidelines for low vision coverage.

LOW VISION EVALUATION AND AIDS COVERAGE

We'll cover an annual low vision evaluation and aids if your patient's best corrected visual acuity is 20/70 or worse in at least one eye, or if there is a visual field of 20 degrees or less, or a hemianopsia. The request and claim should contain the correct low vision diagnosis code(s).

Don't use the low vision coverage to provide conventional glasses or additional contact lenses. Lenses must be either specialty low vision lenses, or glasses specifically designed for use in conjunction with low vision aids. VSP's minimum prescription requirements apply. Please include a manufacturer's invoice when submitting a Low Vision Verification Form.

ELIGIBILITY & AUTHORIZATION

If your patient meets the benefit criteria above and is eligible for low vision services, obtain a case number. To get one, complete a Low Vision Verification Form. A copy of the invoice or catalog page is needed for each low vision aid requested. Fax the form to **916.851.4733**. Or mail this form to: VSP, PO Box 997100, Sacramento, CA 95899.

LOW VISION EXAM COVERAGE

Coverage includes an annual low vision evaluation. There's no copay.

LOW VISION MATERIALS COVERAGE

Coverage includes all appropriate low vision aids, including prescription services and optical/non-optical aids.

SUBMITTING CLAIMS/BILLING & REIMBURSEMENT

Submit low vision claims using our electronic claims submission system. You'll need an authorization number, which can be found on the Benefit Authorization notice. Indicate the case number in Box 23 located on the Diagnosis and Services screen.

For proper payment, bill all covered services with the appropriate CPT or HCPCS codes from this list.

Bill with the appropriate diagnosis codes and modifier KX. Visual necessity must be documented in the patient's file.

Low Vision Evaluation				
92499	Unlisted ophthalmological service or procedure			
Fitting of	Fitting of Low Vision Aids (not reimbursed separately; payment is bundled with aids)			
92354	Fitting of spectacle mounted low vision aid; single element system			
92355	Fitting of spectacle mounted low vision aid; telescopic or other compound lens system			
Low Vision Aids				
V2600	Hand held low vision aids and other non-spectacle mounted aids			
V2610	Single lens spectacle mounted low vision aids			
V2615	Telescopic and other compound lens systems, including distance vision, telescopic			

Note: Low vision claims must be submitted on a separate claim from routine vision. CPT and HCPCS codes are not selectable from the drop-down box and must be manually entered.

Value-Added Benefits

The following are considered a private transaction between you and your patient. Your patient is fully responsible for the payment.

GLASSES

Charge 80% of U&C on eligible additional pairs of glasses, including plano sunglasses, if dispensed within 12 months of the exam. The benefit:

Is based on your total U&C fee.

- Is unlimited for 12 months on or following the date of the last covered eye exam.
- Is available through any VSP doctor. Use professional judgment when evaluating prescriptions from another provider. You may request an additional exam at a 80% of your U&C fee.
- Applies to prescription and non-prescription lenses.
- Doesn't apply to cleaning products or repairs of prescription lenses or frames.
- Doesn't apply to lenses, solutions, cleaning products, and service agreements.

VSP LASER VISIONCARESM PROGRAM

Members receive a complimentary screening as well as preoperative and postoperative services through participating VSP doctors.

The program includes access to either Photorefractive Keratectomy (PRK) or Laser In-Situ Keratomileusis (LASIK) at a reduced cost, up to a maximum fee to the patient of \$1,500 per eye for PRK, \$1,800 per eye for LASIK, and \$2,300 per eye for Custom LASIK with wavefront technology using microkeratome, Custom PRK or Bladeless LASIK.

If the laser center is offering a temporary price reduction, VSP members will receive 5% off the advertised price if it is less than the usual discount price.

Please see the **Laser VisionCare** program page on **VSPOnline** for information on how to participate or for a list of participating facilities.

Sales Tax

Charge sales tax to your patients, as you normally would, based on your state's sales tax laws and regulations. Refer to Sales Tax under Dispensing and Patient Options on VSPOnline for more information.

Coordination of Benefits (COB)

Coordination of Benefits is not allowed for VSP Elements patients.

Authorization Effective Dates

For some VSP Elements patients, authorizations will expire on the last day of the month in which they are issued. You'll receive an "Invalid Authorization" error message in eClaim if you submit a claim for a date of service not within the effective dates. If this happens, obtain a new authorization valid for the date of service and resubmit.

Practice Management Software

VSP Elements claims for exam, lenses and frames may be submitted through a Practice Management Software System. Claims for contact lens materials may NOT be submitted through a Practice Management Software system, at this time, even if integrated with Eyefinity because they will not pay your practice correctly. To ensure proper payment, submit contact lens claims directly through Eyefinity or on paper. Contact Eyefinity for questions at **800.942.5353.**

Redos

Orders should be returned to VSP**One** Columbus. Contact the lab at **800.251.5150** for additional information.

If you need to return a defective Otis & Piper frame, contact the lab for return instructions. If a patient wants to change a frame, the lab will do a one-time redo at no charge.

REDOS DUE TO LAB ERROR

Within 60 days, redos will be expedited and redone at no cost. Call VSP**One** Columbus at **800.251.5150** with any questions.

REDOS DUE TO DOCTOR OR STAFF ERROR

You'll be charged \$10 for redos due to doctor or staff error within 60 days. Do not charge the patient for the redo. Call VSP**One** Columbus for complete details.

REDOS DUE TO PRESCRIPTION CHANGES

Lens redos due to prescription changes within 60 days are a private transaction between your practice, the patient, and the lab. VSP**One** Columbus will complete a redo for \$10 or you may use another lab of your choice on a private basis.

Do not send the order back to the lab. Lab will redo lenses and send them to you so you can replace old lenses.

VSP EXAM PLUS PLANSM AND VSP EXAM PLUS WITH ALLOWANCES PLANSM

VSP Exam Plus PlanSM

EXAM COVERAGE

Exam Plus patients are covered for a comprehensive eye exam.

MATERIALS

The benefits below are considered a private transaction between you and your patient. Your patient must pay for any additional items.

- Patients are eligible for complete sets of prescription glasses or plano (non-prescription) sunglasses from a VSP doctor within 12 months of the last eye exam at 80% of U&C. The benefit:
 - Is unlimited for 12 months on or following the date of the last eye exam.
 - Use professional judgment when evaluating prescriptions from another doctor. You can request an additional routine exam at 80% of U&C.
 - Deduct 20% on additional eye exams, including if only a refraction is performed.
 - Doesn't apply to cleaning products or repairs of prescription lenses or frames.
- Patients are eligible for contact lens exam services (F&E) and follow-up services at 85% U&C.
 The benefit:
 - Applies to services for prescription lenses only.
 - Is unlimited for 12 months on or following the date of the last eye exam.
 - Use professional judgment when evaluating prescriptions from another doctor. You can request an additional routine exam at 80% of U&C.
 - Doesn't apply to contact lens materials, solutions, cleaning products, or service agreements.

VSP Exam Plus With Allowances PlanSM

EXAM COVERAGE

VSP Exam Plus With Allowance patients are covered for a comprehensive eye exam.

MATERIALS COVERAGE

Lenses and Frames

Patients are eligible for prescription lens, lens enhancements **and/or** frame (complete pair not required), plus they have a group-specific schedule of allowances. The lens allowance is applied to the complete lens service—including both the base lens and any lens enhancements selected.

VSP only covers frames that are used for prescription lenses that meet VSP's minimum prescription criteria (refractive error is at least +/- 0.50 diopter), unless the patient has plano coverage.

The benefit is available for 12 months on or following the date of the last covered eye exam, however the allowance schedule apples only once. Deduct 20% from the materials first, then apply the allowance.

Contact Lenses

Charge patients with Elective Contact Lens (ECL) or Visually Necessary Contact Lens (NCL) coverage 85% U&C for contact lens exam services (evaluation/fitting services and follow-up services). You may charge your U&C fees for contact lens materials. Elective or visually necessary contact lenses are chosen in place of a complete set of prescription glasses. Your patient must pay any costs over the allowances listed in their client-specific schedule of allowances.

LAB

Lab work is handled privately. You may provide lenses through any lab, including in-office labs.

VALUE-ADDED BENEFITS

The Value-Added benefits below are considered a private transaction between you and your patient. Your patient must pay for any additional items.

- Patients are eligible for complete sets of prescription glasses or plano (non-prescription) sunglasses from a VSP doctor within 12 months of the last eye exam at 80% of U&C. The benefit:
 - Is unlimited for 12 months on or following the date of the last eye exam.
 - Use professional judgment when evaluating prescriptions from another doctor. You can request an additional routine exam at 80% of U&C.
 - Deduct 20% on additional eye exams, including if only a refraction is performed.
 - Doesn't apply to cleaning products or repairs of prescription lenses or frames.
- Patients are eligible for contact lens exam services (F&E) and follow-up services at 85% of U&C. The benefit:
 - Applies to services for prescription lenses only.
 - Is unlimited for 12 months on or following the date of the last eye exam.
 - Use professional judgment when evaluating prescriptions from another doctor.
 - Doesn't apply to contact lens materials, solutions, cleaning products, or service agreements.

SUBMITTING CLAIMS/BILLING & REIMBURSEMENT

VSP Exam Plus With Allowances

- Your patient pays the amount above their allowance. You may charge your U&C fees for contact lens materials. Progressive lenses are reimbursed at the bifocal allowance.
- For patients with combined allowances, bill all services at the same time so your patients get
 their full benefits. Remaining allowances can't be carried forward. The combined allowance
 applies to only one set of services. Your patients may use their benefits for a complete pair of
 prescription glasses or contact lens fitting/materials.

SUBMITTING THE CLAIM ELECTRONICALLY

Glasses:

Bill using our electronic claims submission system.

- Complete the Invoice Services page and select Non-VSP lab (Private Invoice).
- Click on the Calculate HCPCS and Continue button.
- Complete the Diagnosis and Services page by entering your full U&C fees next to the appropriate CPT/HCPCS code.

Contact Lenses:

Bill using our electronic claims submission system.

- Choose the type of contacts dispensed.
- If contact lens evaluation/fitting services were provided, show this in the dropdown.
- Click on the Calculate HCPCS and Continue button.
- Complete the Diagnosis and Services page by entering your full U&C fees next to the appropriate CPT/HCPCS code.
- Please see the Necessary Contact Lens Benefit Criteria section of your VSP Provider Reference Manual for more information regarding benefit criteria and claim submission.

SUBMITTING THE CLAIM ON PAPER

Glasses:

- Enter your full U&C fees next to the right CPT/HCPCS code.
- Complete the CMS-1500 Claim Form by entering your full U&C fees next to the right CPT/HCPCS code for lens and frame.
- Enter all eight digits of the authorization number in Box 23.

Contact Lenses

- Enter your full U&C fees next to the right CPT/HCPCS code.
- Select the type of contacts dispensed.
- Enter all eight digits of the authorization number in Box 23.

VSP LASER VISIONCARESM PROGRAM

- The program includes access to either Photorefractive Keratectomy (PRK) or Laser In-Situ Keratomileusis (LASIK) at a reduced cost, up to a maximum fee to the patient of \$1,500 per eye for PRK, \$1,800 per eye for LASIK, and \$2,300 per eye for Custom LASIK with wavefront technology using microkeratome, Custom PRK, or Bladeless LASIK.
- Members receive a complimentary screening as well as pre-operative and post-operative services through participating VSP doctors.
- If the laser center is offering a temporary price reduction, VSP members will get 5% off the
 advertised price if that's less than the usual discount price.
- Please see the Laser VisionCare page under Programs on VSPOnline at eyefinity.com for information on how to participate or for a list of participating facilities.

LASER VISIONCARESM PROGRAM

VSP considers co-management to be an integral part of refractive surgery and encourages a co-management relationship between our VSP Laser VisionCare Doctor and Laser VisionCare Facilities. We understand there may be instances when a Laser VisionCare surgeon may determine that it would be in the patient's best interest to provide preoperative and postoperative care; therefore, VSP allows co-management flexibility.

VSP's Laser VisionCare Program provides discounted access to facilities and surgeons for most VSP members who wish to pursue laser vision correction services. There are two plans: the standard Laser VisionCare Program (discount only) and the Laser VisionCare Preferred Program.

Laser VisionCare Program (discount **Laser VisionCare Preferred** only) **Program** Members receive a complimentary screening In addition to discounted pricing available through the Laser VisionCare as well as preoperative and postoperative services through participating VSP Primary Program, the patient receives an allowance that may be applied to the EyeCare Providers. cost of surgery. The allowance is The program includes discounted access to provided through one of the following either Photorefractive Keratectomy (PRK) or two options: Laser In-Situ Keratomileusis (LASIK) at a Per eye allowance: This option reduced cost, up to a maximum fee to the enables the member to receive an patient of \$1,500 per eye for PRK, \$1,800 allowance toward the cost of surgery per eye for LASIK, and \$2,300 per eye for Custom LASIK with wavefront technology for each eye, once per eye per using microkeratome, Custom PRK, or lifetime. Bladeless LASIK. Total allowance: This option enables the member to receive an allowance If the laser center is offering a temporary price reduction, VSP members will receive toward the cost of surgery 5% off the advertised price if it is less than regardless if it is on one or both the usual discount price. eyes, once per lifetime.

Note: Information about the Laser VisionCare Program is available to members and consumers at vsp.com.

Eligibility & Authorization

PATIENT COMMUNICATION

The Laser VisionCare Program emphasizes the need for a patient to visit a VSP Laser VisionCare doctor to initiate services. If you are not participating in the Laser VisionCare Program and a VSP patient inquiry about receiving services under the program, refer the patient to vsp.com or Member Services. To participate in the Laser VisionCare Program, refer to the Enrollment /Doctor Participation section.

VSP contracts only with facilities and surgeons who meet our stringent quality standards. **Please** don't refer members to facilities that are not in VSP's network. Members of the LVC Preferred Program often have no benefit for out-of-network services, or a reduced allowance amount available. There is no guaranteed discount on services received from an out-of-network provider.

DETERMINING ELIGIBILITY

Select **View Plans** in the **Check Patient Eligibility** area on **eyefinity.com**. If eligible, you will see one of the two plans listed:

- Laser VisionCare Program—Discounted Services Only (nearly all VSP patients are eligible)
- Laser VisionCare Preferred Program

- LASIK: Allowance amount \$XXX (per eye or both eyes)
- PRK: Allowance amount \$XXX (per eye or both eyes)
- Custom LASIK, Custom PRK with wavefront technology using microkeratome, or Bladeless LASIK: Allowance amount \$XXX (per eye or both eyes)

Note: Services are available once per eye per member's lifetime unless otherwise indicated by member's VSP coverage.

Exam Coverage

COMPLIMENTARY SCREENING

Evaluate the patient's viability for surgery. At a minimum, you are required to determine refractive error and briefly discuss laser vision correction. Laser surgery can't be guaranteed until a complete preoperative exam has been performed.

PREOPERATIVE EXAM

If you and the patient agree to proceed, perform a complete preoperative exam to obtain all clinical data required by the facility.

FACILITY SELECTION

After completing all preoperative testing, assist the patient in selecting a VSP contracted facility and surgeon with whom you are affiliated. The facility confirms eligibility and is provided with a tracking number. This number is used for the Laser VisionCare Preferred Program claim submissions or for the collection of encounter data where the patient does not have an allowance.

SURGERY

The patient is responsible for paying the facility the discounted surgery fee (less the allowance if covered by the Preferred Program). The surgery is performed at the facility by a VSP Laser VisionCare surgeon. Patient out-of-pocket expenses are not to exceed the stated maximums.

POSTOPERATIVE CARE

VSP Laser VisionCare patients should return to you for postoperative care as soon as you and the surgeon, along with the patient, agree it is appropriate.

Inform the patient about the importance of regular exams after their surgery. And don't forget—most VSP Signature Plan® patients can use their frame benefit for plano sunglasses (off the board or office stocked) after their surgery.

Note: For frame-only claim submissions, bill with diagnosis code Z46.0 (Encounter for fitting and adjustment of spectacles and contact lenses) to ensure correct claims processing.

Submitting Claims/Billing & Reimbursement

CLAIM SUBMISSION/ENCOUNTER DATA

The facility is required to submit CMS-1500 form data to VSP electronically.

COMPENSATION

The facility is responsible for paying you and the surgeon.

BILLING

Services provided as part of the Laser VisionCare process can't be billed against the members' routine benefits.

There is no charge to the patient for complimentary screening and no doctor compensation is offered, even if the patient chooses not to proceed with the surgery after the screening.

Compensation for preoperative and postoperative services is disbursed to you by the facility as part of the global fee. Do not submit a claim to VSP for services.

If the patient receives a preoperative exam and chooses not to proceed with the surgery or if you determine that the patient is not a viable candidate then:

- If the patient has Preferred Program coverage, coordinate with the facility to submit a claim to VSP for this exam.
- If the patient does not have Preferred Program coverage, you may bill the patient for the exam at 75% of your U&C fee up to \$100. There should be no charge to the patient if you would not customarily charge a private patient for this exam.

Enrollment/Doctor Participation

To participate in VSP's Laser VisionCare Program, you should:

- Maintain current TPA certification, as applicable for your state.
- Find a participating facility on VSPOnline.
- Contact facility directly to become affiliated. It is the facility's responsibility to offer laser vision correction training at no cost and to inform VSP of all changes in affiliation.

It is your responsibility to learn the facility's reimbursement policies, including compensatory fees for preoperative and postoperative services, prior to the affiliation process. All Laser VisionCare compensation is disbursed directly to you by the facility.

Once you become affiliated with a Laser VisionCare facility, the facility will explain their process for coordinating patient care. Like reimbursement, this process will vary from facility to facility.

UPDATING YOUR VSP PROFILE

After you are affiliated with a Laser VisionCare facility, you should contact providernetworkdevelopment@vsp.com to update your profile on vsp.com.

Low Vision

VSP's Low Vision plan offers members low vision exams and low vision aids, up to a specified maximum, every two service years. Pre-service verification is required. Submit a Low Vision Verification Form.

A low vision evaluation is covered for members who present with moderate, severe, or profound visual impairment. A low vision evaluation includes, but is not limited to, a detailed case history, effectiveness of any low vision aids in use, visual acuity in each eye with best spectacle correction, steadiness of fixation, assessment of aids required for distance vision and near vision, evaluation of any supplemental aids, evaluation of therapeutic filters, development of treatment, counseling of patient, and advice to patient's family (if appropriate).

Note: The diagnosis code describes the level of visual impairment in each eye. The AMA defines the level of visual impairment using best corrected visual acuity (BCVA) and/or visual field limitation. For example, **severe** visual impairment ranges are BCVA from 20/200 to 20/400, or visual field of 20 degrees or less, whichever is worse. **Profound** visual impairment ranges are BCVA 20/500 to 20/1000, or visual field of 10 degrees or less. VSP follows these guidelines for low vision coverage.

Low Vision Evaluation and Aids Benefit Coverage

We'll cover Low Vision Evaluation and Aids if your patient's best corrected visual acuity is 20/70 or worse in at least one eye, or if there is a visual field of 20 degrees or less, or a hemianopsia. The request and claim should contain the correct low vision diagnosis code(s).

Low Vision Diagnosis Codes				
ICD-10	Description	ICD-10	Description	
H53.461	Homonymous bilateral field defects, right side (homonymous altitudinal hemianopia)	H54.2X12	Low vision right eye category 1, low vision left eye category 2	
H53.462	Homonymous bilateral field defects, left side (homonymous altitudinal hemianopia)	H54.2X21	Low vision right eye category 2, low vision left eye category 1	
H53.469	Homonymous bilateral field defects, unspecified side (homonymous altitudinal hemianopia)	H54.2X22	Low vision right eye category 2, low vision left eye category 2	
H53.47	Heteronymous bilateral field defects (hemianopsia)	H54.3	Unqualified visual loss, both eyes	
H54.10	Blindness, one eye, low vision other eye, unspecified eyes	H54.40	Blindness, one eye, unspecified eye	
H54.1131	Blindness right eye category 3, low vision left eye category 1	H54.413A	Blindness right eye category 3, normal vision left eye	
H54.1132	Blindness right eye category 3, low vision left eye category 2	H54.414A	Blindness right eye category 4, normal vision left eye	
H54.1141	Blindness right eye category 4, low vision left eye category 1	H54.415A	Blindness right eye category 5, normal vision left eye	
H54.1142	Blindness right eye category 4, low vision left eye category 2	H54.42A3	Blindness left eye category 3, normal vision right eye	
H54.1151	Blindness right eye category 5, low vision left eye category 1	H54.42A4	Blindness left eye category 4, normal vision right eye	

H54.1152	Blindness right eye category 5, low vision left eye category 2	H54.42A5	Blindness left eye category 5, normal vision right eye
H54.1213	Low vision right eye category 1, blindness left eye category 3	H54.50	Low vision, one eye, unspecified eye
H54.1214	Low vision right eye category 1, blindness left eye category 4	H54.511A	Low vision right eye category 1, normal vision left eye
H54.1215	Low vision right eye category 1, blindness left eye category 5	H54.512A	Low vision right eye category 2, normal vision left eye
H54.1223	Low vision right eye category 2, blindness left eye category 3	H54.52A1	Low vision left eye category 1, normal vision right eye
H54.1224	Low vision right eye category 2, blindness left eye category 4	H54.52A2	Low vision left eye category 2, normal vision right eye
H54.1225	Low vision right eye category 2, blindness left eye category 5	H54.8	Legal blindness, as defined in USA
H54.2X11	Low vision right eye category 1, low vision left eye category 1		

Don't use the Low Vision benefit to provide conventional glasses or additional contact lenses. Lenses covered under the Low Vision plan must be either specialty low vision lenses, or glasses specifically designed for use in conjunction with low vision aids. VSP's minimum prescription requirements apply. Please include a manufacturer's invoice when submitting a Low Vision Verification Form.

NOTE: Patients with a diagnosis of **photophobia** (visual discomfort) are eligible for sun filters. Lenses do not have to meet VSP's minimum prescription requirements.

H53.141 Visual discomfort, right eye; H53.142 Visual discomfort, left eye; H53.143 Visual discomfort, bilateral

Eligibility & Authorization

If your patient meets the benefit criteria above and is eligible for low vision benefits, obtain a case number. To get one, complete a Low Vision Verification Form. A copy of the invoice or catalog page is needed for each low vision aid requested. Fax the form to 916.851.4733. Or mail this form to: VSP, PO Box 997100, Sacramento, CA 95899. You can find this form under the **Forms** section of the **Administration** menu on VSPOnline on eyefinity.com, or in the Tools and Forms section of this manual.

Signature Plan and VSP Choice Service Allowance: \$1,000 maximum benefit every two service years.

The maximum benefit includes coverage for two supplemental exams*. The remaining allowance is for materials.

*VSP covers additional exams if benefit dollars are available.

Exam Coverage

Coverage includes two low vision supplemental exams every two service years. We'll pay up to \$125 for each exam. Don't balance bill for this service. There's no copay.

Materials Coverage

Coverage includes an allowance for low vision aids every two years, including prescription services and optical aids. Your patient must pay any overages.

Non-covered low vision aids include, but are not limited to, the following items:

- Plano lenses (excepting lenses for patients with photophobia, as noted above)
- Fitovers/cocoons/clip-ons
- Electronic books
- Computers with voice-enhanced software
- Watches with large dials
- Lamps

Signature Plan and VSP Choice Plan: We'll pay 75% of the covered amount up to \$1,000 (minus any amount paid for supplemental exams) for each person every two service years. Bill your patient for the remaining 25% of the covered amount, plus any amount over the maximum benefit.

Patients with Sight for Students Gift Certificates: We'll pay 100% of the allowed amount up to \$1,000 for each person every two service years.

Submitting Claims/Billing & Reimbursement

Submit Low Vision claims using our electronic claims submission system. You'll need an authorization number, which can be found on the Benefit Authorization notice. Indicate the case number in Box 23 located on the Diagnosis and Services screen.

For proper payment, bill all covered services with the appropriate CPT or HCPCS codes from this list.

Low Vision Evaluation				
92499	Unlisted ophthalmological service or procedure			
Fitting of Low Vision Aids (not reimbursed separately; payment is bundled with aids)				
92354	Fitting of spectacle mounted low vision aid; single element system			
92355	Fitting of spectacle mounted low vision aid; telescopic or other compound lens system			
Low Vision Aids				
V2600	Hand held low vision aids and other nonspectacle mounted aids			
V2610	Single lens spectacle mounted low vision aids			
V2615	Telescopic and other compound lens system, including distance vision telescopic, near vision telescopes and compound microscopic lens system			

Note: Low vision claims must be submitted on a separate claim from routine vision. CPT and HCPCS codes are not selectable from the drop-down box and must be manually entered.

SAFETY EYECARE PLAN

There are two types of Safety EyeCare plans: the Safety Supplemental Plan and the Safety Stand-Alone Plan. Most clients that provide safety benefits purchase the Safety Supplemental Plan, in addition to our VSP Signature Plan[®].

The Safety Stand-Alone Plan is similar to our Signature Plan, with two exceptions:

- Prescribed materials must meet American National Standards Institute (ANSI) standards for safety eyewear.
- Value-Added benefits don't apply to non-covered materials.

Eligibility & Authorization

SAFETY REQUIREMENTS QUESTIONNAIRE

Safety EyeCare Plan patients should fill out questionnaires about their work environments and related safety requirements before exams. A sample Safety Requirements Questionnaire is located in the **Tools and Forms** section of the **Manuals** on **VSPOnline** on **eyefinity.com**. Keep a copy of the questionnaire or the information it contains in your patient's record.

COORDINATION OF BENEFITS

There's no coordination of benefits under most Safety EyeCare Plans.

Exam Coverage

When your patient has Safety Supplemental coverage, use the patient's Signature Plan coverage for a routine eye exam and the Safety Supplemental Plan for supplemental exams. Give an intermediate or comprehensive eye exam under your patient's Safety Supplemental Plan only if that patient isn't eligible for an eye exam under the Signature Plan.

Materials Coverage

Necessary corrective lenses (i.e. single vision, bifocal, trifocal, or lenticular) in glass or plastic (CR-39) that meet the American National Standards Institute (ANSI) standards are detailed below for safety eyewear.

Certified safety eyewear, lenses and frames must meet the following standards set by ANSI, effective April 13, 2010:

Lenses		Frames		
•	No safety lenses can be less than 2mm thick at the thinnest point. This applies to any lens used in a frame marked Z87-2 and all Impact Rated Protector prescription lenses. General Purpose Protector: Lens must be	•	Prescription spectacles must be tested as a complete device. Frames that meet the Impact Rated Protector requirement must bear the mark Z87-2 (a + will be required once manufacturers can change their markings	
•	engraved with the manufacturer's logo. General Purpose Protector lenses can't be less than 3.0 mm thick.		and existing inventory is depleted) and may be used for both General Purpose Protector and Impact Rated Protector	
•	Impact Rated Protector: Minimum of 2.0 mm thickness. Lens must be marked with the manufacturer's logo and with a plus sign (+), indicating that it meets Impact Rated Protector test requirements.	•	•	applications. Detachable side shields are marked with Z87+. If side shields are permanent they don't need to be marked.
•	If the finished product meets the General Purpose Protector requirements, the lab is no longer required to attach a hangtag			

stating, "This eyewear meets the Basic	
Impact Requirements"	

OTHER LENS ENHANCEMENTS

If your patient selects a lens enhancement that is covered with copay, . charge your patients the amount listed on the VSP Signature Plan Lens Enhancements Chart or your U&C, whichever is lower. Check the Patient Record Report.Examples of lens enhancements for patients:

- Anti-reflective coating
- UV coatings
- Blended lenses
- Progressive lenses

- Tints (Solid or Gradient)
- Oversize lenses
- Polycarbonate lenses
- Frames that exceed the frame allowance

Non-covered Items

The items below aren't a benefit under the Safety EyeCare plan and VSP will deny the claim if submitted for reimbursement:

- Contact lenses
- Everyday eyewear instead of safety materials
- Materials obtained from a non-VSP doctor, unless the group has out-of-network coverage
- Plano (non-prescription) lenses (unless otherwise indicated)
- Rimless mounting

FRAMES

After determining patient eligibility and lens needs, have your patient choose a frame from your safety selection or the ProTec Eyewear® online catalog. ProTec Eyewear offers ANSI Z87-2 certified frames in a variety of styles and colors, including Titanium and wrap-around. If your practice carries ProTec Eyewear, please note that the frames in the kit are for display purposes only. All ProTec Eyewear should be ordered through a participating lab and will be supplied by the labs.

Side shields and a frame case are included with ProTec Eyewear frames at no additional cost. If a client requires permanent side shields, a comment on the Patient Record Report will indicate the requirement.

Under the Safety EyeCare plan, patients can choose a frame with detachable or permanent side shields. If the frame and shields are priced separately, add the cost of the shields to the cost of the frame to determine the total cost. Depending upon the patient's frame allowance, ProTec Eyewear frames may not be fully covered under the VSP Safety EyeCare Plan. Refer to the Patient Record Report for more information on the patient's frame allowance. Overages should be determined using the VSP Signature Plan frame overage policy.

Note: If a patient with or without the VSP Safety Eyecare Plan is interested in a frame from the ProTec Eyewear kit, you'll need the wholesale cost of the frame. To obtain wholesale costs please see the Frame Data® Price Book, available through Jobson, or contact the manufacturer directly for the list price.

Uvex by Honeywell (formerly Titmus) at **800.446.1802** OnGuard (Hilco) at **800.955.6544**

Wilev X. Inc. at 800.776.7842*

*If a patient that does not have the ProTec Safety Plan, is interested in a Wiley X, Inc. frame, you must contact Wiley X directly. Wiley X requires an account to be set up to sell their frames outside of the ProTec Safety Plan.

Lab

All safety orders must be sent to a participating lab:

VSP**One** Columbus **800.251.5150**

2605 Rohr Road, Lockebourne, OH 43137

VSP**One** Sacramento 800.952.5518 151 Blue Ravine Rd., Folsom, CA 95630

Paper claim practices: You must order lab-supplied materials from one of the participating labs listed above.

EMERGENCY

In emergencies, you can use any lab capable of producing ANSI certified safety eyewear (see the National Contract Lab List); choose lab 100 when billing on eClaim.

Use one of the following comments when indicating emergency status:

- Patient's safety glasses are lost, stolen, or broken and he or she doesn't own a back-up pair.
- Patient needs safety glasses to work or drive and is unable to see well enough to do so and doesn't have a back-up pair of safety glasses.
- Patient's safety and well-being will be jeopardized without the immediate delivery of his or her prescription safety eyewear.

Submitting Claims/Billing & Reimbursement

SUPPLEMENTAL SAFETY EYECARE EXAMS

The level of eye exam or the evaluation and management service that you provide depends on the location and the time elapsed since the patient's last routine eye exam:

Time Since WellVision® Routine Exam	Reimbursement Percentage
Same day	No reimbursement
1 day or more	65% of the doctor's comprehensive exam fee when supplemental exam is billed*

When possible, perform your supplemental and comprehensive or intermediate exams in the same visit.

*If you choose to use 920XX codes to bill your WellVision Exams, please remember to bill refraction (92015) separately for accurate reimbursement.

STAND-ALONE SAFETY EYECARE PLAN EXAMS

Exams for Stand-Alone Safety EyeCare Plans are reimbursed at your Signature Plan comprehensive or intermediate exam payable fee.

DISPENSING FEES

Supplemental Safety EyeCare Plans have a lens dispensing fee only. The lens dispensing is reimbursed at a flat rate of \$25.

Stand-alone Safety Eyecare Plans have a lens and frame-dispensing fee that is also reimbursed at a flat rate. Both lens and frame dispensing are reimbursed at \$25 each.

PROTEC SAFETY® PLAN

The ProTec Safety Plan will be offered to new clients seeking a safety plan and also to current VSP Safety Eyecare clients as they renew their contracts. With ProTec Safety, your patients can see you for their safety eyewear needs, which provide continuity of care for your patients.

Eligibility & Authorization

SAFETY REQUIREMENTS QUESTIONNAIRE

ProTec Safety patients should complete a questionnaire about their work environments and related safety requirements before receiving safety services. You can use VSP's Safety Requirements Questionnaire if you'd like or one you've created. Keep a copy of the completed questionnaire in your patients' record.

COORDINATION OF BENEFITS

There's no coordination of benefits under the ProTec Safety plan.

Exam Coverage

ProTec Safety is a materials-only plan, so a safety exam isn't typically covered. In some cases, ProTec Safety patients may have routine VSP coverage that covers their routine exam. Please refer to the Patient Record Report for exam coverage and benefit information because different patients may have different coverage.

To receive safety eyewear, the patient's prescription must be under two years old. You can choose to require a new exam prior to providing materials based on your professional judgment. If you decide that an exam is necessary, deduct 20% from the exam.

Materials Coverage

Necessary corrective lenses (i.e. single vision, bifocal, trifocal, or lenticular) in glass or plastic (CR-39) that meet the American National Standards Institute (ANSI) standards are detailed below for safety eyewear.

ANSI REQUIREMENTS

The lenses and frames provided under this plan are certified as safe for the work environment by meeting the necessary requirements set forth by ANSI effective April 13, 2010.

Lenses		Frames	
•	No safety lenses can be less than 2mm thick at the thinnest point. This applies to	•	Prescription spectacles must be tested as a complete device.
	any lens used in a frame marked Z87-2 and all Impact Rated Protector prescription lenses.	Frames that meet the Impact Rated Protector requirement must bear the mark Z87-2 (a + will be required once	
•	General Purpose Protector: Lens must be engraved with the manufacturer's logo. General Purpose Protector lenses can't be less than 3.0 mm thick.		manufacturers can change their markings and existing inventory is depleted) and may be used for both General Purpose Protector and Impact Rated Protector
•	Impact Rated Protector: Minimum of 2.0 mm thickness. Lens must be marked with the manufacturer's logo and with a plus sign (+), indicating that it meets Impact Rated Protector test requirements.	•	applications. Note: Detachable side shields are marked with Z87+. If side shields are permanent they don't need to be marked.
•	If the finished product meets the General Purpose Protector requirements, the lab is no longer required to attach a hangtag		

	stating, "This eyewear meets the Basic Impact Requirements…"
ullernents	inpact Requirements

LENSES

Covered Lens Enhancements

Covered lens enhancements are available and will vary depending on the patient's benefit. VSP will pay the lab for any covered lens enhancement and there's no charge to the patient. Refer to the Patient Record Report for lens enhancement coverage. In most cases, ProTec Safety patients will be covered for polycarbonate lenses.

Other Enhancements

If your patient selects a lens enhancement that is covered with copay, charge the patient your usual and customary fee (U&C) for the lens enhancement or their lens enhancement copay. (refer to the VSP Signature Plan Lens Enhancement Chart), whichever is lower. Refer to the Patient Record Report for lens enhancement coverage.

Here are several examples of lens enhancements that patients can choose to purchase for safety eyewear:

- Anti-reflective coating
- UV coating
- Blended lenses

- Tints (Solid or Gradient)
- Oversize lenses
- Progressive lenses

Non-covered Items

These options and items aren't covered under the ProTec Safety plan and VSP will deny the claim if submitted for reimbursement:

- Contact lenses
- Everyday eyewear instead of safety materials
- Materials obtained from a non-VSP doctor, unless the group has out-of-network coverage
- Plano or non-prescription lenses, unless otherwise indicated on the Patient Record Report (minimum prescription ±0.50 diopters required for lenses)

FRAMES

Covered Frames

ProTec Safety patients must choose one of the 30 ANSI-approved frames from the ProTec Eyewear kit or online catalog. ProTec Eyewear frames are fully-covered for the patient and will be supplied by a participating lab (see the Lab section for more details). Don't charge patients for any frame overages.

Non-Covered Frames

Non-covered ProTec Eyewear frames can only be dispensed, if one of the following occurs:

- The needed eye size isn't available in any of the covered frames
- None of the frames meets the hazardous work environment of your patient.
- The patient has an allergy to the standard safety frame materials used in the covered frames.

If a non-ProTec Eyewear frame is selected due to one of these circumstances, the frame is not covered in full. The patient will have a retail frame allowance of \$65 (wholesale allowance of \$25). If the member chooses a frame with a cost that exceeds both the wholesale and retail allowances, deduct 20% from the retail overageDetermine the patient's cost (if any) as you do today and collect any overages from patient.

Important! You must submit a ProTec Safety® Verification Form to VSP to document the exception.

You'll need to scroll to box 19 and select "yes" for #23. If you have a pre-certification or prior authorization number, a pop-up number will appear which must be provided to VSP. If you do not have an authorization number, please call VSP Customer Service.

ADDITIONAL MATERIALS

When a complete pair of glasses, including plano sunglasses, is dispensed within 12 months from the date of the last eye exam, charge the patient 80% of U&C for non-covered materials. Refer to the **Value-Added Benefits** in the VSP Signature Plan® section for details.

Lab

All ProTec Safety orders must be sent to a participating lab:

VSP**One** Columbus **800.251.5150** 2065 Rohr Road, Lockbourne, OH 43137

VSP**One** Sacramento **800.952.5518** 151 Blue Ravine Rd., Folsom, CA 95630

When billing electronically, eClaim will only offer these lab choices for ProTec Safety orders. If you don't already have an account with the lab, you may submit the order, but they may contact you for more information.

Paper claim practices: You must order lab-supplied materials from the any of the participating labs listed above.

EMERGENCY SITUATIONS

In emergencies, you can use any lab capable of producing ANSI certified safety eyewear (see the National Contract Lab List): choose lab 100 when billing on **eClaim**.

The following situations are considered emergencies. Include the reason for the emergency when submitting claims to VSP:

Use one of the following comments when indicating emergency status:

- Patient's safety glasses are lost, stolen, or broken and he or she doesn't own a back-up pair.
- Patient needs safety glasses to work or drive, is unable to see well enough to do so, and doesn't have a back-up pair of safety glasses.
- Patient's safety and well-being will be jeopardized without the immediate delivery of his or her prescription safety eyewear.

Note: If a non-ProTec frame is selected due to an emergency situation, the frame is not covered in full. To obtain wholesale costs of ProTec Eyewear safety frames please see the Frame Data[®] Price Book, available through Jobson, or contact the manufacturer directly for the list price.

Uvex by Honeywell (formerly Titmus) at **800.446.1802** OnGuard (Hilco) at **800.955.6544** Wiley X at **800.776.7842**

Refer to the Frame section for complete details and instructions on emergency situations.

Submitting Claims/Billing & Reimbursements

LENSES

You'll receive a flat rate dispensing fee of \$25 for covered lenses. There are no additional reimbursements for dispensing progressive lenses or covered lens enhancements Use CPT code 99022 (for shipping) when submitting for progressive lenses to be reimbursed up to the maximum allowable.

FRAME

Patients must choose a covered ProTec Eyewear frame which will be supplied by a participating lab. You won't receive a dispensing fee or material reimbursement for the frame. When submitting the claim, be sure to look for the Collection with ProTec next to it (i.e. Baseline Collection – ProTec) when entering frame information on EasyFind.

Note: If a patient with or without the VSP Safety Eyecare Plan is interested in a frame from the ProTec Eyewear kit, you'll need the wholesale cost of the frame. To obtain wholesale costs please see the Frame Data® Price Book, available through Jobson, or contact the manufacturer directly for the list price.

Uvex by Honeywell (formerly Titmus) at **800.446.1802** OnGuard (Hilco) at **800.955.6544**

Wiley X, Inc. at 800.776.7842*

*If a patient that does not have the ProTec Safety Plan, is interested in a Wiley X, Inc. frame, you must contact Wiley X directly. Wiley X requires an account to be set up to sell their frames outside of the ProTec Safety Plan.

COMPUTER VISION CARESM PLAN

Computer VisionCare services are usually provided at the same time as your patient's routine eye exam to treat Computer Vision Syndrome (CVS). There are two Computer VisionCare plans: Supplemental Computer VisionCare and Computer VisionCare Only.

Eligibility & Authorization

COORDINATION OF BENEFITS

There's no coordination of benefits for services provided under the Computer VisionCare Plan.

Exam Coverage

Computer VisionCare patients should complete a questionnaire about their work environments and viewing distance from the computer before the exam. A sample Computer VisionCare Questionnaire can be found in the **Patient Education** section in the **Forms Library** area under **Administration** on **VSPOnline** on **eyefinity.com**. Keep a copy of the questionnaire or the information in your patient's record.

Supplemental Computer VisionCare patients are eligible for a supplemental exam to determine computer vision requirements in addition to the tests listed below.

Computer VisionCare Only: Patients receive a comprehensive exam and the tests listed below.

ADDITIONAL TESTS AND RECORDS

In addition to services provided under the VSP Signature Plan®, include the following tests and records with the Computer VisionCare eye exam:

- · Occupational history, including viewing distances, lighting, viewing angles, and symptoms
- Binocular vision assessment (at least two of the following):
 - Near point of convergence test
 - Cover test or heterophoria test at the near working distance of the computer monitor
 - Fusion quality (assessment of fusion ranges when indicated)
- Accommodative Function (at least two of the following):
 - Facility of accommodation
 - Amplitude of accommodation
 - Plus and minus lenses to blur at the computer monitor working distance
- Refraction determination at computer viewing distance
- Dry eye discussion, when indicated (only during initial visit; no coverage for ongoing treatment)
- Other testing as indicated, to support the diagnosis

<u>Treatment requirements</u>

- Determination if computer glasses are indicated
- Occupational prescription, if indicated
- Recommendation regarding the visual environment and work station
- · Dry eye discussion, when indicated
- · Vision therapy, when indicated

Materials Coverage

Patients qualify for Computer VisionCare materials only if they have one of the following diagnoses. Claims require at least one of the following diagnosis codes.

Diagnosis	Code
Presbyopia	H52.4
Hyperopia	H52.01, H52.02, H52.03
Disorder of Accommodation	H52.511, H52.512, H52.513
	H52.521, H52.522, H52.523
	H52.531, H52.532, H52.533
Heterophoria	H50.50, H50.51, H50.52, H50.53, H50.54, H50.55
Astigmatism	H52.201, H52.202, H52.203
	H52.211, H52.212, H52.213
	H52.221, H52.222, H52.223
Disorder of Convergence	H51.0, H51.11, H51.12, H51.21, H51.22, H51.23, H51.8

LENSES

Under both plans, patients are eligible for covered lenses and a wholesale/retail frame allowance. Value-Added benefits don't apply. Materials prescribed are for **computer use only**.

Spectacle lens coverage includes:

- Minimum prescription of ±0.50 diopters required for lenses.
- Single vision, bifocal, and trifocal specifically designed for working at a computer glass/plastic.
- Near Variable Focus lenses (VSP lens enhancement code IA or IL) are covered

Note: Although rare, some clients may choose to cover all progressives. Check the patient record report for coverage details.

- Eye sizes up to and including 60 mm.
- The prescription for Computer VisionCare materials must differ by more than ±0.50 diopters from the patient's everyday eyewear.
- Pink I, II or Rose tints, up to 20% absorption level.

Frame

Most VSP plans provide a blended wholesale/retail allowance toward the purchase of a new frame. Patients may also use a serviceable existing frame. If the member chooses a frame with a cost that exceeds both the wholesale and retail allowances, deduct 20% from the retail overage

Other Lens Enhancements

If your patient selects a lens enhancement that is covered with copay, charge your patient according to the VSP Signature Plan Lens Enhancements Chart or your U&C, whichever is lower. Examples of lens enhancements patients can choose:

Blended lenses	Oversize lenses
Polycarbonate	Non-pink or non-rose tints, up to 20% absorption level
Mid or Hi-Index	Scratch resistant coating
UV coating	Edge treatment
Anti-reflective coating	

Non-covered Materials

The following items aren't benefits under the Computer VisionCare Plan. Clients may make exceptions to this list. Please check the Patient Record Report for coverage. If these items are provided, the lenses and frame will be denied.

•	Everyday eyewear materials instead of Computer VisionCare materials	•	Lenticular lenses
•	Any tint greater than 20% absorption level, even if patients choose to incur the added cost	•	Clip-on lenses
•	Progressives not listed above under "Lenses"	•	X-Ray lenses
•	Photochromic lenses	•	Didymium lenses
•	Plano lenses	•	Mirror/Ski coating
•	Polarized	•	Sunglasses

Labs

- Use VSP contract labs.
- Submit orders through eClaim at eyefinity.com.
- For redos, please check the First-Time Doctor Redos policy in Dispensing and Patient Lens Enhancements section.
- You can use non-contract labs in emergency situations only.
- Doctor in-office lens enhancements are acceptable if they follow Computer VisionCare guidelines for tints. See <u>Doctor In-Office Lens Enhancements</u> for details.

Submitting Claims/Billing & Reimbursement

Claims submitted under the Computer VisionCare Plan must meet the following criteria:

- All materials prescribed are for computer use only.
- Claims include at least one of the diagnoses listed above
- The prescription for Computer VisionCare materials must differ by more than ±0.50 diopters from your patient's everyday eyewear
- A patient can't get Computer VisionCare glasses that are the same as everyday eyewear.

VSP will verify that Computer VisionCare glasses meet all requirements. Paid materials claims that don't meet the above criteria may be reversed. You may not bill your patients for claims that are reversed.

If your patient can't adjust to occupational progressive lens, benefits won't be reinstated. Payment becomes a private transaction between you and your patient.

CLAIM REIMBURSEMENT

Supplemental Computer VisionCare: When your patient has Supplemental Computer VisionCare coverage, use their routine benefit for the eye exam and the Computer VisionCare coverage for supplemental Computer Vision Syndrome testing.

Please refer to the chart below to determine your reimbursement:

Time Since WellVision® Routine Exam	Reimbursement Percentage
Same day	30% of comprehensive exam payable fee*
1 day or more	65% of comprehensive exam payable fee*

When possible, perform your supplemental and comprehensive or intermediate exams in the same visit.

*If you choose to use 920XX codes to bill your WellVision Exams, please remember to bill refraction (92015) separately for accurate reimbursement.

Computer VisionCare Only: We'll reimburse you for exams at your VSP Signature Plan comprehensive or intermediate exam payable fee.

Computer VisionCare-Related Vision Therapy

Computer VisionCare-related vision therapy provides evaluations and orthopic and/or pleoptic sessions for patients with one of the following conditions:

- Convergence insufficiency— H51.11
- Accommodative insufficiency— H52.521, H52.522, H52.523
- Accommodative spasm— H52.531, H52.532, H52.533

Computer VisionCare-related vision therapy provides evaluations and orthopic and/or pleoptic sessions for patients with one of the following conditions:

- Convergence insufficiency—378.83
- Accommodative insufficiency—367.50
- Accommodative spasm—367.53

If your patient meets the benefit criteria above and is eligible for Computer VisionCare-related vision therapy, please refer to the Vision Therapy section of this manual for billing instructions.

Coverage:

- VSP will pay up to a maximum of \$200.
- The \$200 allowance includes any supplemental testing. VSP does not provide coverage for supplemental testing without treatment.
- The patient is responsible for additional therapy above the \$200 allowance.
- No additional copay is required.

VISION THERAPY

Authorization

Evaluations for qualified conditions are to be submitted directly through **eClaim** with the appropriate diagnosis codes indicated.

Sessions for a patient who meets the benefit criteria and is eligible for Vision Therapy are authorized when you obtain a case number. To get one, complete a **Vision Therapy Verification Form**. Fax it to **916.851.4733**, or mail the form to: VSP, PO Box 997100, Sacramento, CA 95899. You can find this form under **Benefit Administration** in the **Forms** section of the **Administration** menu on **VSPOnline** at **eyefinity.com** or in the Tools and Forms section of this manual.

Coverage

EVALUATIONS

We'll pay a maximum of \$85 for one approved sensorimotor exam per service year. You may not balance bill the patient for any amount over the approved amount. The \$85 maximum per year for the exam is not included in the \$750 yearly vision therapy allowance described below.

SESSIONS

The number of vision therapy sessions is dependent upon pre-established benefit criteria, indicated on the Benefit Authorization Notice along with the case number. This information is available after we receive your completed **Vision Therapy Verification Form**.

The maximum allowable amount for vision therapy sessions is \$750 per service year. We'll pay 75% of the allowable amount for vision therapy sessions. Your patient will pay 25%. Additional sessions beyond those covered by us are a private transaction between you and your patient.

NOTE: VSP pays 100% of the allowable amount for vision therapy sessions provided to patients with a Sight for Students gift certificate.

Patients with Sight for Students Gift Certificates: In addition to the sensorimotor exam, we'll pay 100% of the allowed amount for vision therapy sessions up to \$750 for each person per service year.

Submitting Claims/Billing

For Vision Therapy sessions, include the authorization number from the Benefit Authorization notice in Box 23 located on the **Diagnosis and Services** screen on **eClaim**. Also include one of the CPT procedure codes and an appropriate diagnosis code from the tables below:

SENSORIMOTOR EXAM

92060	Sensorimotor examination with multiple measurements of ocular deviation, with interpretation and report.
H50.06	Alternating esotropia with A pattern
H50.07	Alternating esotropia with V pattern
H50.111	Monocular exotropia, right eye
H50.112	Monocular exotropia, left eye
H50.141	Monocular exotropia with other noncomitancies, right eye
H50.142	Monocular exotropia with other noncomitancies, left eye
H50.15	Alternating exotropia
H50.18	Alternating exotropia with other noncomitancies
H50.30	Unspecified intermittent heterotropia

H50.311	Intermittent monocular esotropia, right eye
H50.312	Intermittent monocular esotropia, left eye
H50.32	Intermittent alternating esotropia
H50.331	Intermittent monocular exotropia, right eye
H50.332	Intermittent monocular exotropia, left eye
H50.34	Intermittent alternating exotropia
H50.51	Esophoria
H50.52	Exophoria
H51.11	Convergence insufficiency
H51.12	Convergence excess
H51.8	Other specified disorders of binocular movement
H53.32	Fusion with defective stereopsis
H55.81	Saccadic eye movements
H55.89	Other irregular eye movements

VISION THERAPY SESSIONS

92065	Orthoptic and/or pleoptic training, with continuing medical direction and
	evaluation.

You can find a list of appropriate diagnosis codes for CPT 92065 on the Vision Therapy Verification Form.

Note: Vision therapy claims must be submitted on a separate claim from routine vision. CPT and HCPCS codes are not selectable from the drop-down box and must be manually entered.

INTERIM BENEFITS

Interim Benefits covers services or materials for your patients when they're not eligible for services or materials under the core plan, and there's a significant prescription change. Interim benefits criteria may vary from client to client. Check your patient's interim benefits by calling VSP at **800.615.1883** before providing services or materials. Interim Benefits may be covered for exam, frame, and additional pairs of lenses, including elective contact lenses.

Exam	Lenses	Frames
Exams are approved only if your patient has interim benefits for exams and the change in prescription meets the criteria outlined under "Lenses."	 New lenses are allowed if: your patient has interim benefits; your patient meets the criteria for interim lens coverage; you've received authorization for interim lenses. 	A new frame is allowed only if your patient has interim benefits for frames and interim lenses have been approved. Depending on your patient's coverage, frame benefits may be limited to lost or broken frames, or to prescription changes requiring a frame of a different shape or size. If a frame is approved, the benefit is limited to your patient's core plan wholesale/retail frame allowance.

Inform your patients that they must pay for services and/or materials provided if they:

- Don't qualify for the services or materials requested;
- Don't have interim benefits for the services or materials requested;
- Have interim benefits but don't meet the interim services/materials criteria;
- Have recently received laser vision correction surgery, as they are not entitled to use Interim Benefits.

Contact VSP at **800.615.1883** to obtain an authorization for interim benefits. You may need your patient's previous and new prescription, plus the current visual acuity achieved with each prescription. If approved, you'll get an authorization number.

REPAIR/REPLACE BENEFITS

Repair/Replace Benefits cover materials your patients get when they're not eligible for materials under their core plan. Refer to the Patient Record Report to determine if the patient is eligible for repair or replacement coverage. Patients are eligible if their spectacle lenses or frames are broken or damaged and need repair or replacement.

It also covers materials your patients receive when they're not eligible for materials under the core plan and they can no longer use their glasses.

Patients covered under this additional benefit may be entitled to eyeglass lens and frame repair. Frame repair includes temples only, front only, hinge, and miscellaneous repairs. The Repair Benefit may also include replacement of a complete frame and/or basic lens.

Benefit Instructions

- Patients need to bring the glasses to you before obtaining an authorization.
- You'll determine if glasses can be repaired. If they can't, replacement may be covered.

Exam	Lenses	Frames
Exams aren't covered.	New lenses are allowed if:	Replacement parts are covered if: • frame temples, front, and/or hinges are damaged beyond repair; • the benefit is limited to the patient's core plan wholesale frame allowance. Replacement of the complete frame is covered if:
	Note: Contact lens repair or replacement isn't covered under this plan.	 frame is damaged beyond repair or the cost of repairing the parts exceeds the cost of replacement; the benefit will be limited to the patient's core plan wholesale/retail frame allowance.

Inform your patients that they must pay for services and/or materials provided if they:

- Aren't eligible for the services/materials requested;
- Have Repair/Replace benefits but don't meet the criteria for repair or replacement services/materials.

Authorizations

Contact VSP at 800.615.1883 to obtain an authorization for repair/replace benefits.

RETINAL SCREENING

Retinal Screening Value-Added Feature

Retinal screening is offered to VSP Signature Plan®, VSP Choice Plan® and VSP Advantage Plan® members as a value-added feature to complement their WellVision Exam® benefit. This value-added feature only pertains to routine, retinal or fundus photography or imaging such as Optos, but not a scanning laser procedure such as OCT, HRT, or GDX.

Please use your professional judgment to determine if this service is appropriate for your patient.

Important! Retinal screening does not replace pupil dilation. Dilation is still the best way to see inside the eye and is the standard of care for patients with diabetes.

ELIGIBILITY

For the value-added feature, all VSP Signature Plan, VSP Choice Plan and VSP Advantage Plan patients are eligible.

Retinal screening is an enhancement to a patient's eye exam; therefore, patients are typically eligible every 12 months. However, there are no restrictions to the number of procedures performed each year.

CHARGING THE PATIENT

Charge the patient \$39 or your U&C fee (whichever is lower) for each routine retinal screening.

SUBMITTING CLAIMS

For the value-added feature, you do not need to submit a claim. This charge is considered a private transaction between you and the patient.

Retinal Screening Covered Benefit

Retinal screening is offered to VSP clients for purchase as an optional benefit enhancement to their WellVision Exam covered under their VSP Signature Plan VSP Choice Plan or VSP Advantage Plan benefit. This covered benefit only pertains to routine, retinal, or fundus photography or imaging such as Optos, but not a scanning laser procedure such as OCT, HRT, or GDX.

Important! Retinal screening does not replace pupil dilation. Dilation is still the best way to see inside the eye and is the standard of care for patients with diabetes.

ELIGIBILITY

Please refer to the Patient Record Report for eligibility. Retinal screening is an enhancement to an eye exam; therefore, patients are typically eligible every 12 months.

CHARGING THE PATIENT

Please refer to the Patient Record Report for coverage amount and/or applicable copays.

SUBMITTING CLAIMS

Retinal screening must be billed with a patient's eye health exam and refraction.

Note: If you're seeing the patient for medical reasons and retinal photography is appropriate, it must be billed under the patient's major medical plan or VSP's Primary EyeCare Plan or Diabetic EyeCare Plus Program.

When submitting claims for routine retinal screening, use CPT code 92250 with modifier 52 to identify and separate the routine covered service from the medical service.

Note: No Interpretation and Report is required for pictures or images taken during a routine retinal screening procedure.

REIMBURSEMENT

For all eligible routine retinal screening claims, you'll be reimbursed \$39 or your U&C fees (whichever is lower) less any applicable patient copay.

SUNCARE ENHANCEMENT

Eligible members can use the Suncare enhancement for plano (non-prescription), ready-made sunglasses instead of contact lenses or prescription glasses, exhausting both their lens and frame eligibility.

Eligibility

Eligible members will be indicated with the following comment on the **Patient Record Report**:

Note: Members may receive non-prescription ready-made sunglasses instead of prescription glasses. This will exhaust both lens and frame benefits.

Materials Coverage

FRAMES

Coverage includes any ready-made, doctor-supplied sunglasses. Apply the patient's retail frame allowance to the cost of the complete pair (lens and frame). Deduct 20% from any amount over their retail allowance. Sunglasses can be ordered if not available at the time of the member's visit.

LENSES

To cover the lenses, the patient must select the lenses included in the frame with no additional enhancements or coatings. Members wishing to change the prefabricated plano sunglass lenses by adding lens enhancements (such as polarized, anti-reflective, or mirror coatings) can purchase new lenses and lens enhancements on a private-pay basis, at 80% U&C.

Submitting Claims

When submitting claims for non-prescription sunglasses on eClaim, indicate the order as a "frame only" order.

For frame-only claim submissions, bill with diagnosis code Z46.0 (Encounter for fitting and adjustment of spectacles and contact lenses) to ensure correct claims processing.

Reimbursement

For all eligible Suncare Plan Enhancement claims, you'll be reimbursed both your frame dispensing fee and a frame material fee (up to the patient's wholesale/retail frame allowance).

EYE EXAMS

LEVELS OF SERVICE

All covered services must be rendered in a VSP qualified office location. VSP follows AMA guidelines for exam requirements, as outlined in CPT. Below, you'll find guidelines, tests, and processes for each service level.

Comprehensive Exam

This level of service provides evaluation of the complete visual system with or without cycloplegia or mydriasis. A comprehensive level of service is considered to make up a single service. But you are not required to provide all of those services in one session. Where possible, record all tests with quantitative measurements.

Important! Don't charge your patients for any services included in the exam, as outlined below.

Appropriate evaluation and recording of data in each area outlined below is required. See the Exam Documentation for these requirements.

CASE HISTORY

- Your patient's chief complaint or reason for an exam (note: the chief complaint should also be
 the primary diagnosis on the claim and should determine whether to bill VSP for a routine exam
 or bill for a medical exam)
- Ocular and visual health history (your patient's and patient's family, past and present)
- General health status (e.g., significant illnesses and medical conditions)
- Current medication and medication allergies
- Visual demands for work, school, and recreation

VISUAL SYSTEM HEALTH STATUS EVALUATION

- External exam/Biomicroscopy* (anterior segment photos are a separate procedure and are not acceptable as a replacement for biomicroscopy without separate documentation of anterior segment findings)
- Visual field screening
- Tonometry (see guidelines for pediatric patients)
- Internal/Fundus exam including direct and/or indirect ophthalmoscopy, with or without dilation and, at minimum, a numerical notation of cup-to-disc ratio documented for each eye*

*Note: We consider fundus photos and optomap® retinal exams to be separate procedures. They are not acceptable as a replacement for performing direct or indirect ophthalmoscopy, and they do not replace dilation for patients with diabetes or other conditions requiring dilation based on standard of care.

NEUROLOGICAL INTEGRITY

- Pupillary reflexes
- Ocular motility/Versions (versions must be recorded separately from binocular function testing)

REFRACTIVE STATUS EVALUATION

- Entering visual acuities (at 20 ft) with habitual Rx or unaided acuity, all recorded monocularly. Document monocular *distance* acuities for each eye for monovision contact lens patients.
- Determination of refractive state with best corrected visual acuities (recorded monocularly).
 Testing may be delegated to qualified staff under the supervision of a licensed VSP Network Doctor (as permitted by state regulation and may be done with or without DPA's (diagnostic pharmaceutical agents)
- Accommodative function is based on the doctor's professional judgment and is <u>not</u> an exam requirement for all patients. Any near point accommodation testing should be performed when clinically indicated.

DIAGNOSIS & TREATMENT PLAN

We require diagnosis codes and/or related descriptions, plus documentation of the diagnosis in the exam chart notes. Z01.00 and Z01.01 are not acceptable as the sole diagnosis with a date of service on or after 10/1/15 and when there is another more appropriate refractive or medical diagnosis to use.

A diagnosis taken from an eClaim printout, CMS-1500 Form, VSP Savings Statement, or a superbill will not be acceptable unless signed or initialed by the doctor. Subjective Rx findings will not be accepted as a replacement for the written diagnosis.

Documentation of a treatment plan, by the doctor, is required in your patient's chart notes.

Intermediate Exam

Use this level of service when your patient will not benefit from all services included in a comprehensive exam. Evaluation and data recording in each area outlined below is required to qualify a service as intermediate.

CASE HISTORY

- Your patient's chief complaint or reason for an exam
- Ocular and visual health history (your patient's and family, past and present)
- General health status (e.g., significant illnesses and medical conditions)
- Current medication and medication allergies
- Visual demands for work, school and recreation

VISUAL SYSTEM HEALTH STATUS EVALUATION

- External exam
- Biomicroscopy (anterior segment photos are a separate procedure and are not acceptable as a replacement for biomicroscopy without separate documentation of anterior segment findings)
- Internal/Fundus exam including direct and/or indirect ophthalmoscopy, with or without dilation and, at a minimum, a numerical notation of cup-to-disc ratio documented for each eye*

*Note: Fundus photos and optomap[®] retinal exams are separate procedures. They are not acceptable as a replacement for performing direct or indirect ophthalmoscopy, and they do not replace dilation for patients with diabetes or other conditions requiring dilation based on standard of care.

REFRACTIVE STATUS EVALUATION

Determination of refractive state with best corrected visual acuities (recorded monocularly).
 Testing may be delegated to qualified staff under the supervision of a licensed VSP Network

Doctor (as permitted by state regulation) and may be done with or without DPA's (diagnostic pharmaceutical agents)

DIAGNOSIS & TREATMENT PLAN

We require diagnosis codes and/or related descriptions, plus documentation of the diagnosis in the exam chart notes. Z01.00 and Z01.01 are not acceptable as the sole diagnosis with a date of service on or after 10/1/15 and when there is another more appropriate refractive or medical diagnosis to use.

A diagnosis taken from an eClaim printout, CMS-1500 Form, VSP Savings Statement, or a superbill will not be acceptable unless it is signed or initialed by the doctor. Subjective Rx findings will not be accepted as a replacement for the written diagnosis.

Documentation of a treatment plan, by the doctor, is required in your patient's chart notes.

Patient Referrals

In some cases, you may need to refer your patient to another doctor, as appropriate under the circumstances. If you determine that your VSP patient needs care beyond your own scope of practice, please refer the patient to the appropriate doctor as follows:

- In case of a medical emergency, call the primary care doctor if required by your patient's
 medical plan, or refer your patient to the appropriate doctor. If the primary doctor and/or the
 appropriate doctor is/are not available, please refer your patient to a hospital emergency room.
- Provide your findings in writing and follow all referral protocols set by your patient's health plan.
 Typically, an HMO requires that patient referrals be coordinated by the primary care physician
 (PCP). However, a PPO usually allows patients to receive care from any medical provider
 without a PCP referral.
- Keep a copy of the referral letter in your patient's records

Evaluation and Management Services

We will cover Evaluation and Management exams under the VSP Primary EyeCare PlanSM. Refer to your Physician's Current Procedural Terminology (CPT) codebook for explanation and a description of evaluation and management services.

Patients with Diabetes

The American Diabetes Association, American Optometric Association, and American Academy of Ophthalmology recommend that patients with diabetes receive an annual dilated eye exam. This exam is also a measure of clinical quality designated by the National Committee for Quality Assurance (NCQA).

We require that eye exams for VSP patients with diabetes include dilation. We recognize that at times there are good reasons for not providing a dilated exam. In those cases, documentation of the rationale for not performing dilation is required. Examples include:

- Patient refused
- Dilated exam was performed within the last 12 month
- Patient is under the care of an ophthalmologist
- Patient scheduled dilation for a later date

Additionally, communicating exam findings to a patient's primary care physician (PCP) is critical to ensuring continuity of care for patients with chronic and serious conditions. This communication also establishes you as an important part of the health care continuum and identifies your role in the care of patients with diabetes and other health conditions. To help you with this communication, we provide the optional **Primary Care Physician Communication Form**. You can find it in the **Forms Library** section of the **Administration** area on **VSPOnline**. If you prefer to use your own form, you are welcome to do so.

Please see our algorithm for Diabetes, for further reference.

Note: When billing eye exams for patients with diabetes, remember to include code 3072F to indicate no evidence of retinopathy in the prior year, when applicable. Always bill 3072F with a \$0.00 charge amount.

Note: Retinal photography, such as optomap®, doesn't replace a dilated eye exam as the standard of care for a patient with diabetes.

PEDIATRIC EYE EXAMS

You can perform independent diagnostic and treatment procedures if a child's history indicates a development lag or learning problem. Please refer to the Supplemental Testing section.

Note: You can bill the following services at the comprehensive exam level if all parts of the age-related exam are completed and documented.

The medical record should be complete and legible, and each encounter should include the date of service and legible identity of the provider performing the service and their signature or electronic identifier. The patient's medical record is considered incomplete without the doctor's authentication that the information is a true and accurate representation of the service provided.

Infants and Toddlers (Birth to 2 years and 11 months)

CASE HISTORY AND VISUAL SYSTEM HEALTH

Case History

- Visual and ocular history
- Prenatal, perinatal, and postnatal general health history
- Current medications and medication allergies
- Family eye and medical histories
- Child's developmental history
- Time spent outdoors, on near work and screen viewing
- Names of, contact information for, patient's other health care providers

Visual System Health Status Evaluation

- External exam
- Biomicroscopy (anterior segment photos are separate procedures. They're not acceptable in place of biomicroscopy without separate documentation of anterior segment findings)
- Internal/Fundus exam including direct and/or indirect ophthalmoscopy with or without pupillary dilation and at minimum, a numerical notation of cup-to-disc ratio documented for each eye*
- Pupillary reflexes
- Binocularity ocular alignment (cover test, Hirschberg, Krimsky, Bruckner, Stereopsis, near point of convergence) Any of test is sufficient
- Ocular motility/Versions (must be recorded separately from binocular function testing)
- Tonometry (Tactile) If child is cooperative

*Note: Fundus photos and optomap® retinal exams are separate procedures. They're not acceptable in place of performing direct or indirect ophthalmoscopy.

REFRACTIVE STATUS EVALUATION

Entering and Best Corrected Visual Acuity

Suggested measure of acuity assessment, not limited to the following (recorded monocularly):

- Fixation preference tests
- Bruckner's test
- Preferential looking visual acuity test

Refraction or Autorefraction

Cycloplegic retinoscopy

Preschool Children (3 years to 5 years and 11 months)

CASE HISTORY AND VISUAL SYSTEM HEALTH

Case History

- Identification and description of the chief complaint
- Visual and ocular history
- Prenatal, perinatal, and postnatal general health history and review of systems
- Current medications and medication allergies
- Family eye and medical histories
- Child's developmental history
- Time spent outdoors, on sports activities, on near work and screen viewing
- Names of, and contact information for, the patient's other health care providers

Visual System Health Status Evaluation

- External exam
- Biomicroscopy (anterior segment photos are separate procedures. They're not acceptable in place of biomicroscopy without separate documentation of anterior segment findings)
- Internal/Fundus exam including direct and/or indirect ophthalmoscopy with or without pupillary dilation and at minimum, a numerical notation of cup-to-disc ratio documented for each eye*
- Pupillary reflexes
- Ocular motility/Versions (must be recorded separately from binocular function testing)
- Binocularity ocular alignment at distance and near (cover test, Hirschberg, Krimsky, Stereopsis,near point of convergence, Positive and Negative Fusional Vergence, Accomodative convergence) Any one test is sufficient
- Screening visual fields/confrontations at doctor's discretion
- Color Vision Testing Once in lifetime
- Tonometry if child is cooperative

*Note: Fundus photos and optomap® are separate procedures. They're not acceptable in place of performing direct or indirect ophthalmoscopy.

REFRACTIVE STATUS EVALUATION

Entering and Best Corrected Visual Acuity

Suggested measure of quantitative acuity, not limited to the following (recorded monocularly):

- Broken wheel acuity cards
- Lighthouse cards with matching blocks
- HOTV test
- Tumbling E chart
- Snellen acuity chart

Refraction or Autorefraction

At least one, with corrected visual acuity as stated at left:

- Static retinoscopy
- Cycloplegic retinoscopy

Accommodative

Function is a guideline based on the doctor's professional judgment and not an exam requirement. Any near point accommodation testing is performed when clinically indicated.

School-Age Children (6 years to 18 years and 11 months)

CASE HISTORY AND VISUAL SYSTEM HEALTH

Case History	Visual System Health Status Evaluation	
	External exam	

- Identification and description of the chief complaint
- Visual and ocular history
- Prenatal, perinatal, and postnatal general health history
- Current medications and medication allergies
- Family eye and medical histories
- Child's developmental history
- School performance history
- Time spent outdoors, on sports activities, on near work and screen viewing
- Names of, and contact information for, the patient's other health care providers

- Biomicroscopy (anterior segment photos are separate procedures. They're not acceptable in place of biomicroscopy without separate documentation of anterior segment findings)
- Internal/Fundus exam including direct and/or indirect ophthalmoscopy with or without pupillary dilation and at minimum, a numerical notation of cup-to-disc ratio documented for each eye*
- Pupillary reflexes
- Ocular motility/Versions (must be recorded separately from binocular function testing)
- Binocularity ocular alignment at distance and near (cover test, Hirschberg, Krimsky, Stereopsis,near point of convergence, Positive and Negative Fusional Vergence, Accomodative convergence) Any one test is sufficient
- Screening visual fields/confrontations at doctor's discretion
- Color Vsion Testing Once in lifetime
- Tonometry Guideline: Attempt either applanation or noncontact at the earliest age that a child is cooperative. Tactile estimations acceptable if documentation supports the reason why numerical tonometry wasn't performed.

*Note: Fundus photos and optomap® retinal exams are separate procedures. They're not acceptable in place of performing direct or indirect ophthalmoscopy.

REFRACTIVE STATUS EVALUATION

Entering and Best Corrected Visual Acuity

Suggested measure of acuity assessment, any one test is sufficient. (Must be recorded monocularly):

- Bruckner's test
- Snellen acuity chart
- ETDRS Visual Acuity

Refraction

- Static retinoscopy or Auto refractor results- acceptable in non-verbal patients
- Determination of refractive state with best corrected visual acuities (recorded monocularly). Testing may be delegated to qualified staff under the supervision of a licensed VSP Network Doctor (as permitted by state regulation) and may be done with or without DPA's (diagnostic pharmaceutical agents)
- Cycloplegic retinoscopy

Accommodation

Accommodative Function is a guideline based on the doctor's professional judgment and not an exam requirement. Any near point accommodation testing is performed when clinically indicated.

SUPPLEMENTAL TESTING

Supplemental testing isn't considered routine.

Your patient may need services beyond those included in the routine exam. Please follow the requirements below when providing individually billable diagnostic and treatment services that aren't included in the routine eye exam. Please ensure that the following conditions are met:

- Procedure is associated with a medical eye-related condition and is visually, developmentally, or medically necessary for your patient.
- A CPT code has been established for the procedure.
- Procedure is covered by your patient's plan (see the Primary EyeCare or Diabetic Eyecare Programs sections for a complete list of covered services).

Note: Routine ophthalmoscopy (with or without dilation), routine tonometry, and confrontation or gross visual field screenings are part of our covered general vision services (routine exam). Please don't bill the patient separately for these services.

REQUIREMENTS FOR THE INTERPRETATION AND REPORT OF DIAGNOSTIC PROCEDURES

Some procedures require an Interpretation and Report. This report is a major part of the procedure which is being reimbursed and should be a separately identifiable document. Include the following information in your report write-up:

- Clinical Findings (pertinent findings of the procedure) What did you do? What did you find?
 Was the procedure reliable?
- Comparative Data (change in condition) If prior procedures have been performed and a comparison is possible, has the patient's condition gotten better, worse, or stayed the same?
- Clinical Management Document what affect the test or procedure will have on your clinical management of the patient. For example, will you adjust medications, recommend surgery, or suggest further diagnostic testing?

EXAM DOCUMENTATION

The following exam records must be maintained:

- All exam, diagnostic, and treatment procedures should be filed in your patient's chart.
- Descriptive or quantitative data for all tests. Check marks or slash lines made on your patient's
 chart are not acceptable as evidence of test results, unless you check specific
 conditions/structures. We'll accept checking "lens, disc (with numerical cup-to-disc ratio at a
 minimum for each eye), fovea, and media" if the check indicates the structure has a normal
 appearance and function, but won't accept checking ophthalmoscopy if no results are provided.
- An itemized record of charges made to your patients for copays, eyewear overages, and contact lens overages. Keep these records in some form (paper copy, CD, electronic health records, etc.). Financial records are kept on your patient's record card, a separate ledger card, or a fee slip.
- Per HIPAA Rules, medical records must be retained and accessible for six years (ten years for Medicare managed care program providers) or as required by federal/state law, from the date of its creation or the date when it last was in effect, whichever is greater.

Acceptable VSP Exam Documentation

Actual findings for each patient must be recorded on medical exam records. All records submitted for evaluation must contain true findings. You can't alter, falsify, or add to records in any way.

Doctors using electronic record-keeping systems must record the actual results of tests and procedures done for each patient on the date of service. We won't accept computerized "default" entries. This standard applies to patients of all ages and exams of all levels.

Below, you'll find descriptive recording standards for adult (19 years and older), intermediate and comprehensive eye exams, and pediatric comprehensive exams. For pediatric exams (patients up to 18 years and 11 months), refer to Pediatric Eye Exams.

You can find a sample Patient Exam Form in the Practice Administration section under the Administration area on VSPOnline on eyefinity.com.

Our guidelines for examination procedure and documentation requirements will supersede any specific state minimum requirements for care provided to VSP patients, except to the extent expressly limited by law.

Note: Reimbursement of a comprehensive service relies on the proper recording of all testing included in the comprehensive exam. Document the reason for any exam components that were attempted but could not be performed or the exam will be considered deficient.

The medical record should be complete and legible, and each encounter should include the date of service and legible identity of the provider performing the service and their signature or electronic identifier. The patient's medical record is considered incomplete without the doctor's authentication that the information is a true and accurate representation of the service provided.

Procedure	Recorded Data	
Case History (Hx)	Patient's chief complaint or reason for exam	
	 Ocular and visual health history (your patient and family, past and present) 	
	 General health status (e.g., significant illnesses and medical conditions) 	
	Current medication and medication allergies	

	Occupational and vocational visual demands
Ophthalmoscopy	At minimum, a nerve head assessment, including a numerical cup-to-disc ratio or hand-drawing of cupping is required to satisfy this requirement. If the C/D ratio is the same for each eye, indicate OU. If different for each eye, document OD and OS accordingly. Ophthalmoscopy may be done with or without diagnostic pharmaceutical agents (DPAs)*.
	 In addition, we advise you record the following: Vascular assessment, including A/V size ratio or grading of hypertensive or arteriosclerotic retinopathy changes;
	Descriptive retinal findings, macula assessment and grading of foveal reflex brightness;
	Observations of media. *Note: We consider Fundus photos and Optomap retinal exams separate procedures. They're not acceptable in lieu of performing direct or indirect ophthalmoscopy.
Neurological Integrity (pupil reflexes)	Record descriptions of normal pupillary reflexes, such as "equal, round, reactive to light and accommodation (PERRLA)," WNL, pupils R&R (round and reactive), -APD, Ø APD, direct and consensual, and/or -Marcus-Gunn. Also, clearly record deviations from normal responses with diagnostic impressions. Measurement and documentation of pupil size in one level of illumination alone is not acceptable.
Versions	Record assessments of extraocular muscle motility, such as "full and smooth," FROM (full range of motion), SAFE, 1-4+, unrestricted, etc., describing any deviations from normal. Must be documented separately from binocularity testing results.
External/Adnexa Exam	Record lids, lacrimal apparatus, sclera and conjunctiva as "clear," describing any deviations from normal in the ocular adnexa.
Biomicroscopy (SLE)	When recording slit lamp exam, include a description of anterior segment, corneal clarity, media clarity or anterior chamber angle quantification. Anterior segment photos are separate procedures. They're not acceptable in lieu of biomicroscopy without separate documentation of anterior segment findings.
Screening Visual Fields	Gross visual fields or confrontation testing is acceptable for the comprehensive level of service. Record any depressions found in the gross visual fields or confrontation testing. Record a normal finding as "negative, WNL, FTFC (full to finger count), full in all quadrants, etc." or taken from automated visual field printouts. At minimum, a tangent screen is an acceptable device used to get gross visual fields. For visual field screening, at minimum, evaluate and record at least two meridians of visual field. Vision screeners that only test or measure single
Tonometry	meridian fields won't be accepted. Record a numerical pressure measurement for each eye, type of instrument, date and time performed. Tactile estimations of intraocular pressure are only acceptable if there's a documented reason for not having done a quantitative measurement.
	If tonometry is omitted for any reason on an adult, bill a lesser level of service. For pediatric patients, tonometry is a guideline, not a requirement. Attempt tonometry, either applanation or noncontact, at the earliest age the child is cooperative.
Visual Acuity (VA)	Record monocularly as:

	Entering visual acuity (at 20 ft) with habitual Rx or unaided. Document monocular distance acuities for each eye for monovision contact lens patients.
	Best corrected visual acuity at distance through the subjective refraction.
	If your patient can't respond properly to testing (e.g., non-verbal or
	illiterate) please indicate in your documentation.
Subjective Refraction	Determination of refractive state with best corrected visual acuities (recorded monocularly). Testing may be delegated to qualified staff under the supervision of a licensed VSP Network Doctor (as permitted by state regulation) and may be done with or without DPA's (diagnostic pharmaceutical agents)
	Subjective refraction must be performed without spectacle or contact lenses. The only exceptions to this rule are:
	Spectacle overrefractions are acceptable if your patient can't respond properly to subjective testing (e.g., non-verbal, illiterate patients) and are recorded quantitatively.
	Contact lens overrefractions are acceptable only in cases of corneal irregularity where the manifest refraction is inconclusive (keratoconus, corneal transplants, dystrophies, etc.).
	For the above exceptions, indicate why you couldn't perform the subjective Rx.
Accommodative Function	Accommodative Function is a guideline based on the doctor's professional judgment and not an exam requirement. Any near point accommodation testing (pediatric and adult exams) is performed when clinically indicated.
Diagnosis	Document the diagnosis on the exam chart. The diagnosis must be supported by the documented clinical findings.
	Any charge to your patient for special testing procedures must be supported by a recorded diagnosis. Diagnoses, either written or coded, must have an ICD-9-CM billable code.
	Always code to the highest degree of specificity when indicating diagnosis.
	A diagnosis taken from an eClaim printout, CMS-1500 Form, WellVision Savings Statement, or a superbill isn't acceptable unless it's signed, initialed, or has some unique identifer by the doctor. Subjective Rx findings, a written Rx copy, or optical materials order are not acceptable in lieu of the written diagnosis.
	*Note: Z01.00 and Z01.01 are not acceptable as the sole diagnosis with a date of service on and after 10/1/15 if there is another more appropriate refractive or medical diagnosis to use.
	V72.0 is not acceptable as the sole diagnosis with a date of service on and before 9/30/15 if there is another more appropriate refractive or medical diagnosis to use.
Treatment Plan	The treatment plan should be consistent with the diagnosis and/or reflect the clinical findings. The treatment plan/therapies can include specific treatments or documentation that no therapy was needed.
	Documentation of a treatment plan by the doctor is required in the patient's chart notes. Record the instructions provided to your patient.

Eye Health Management Program Data Requirement

Doctors are required to report Eye Health Management patient conditions through Eyefinity's eClaim, practice management software, or paper claims. Reporting will be monitored as part of the Quality Assurance (QA) process.

VSP Network Doctors will be reimbursed for the additional education and services provided to patients with certain chronic health conditions, and by reporting those conditions to VSP.

Doctors will earn:

- \$5 for reporting diabetes and/or diabetic retinopathy.
- \$2 for reporting hypertension and/or high cholesterol.

Note: Payment will not exceed \$5 and is not cumulative. If a \$5 condition and a \$2 condition are checked, then \$5 is paid. If two \$2 conditions are checked, \$2 is paid. The patient's medical record must include the applicable condition that is submitted on a claim.

Please refer to the following sections for more information on the Eye Health Management Program.

- Eligibility and Authorization: Submitting Claims/Timelines
- Policies: Eye Health Management

MEDICAL-RECORD DOCUMENTATION

Requirements

The medical-record review ensures the doctor meets our documentation requirements.

Per HIPAA Rules, VSP Network Doctors must keep all medical records and have them accessible for six years (ten years for Medicare managed care program providers) or as required by federal/state laws, from the date of its creation or the date when it last was in effect, whichever is greater.

Medical records should be complete and legible; and should include the legible identity of the provider and the date of service.

Our definition of a medical-record is: "The documentation recorded by the doctor regarding the patient's medical history, as well as every encounter between the doctor and the patient, and all information shared with the doctor related to other encounters with other doctors."

For example:

- Patient history questionnaires or "welcome to the office" forms;
- Exam chart notes and follow-up related to the same date of service;
- Visual field, topography, auto-refractor, auto-keratometery or tonometry either electronic or hard copy documentation;
- Referral summaries and letters;
- Optical records and lab order forms, including spectacle order forms/sheets and contact lens order forms/sheets;
- Superbills, eClaim billing printouts, or CMS-1500 Claim Forms; and
- For services provided in Long Term Care Facilities, include PCP orders.

Note: Fundus photos and Optomap retinal exams are not acceptable in lieu of performing a direct or indirect ophthalmoscopy. These are considered separate procedures.

Anterior Segment photos are also considered a separate procedure from biomicroscopy; and are not acceptable in lieu of biomicroscopy without separate documentation of anterior segment findings.

Medical Record Requirements	Description
Comprehensive or Intermediate Exams meet VSP guidelines	Ensure all procedures are documented following our recording guidelines for the level of service provided (explained in the Eye Exams section). Undocumented procedures are considered not performed unless the test was attempted and there is documentation as to why results were not obtained. Examples include: the patient is non-verbal, non-responsive, illiterate, uncooperative, refused testing, etc.).
Exam and claim record is the exact date the patient was seen	The exam date and date of service on the claim must be the same date the patient was seen. Inaccurate dates on a claim can negatively affect your patient's vision care coverage in the future.
Past medical history	Record the patients past medical history including childhood diseases, past surgeries, illnesses, injuries, family medical history and the date of last eye exam or physical, old glasses or contact lens Rx. Note any information that's unobtainable.

Current significant illnesses and medical conditions	Document and date any significant patient illnesses or medical conditions (or the absence of chronic problems) in the medical record or <u>currently</u> updated history form.
Current medications	Clearly document and date <u>current</u> medications. Medications should relate to the patients' specific condition(s).
	Also record "no medications" taken by the patient
Current medication allergies and reactions	Clearly document and date <u>curren</u> t medication allergies or reactions. List patient allergies to medications on the patient's chart.
	Also record "no known medication allergies/reactions".
Subjective/objective information	Subjective information must show the patients presenting reason or complaint for the exam.
	Objective information documents physical findings related to the presenting complaint, including <u>both</u> normal and abnormal findings.
	If the patient presents with "no complaint – routine exam" the level of exam billed must meet all service requirements for that exam level.
Diagnoses and exam findings are consistent	A diagnosis must be documented for each visit and support the documented clinical findings. The diagnosis (written or coded) must be recognized as an ICD-9-CM code.
	*Note: Z01.00 and Z01.01 are not acceptable as the sole diagnosis with a date of service on and after 10/1/15 if there is another more appropriate refractive or medical diagnosis to use.
	V72.0 is not acceptable as the sole diagnosis with a date of service on and before 9/30/15 if there is another more appropriate refractive or medical diagnosis to use.
Diagnoses and treatment plan or therapies are consistent	Documentation should include all treatments, such as glasses, contact lenses, medication therapy or visual training. An order for optical materials, a written Rx copy or a note stating, 'no treatment', can meet this requirement.
	Treatment plans/therapies must be appropriate and consistent with the diagnosis. If a diagnosis isn't noted, the treatment plan should reflect the clinical findings.
Follow-up care/visits	Exam notes must indicate a specific time frame when your patient should return (one month, one year, etc.).
	Computerized recall documentation alone isn't sufficient.
	Electronic records must have recall dates present within the medical record and a Doctor identifier must also be present.
Signed entries	Indicate the doctor's initials, full signature or electronic identification on all chart notes, from the claim date forward.
No potential risk for Patient	Doctor interventions are appropriate for the clinical findings, patient history/complaints, and the diagnoses.
	There should be no indication that a patient was placed at potential risk due to diagnostic or therapeutic procedures given or not given.
Complete diagnostic contact lens procedures	Make sure all procedures for first-time contact lens wearers and refit patients are recorded following our recording guidelines.

Note: For California patients, include the following documentation. Refer to the VSP Members Language Assistance Program for more information.

Patient's preferred written and spoken language.	Include the patient's preferred written and spoken language on the patient history form and/or medical record.
Refusal of interpreter	If patient prefers a language that is not provided in the office and refuses the use of a trained, professional interpreter, document the refusal in the patient medical record or on the refusal form used by your office.
	Note: A trained, professional interpreter does not include friends or family members, unless the person is professionally trained, including knowledge of medical terminology.
Use of interpreter	Document the use of an interpreter in the patient medical record or the use of interpreter form used by your office when a person is providing interpreter services for the patient requiring interpreter services. Document who provided the interpretation (trained professional interpreter, office staff, family member, minor, friend, etc.)
Appointment timing	If an appointment is delayed or extended, note in the relevant record that a longer waiting time would not have a detrimental effect on the health of the patient.

CONTACT LENS CASE MANAGEMENT PROCEDURES

Contact lens services (evaluation/fitting) are in addition to eye exams.

Diagnostic contact lens fittings can be for a first-time contact lens wearer or a refit patient. The diagnostic fitting includes your patient's contact lens history, evaluation/fitting services, assessment, and a treatment plan. We define a contact lens refit for those patients who have worn contact lenses before but must fit into a different parameter (base curve, diameter, etc.) or different lens type (RGP to soft, spherical to toric, extended wear to daily wear, etc.).

If your patient's case is complex and you choose to refer them to another doctor, we'll reimburse you for the eye exam level of service provided. If the referral is to a doctor outside your practice and you've already billed us for a comprehensive level of service, we'll pay that doctor an intermediate exam service fee plus contact lens fees for services and materials. If you provide both services, we'll pay the global fees.

Procedures and Recording Guidelines

We require evaluation and record-keeping as outlined in each area below. Per HIPAA Rules, medical records must be retained and accessible for six years (ten years for Medicare managed care program providers) or as required by federal/state law, from the date of its creation or the date when it last was in effect, whichever is greater.

Note: The medical record should be complete and legible, and each encounter should include the date of service and legible identity of the provider performing the service and their signature or electronic identifier. The patient's medical record is considered incomplete without the doctor's authentication that the information is a true and accurate representation of the service provided.

DIAGNOSTIC CONTACT LENS FITTING

Contact lens history	Additional case history impacting the use and care of contact lenses (e.g., work conditions, desired wearing schedule, previous lenses, and solutions).
Contact lens exam services (fitting and evaluation)	 Keratometry Slit lamp evaluation (SLE):** With diagnostic contact lenses to assess lens fit (record the diagnostic lenses through which all tests are performed) Without contact lenses to assess condition of the cornea, sclera, conjunctiva, lids, or tear film Over-refraction performed with diagnostic contact lenses Monocular visual acuity measurements with and without new contact lenses Patient's subjective and/or doctor's objective response to the diagnostic lenses **Note: Anterior segment photos are a separate procedure. We won't accept them in place of biomicroscopy without separate documentation of anterior segment findings. **Note: Use of diagnostic tools such as ocular wavefront aberrometer,
	autorefractometer, corneal topographer and keratometer does not replace the requirement to record clinical findings in the patient's records.
Assessment	Record your clinical impressions and diagnosis.

Plan	The treatment plan is related to the assessment above and includes the following:
	Ordering information, such as lens material and parameter: base curve, diameter, power, peripheral curves, and thickness, when applicable.
	Prior to dispensing the contact lenses, verify the lens parameters, if possible.
	At the time of dispensing the contact lenses, provide instructions for lens care, handling, and wearing schedule. Your patient must demonstrate at this time the ability to handle, insert, and remove the contact lenses.
	Maintain complete records of financial data relating to contact lens materials, fitting, and management.

ROUTINE PROGRESS EVALUATION OR SUBSEQUENT VISITS

Contact lens history	Case history, including lens care and wearing schedule compliance
Contact lens services (evaluation/fit ting)	 Monocular visual acuities with new contact lenses Over-refraction, if appropriate Slit lamp exam with and without contact lenses** Keratometry when indicated Lens movement and centration **Note: Anterior segment photos are a separate procedure. We won't accept them in place of biomicroscopy without separate documentation of anterior segment findings.
Assessment	Record your clinical impressions and diagnosis.
Plan	 Recommendations and advice, including the recording of any lens changes or modifications to the lens, wearing schedule, or care Record of any financial transactions

ORDERING AND DISPENSING CONTACT LENSES

Manufacturer contact lens order	Contact lens order details to/from the manufacture to include type of contact lens ordered, unit amounts, patient for which the contacts are for and the order date.
Contact lens	Date contact lens were ordered or indication of stock lenses
	Brand and type of contacts ordered
	Unit amounts of contacts ordered
	Date, brand, type and number units dispensed
Financial	Patient name
records	Date of service
	CL brand
	• Type
	Quantity dispensed
	U&C cost per box
	Amount billed to insurance
	Amount paid by the patient
	Method of payment

When billing VSP for contact lenses, you must keep a list of your contact lens material U&C fees and costs for services/materials (e.g. Fitting/Evaluation(s)) for reference. This must be shown to any VSP Representative upon request.

CLINICAL PRACTICE GUIDELINES (ALGORITHMS)

Note: You must follow these clinical guidelines or document your clinical justification for not following the guidelines in the patient's medical record.

Purpose and Development

The following clinical practice guidelines, known as algorithms, detail recommended procedures for administering exams and treatments. Every patient is different. So these algorithms are offered only as recommendations—they shouldn't replace the doctor's professional clinical judgment.

The algorithms were first developed by a nationwide group of optometrists and ophthalmologists using requirements from NCQA. We then augmented them following guidelines from the American Optometric Association.

Medical Record Documentation

We'll reference the algorithms when we evaluate practice patterns for our continuous quality-improvement initiative. If you choose to deviate from recommended procedures, your decision should be supported by detailed medical-record documentation.

- Acute Angle Closure Glaucoma
- Age-Related Macular Degeneration (ARMD)
- Diabetes
- Glaucoma
- Ocular Surface Disorder
- Posterior Capsular Opacification (PCO)
- Recurrent Corneal Erosion

Acronyms

ALT	Argon laser trabeculoplasty
ARMD	Age related macular degeneration
BCVA	Best corrected visual acuity
BP	Blood pressure
BRVO	Branch retinal vein occlusion
CME	Cystoid macular edema
CMV	Cytomegalovirus
CNVM	Choroidal neovascular membrane
CRVO	Central retinal vein occlusion
CSME	Clinically significant macular edema
DD	Disc diameter
DFE	Dilated fundus exam
DME	Diabetic macular edema
Dx	Diagnosis

Nd: YAG	Neodymium yttrium-aluminum-garnet laser
NP	Non profusion
NSAID	Nonsteroidal anti-inflammatory drugs
PCP	Primary care physician
PDR	Proliferative diabetic retinopathy
PHVA	Previous history visual acuity
ро	Postoperative
POTF	Production of tear film
prn	Pro re nata – As needed
PRP	Panretinal photocoagulation
q (<i>e.g.,</i> q4h)	Every (e.g., every four hours)
qid	Quater in die – four times a day
R/O	Rule out
RD	Retinal detachment

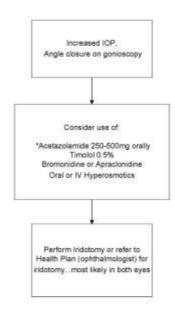
Evaluation and management
Elective contact lens
Fluorescein angiography
Full thickness macular hole
Hemoglobin
Glycohemoglobin
Hora somni – at bedtime
History
Intraocular lens
Intraocular pressure

Rx	Prescription
SLE	Slit lamp exam
TA	Tension by applanation
TBUT	Tear breakup time
Tx	Treatment
UCVA	Uncorrected visual acuity
UV	Ultraviolet
VA	Visual acuity
VF	Visual field
YAG	Yttrium-aluminum-garnet laser

EYE EXAMS

ACUTE ANGLE CLOSURE GLAUCOMA

ACUTE ANGLE CLOSURE GLAUCOMA



*Depending on state guidelines



VSP Product and Network Development 10/2015 Copyright, Vision Service Plan, 2015 All Rights Reserved This Algorithm is intended for use as a clinical guideline, to provide guidance for the pattern of practice, not for the care of any particular patient. It is subject to local standards of care and scope of licensure.

DRY ARMD
EXUDATIVE (WET) ARMD

AGE RELATED MACULAR DEGENERATION (ARMD)





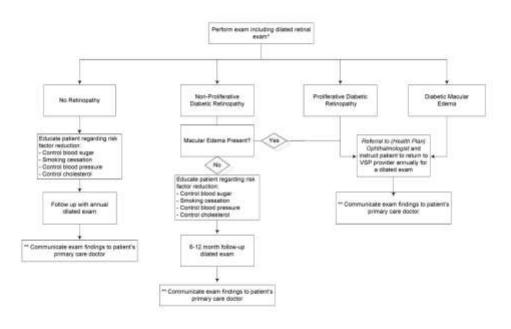
VSP Product and Network Development 10/2015 Copyright, Vision Service Plan, 2015 All Rights Reserved

This Algorithm is intended for use as a clinical guideline, to provide guideline for the pattern of practice, not for the care of any particular patient. It is subject to local standards of care and scope of licensure.

Patients should return to the Primary EyeCare Provider for post-operative care as soon as the surgeon and Primary EyeCare Provider, along with the patient, agree it is appropriate.

EYE EXAMS

DIABETES



*Diased fundus easy is the recognised mentions of case of stateds patients. Retired protography were not take the place of diated easy of these patients. If diation not performed, sociument direct rationals in patient medical record.

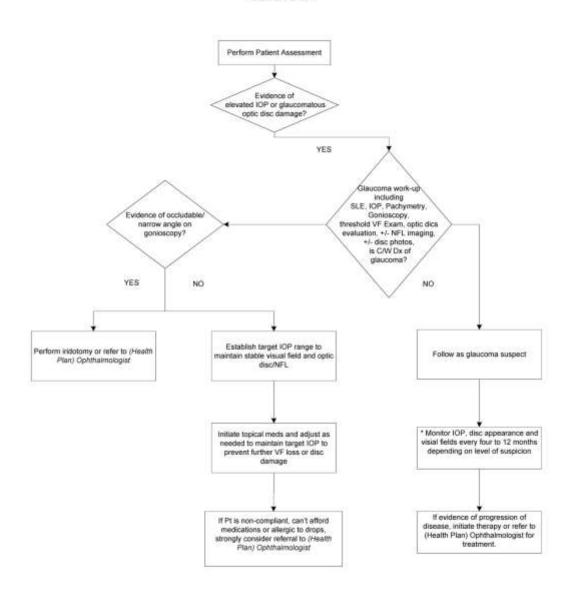
19CP communication not required it Privader tase of Optimizatiologist PICP is an institution. Letter sent within Lest. Teache Mortin. Pt did not provide PICP. It declinat. Plant of many lest invalvable PICP unlant equalities count are solubled by it medical recent.

No

VSP VSP Product and Network Development 100015 Copyright. Valor Device Plan, 2015 AR Right Reserved

EYE EXAMS GLAUCOMA

GLAUCOMA

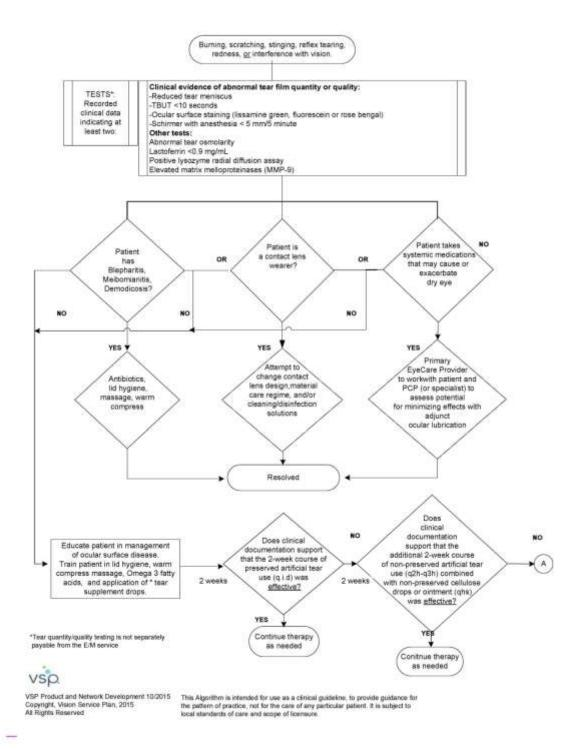




VSP Product and Network Strategy 10/2015 Copyright, Vision Service Plan, 2015 All Rights Reserved YES

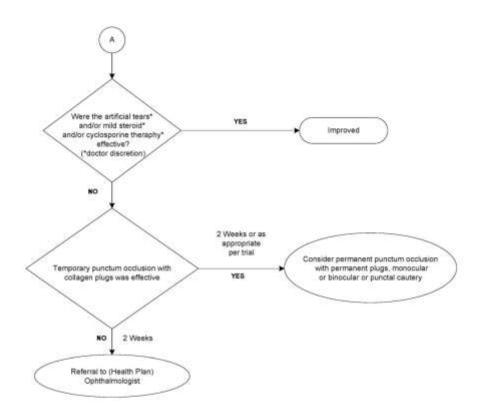
This Algorithm is intended for use as clinical guideline to provide guidance for the pattern of practice, not for the care of any perfocular patient. It is subject to local standards of care and scope of licensure.

EYE EXAMS OCULAR SURFACE DISORDER



EYE EXAMS OCULAR SURFACE DISORDER

OCULAR SURFACE DISORDER, Continued

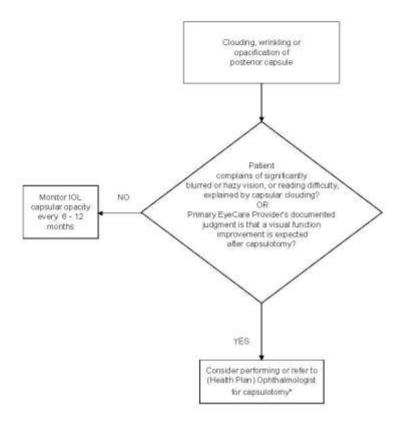


*Tear quantity/quality testing is not separately payable from the E/M service



03 VSP Provider Services .08/2015 Copyright, Vision Service Plan, 2015 All Rights Reserved

POSTERIOR CAPSULAR OPACIFICATION (PCO)






VSP Product and Network Development 10/2016
Copyright, Vision Service Plan, 2016
All Rights Reserved

This Alignithm is intended for use as a clinical guideline, to provide guidance for the pattern of gractice, not for the care of any patient. It is subject to local standards of care and scope of licensure.

*Patients should return to the Primary EyeCare Provider for post-operative care as soon as the Surgeon and Primary Eye Care Provider, storig with the patient, agree it is appropriate.

EYE EXAMS RECURRENT CORNEAL EROSION

RECURRENT CORNEAL EROSION





VSP Product and Network Development 10/2015 Copyright, Vision Service Plan, 2015 All Rights Reserved This Algorithm is intended for use as a clinical guideline, to provide guidance for the pattern of practice, not for the care of any particular patient. It is subject to local standards of care and scope of licensure.

DISPENSING & PATIENT LENS ENHANCEMENTS

Using Our Contract Lab System

We contract with optical labs throughout the United States to manufacture prescription orders submitted by VSP network doctors. Claim payment for orders with materials will only be processed after the contract lab completes a prescription and submits the claim to VSP for payment.

Important! The VSP Signature Plan® doesn't cover lenses made in your office unless they're processed under the VSP In-Office Finishing Program. Covered lenses dispensed to VSP patients must be fabricated entirely by a participating VSP contract lab (unless you're providing an in-office lens enhancement or the lens qualifies for the VSP In-Office Finishing Program).

For additional materials (such as a second pair of eyeglass lenses and frames), you can use any lab you choose, including in-office labs. See **VSP Signature Plan** in the **Plans & Coverages** section for details.

Submitting Prescriptions

- Submit orders to contract labs through eClaim or on paper using the CMS-1500 form and Materials Invoice. Include all prescription information. You can choose any lab on the National Contract Lab List.
- Charge your patients for lens enhancements unless their plans say otherwise. For these lens
 enhancements, chargebacks are deducted from your reimbursement to pay the lab (see VSP
 Signature Lens Enhancements Chart for more information).
- 3. The lab will ship the completed order to you and forward your claim to VSP for payment.

USING NON-CONTRACT LABS

You can only use non-contract labs in emergencies. VSP monitors the use of non-contract labs and they may only be used in the situations below.

Examples of emergencies include:

- Loss, theft, or breakage of prescription eyewear when your patient doesn't own an alternate pair and can't wear contact lenses
- Situations where your patient can't function at work or school and doesn't have another pair of glasses or contact lenses
- Patients whose safety and well-being will be jeopardized without the immediate delivery of their prescription eyewear

Emergency situations don't include:

- Instances where faster turn-around time is requested to accommodate trips, vacations, or other discretionary events
- Providing faster service when your patient has another functional pair of glasses or contacts

Important! You must document the emergency that requires the use of Non-Contract Labs. Inappropriate use of Non-Contract Labs will result in the denial of services and materials.

To submit a claim when a non-VSP lab is used, select Non-IDC Lab Invoice (Lab 0100) from the pull-down menu in the Lab Selection box on eClaim or write "Non-IDC Lab Invoice (Lab 0100)" in the

Special Instructions area of the Materials Invoice. When submitting an emergency claim, please specify the emergency reason. Selecting an emergency reason is for documentation purposes; not selecting a reason does not remove the emergency requirement.

All Lab invoices must be kept for a minimum of seven (7) years. Failure to keep Lab invoices may result in the denial of services and materials.

Lab invoices from an outside private lab must include the following:

- Patient name
- Date ordered/date completed
- Rx
- Lens enhancements
- Style and frame type, including make and model

You'll be responsible for the entire cost of the lab bill and should pay the lab on a private-transaction basis. Don't charge the patient for covered lens enhancements, you won't receive a service fee for covered lens enhancements. For all other lens enhancements, charge the patient according to their plan. You won't receive a chargeback for these lens enhancements. VSP will pay you an established fee of \$10.50 for single vision, \$23.50 for bifocal/progressive and \$33.50 for trifocal, in addition to your regular dispensing fees. Use your bifocal lens-dispensing fee for progressives. Charge your patient according to the VSP Signature Lens Enhancements Chart or your adjusted U&C fee (whichever is lower). Don't balance-bill the patient.

All emergency orders are subject to review. When a claim is found to be incorrect, payments for material services will be reversed.

Important! Always verify orders upon receipt by checking all lab lens enhancement codes.

Limitations

You can order the following on a private-transaction basis:

- Proprietary Lens and Frame (see Proprietary Lens and Frame in this section)
- Plano lenses (if not covered by your patient's plan)
- Additional pairs of glasses using the value added benefit (80% or 70% of U&C unless covered by your patient's plan—refer to Section 2—Plans and Coverages for more information about additional pairs of glasses)

VSP In-Office Finishing Program

Certain single vision stock lenses may be finished in your office through the VSP In-Office Finishing Program. Refer to the In-Office Finishing Program section of the manual for complete details.

A Lab order form and/or invoice are required for in-office jobs as well. These invoices must include the following:

- Patient name
- Date ordered/date completed
- Rx
- Lens enhancements
- Style and frame type, including make and model

Records must also include the date when the glasses were dispensed to the patient.

USING OUR CONTRACT LAB SYSTEM (AL, AR, FL, GA, KS, ME, MO, NJ, OH, OR, PA, TX, VA, VT AND WV ONLY)

We contract with optical labs throughout the United States to manufacture prescription orders submitted by VSP network doctors. Claim payment for orders with materials will only be processed after the contract lab completes a prescription and submits the claim to VSP for payment.

Important! The VSP Signature Plan® doesn't cover lenses made in your office unless they're processed under the VSP In-Office Finishing Program. Covered lenses dispensed to VSP patients must be fabricated entirely by a participating VSP contract lab (unless you're providing an in-office lens enhancement or the lens qualifies for the VSP In-Office Finishing Program).

For additional materials (such as a second pair of eyeglass lenses and frames), you can use any lab you choose, including in-office labs. See **VSP Signature Plan** in the **Plans & Coverages** section for details.

Submitting Prescriptions

- 4. Submit orders to contract labs through eClaim or on paper using the CMS-1500 form and Materials Invoice. Include all prescription information. You can choose any lab on the National Contract Lab List.
- 5. Charge your patients for lens enhancements unless their plans say otherwise. For these lens enhancements, chargebacks are deducted from your reimbursement to pay the lab (see VSP Signature Lens Enhancements Chart for more information).
- 6. The lab will ship the completed order to you and forward your claim to VSP for payment.

USING NON-CONTRACT LABS

You can only use non-contract labs in emergencies. VSP monitors the use of non-contract labs and they may only be used in the situations below.

Examples of emergencies include:

- Loss, theft, or breakage of prescription eyewear when your patient doesn't own an alternate pair and can't wear contact lenses
- Situations where your patient can't function at work or school and doesn't have another pair of glasses or contact lenses
- Patients whose safety and well-being will be jeopardized without the immediate delivery of their prescription eyewear

Emergency situations don't include:

- Instances where faster turn-around time is requested to accommodate trips, vacations, or other discretionary events
- Providing faster service when your patient has another functional pair of glasses or contacts

Important! You must document the emergency that requires the use of Non-Contract Labs. Inappropriate use of Non-Contract Labs will result in the denial of services and materials.

To submit a claim when a non-VSP lab is used, select Non-IDC Lab Invoice (Lab 0100) from the pull-down menu in the Lab Selection box on eClaim or write "Non-IDC Lab Invoice (Lab 0100)" in the Special Instructions area of the Materials Invoice. When submitting an emergency claim, please specify the emergency reason. Selecting an emergency reason is for documentation purposes; not selecting a reason does not remove the emergency requirement.

11/19

All Lab invoices must be kept for a minimum of seven (7) years. Failure to keep Lab invoices may result in the denial of services and materials.

Lab invoices from an outside private lab must include the following:

- Patient name
- Date ordered/date completed
- Rx
- Lens enhancements
- Style and frame type, including make and model

You'll be responsible for the entire cost of the lab bill and should pay the lab on a private-transaction basis. Don't charge the patient for covered lens enhancements, you won't receive a service fee for covered lens enhancements. For all other lens enhancements, charge the patient according to their plan. You won't receive a chargeback for these lens enhancements. VSP will pay you an established fee of \$10.50 for single vision, \$23.50 for bifocal/progressive and \$33.50 for trifocal, in addition to your regular dispensing fees. Use your bifocal lens-dispensing fee for progressives. Charge your patient according to the VSP Signature Lens Enhancements Chart or your adjusted U&C fee (whichever is lower). Don't balance-bill the patient.

All emergency orders are subject to review. When a claim is found to be incorrect, payments for material services will be reversed.

Important! Always verify orders upon receipt by checking all lab lens enhancement codes.

Limitations

You can order the following on a private-transaction basis:

- Special lenses (see Special Lenses in this section)
- Plano lenses (if not covered by your patient's plan)
- Additional pairs of glasses using the value added benefit (80% or 70% of U&C unless covered by your patient's plan—refer to Section 2—Plans and Coverages for more information about additional pairs of glasses)

VSP In-Office Finishing Program

Certain single vision stock lenses may be finished in your office through the VSP In-Office Finishing Program. Refer to the In-Office Finishing Program section of the manual for complete details.

A Lab order form and/or invoice are required for in-office jobs as well. These invoices must include the following:

- Patient name
- Date ordered/date completed
- Rx
- Lens enhancements
- Style and frame type, including make and model

Records must also include the date when the glasses were dispensed to the patient.

VSP Contract Lab Network Opt-Out

VSP is providing VSP doctors the option to opt-out of the VSP Contract Lab Network in certain approved states. For more information regarding the VSP Contract Lab Network Opt-Out Policy and Process click here.

VSP® In-Office Finishing Program

Program Guidelines

Refer to the VSP In-Office Finishing flier for program benefits and guidelines.

In-office finishing is available for **single vision**, **stock lenses** purchased from the **Plexus Optix[™]** Single Vision Stock Lens Catalog on **eBuy** for your VSP Signature Plan[®], VSP Choice Plan[®], VSP Advantage PlanSM, CVC and Additional Pair patients.

The program excludes the following:

- Orders from other practices—you can only finish lenses from patients seen at your practice;
 you may not finish work for other VSP Network providers.
- Lenses not purchased from Plexus Optix, Inc. through eBuy at eyefinity.com.
- Lenses surfaced or altered by any lab (uncuts).
- Charity care claims (Sight for Students®, American Red Cross, and VSP Mobile Eyes®)—these orders must be submitted to a VSPOne™ Optical Technology Center.
- Lab-supplied frames—only frames supplied by the doctor or the patient are eligible for the program.
- AR coating applied at a lab—only pre-coated stock lenses are eligible for the program.
- · Custom coatings.
- Lab applied coatings (Mirror and Ski Coats).
- Lab applied scratch coatings (VSP lens enhancement code QS: Scratch Resistant Coating B other Approved Coatings).
- Products not specified in the Plexus Optix Single Vision Stock Lens Catalog.
- Any Rx that doesn't meet the VSP minimum prescription requirements.

Lens Purchasing and Ordering

You must purchase single vision stock lenses through **eBuy** at **eyefinity.com** or call Plexus at **844-753-9870** for VSP In-Office Finishing claims.

*Exceptions apply in the following states: Alabama, Georgia, Illinois, South Dakota, Tennessee, and Texas.

Claim Submission

ONLINE

Claims must be submitted electronically through **eClaim** at **eyefinity.com** or through a practice management system that's integrated with Eyefinity.

- 1. Select In-Office Stock Lenses in the Lens Finishing section of the Lab Invoice screen.
- 2. Select Single Vision.
- 3. Select the appropriate Material.
- 4. Choose the appropriate lens from the menu.

- 5. Select VSP IOF Program from the Select Lab dropdown.
- 6. Choose either Doctor Supplied or Patient Supplied from the Frame Supplier menu.
- 7. Complete all other required fields and submit the claim.

PAPER

Claims for the VSP In-Office Finishing Program must be submitted electronically; paper claim submissions aren't eligible.

Documentation Standards

Your patient records should accurately document VSP In-Office Finishing Program claims as billed. Patient records must clearly indicate the materials supplied and how and when the order was completed, including the frame manufacturer and model, lens purchase details, prescription, lens materials, lens enhancements, date of lens finishing, date received by patient, and any other relevant data. The VSP Doctor Service Report is not considered adequate documentation.

You must charge patients for all copays and non-covered lens enhancements.

In-Office Finishing Doctor Redos

The following redo policies and procedures apply to VSP In-Office Finishing Program single-vision stock lens orders. You're responsible for the cost of all redos. Your patient should not be charged for redos resulting from a prescription change or errors made by office staff or in office labs.

VSP In-Office Finishing Program Doctor Redo Requirements and Limitations

Requirements – A patient is entitled to a redo when one of the following requirement(s) is met:	Limitations – You may deny or charge for a redo that falls within the following limitations:
Power changes (not including changes resulting in plano lenses)	Change made by the patient in the frame size, shape, or style
Axis changes	Addition or change made by the patient in
Errors in transcription (not including	tint or coating
transcription errors involving tints, photochromics, coatings, or frames)	Materials lost, broken, or damaged by the patient
Change in materials (e.g., glass to plastic, plastic to polycarbonate, plastic to high index plastic, or glass, etc.)	
Changes in base curves	

1.

REDOS ON LENS ENHANCEMENTS

Important! Lenses covered by a manufacturer's warranty (e.g., defects and scratch warranties) are not considered a redo. Please refer to the Terms and Conditions in the Plexus Optix Single Vision Stock Lens Catalog.

On qualified first-time doctor redo prescriptions, lens enhancements ordered on the original prescription will be covered on the first-time doctor redo.

Important! Ordering additional covered lens enhancements not supplied on the original prescription is not a valid reason for a redo, but if there's another reason to remake an order, you may include additional lens enhancements on the new lenses.

Adding a lens enhancement that was not on the original prescription should be administered as follows:

Covered Lens Enhancements	All Other Lens Enhancements
Don't charge the patient.* Submit a copy of the invoice with a First Time Redo Verification form for reimbursement of the added covered enhancement. *There's no charge to you or your patient for adding a covered lens enhancement unless the covered lens enhancement can't be added to the original order (e.g., two options that can't be combined like photochromic and solid tint). Enhancements or materials that can't be added to the original order are a private transaction between you and your patient.	Charge the patient either the patient copay or 80% of your U&C according to their plan type.
Note: Ordering additional covered lens enhancements as the only reason for a redo doesn't meet VSP's requirements. Refer to the First-Time Doctor Redo Requirements and Limitations section to ensure there's a valid reason for the first-time redo.	

REDOS SENT TO CONTRACT LABS

If lenses must be remade into a style or with lens enhancements not available through the VSP In-Office Finishing Program, call VSP at 800.615.1883 to request a redo and receive instructions.

Reimbursement

Refer to the VSP In-Office Finishing Stock Lens Catalog for a complete list of materials, lens enhancements, and services and their reimbursement amounts. A few important items to note:

- The In-Office Finishing reimbursement per order will be the cumulative total of all associated lens enhancement fees (In-Office Finishing Fees). If there are no associated lens enhancements or the cumulative total of the fees is less than \$10, the reimbursement for that order will be \$10.
- Reimbursements cover your cost for the lenses. You won't be reimbursed for taxes on In-Office Finishing payments for services or materials.
- You'll receive your In-Office Finishing fee in addition to your base lens dispensing fee and any
 applicable doctor service fees for lens enhancements provided by your office.

Important! Lens Enhancements not listed in the VSP In-Office Finishing Stock Lens Catalog are not included in the program and can't be finished in your office. Payment for these services will be denied.

Explanation of Payment

Your reimbursements under the VSP In-Office Finishing Program will be included in your VSP Explanation of Payment (EOP). The claims detail will appear as it does today, with a new IOF message code, IF. The In-Office Finishing section outlines your VSP In-Office Finishing Program reimbursements associated with claims submitted under the program. Payments will be included in your VSP check or EFT total.

NATIONAL CONTRACT LAB LIST

VSP doctors can use any of the contract labs listed below for the VSP Signature Plan®, VSP Choice Plan®, VSP Advantage PlanSM, or VSP Essentials Plan. Some restrictions apply based on plan type or state. For plans with unique lab requirements, eClaim will provide you with the appropriate lab choices for the order you are submitting.

Initials to the left of the lab numbers indicate the lab is approved for other VSP plans.

A: Allied—these labs are UNITY Allied labs. For certain plans, like Federal Employees Dental and Vision Insurance Program (FEDVIP), these labs may be available for your use depending on the type of product selected.

N: National Medicaid—for use by all doctors; labs will charge the fixed Medicaid lab fees.

Alal	bama							
Α		528	Hoya – Mobile	23050 McAuliffe Drive	Robertsdale	36567	800.585.2352	
	N	280	Optical Prescription Lab	120 Applegate Circle	Pelham	35124	205.620.9019	800.829.3937
Ariz	ona				•	•	•	•
Α		882	Bristow Optical Co.	3840 E. 5 th Street	Tucson	85716	520.327.5885	800.303.5885
A	N	744	Hoya – Phoenix	1635 West University Drive Suite123-124	Tempe	85281	844.281.9290	844.281.9290
Α		814	Global Source Rx, Inc.	7440 E. Karen Drive	Scottsdale	85260	480.748.4545	800.833.4779
Α		885	Meridian Optical Laboratory	3711 E. Atlanta Avenue	Phoenix	85040	602.257.8555	800.352.5465
Ark	ansas	•		•		•		
	N	237	Central Optical, Inc.	6518 Fox Run East End	Mabelvale	72103	501.888.3886	800.888.3886
Α	N	214	Plunkett Optical	1705 North A Street	Ft. Smith	72901	479.783.2001	800.272.4730
Cali	fornia				•	•	•	•
Α	N	901	Bartley Optical	1300 Optical Drive	Azusa	91702	626.969.6181	800.347.4733
Α		967	Capitol Optical Co.**	11899 Edgewood L-5	Auburn	95603	909.285.9585	530.823.3937
Α		915	Carl Zeiss Vision California	4661 Arrow Highway	Montclair	91763	800.403.8997	
A	N	923	Collard-Rose (Brothers) Optical	870 North Eckhoff Street	Orange	92868	562.698.2286	800.242.2020
Α	N	940	CSC-Ocular Lab	180 Westgate Drive	Watsonville	95076	831.426.7423	800.288.2721
Α	N	929	Elite Optical Company	9901 Horn Road, Suite G	Sacramento	95827	916.368.6650	800.556.5502
Α	N	973	Elite Optical Company	801 N. Burke	Visalia	93292	559.625.5816	800.624.6672
A	N	994	Elite Optical Company	1450 W. Walnut Street	Rancho Dominguez	90220	310.604.8668	800.468.6788
Α	N	935	Empire Optical**	7633 Varna Avenue	N. Hollywood	91605	818.997.6474	800.767.6784
Α	N	920	Hoya-Los Angeles	1100 East Elm Avenue	Fullerton	92831	800.273.2133	800.273.2133
Α	N		Hoya-Modesto	1400 Carpenter Lane	Modesto	95351	209.579.7739	844.736.5774
Α	N	918	Hoya-San Diego*	3959 Ruffin Road	San Diego	92123	858.490.3490	800.544.2015
Α	N	984	I-Coat Company	12020 Mora Drive Suite 2	Santa Fe Springs	90670	562.941.9989	562.941.9989
	N	969	J & J Optical	6153 Center Street	Paradise	95969	530.876.1586	800.498.4344
Α	N	903	Meridian/Precision SD	9560 Ridgehaven Court	San Diego	92123	858.565.0751	800.532.3840
		910	Peggy's Optical Service**	1925 Divisadero Street	Fresno	93701	559.268.1010	800.858.8800
		968	Prestige Lens Lab*	338 N. Canal Street, #13 & #14	S. San Francisco	94080	650.266.8584	800.210.9449
Α		985	Signetek	5803 Newton Drive, Suite A	Carlsbad	92008	760.744.4000	800.759.0075
A	N	960	Simplify Optics (formerly VSPOne LA)	24844 Avenue Rockefeller	Santa Clarita	91355	844.863.8857	
Α	N	999	VSPOne Sacramento	151 Blue Ravine Road	Folsom	95630	916.369.6161	800.952.5518
Α	N	961	VSPOne San Diego	2651 La Mirada Drive	Vista	92081	760.305.7400	866.569.8800

Α	N	948	X-Tra Lite Optical	15865 Chemical Lane	Huntington Beach	92649	714.897.3525	800.878.9872
Col	orado							
Α	N	770	Duffens Optical Company	2929 W. 9 th Avenue	Denver	80204	303.623.5301	800.999.5367
Α	N	720	Hoya – Denver	10525 –E 40 th Ave. Suite 201	Denver	80239	877.703.4428	877.703.4428
	N	778	Pasch Optical Lab, Inc.	2700 W. Hampden	Sheridan	80110	303.789.0089	800.888.0036
Α	N	780	VSPOne Denver	112 Inverness Circle East Suite D	Englewood	80112	855.378.6239	855.378.6288
Α		769	Walman Optical Co.	495 Cedar Avenue	Denver	80223	303.777.4484	800.332.8477
Con	necticu	t						
	N	499	Encore Optics	140 Commerce Way	S. Windsor	06074	860.282-0082	866.833-2020
Α	N	460	Hoya-Hartford	580 Nutmeg Road North	S. Windsor	06074	860.289.5367	800.722.7659
Α	N	483	McLeod Optical Company	451 Meriden Road	Waterbury	06705	203.754.2187	203.754.2187
Α	N	465	Precision Optical Co.	351 Burnham Street	East Hartford	06108	860.289.6023	800.842.8622
Flor	ida			•				
Α	N	867	Hoya-Largo	12345 Starkey Road, Suite E	Largo	33773	727.531.8964	800.882.8131
Α	N	863	Kosh Ophthalmic, Inc.	2901 W. McNab Road	Pompano Beach	33069	954.975.0100	800.327.4118
Α	N	872	Milroy Optical	5067 Savarese Circle	Tampa	33634	813.889.0858	800.366.2702
	N	865	Optiks Unlimited, Inc.	3210 Corrine Drive, #1	Orlando	32803	407.895.6147	800.495.7255
	N		Pelican Optical, Inc.	6850 Whitfield Industrial Avenue	Sarasota	34243	941.751.4437	800.862.0966
Α	N	821	VSPOne Fort Lauderdale	6611 NW 15 th Way	Ft. Lauderdale	33309	954.975.8600	800.327.3718
Α	N	862	VSPOne Tampa Bay	5600 115th Avenue North	Clearwater	33760	727.528.8873	866.587.6141
Geo	rgia		. ,		1		1	
000	n giu	255	Better Optics	3213 Humphries Hill Road, Bldg.	Austell	30106	770.819.8800	800.831.1846
				#4				
Α	N	228	Hoya-Atlanta	591-F Thornton Road	Lithia Springs	30122	770.944.1800	800.647.3640
Α	N	220	Robertson Optical Lab	2309 Highway 81 South	Loganville	30052	770.554.3000	800.929.2765
Α	N	223	Southern-Reid Optical	1856 Corporate Drive, Suite 150	Norcross	30093	678.380.7425	800.765.7343
Hav	/aii	1		1		l		
Α	N	953	Optical Suppliers, Inc.	99-1253 Halawa Valley Street	Aiea	96701	808.486.2933	800.448.0477
Α	N		VSPOne Hawaii	3375 Koapaka Street, Suite B292	Honolulu	96819	800.897.4457	800.897.4457
ldał	10			, ,	1		ı	1
A	N	710	Hoya – Boise	4869 Malad Street, Suite B	Boise	83705	208.333.1409	208.333.1409
Illin			···· , ···					
	N N	546	Custom Eyes Rock Island	4470 48th Court	Rock Island	61201	800.322.6754	800.336.2114
Α			Expert Optics	305 Earl Road	Shorewood		815.741.1414	
A	N		Hoya-Chicago	3531 Martens Street	Franklin Park		844.736.5749	800.223.3510
A	N		Hoya-St. Louis	301 Vision Drive	Columbia	62236	618.281.3344	800.279.3721
A	N		Identity Optical	2221 West College Ave	Normal	61761	309.807.3160	309.807.3160
_			Maui Jim	One Aloha Lane	Peoria	61615	888.666.5602	555.557.5100
Α			Walman Optical Company	1280 11th Street, West	Milan	61264	309.787.0000	800.447.1376
A			Walman Optical Company	3384 North Publisher Drive	Rockford	61109	815.874.9565	800.237.8806
A			Walman Optical Company	901 Parkland Court	Champaign	61821	2173527865	800. 634.3501
		012	Waiman Optical Company	3011 arriana Gourt	Orlampaign	01021	2173327003	000. 004.0001
Indi		COF	G.K. Optical	2902 Mitthoeffer Place	Indianapolis	46229	317.881.2585	800.500.8830
A	N							
A	N		LensTech Optical Lab	2902 Mitthoeffer Place	Indianapolis	46229	317.882.1249	800.564.5546
A			Walman Optical Company	4920 Executive Blvd., Suite A	The state of the s	46808	260.471.5077	800.736.7411
A			Walman Optical Co.	2540 Waterbridge Way	Evansville	47711	812.424.7521	800.727.5367
A		705	Walman Optical Co.	4555 Independence Square	Indianapolis	46023	317.780.1677	317.780.1677
low	a	0.1-	0.171.171.61	loop yay woth Co	lo	F400 :	000 400 555	
A			Carl Zeiss Vision Siouxland	300 W. 16 th Street	Sheldon	51201	803.403.8997	000 004 0075
A	N		Pech Optical Corp.	2717 Murray Street	Sioux City	51111	712.277.3937	800.831.2352
	N	696	Precision Optical Group	701 S. Oak Street	Creston	50801	641.782.6685	800.497.9239

Α		632	Walman Optical Company	1214 Maple Street	W. Des Moines	50265	515.223.5280	800.733.4641
A	N		Twin City Optical	1445 C Street SW	Cedar Rapids	52403	319.365.8707	800.245.5859
	ısas	000	Time only options	1110 0 011001 011	Ocaai Hapiac	02 100	010.000.0101	000.2 10.0000
A	N	612	Duffens Optical Co.	400 SE Quincy Street	Topeka	66603	785.234.3481	800.432.2475
A	N		Duffens/Langley	8140 Marshall Drive	Lenexa	66214	913.492.5379	800.397.2020
		014	Dunchs/Langley	0140 Marshan Brive	Leriexa	00214	313.432.3373	000.557 .2020
A	tucky	132	Carl Zeiss Vision Kentucky	1050 World Wide Blvd.	Hebron	41048	800.403.8997	1
A	N		Twin City Optical	4601-B Proximity Drive	Louisville	40213	502.966.5662	800.647.6970
		120	Twin Oity Optical	4001-B1 TOXITIES BIVE	Louisville	40210	302.300.3002	000.047.0370
A	iisiana N	7/1	Hoya – New Orleans	5039 Fairfield Street	Metairie	70006	888.468.9445	888.468.9445
A	N		Gulf States Optical Labs	313 Coolidge Street	Jefferson	70121	504.834.1646	800.662.7889
		200	Ouii Otates Optical Labs	313 Gooliage Street	Jelielson	70121	304.034.1040	000.002.7009
Mai		727	Hoya - Lewiston	1567 Lisbon Street	Lawiston	04240	800.341.7565	900 244 7565
A A	N N		McLeod Optical Co., Inc.	179 Mount Vernon Avenue	Lewiston	04240 04330	207.623.3841	800.341.7565
		400	McLeod Optical Co., Inc.	179 Mount Vernon Avenue	Augusta	04330	207.023.3041	
	yland	240	Homer Ontical Co. Jac	0404 Lindon Lon-	Cilver Coming	20040	204 505 0000	900 607 0740
A	N		Homer Optical Co., Inc.	2401 Linden Lane	Silver Spring	20910	301.585.9060	800.627.2710
A	N		Hoya – Baltimore VSPOne Baltimore	514 Progress Drive, Suite B 3922 Vero Rd Ste M	Linthicum	21090	844.464.1516	844.464.1516
A A	N		Walman Optical Company	6304 Blair Hill Lane	Halethorpe Baltimore	21227 21209	855.409.4555 410.828.7424	800.638.5098
			waiman Optical Company	0304 Blall Fill Latte	Baitimore	21209	410.020.7424	800.036.3096
Mas	ssachus	etts		T		1	T	T
	higan	440	0 " 10 1 1	Iteo Di i e i i i	lo 15 11	10505	1040 004 0000	1000 444 4444
A	N		Optical Supply, Inc.	1526 Plainfield NE	Grand Rapids	49505	616.361.6000	800.441.4441
	N		Walman Optical Company	5533 Ann Arbor Road	Jackson	49201	517.764.5100	800.733.3645
A	N		Twin City Optical	2323 Aero Park Court	Traverse City	49686	231.922.0344	800.424.0344
A		178	Walman Optical Company	1051 Business Park Drive	Traverse City	49686	231.929.9070	888.251.2040
	nesota	000	0.17: 17: 11.0	Troop D	0.01	50000	1000 100 0007	T
Α			Carl Zeiss Vision North Central	4605 Rusan Street	St. Cloud	56303	800.403.8997	
Α	N		D.B.L. Labs, Inc.	6650 Saukview Drive	St. Cloud	56303	320.654.6650	800.888.0222
Α			Hoya – Ramsey	7000 Sunwood Drive NW.	Ramsey	55303	855.506.3937	
Α	N		Precision Optics	6925 Saukview Drive	St. Cloud	56303	320.251.8591	800.328.7075
Α	N		Twin City Optical	5205 Highway 169 North	Minneapolis	55442	763.551.2000	800.328.4912
Α			VSPOne St Cloud	Gateway Business Park 3900	St. Cloud	56301	320.259.1755	877.396.5916
				Roosevelt Rd Ste 111				
Α			Walman Optical Co.	9200 Wyoming Avenue	Brooklyn Park	55445	763.515.5590	800.727.9522
Α			Walman Optical Co.	510 Beltrami Avenue	Bemidji	56601	218.751.5327	800.891.1019
Α		689	Walman Optical Co.	102 South 21 st Avenue NW	Duluth	55806	218.722.7034	800.945.3937
Mis	sissippi							
Α	N		Hoya – Jackson	289 Commerce Park Dr., Suite F	Ridgeland	39157	855.815.1033	855.815.1033
Α	N	234	Superior Optical Labs, Inc.	6525 Sunplex Drive	Ocean Springs	39564	228.875.3796	800.476.2285
Mis	souri							
	N		Gateway Optical	18 Kirkham Industrial Drive	Webster Groves		314.968.1905	800.325.1416
Α	N		Midland Optical Co.	2360 59 th Street	St. Louis	63110	314.533.2020	800.325.3176
Α	N	627	Sutherlin Optical	1941 Central Street	Kansas City	64108	816.421.0369	800.999.8193
Mor	ntana							
Α	N		Twin City Optical	1002 10 th Street, West, #3	Billings	59102	406.248.4429	800.258.4192
Α			Walman Optical Co.	2747 Enterprise Avenue, Suite 3	Billings	59102	406.252.2143	800.759.5501
Α		594	Walman Optical Co.	1245 South 3 rd West	Missoula	59801	406.549.6429	800.877.3014
Neb	raska							
Α		628	Walman Optical Company	12240 Emmet Street	Omaha	68164	402.492.8822	800.373.3200

Nev	ada							
A	N	853	Sunstar Optical*	5960 Edmond Street	Las Vegas	89118	702.739.8880	800.429.2416
A	N		Hoya –Las Vegas	5329 S. Cameron St. Suite 116	Las Vegas	89118	702.697.0115	702.697.0115
A			Sierra Optical Laboratory	8850 Terabyte Court, Unit H	Reno	89521	775.432.2332	
Α	N		Truckee Meadows Optical	2970 Sutro Street	Reno	89512	775.359.6667	800.245.6667
A			Walman Optical Co.		Las Vegas	89101	702.438.1235	800.621.1150
Now	/ Hamps						1	
INCW	N		N. H. Optical Laboratory, LLC	32 Library Street	Allenstown	03275	603.218.1470	800.852.3717
Nov		. 20	Tt. Th. Option Educatory, EEO	of Library Greek	, monotown	00210	000.210.1110	000.002.0111
INEW	/ Jersey N	445	M. H. Optical Supplies	128 Leuning Street	South	07606	201.489.1110	800.445.3090
	14	775	ivi. 11. Optical Supplies	120 Learning Officer	Hackensack	07000	201.403.1110	000.443.3030
Α	N	438	Sheridan Optical Company	108 Clinton Avenue	Pitman	08071	856.582.0963	800.704.1375
			Inc.					
New	/ Mexico	· ·		T	T		_	
New	/ York	1400	loust o	Liz on and or	l	1	I=10.000.0010	
	N		21st Century Optics, Inc.	47-00 33 rd Street	Long Island City		718.392.2310	800.221.4170
A	N		Advance Optical	37 Goodway Drive, East	Rochester	14623	585.427.0800	800.828.6331
Α			Digital Eye Lab	4 Skyline Drive	Hawthorne	10532	914.347.7400	888.305.3300
	N		Optics Plus, Inc.	4291 Delaware Avenue	Tonawanda	14150	716.744.2636	800.640.1653
A	N		Optogenics Of Syracuse**	2840 Erie Blvd. East	Syracuse	13224	315.446.7500	800.247.3072
A	N		Tri-Supreme Optical, LLC	91 Carolyn Boulevard	Farmingdale	11735	631.249.2020	800.321.1100
A	N		VSPOne New York	35 Hub Drive Suite 100	Melville	11747	855.320.1427	855.384.9383
Α	N	402	Winchester Optical	1935 Lake Street	Elmira	14901	607.734.4251	800.847.9357
Nort	th Carol				_		_	
A	N		Hoya – Asheville	167 Church Street	Asheville	28801	800.772.6131	
Α	N		Hoya – Greensboro	5005 Ball Park Road	Thomasville	27360	800.324.4233	
A	N		Premier Ophthalmic Lab	129 E. Henry Street	Belmont	28012	540.345.7303	800.476.4050
Α	N		Southern Optical Co.	860 Aviation Pkwy, Suite 1300	Morrisville	27560	919.469.1623	800.969.8256
Α	N		Southern Optical Co.	1909 North Church Street	Greensboro	27405	919.469.1623	800.888.8842
Α	N	250	VSPOne Charlotte	1920 Starita Rd Unit G	Charlotte	28269	866.458.2240	866.458.2240
Nort	th Dakot							
Α	N		Twin City Optical	1213 Continental Avenue	Bismarck	58501	701.223.7640	800.258.4186
Α			Walman Optical Co.	1404 33 rd Street South, Suite K	Fargo	58103	701.235.0571	800.678.9755
Α		670	Walman Optical Co.	17 2 nd Avenue SE	Minot	58701	701.852.1048	800.735.5954
Ohio	0							
Α	N		-	3671 Interchange Dr.	Columbus	43204	614.274.0840	800.776.8077
Α	N		Central One Optical	6981 Southern Blvd.	Boardman	44512	330.783.9660	800.322.6678
Α	N		Diversified Ophthalmics, Inc.	250 McCullough Street	Cincinnati	45226	513.321.7988	800.626.2281
Α	N		Hoya-Cleveland	94 Pelret Industrial Parkway	Berea	44017	440.234.5703	844.736.5750
A	N		Hoya-Columbus	2156 Southwest Blvd	Grove City	43123	866.492.6499	
Α		104	Interstate Optical Company, Inc.*	680 Lindaire Lane	Mansfield	44906	419.529.6800	800.472.5790
Α	N	112	Select Optical, Inc.	6510 Huntley Road	Columbus	43229	614.846.5750	800.331.1603
Α		124	Walman Optical Company	1851 Ebert Avenue	Dayton	45439	937.298.0223	800.762.4827
		114	Walman Optical Company	1201 Jefferson Avenue	Toledo	43604	419.248.3384	800.472.0107
Α	N		VSPOne Columbus	2605 Rohr Road	Lockbourne	43137	614.409.8900	800.251.5150
Okla	ahoma	•		1	•	•		
Α		216	Rx Optical	2006 N. Yellowood Avenue	Broken Arrow	74012	918.459.3833	800.886.3467
	N		Team Duffens	713 SW 119 th Street	Oklahoma City	73170	405.703.4133	
	N	545	Dunlaw Optical	1313 SW A Avenue	Lawton	75301	800.678.4525	
				1				1

Ore	gon							
A	. go.,	718	Carl Zeiss Vision Northwest	14450 SE 98th Court	Clackamas	97015	800.403.8997	
A	N	712	Hoya-Springfield*	155 South 47 th Street	Springfield	97478	541.225.1001	844.736.5755
A	N		Hoya-Portland	4500 SE Criterion Court, #220	Milwaukie	97222	503.233.6211	800.547.8064
A	N		Opti-Craft, Inc.	12130 NE Ainsworth Circle	Portland	97220	503.256.5330	800.288.8078
Per	nsylva	nia	1 .		<u> </u>		l.	
	N		Allentown Optical Corp.	525 Business Park Lane	Allentown	18109	610.433.5269	800.523.1141
Α	N	411	Balester Optical Company	388 North River Street	Wilkes-Barre	18702	570.824.7821	800.233.8373
	N	490	K Optical, Inc.	29 West Main Street	Hummelstown	17036	717.566.5681	800.548.7540
A	N	443	Luzerne Optical Laboratories, Ltd.	180 N. Wilkes-Barre Blvd.	Wilkes-Barre	18702	570.822.3183	800.233.9637
Α	N	408	Three Rivers Optical Co.	260 Bilmar Drive	Pittsburgh	15205	412.928.2020	800.756.2020
Α	N	436	Walman Optical Company	150 Rose Court	York	17402	717.767.5193	800.673.2425
Pue	erto Ric	:0	l		•	1		<u> </u>
A		868	MGM Excellence Processing	Valle Tolima Industrial Park, Bldg 14 A 3	Caguas	00726	787.745.8875	787.782.2727
Rho	ode Isla	ınd					•	•
Α	N	480	Crown Optical Company	15 Commerce Street	Greenville	02828	401.949.3400	800.766.2769
Α	N	481	McLeod Optical Co., Inc.	50 Jefferson Park Road	Warwick	02888	401.467.3000	800.288.5367
Sou	uth Car	olina						
Α		212	Robertson Optical Lab	411 Commerce Drive, NE	Columbia	29223	803.254.9381	800.922.5525
Α	N	215	Southern Optical Co.	128 Greenacre Road	Greenville	29607	864.232.7316	800.999.4805
Sou	uth Dak	ota						
Α		633	Walman Optical Company	623 S. Lyons Avenue	Sioux Falls	57106	605.336.3650	800.843.7968
Α	N	678	Twin City Optical	3109 W. 41st Street, Suite 115	Sioux Falls	57105	605.373.0264	800.615.1106
Ten	nesse)						
A		213	Carl Zeiss Vision Cumberland	103 -104 Space Park South Drive	Nashville	37211	800.403.8997	
Α	N	286	Hoya-Knoxville	1529 Western Avenue NW	Knoxville	37921	865.524.5448	800.227.5697
	N	222	Muller Optical Company	203 W. Baltimore Street	Jackson	38301	731.422.1601	800.238.3811
A		211	Precision Optical Lab	225 Overton Road	Gallaway	38036	901.867.2991	800.238.6828
A	N	265	Southern Optical Co.	501 Merritt Avenue	Nashville	37203	615.256.6631	800.333.8498
A	N	288	Southern Optical Co.	136B Industrial Park Road	Piney Flats	37686	423.538.5544	800.888.2544
Tex	as							
Α	N		Duffens Optical Company	3625 Willowbend Blvd. #110	Houston	77054	713.663.3000	800.392.9774
Α	N		Hoya-Dallas	651 E. Corporate Drive	Lewisville	75057	972-221-1300	
A	N		Hoya – San Antonio	300 W. Bitters	San Antonio	78216	866.525.0701	
A	N		Omega Optical Company	13515 N. Stemmons Fwy.	Dallas	75234	972.241.4141	800.366.6342
A	N		VSPOne Dallas	440 E. Vista Ridge Mall Drive	Lewisville	75067	972.956.5400	866.934.0400
A	N		VSPOne Houston	4540 Kendrick Plaza Dr Ste 140	Houston	77032	855.409.9638	
	N		Wilson Optical	8990 Summerford Lane	El Paso	79907	915.859.3415	800.351.2287
		754	Dallas DC Lab	13515 N. Stemmons Fwy.	Dallas	75234	855.658.1705	
Uta	ıh	1	T	Г	1		1	
					1	1		
Ver	mont							
\/:	ainia]	1	<u> </u>	1
virg A	ginia N	318	Southern Optical Co.	10813 Trade Road	Richmond	23236	804.747.8700	800.229.5367
			Octaiom Optical Co.	10010 Hade Rodu	I dominond	20200	007.171.0100	300.223.3301
vva	shingto		Central Optical Lab	412 Diagonal Street	Clarkston	99403	509.758.1791	800.366.1790
A	N		Hoya-Seattle	2330 South 78 th Street	Tacoma	98409	253.474.0610	800.562.8135
A	N		Jorgenson Optical Supply	1901 S. Union Avenue, B1001	Tacoma	98405	253.474.0010	800.426.8918
$\overline{}$	IN	219	porgenson Optical Supply	100 1 G. GINGH AVEHUE, D 100 I	i accilla	30400	200.012.4022	000.420.0910

	573	Vision Craft, Inc.	202 South Front Street	Yakima	98901	509.248.1951	800.733.3937
A	539	Walman Optical Company	20417 80th Avenue South	Kent	98032	253.872.7137	800.752.5227
A	505	VSPOne Olympia	8719 Commerce Place Drive NE, Suite D	Lacey	98516	360.352.7502	888.352.7502
West Vi	irginia						
A N	123	Bell Optical Laboratory, Inc.	2182 Route 75, Suite 2	Kenova	25530	304.429.8470	800.553.3402
Wiscon	sin			•			
A	656	Walman Optical Company	207 North Barstow	Eau Claire	54703	715.834.1271	800.472.6655
A	657	Walman Optical Company	3108 Airport Road	La Crosse	54603	608.784.5836	800.356.9504
A	658	Walman Optical Company	205 S. Stoughton Road	Madison	53714	608.249.7364	800.736.6544
A	659	Walman Optical Company	7300 South 1st Street	Oak Creek	53154	414.764.8878	800.677.0680
A	649	Walman Optical Co.	715 14 th Avenue	Green Bay	54304	920.498.2928	800.365.2828
A N	668	WOS Optical	610 Lombardi	Green Bay	54304	800.888.4454	800.888.4454
Wyomii	Wyoming						

^{*}Safety Eyewear monogrammed only by request.

^{**}Safety Eyewear not provided at this lab.

PATIENT LENS ENHANCEMENT FEES INSTRUCTIONS

Covered Lens Enhancements

Don't charge a fee for any lens enhancement's covered by your patient's plan. We'll pay you a service fee, as shown on the VSP Signature Lens Enhancements Chart. Please note that if your patient is covered for plastic dyes, glass tints, or plastic or glass photochromics, there's no service fee for these lens enhancements. There's also no service fee for covered polycarbonate lenses when dispensed to children or handicapped patients.

POLYCARBONATE LENSES FOR MONOCULAR PATIENTS

Don't charge for the polycarbonate lens enhancement used by functionally monocular patients, defined as those having best corrected vision of 20/200 or worse in one eye. Polycarbonate lenses are covered.

We'll cover the lens enhancement fee, even if it's not specifically covered by your patient's plan. We'll also pay you a service fee. Simply include the most appropriate ICD-10 diagnosis code describing your patient's level of visual impairment on the claim form.

Monocular Diagnosis Codes:

The claim must be submitted with a polycarbonate lens enhancement and one of the following monocular diagnosis codes: H54.10, H54.40, H54.1131-H54.2X22, H54.413A-H54.415A and H54.42A3-H54.42A5.

Other Lens Enhancements

For lens enhancements that are covered with a copay, charge the patient according to the VSP Signature Lens Enhancements Chart or your U&C fee (whichever is lower).

Important! If a lens enhancement is listed with an "N" or is **Not Covered**, the patient's plan doesn't allow that lens enhancement to be ordered for the patient. If the item is provided, we'll deny payment for the lenses and frame, and the patient must pay for the entire cost of the lens and frame.

DETERMINING WHAT TO CHARGE THE PATIENT

VSP patient copays are all add-on fees. Your private-pay lens enhancement fees may be an add-on to your lens fee or included in your total lens fee. Example A shown below explains what to charge your patient when your U&C add-on fees are higher than VSP's Patient Lens Enhancement fees. Example B explains what to charge your patient when your U&C add-on fees are lower than VSP's Patient Lens Enhancement fees.

EXAMPLES

	Example A	Example B
1. Convert your total U&C fees to add-on fees.		
Your U&C fee for Photogray Extra FT28 bifocal lenses is:	\$145	\$125
Subtract your U&C fee for clear FT28 bifocal lenses:	-\$100	-\$100
Your U&C add-on fee for multifocal Photogray Extra is:	\$45	\$25
2. Determine what to charge your patient. Compare VSP lens enhancement patient copay and select the	•	
Your U&C add-on fee for multifocal Photogray Extra:	\$45	\$25
The Patient Copay for multifocal Photochromic—Glass is:	\$37	\$37
Patient pays:	\$37	Go to Step 3 to continue

The purpose of the following step is to adjust your U&C fee based on contract lab fees. This step preserves your service fees as necessary.

3. (Example B only) Adjust the amount to charge your patient, if needed. If your U&C fee is lower than the Patient Copay, you'll need to adjust the amount.

Your U&C add-on fee for multifocal Photogray Extra is:	\$25
Subtract your private lab's add-on charge to you for multifocal Photogray Extra:	-\$15
Your U&C service charge for multifocal Photogray Extra:	\$10
Add the VSP Lens Enhancement Chargeback for multifocal Photogray Extra (Photochromic—Glass):	+\$23
Your adjusted U&C add-on fee for multifocal Photogray Extra is:	\$33

4. (Example B only) Compare your adjusted U&C add-on fee to the fee shown on the Patient Lens Enhancement list and charge the lower fee.

Your adjusted U&C add-on fee for multifocal Photogray Extra is:	\$33
The Patient Copay for multifocal Photochromic—Glass is:	\$37
Patient pays:	\$33

Flexible Lens Enhancements

To offer more customized coverage to VSP Vision Care clients and members, we've developed several flexible lens enhancements programs that allow partial coverage for the most popular VSP lens enhancements, including anti-reflective (AR) coatings, photochromics, and progressives. Always refer to the online Patient Record Report and Lens Enhancements Charges report for complete information on lens enhancement coverage. The VSP Flexible Lens Enhancement Coverage Tip Sheet provides more information and helps you calculate patients' out-of-pocket expenses.

Single Lens Orders

Even though your patient can request a single lens instead of a pair of lenses, VSP doctors and labs are reimbursed for a complete pair of lenses. If your patient only orders one lens and then needs a second lens within 12 months, your patient is entitled to a second lens at no additional cost.

If your patient gets a lens enhancement on a single lens order, charge them the full patient-lens enhancement price.

Half-Pair Orders

There may be instances where a patient ordering two prescription lenses, might only need a particular lens enhancement on one of the lenses, such as one plastic progressive lens and one single-vision plastic lens.

PATIENT CHARGES

If the lens enhancement is covered, don't charge the patient. For other lens enhancements, charge the patient half of the VSP Patient Copay. Only half of the chargeback will be deducted from your VSP Explanation of Payment.

CLAIM SUBMISSION

When you submit orders electronically, indicate in Box 19 on the CMS-1500 Form "half-pair lens enhancement" and clearly describe half lens enhancement in Lab Special Instruction area. When you submit a paper claim, indicate in Box 19 on the CMS-1500 "half-pair lens enhancement" and include the lab invoice.

PATIENT LENS ENHANCEMENT EXPLANATIONS

Below, you'll find details about patient lens enhancements on the VSP Signature Plan® and VSP Choice Plan® Lens Enhancements Charts.

Lens Styles

Style	Lens Enhancement Codes				
Mid and High Index Plastic Lenses	AB, BB, DB, FB, IB, JB, KB, NB, OB, AH, BH, DH, NH, OH, FH, JH, KH, AJ, BJ, NJ, OJ, FJ, JJ, KJ, II				
All plastic lenses with an index of refraction between 1.53 and 1.74 in both non-aspheric and aspheridesigns, not including polycarbonate, use these codes. The price includes front and backside scratch resistant coating and inherent UV protection.					
Glass	AE				
Use this lens enhancement code for glass sph lenses.	nerical lenses. This code is not applicable with progressive				
High Index Glass—Non-Aspheric	AF				
All glass lenses with an index of refraction between	ween 1.60 and 1.80 in non-aspheric designs.				
Polycarbonate	AD, BD, DD, ND, FD, ID, ND, OD, JD, KD				
These codes cover polycarbonate lenses. The and inherent UV protection.	price includes front and backside scratch-resistant coating				
Trivex	AB, BB, DB, FB, IB, JB, KB, NB, OB				
aspheric and non-aspheric designs. The lens e	d-Index category. These products include progressive, enhancement price includes front and backside scratch Do not charge for factory scratch coating (category A) or				

Aspheric Lenses

UV protection on Trivex lenses.

AA, AB, AH, AJ, AD, AF

Aspheric lenses ordered in 1.50 plastic are available using 'AA' code. If Aspheric lenses are ordered in high index plastic 1.53 -1.60/Trivex, high index plastic 1.66/1.67, or high index plastic 1.70 and above, use code AA plus the appropriate fee for the material.

Note: Cataract lenses aren't categorized under aspheric. For cataract lens orders processed through **eClaim**, choose **Lenticular** from the pull-down menu under Vision Type. For paper orders processed with Material Invoices, choose the **Other** box and write Lenticular in the space provided.

Digitally Surfaced Aspheric Lenses

BA, BB, BD, BH, BJ

Digital Aspheric lenses ordered in any plastic material are available using these codes. If Digital Aspheric lenses are ordered in high index plastic 1.53 -1.60/Trivex, high index plastic 1.66/1.67, or high index plastic 1.70 and above, use code BA plus the appropriate fee for the material. These additional costs are listed on the lens enhancement charts directly below the main lens charge (e.g., charge codes BA and BB, for 1.60 Digital Aspheric lenses). When ordered in polycarbonate, charge the patient for code BD only. There is no charge to the patient for code BD when the patient is covered for polycarbonate.

Occupational Lenses

There is no charge to the patient for occupational lenses (e.g., double seg/double D, CRT trifocal, 10x25, 10x28, 10x35, 12x35, 14x35 and Datalite lenses). Single Vision glass occupational safety lenses are not available for use with VSP benefits. ED and FD trifocals aren't paid under this category.

Blended Myo-Disc

For standard myo-disc orders on **eClaim**, choose "Lenticular" from the pull-down menu under Vision Type. For paper orders on a Materials Invoice, write "Lenticular" in the "Other" box. Blended Myo-Disc lenses are not available for use with VSP benefits.

Polarized Lenses

DA, DE, NP, OP, FP, JP, KP

Single vision and lined multifocal plastic polarized lenses are included under code DA. Glass polarized lenses are included under code DE. If polarized lenses are ordered in high index plastic 1.53-1.60/Trivex,

high index plastic 1.66/1.67, or polycarbonate, charge additionally for the appropriate material. These additional costs are listed on the lens enhancement charts directly below the main lens charge. (e.g., charge codes DA and DD for polarized lenses in polycarbonate). Premium polarized lenses are not available for use with VSP benefits.

Plastic polarized lenses with a progressive design are included under progressive codes NP, OP, FP, JP, and KP and must be used with corresponding progressive codes NA, OA, FA, JA, and KA respectively. Do not use codes DA, DE, DB, DD, or DH, for progressive polarized lenses.

Note: Don't charge for full UV protection on polarized lenses, since this is already included in the price. For backside only UV protection, charge the patient using lens enhancement BV.

Near Variable Focus

IΑ

If near variable focus lenses are ordered in high index plastic 1.53-1.60/Trivex, high index 1.66/1.67, or polycarbonate, charge code IA plus IB, IA plus II, or IA plus ID. These lenses are only available prescratch coated; don't charge for scratch resistant coating. In **eClaim**, choose **Near Variable Focus** from the pull-down menu under Vision Type. On paper, mark the **Bifocal** box located in the **Lens Type** section of the Materials Invoice form.

Blended Bifocals

GΑ

Charge the GA code for blended bifocals in plastic.

Doctor In-Office Lens Enhancements

Doctors can provide the following lens enhancements in their office:

Plastic Dyes—Pink I and II (IM)

Plastic Dyes—Gradients (IP)

Plastic Dyes—Solid Other Colors (IN)

UV Protection - plastic lenses only (IV)

Important! Tell the contract lab when your in-office lab will provide any of the above lens enhancement.

Guidelines:

You're responsible for lenses to which you apply in-office lens enhancement. You must completely and carefully inspect lenses before beginning work on them. If the lenses become damaged (scratched, etc.), you're responsible to replace the full cost of the lenses.

You can provide in-office lens enhancements (plastic dyes and UV protection) only if the lens enhancement is the last step in the fabrication process. For example, anti-reflective coating must be applied after a lens has been tinted; so to avoid delay to your patient, the lab will complete the entire job including the tint. If a contract lab must dye or UV-coat the lens, the lab will replace the doctor code(s) with the lab code(s) for payment.

If lab order information isn't completed correctly to show you'll provide the lens enhancement s in-office, the lab may perform and receive payment for those services. However, if a lab order form is completed correctly to show lens enhancements supplied in-office and the lab inadvertently provides the lens enhancements, we will pay your office for the dispensed lens enhancements.

When a redo is needed, you'll be required to provide the lens enhancement in-office again, regardless of fault.

You're required to remit the tax on in-office lens enhancement s as appropriate.

Progressive N/O/F/J/K

NA, OA, FA, FE, JA, JE, KA, KE

The difference between the progressive categories is determined only by the market price of the lenses. Refer to the Product Index for information on which codes to use with specific progressives.

If progressive lenses are ordered in high index plastic 1.53-1.60/Trivex, high index plastic 1.66/1.67, high index plastic 1.70 and above, glass/high index glass, polycarbonate, or polarized, charge additionally for the appropriate material. These additional costs are listed on the lens enhancement charts directly below the main lens charge (e.g., charge codes JA and JD for Progressive J lenses in polycarbonate).

If a progressive design includes asphericity, don't charge extra. Asphericity is built into the lens enhancement price.

Important! There is no additional charge for factory-applied scratch resistant coating (category A, code QQ) on any progressive lens, as the prices already includes factory scratch-resistant coating. If a

progressive is available either uncoated or pre-scratch coated, the lab will always provide the pre-scratch coated version.

Dyes, Tints and Color Coatings

Plastic Dyes

MM, MN, MP

Patients are covered for all plastic Pink I and II solids dyes, which can be ordered under a variety of names including Cruxite A, Cruxite AX, Softlite A, Softlite B, Rose I, Rose II, Flesh, Blush, Nutratint Pink, and Lite Pearl.

Charge code MN for all other plastic color solid dyes. Code MP includes single, double, and triple gradients.

You may provide plastic dyes in-office (lens enhancement codes IM, IN, and IP). Please refer to Doctor In-Office Lens Enhancements for instructions on specifying in-office lens enhancement s on a lab order form.

Glass Tints

MQ. MR

Patients are covered for all glass Pink I and II tints. Charge code MR for all other tints. Glass yellow tints are not available for use with VSP benefits.

Glass Color Coatings

MS, MT

Charge code MS for solid glass color coatings and MT for gradient glass color coatings.

Photochromics

Photochromics—Glass

РМ

Charge this code for photochromic glass lenses.

Photochromics—Plastic

PP

Charge this code for most plastic photochromic lenses. Refer to the Product Index for information on which codes to use with specific photochromics. Always charge for the appropriate lens material when photochromic lenses are ordered in combination with 1.53-1.60/Trivex high index plastic, 1.66/1.67, 1.70 high index plastic, and above, and polycarbonate. These lenses come with UV protection and scratch resistant coating; don't charge separately. If SunSensors are ordered in mid-index 1.56, please refer to the section below.

Other Coatings

Anti-Reflective Coatings A

QM

All anti-reflective coatings except those specifically listed under Anti-Reflective Coatings B, C, or D, are in this category. Many anti-reflective coatings have scratch-resistant properties. Contract labs must use the same anti-reflective "formula" and coating methods for your VSP patients that they use for private work (e.g., some labs always include scratch-coated base lenses with their anti-reflective coatings). The scratch-resistant coating (codes QQ and QS) can't be used in conjunction with any anti-reflective coating.

Anti-Reflective Coatings B, C, and D

QN, QT, QV

These anti-reflective categories are for pre-approved AR coatings that are more durable than other AR coatings. All AR brands under these categories are guaranteed for two years, covering any scratches (normal wear) on the coating and lenses. Please see the Product Index for brands under these categories.

Don't use the scratch-resistant coating (codes QQ and QS) in conjunction with any anti-reflective coating.

Mirror Coatings

OF

Silver and gold mirror coatings, including solid and single gradient, are captured in this category. This includes base color (excluding yellow glass tint), if any. For any colored or double gradient mirror coatings, charge Ski Type Coating (code QR).

Scratch-Resistant Coating A, Factory Applied

11/19 192

QQ

This applies only to factory applied scratch-resistant coatings on standard plastic (CR-39) lenses. Independent testing has demonstrated that backside (dip and spin) coatings don't provide the same level of scratch-resistance protection as factory applied coatings on CR-39 lenses. Don't provide or charge for backside scratch coating on any plastic lens.

Note: Dip and spin coatings are effective and required for the backside of polycarbonate, mid-index, and high-index plastic materials and are included in those prices.

Don't charge for scratch-resistant coating on anti-reflective, progressive, polycarbonate, photochromic, and high-index plastic lenses. The prices for these materials include front and backside coating.

If a lens has a unique design and is only available with a scratch-resistant coating (e.g., plastic photochromic), don't charge for the scratch-resistant coating. If a lens is available with or without a factory scratch-resistant coating, and the coated version is chosen, charge for the coating. It is assumed the particular lens was chosen for the coating.

There is no additional charge for scratch-resistant coating on any progressive lens. The prices for progressive lenses in standard plastic include factory scratch-resistant coating. Most progressive brands are only available pre-scratch-coated. If a progressive brand is available either uncoated or pre-scratch-coated, the pre-scratch-coated version must always be provided by the contract lab.

We require contract labs to guarantee scratch-resistant coatings on prescriptions for VSP orders for at least one year under normal wear or the lab's policy for private orders, whichever is longer.

Ski Type Coating

QR

Use this code for duplications of proprietary coatings (e.g., Revo, Vuarnet, Suncloud, Serengeti, Bolle, and Sportlife), double-mirror gradient, color mirror, and dielectric mirror coatings. This price includes the base tint and color coating (excluding yellow glass tint), if any.

For any solid or single-gradient silver and gold mirror coating, charge Mirror Coating (code QP).

Scratch-Resistant Coating B (Other Approved Coatings)

QS

Charge this code for non-factory-applied scratch-resistant coatings approved by VSP. You can charge these scratch coatings with progressive, polycarbonate, photochromic, as well as mid-index or high-index plastic lenses. Scratch-resistant coatings can't be billed with anti-reflective coatings (codes QM, QN, QT, or QV).

Oversize

Oversize

RM. RN

Charge code RM for any lenses supplied with a 61 mm eyesize or greater in plastic. Charge code RN for any lenses supplied with a 61 mm eyesize or greater in glass. Use the eyesize stated by the frame manufacturer to see if the oversize applies.

Miscellaneous

Rimless Drill/Notched Mountings - SW

There's no charge to your patient for rimless drilled or notched mountings. Slotted lenses that require the use of a non-VSP contract lab are unavailable on VSP orders. Labs with private policies to only drill and mount certain material types (e.g., polycarbonate, Trivex) may also apply these policies to our prescriptions.

Follow the contract lab's private redo policy to handle doctor redo requests caused by lens breakage on drilled prescriptions.

Anti-Fog Coatings

Spray-on coatings are included in the base lens price. Don't charge your patient separately. Coatings requiring a UV cure or application within a vacuum chamber are not available for use with VSP benefits.

Beveling

Rolled edges or special placement of lenses in the frame (e.g., hide-a-bevel, fifty-fifty) are included in the base lens price. Don't charge your patient separately. Interchangeable lenses for "sport" frames are not available for use with VSP benefits.

Cement Segs (laminating a wafer segment onto the lens)

Cement Segs are not available for use with VSP benefits.

Center Thickness Below 1.5 mm— **Polycarbonate Minus Powers Only**

Center thicknesses below 1.5 mm on all applicable plastic materials are covered. Don't charge your patient extra for center thickness below 1.5 mm.

Clip-Ons

If the clip-on is priced with the frame (e.g., a frame's wholesale cost, including a clip-on, is \$69.95), and can only be ordered with the frame, write the cost of the frame and clip-on in the frame cost box. If the clip-on is priced separately from the frame (e.g., the frame's wholesale cost is \$45.85 and the clipon's wholesale cost is \$29.95), charge your patient the retail price of the clip-on as a private transaction.

Custom Measurement

Each time you submit a claim for an eligible lens and include the frame wrap, pantoscopic tilt, and vertex distance, the CM code and HCPC v2702 Deluxe Lens Feature will automatically be added to your claim. All three measurements are required to receive the additional reimbursement.

Review the Lens Enhancements Charges Report when authorizing benefits. VSP will reimburse you directly for additional custom measurements when patients are covered for progressive lenses with or without a copay. For other progressives, you'll collect the patient copay and see a chargeback on your Explanation of Payment.

Refer to the VSP Signature Plan Lens Enhancements Chart, VSP Choice Plan Len Enhancements Chart, or the Product Index for eligible lenses.

Diving Mask

If the lenses have an adapter within the mask, charge the lens enhancement codes that apply. Lenses that are glued directly into the mask are not available for use with VSP benefits.

Edge Coating, Painted Groove

This applies to edge coating or painted groove.

Note: "Painted Groove" refers to cosmetic grooving and painting of the lens edge. It doesn't refer to grooving needed for rimless mountings. There's no additional charge to your patient for rolled edges or grooving of rimless mountings.

Edge Polish

SP Charge lens enhancement code "SP" for a high luster edge polish. Do not charge for "satin" edge polish.

Engravings

Engravings aren't available. Handle engravings as a private transaction between you and the lab and charge the patient your U&C fees.

Facetted Lenses

SR

This applies to single and double faceting, and includes polishing.

Specialty sculpturing (e.g., Multi Facet Lenses, Billy Brock Facets, etc.) are a private transaction between you, the lab, and the patient. Charge your patient 80% U&C.

Frosted Lenses

These are included in the base lens price. Don't charge your patient separately.

Half-Pair Orders

Your patient may need a prescription with a half-pair lens enhancement, such as one plastic progressive lens and one single vision plastic lens. Please refer to the section on Half-Pair Orders for ordering and claim submission information.

High Luster Edge Polish

SP

11/19 194 Charge code SP for high luster edge polish.

Important! If a high luster edge polish is provided at your request, the contract labs must always code for this even if it's provided privately at no additional charge (e.g., polycarbonate). The lab must notify you when this occurs to confirm that you requested high-luster edge polish and you're collecting the correct fees.

When you request a specific lens package that is defined as including high-luster edge polish, the high luster edge polish is to be provided as billed.

Note: Don't charge your patient for rolled edges or for grooving of rimless mountings.

Lenticular

This applies to aphakic lenses (e.g., hyper-aspheric and Welsh 4-drop lenses), and standard myo-disc lenses. For eClaim orders, choose **Lenticular** from the pull-down menu under **Vision Type**. For paper orders on a Materials Invoice, write "Lenticular" in the "Other" box.

Modified Lens Shapes (for any style of frame or mounting)

Modified lens shapes aren't available and should be handled as a private transaction between you and the lab. Charge your U&C fee for modified lens shape.

No-fault Warranties

No-fault warranties aren't available and should be handled as a private transaction between you and the lab. Charge your U&C fee for the no-fault warranty.

Nose Pads

Don't charge your patients for replacement nose pads. The addition of adjustable guard arms and pads and zyl build-ups is a private transaction between you, the lab, and the patient. Charge your patient 80% of U&C.

Prism: Ground-in Prism and Press on Prism

Don't charge your patients for ground-in prism or press on prism.

Satin Edge Polish

VSP does not define Satin Edge polishes. Please consult your lab regarding their definition of Satin Edge polish. Don't charge patients extra for providing any type of edge polish except "High Luster Edge Polish."

Safety Eyewear

Our contract labs must meet ANSI standards for lens production. Certified safety eyewear is defined as lenses and frames that meet the criteria listed below (from "*Are you ready for ANSI Z87.1-2003*" sponsored by OLA, Titmus, Colts Laboratories; Q7M.06.03.WHA; SAL2246 REV.06.03).

Prescription Lenses

There are two categories of lenses in the standard: basic impact and high impact.

- Basic Impact: Must be 3.00 mm thick, except those lenses having a plus power of 3.00D or greater, which must have a minimum thickness of 2.5 mm.
- High Impact: Must not be less than 2.00 mm thick at their thinnest point.

Lens Marking

All marking is permanent.

- Manufacturer's logo—complies with Basic Impact test requirements
- +—Complies with High Impact test requirements
- · Applicable shade designation
- V—Photochromic lenses
- S—Special purpose lenses

Impact

Basic Impact Prescription Lenses

- Must be capable of resisting impact from a 25.4 mm (1 in) steel ball dropped from a height of 127 mm (50 in). The lens must not fracture.
- Glass lenses must be tested 100 percent.
- Plastic lenses must be statistically sample tested.

High Impact Prescription Lenses

- Must be tested to the high-velocity impact test. The lenses must be mounted on a test holder and
 must be capable of resisting impact from a 6.35 mm (0.25 in) diameter steel ball traveling at a
 velocity of 45.7 m/s (150 ft/s). Three lenses must be tested.
- Failure consists of any posterior displacement of the lens completely through the test holder; any fracture of the lens; any detachment of a portion of the lens from its inner surface; or full thickness penetration of a lens.
- If all test lenses pass, any prescription lens of the same or greater thickness at its thinnest point made by the same manufacturer and from the same material with the same coatings may bear the "+" mark.

Frames

- Made so that if impacted from the front, the lens won't come out of the back of the frame.
- All frames made after August 19, 2003, must be tested with 2.0 mm High Impact lenses.
- Frames meeting the High Impact requirement must bear the mark Z87-2, and may be used for both Basic Impact and High Impact applications.

Important! If the finished product only meets the Basic Impact requirements, the lab must to attach a hangtag stating, "This eyewear meets the Basic Impact Requirements of ANSI Z87.1-2003, but should not be relied upon for protection from high-impact exposures." Only the patient may remove this label.

Side Shields

Add the cost of side shields to the wholesale cost of the frame. Indicate the total cost in the Frame Cost box on **eClaim** or the **Materials Invoice Form**.

Slab-Off

Don't charge your patient for slab-off.

Technical Add-On

TΑ

This lens enhancement applies to digital single vision lenses that include an extra fixed ADD power in the lower part of the lens. These are also known as anti-fatigue lenses. VSP's minimum prescription requirements must be met in order to be used with VSP benefits.

Note: Charge this code in conjunction with qualifying digital single vision lenses.

UV Protection S\

This lens enhancement includes UV treatment and UV coating. Don't use this lens enhancement code in conjunction with mid- or high-index plastic, polycarbonate, trivex, plastic photochromic, or polarized lenses. These lenses block 98-100 percent UVA and UVB by nature of the material or color of the lens. You may provide UV protection in-office on plastic lenses only (code IV). See Doctor In-Office Lens Enhancements for instructions.

Per ANSI Z80 standards, "Manufacturers of lenses who claim specific ultraviolet attenuating properties shall state the average percent transmittance between 290 and 315nm (UVB) and between 315 and 380nm (UVA)." Note that blocking wavelengths above 380nm interferes with the visible spectrum and may impact the color of the lens.

Note: This does not include UV Protection-Backside. Please refer to UV Protection-Backside (BV), when ordering an AR Coating that is inherent with backside UV.

UV Protection-Backside

BV

Charge this code in conjunction with qualifying anti-reflective coatings that include an additional back surface ultra-violet protection.

SALES TAX

Sales Tax

VSP doesn't pay sales tax to providers. Charge sales tax to your patients, as you normally would, based on your state's sales tax laws and regulations.

VSP Acquisition Costs

If appropriate, use the amount paid to the lab on your behalf to assist with your sales tax calculations.

Base Lenses: VSP's acquisition costs for base lenses are:

Single Vision: \$12.67

Bifocal/Progressive: \$24.56

• Trifocal/Other: \$35.95

Lens Enhancements: Refer to the appropriate Lens Enhancements Charts (VSP Signature Plan[®], VSP Choice Plan[®], or VSP Advantage Network) depending on the patient's plan type and use the Charge Back amount to determine the amount paid to the lab for each lens enhancements.

PRODUCT INDEX

Products listed in the Product Index, plus corresponding descriptions and codes, are for reference only. Entries don't imply endorsement, promotion, contracts, or any other relationship between VSP and listed companies. Please contact the manufacturer for more details on individual products.

Last updated on November 1, 2019

Product changes are indicated with red text.

PDF printer-friendly copy

Product	Lens Enhancement(s) to be charged	Lens Enhance ment Code	Special Note
7x25/7x28/7x35/8X35	Glass	AE	
Glass (X-Cel)	PGX Glass: Glass Photochromic – Glass	AE PM	
	Thin & Dark Glass: Glass Photochromic – Glass	AE PM	
7x28 Glass (LensCo)	Glass	AE	
	PGX Glass: Glass Photochromic – Glass	AE PM	
7x28/7x35 Glass	Glass	AE	
(Vision Ease)	PGX Glass: Glass Photochromic – Glass	AE PM	
1.67 FT28 (Vision Dynamics)	High Index Plastic 1.66/1.67 Photochromic	AH PP	
1.67 FT35/7x28/8x35 (Specialty Lens Corp)	High Index Plastic 1.66/1.67	АН	LC
1.71 Spherical SV (Polycore)	High Index Plastic 1.70 & Above	AJ	LC
1.74 w/ SuperClean AR (Seiko)	SV Aspheric 1.74 with SuperClean AR: High Index Plastic 1.70 & Above Anti-Reflective Coating B	AJ QN	LC
	SV Aspheric 1.74 Transitions Signature: High Index Plastic 1.70 & Above Photochromic	AJ PP	LC
	SV Aspheric 1.74 Transitions Signature w/ SuperClean AR: High Index Plastic 1.70 & Above Photochromic Anti-Reflective Coating B	AJ PP QN	LC

8 x 35 1.55	Trifocal 1.55 Mid-Index Plastic		LC
Transitions Signature (X-Cel)	Transitions Signature: High Index Plastic 1.53-1.60 Trivex	AB PP	
_	Photochromic		
Acoloim (V. Col)	9 v 24 10 v 25 12 v 25 61% Intermediate		
Acclaim (X-Cel)	8 x 34, 10 x 35, 12 x 35, 61% Intermediate: Occupational Lens—Plastic – no charge to the patient		
Acclaro AR (Toledo Optical)	Anti-Reflective Coating C	QT	LC
Accolade (Essilor)	1.50 Plastic: Progressive K—Plastic	KA	
	1.50 Plastic Transitions Signature GEN 8:		
	Progressive K—Plastic	KA	
	Photochromic	PP	
	1.60 High Index Plastic:	17.0	
	Progressive K—Plastic	KA KB	
	High Index Plastic 1.53-1.60/Trivex	ואט	
	1.67 High Index Plastic:	KA	
	Progressive K—Plastic High Index Plastic 1.66/1.67	KH	
	1.67 High Index Plastic Transitions		
	Signature GEN 8:		
	Progressive K—Plastic	KA	
	High Index Plastic 1.66/1.67	KH	
	Photochromic	PP	
	1.74 High Index Plastic w/ applicable AR:		
	Progressive K—Plastic	KA	
	High Index Plastic 1.70 & Above	KJ	
	Anti-Reflective Coating B	QN BV	
	Crizal Easy UV		
	1.74 High Index Plastic w/ applicable AR: Progressive K—Plastic	KA	
	High Index Plastic 1.70 & Above	KJ	
	Anti-Reflective Coating C	QT	
	Crizal Alize UV	BV	
	1.74 High Index Plastic w/ applicable AR:		
	Progressive K—Plastic	KA	
	High Index Plastic 1.70 & Above	KJ	
	Crizal SunShield	QV	
	1.74 High Index Plastic w/ applicable AR:	KΛ	
	Progressive K—Plastic High Index Plastic 1.70 & Above	KA KJ	
	Anti-Reflective Coating D	QV	
	UV Protection—Backside	BV	
	Crizal Avance UV, Crizal Prevencia and Crizal Sapphire 360 UV		
	Polycarbonate:	17.4	
	Progressive K—Plastic	KA KD	
	Polycarbonate	עט	

	Polycarbonate Transitions Signature	
	GEN 8:	
	Progressive K—Plastic	KA
	Polycarbonate	KD
	Photochromic	PP
	Polycarbonate Transitions Signature /	
	XTRActive:	17.0
	Progressive K—Plastic	KA
	Polycarbonate	KD PP
	Photochromic	ГГ
	Polycarbonate Transitions Vantage:	144
	Progressive K—Plastic	KA KD
	Polycarbonate Polarized	KP
	Photochromic	PP
	Polycarbonate Polarized:	KA
	Progressive K—Plastic Polycarbonate	KD
	Polarized	KP
	Trivex:	
	Progressive K—Plastic	KA
	High Index Plastic 1.53-1.60/Trivex	KB
	Trivex Transitions Signature / XTRActive:	
	Progressive K—Plastic	KA
	High Index Plastic 1.53-1.60/Trivex	KB
	Photochromic	PP
Accolade Freedom	1.50 Plastic:	
Accolage I leegolli	1.00 1 103110.	
(Essilor)	Progressive F—Plastic	FA
		FA
	Progressive F—Plastic	FA
	Progressive F—Plastic 1.50 Plastic Transitions Signature GEN 8:	
	Progressive F—Plastic 1.50 Plastic Transitions Signature GEN 8: Progressive F—Plastic	FA PP
	Progressive F—Plastic 1.50 Plastic Transitions Signature GEN 8: Progressive F—Plastic Photochromic 1.60 High Index Plastic: Progressive F—Plastic	FA PP FA
	Progressive F—Plastic 1.50 Plastic Transitions Signature GEN 8: Progressive F—Plastic Photochromic 1.60 High Index Plastic:	FA PP
	Progressive F—Plastic 1.50 Plastic Transitions Signature GEN 8: Progressive F—Plastic Photochromic 1.60 High Index Plastic: Progressive F—Plastic High Index Plastic 1.53-1.60/Trivex	FA PP FA
	Progressive F—Plastic 1.50 Plastic Transitions Signature GEN 8: Progressive F—Plastic Photochromic 1.60 High Index Plastic: Progressive F—Plastic High Index Plastic 1.53-1.60/Trivex 1.67 High Index Plastic: Progressive F—Plastic	FA PP FA FB
	Progressive F—Plastic 1.50 Plastic Transitions Signature GEN 8: Progressive F—Plastic Photochromic 1.60 High Index Plastic: Progressive F—Plastic High Index Plastic 1.53-1.60/Trivex 1.67 High Index Plastic:	FA PP FA FB
	Progressive F—Plastic 1.50 Plastic Transitions Signature GEN 8: Progressive F—Plastic Photochromic 1.60 High Index Plastic: Progressive F—Plastic High Index Plastic 1.53-1.60/Trivex 1.67 High Index Plastic: Progressive F—Plastic High Index Plastic 1.66/1.67 1.67 High Index Plastic Transitions	FA PP FA FB
	Progressive F—Plastic 1.50 Plastic Transitions Signature GEN 8: Progressive F—Plastic Photochromic 1.60 High Index Plastic: Progressive F—Plastic High Index Plastic 1.53-1.60/Trivex 1.67 High Index Plastic: Progressive F—Plastic High Index Plastic 1.66/1.67 1.67 High Index Plastic Transitions Signature GEN 8:	FA PP FA FB FA FH
	Progressive F—Plastic 1.50 Plastic Transitions Signature GEN 8: Progressive F—Plastic Photochromic 1.60 High Index Plastic: Progressive F—Plastic High Index Plastic 1.53-1.60/Trivex 1.67 High Index Plastic: Progressive F—Plastic High Index Plastic 1.66/1.67 1.67 High Index Plastic Transitions Signature GEN 8: Progressive F—Plastic	FA PP FA FB FA FH
	Progressive F—Plastic 1.50 Plastic Transitions Signature GEN 8: Progressive F—Plastic Photochromic 1.60 High Index Plastic: Progressive F—Plastic High Index Plastic 1.53-1.60/Trivex 1.67 High Index Plastic: Progressive F—Plastic High Index Plastic 1.66/1.67 1.67 High Index Plastic Transitions Signature GEN 8: Progressive F—Plastic High Index Plastic 1.66/1.67	FA PP FA FB FA FH
	Progressive F—Plastic 1.50 Plastic Transitions Signature GEN 8: Progressive F—Plastic Photochromic 1.60 High Index Plastic: Progressive F—Plastic High Index Plastic 1.53-1.60/Trivex 1.67 High Index Plastic: Progressive F—Plastic High Index Plastic 1.66/1.67 1.67 High Index Plastic Transitions Signature GEN 8: Progressive F—Plastic High Index Plastic 1.66/1.67 Photochromic	FA PP FA FB FA FH
	Progressive F—Plastic 1.50 Plastic Transitions Signature GEN 8: Progressive F—Plastic Photochromic 1.60 High Index Plastic: Progressive F—Plastic High Index Plastic 1.53-1.60/Trivex 1.67 High Index Plastic: Progressive F—Plastic High Index Plastic 1.66/1.67 1.67 High Index Plastic Transitions Signature GEN 8: Progressive F—Plastic High Index Plastic 1.66/1.67 Photochromic 1.74 High Index Plastic w/ applicable AR:	FA PP FA FB FA FH PP
	Progressive F—Plastic 1.50 Plastic Transitions Signature GEN 8: Progressive F—Plastic Photochromic 1.60 High Index Plastic: Progressive F—Plastic High Index Plastic 1.53-1.60/Trivex 1.67 High Index Plastic: Progressive F—Plastic High Index Plastic 1.66/1.67 1.67 High Index Plastic Transitions Signature GEN 8: Progressive F—Plastic High Index Plastic 1.66/1.67 Photochromic 1.74 High Index Plastic w/ applicable AR: Progressive F—Plastic	FA FB FA FH PP FA
	Progressive F—Plastic 1.50 Plastic Transitions Signature GEN 8: Progressive F—Plastic Photochromic 1.60 High Index Plastic: Progressive F—Plastic High Index Plastic 1.53-1.60/Trivex 1.67 High Index Plastic: Progressive F—Plastic High Index Plastic 1.66/1.67 1.67 High Index Plastic Transitions Signature GEN 8: Progressive F—Plastic High Index Plastic 1.66/1.67 Photochromic 1.74 High Index Plastic w/ applicable AR: Progressive F—Plastic High Index Plastic 1.70 & Above	FA FB FA FH PP FA KJ
	Progressive F—Plastic 1.50 Plastic Transitions Signature GEN 8: Progressive F—Plastic Photochromic 1.60 High Index Plastic: Progressive F—Plastic High Index Plastic 1.53-1.60/Trivex 1.67 High Index Plastic: Progressive F—Plastic High Index Plastic 1.66/1.67 1.67 High Index Plastic Transitions Signature GEN 8: Progressive F—Plastic High Index Plastic 1.66/1.67 Photochromic 1.74 High Index Plastic w/ applicable AR: Progressive F—Plastic High Index Plastic 1.70 & Above Anti-Reflective Coating B	FA PP FA FB FA FH FA FH PP FA KJ QN
	Progressive F—Plastic 1.50 Plastic Transitions Signature GEN 8: Progressive F—Plastic Photochromic 1.60 High Index Plastic: Progressive F—Plastic High Index Plastic 1.53-1.60/Trivex 1.67 High Index Plastic: Progressive F—Plastic High Index Plastic Transitions Signature GEN 8: Progressive F—Plastic High Index Plastic 1.66/1.67 Photochromic 1.74 High Index Plastic w/ applicable AR: Progressive F—Plastic High Index Plastic 1.70 & Above Anti-Reflective Coating B Crizal Easy UV	FA FB FA FH PP FA KJ
	Progressive F—Plastic 1.50 Plastic Transitions Signature GEN 8: Progressive F—Plastic Photochromic 1.60 High Index Plastic: Progressive F—Plastic High Index Plastic 1.53-1.60/Trivex 1.67 High Index Plastic: Progressive F—Plastic High Index Plastic 1.66/1.67 1.67 High Index Plastic Transitions Signature GEN 8: Progressive F—Plastic High Index Plastic 1.66/1.67 Photochromic 1.74 High Index Plastic w/ applicable AR: Progressive F—Plastic High Index Plastic 1.70 & Above Anti-Reflective Coating B Crizal Easy UV 1.74 High Index Plastic w/ applicable AR:	FA PP FA FH FA FH PP FA KJ QN BV
	Progressive F—Plastic 1.50 Plastic Transitions Signature GEN 8: Progressive F—Plastic Photochromic 1.60 High Index Plastic: Progressive F—Plastic High Index Plastic 1.53-1.60/Trivex 1.67 High Index Plastic: Progressive F—Plastic High Index Plastic 1.66/1.67 1.67 High Index Plastic Transitions Signature GEN 8: Progressive F—Plastic High Index Plastic 1.66/1.67 Photochromic 1.74 High Index Plastic w/ applicable AR: Progressive F—Plastic High Index Plastic 1.70 & Above Anti-Reflective Coating B Crizal Easy UV 1.74 High Index Plastic w/ applicable AR: Progressive F—Plastic	FA PP FA FH FA FH PP FA KJ QN BV
	Progressive F—Plastic 1.50 Plastic Transitions Signature GEN 8: Progressive F—Plastic Photochromic 1.60 High Index Plastic: Progressive F—Plastic High Index Plastic 1.53-1.60/Trivex 1.67 High Index Plastic: Progressive F—Plastic High Index Plastic 1.66/1.67 1.67 High Index Plastic Transitions Signature GEN 8: Progressive F—Plastic High Index Plastic 1.66/1.67 Photochromic 1.74 High Index Plastic w/ applicable AR: Progressive F—Plastic High Index Plastic 1.70 & Above Anti-Reflective Coating B Crizal Easy UV 1.74 High Index Plastic w/ applicable AR: Progressive F—Plastic High Index Plastic 1.70 & Above	FA PP FA FB FA FH FA FH PP FA KJ QN BV FA FJ
	Progressive F—Plastic 1.50 Plastic Transitions Signature GEN 8: Progressive F—Plastic Photochromic 1.60 High Index Plastic: Progressive F—Plastic High Index Plastic 1.53-1.60/Trivex 1.67 High Index Plastic: Progressive F—Plastic High Index Plastic 1.66/1.67 1.67 High Index Plastic Transitions Signature GEN 8: Progressive F—Plastic High Index Plastic 1.66/1.67 Photochromic 1.74 High Index Plastic w/ applicable AR: Progressive F—Plastic High Index Plastic 1.70 & Above Anti-Reflective Coating B Crizal Easy UV 1.74 High Index Plastic w/ applicable AR: Progressive F—Plastic	FA PP FA FH FA FH PP FA KJ QN BV

	4 = 4 1 1 1 1 1 1 1 1 4 1 1 4 5		
	1.74 High Index Plastic w/ applicable AR:	- A	
	Progressive F—Plastic	FA	
	High Index Plastic 1.70 & Above	FJ	
	Crizal SunShield	QV	
	1.74 High Index Plastic w/ applicable AR:		
	Progressive F—Plastic	FA	
	High Index Plastic 1.70 & Above	FJ	
	Anti-Reflective Coating D	QV	
	UV Protection—Backside	BV	
		D V	
	Crizal Avance UV, Crizal Prevencia and Crizal		
	Sapphire 360 UV		
	Polycarbonate:		
	Progressive F—Plastic	FA	
	Polycarbonate	FD	
	Polycarbonate Transitions Signature GEN		
	8 / XTRActive:		
		FA	
	Progressive F—Plastic	FD	
	Polycarbonate	PP	
	Photochromic		
	Polycarbonate Transitions Vantage:	·	
	Progressive F—Plastic	FA	
	Polycarbonate	FD	
	Polarized	FP	
	Photochromic	PP	
	Polycarbonate Polarized:	Ε.Δ	
	Progressive F—Plastic	FA	
	Polycarbonate	FD	
	Polarized	FP	
	Trivex:		
	Progressive F—Plastic	FA	
	High Index Plastic 1.53-1.60/Trivex	FB	
	Trivex Transitions Signature / XTRActive:	ГΛ	
	Progressive F—Plastic	FA	
	High Index Plastic 1.53-1.60/Trivex	FB	
	Photochromic	PP	
ACRO (Rite-Style)	Anti-Reflective Coating D	QV	LC
		Ο , ν	
Adaptar (Essilor)	1.50 Plastic:	1.7.0	
	Progressive K—Plastic	KA	
	1.60 High Index Plastic:	·	
	Progressive K—Plastic	KA	
	High Index Plastic 1.53-1.60/Trivex	KB	
	Polycarbonate:		
		KA	
	Progressive K—Plastic	KA KD	
	Polycarbonate	ואט	
	Clear Glass:		
	Progressive K—Glass/High Index Glass	KE	
	Photochromic Glass:		
	Progressive K—Glass/High Index Glass	KE	
	Photochromic—Glass	PM	
Adamtar Digital/Ob a f			
Adaptar Digital/Short	1.50 Plastic:	IZΛ	
(Essilor)	Progressive K—Plastic	KA	

	1.50 Plastic Transitions Signature GEN 8 /		
	XTRActive: Progressive K—Plastic	KA	
	Photochromic	PP	
	1.60 High Index Plastic Transitions		
	Signature GEN 8:		
	Progressive K—Plastic	KA	
	High Index Plastic 1.53-1.60/Trivex	KB	
	Photochromic	PP	
	1.67 High Index Plastic:		
	Progressive K—Plastic	KA	
	High Index Plastic 1.67	KH	
	1.67 High Index Plastic Transitions Signature GEN 8 / XTRActive:		
	Progressive K—Plastic	KA	
	High Index Plastic 1.67	KH	
	Photochromic	PP	
	1.67 High Index Plastic Polarized:		
	Progressive K—Plastic	KA	
	High Index Plastic 1.67	KH	
	Polarized	KP	
	Polycarbonate:		
	Progressive K—Plastic	KA	
	Polycarbonate	KD	
	Polycarbonate Transitions Signature GEN		
	8 / XTRActive:		
	Progressive K—Plastic	KA	
	Polycarbonate	KD PP	
	Photochromic	FF	
	Polycarbonate Polarized:	17.4	
	Progressive K—Plastic	KA	
	Polycarbonate Polarized	KD KP	
		IXI	
	Trivex:	KA	
	Progressive K—Plastic Trivex	KB	
	Trivex Transitions Signature GEN 8 / XTRActive:	KA	
	Progressive K—Plastic	KB	
	Trivex	PP	
	Photochromic		
Airwear Colors	Polycarbonate	AD	LC
	Plastic Dyes - Solid Color (Except Pink I & II)	MN	-
Allure Coating (Carl	Anti-Reflective Coating C	QT	LC
Zeiss Vision)			
Ambervision	See Blue Blocker.		
Amplitude IQ (Hoya)	Unavailable*		
	1.50 Plastic:	KA	
	Progressive K—Plastic	IVA	

Amplitude/Amplitude	1.50 Plastic Transitions Signature:	
	Progressive K—Plastic	KA
Mini (Hoya)	Photochromic	PP
		- ' '
	1.60 High Index Plastic:	
	Progressive K—Plastic	KA
	High Index Plastic 1.66/1.67	KB
	1.60 High Index Plastic Transitions	
	Signature:	
	Progressive K—Plastic	KA
	High Index Plastic 1.66/1.67	KB
	Photochromic	PP
	1.67 High Index Plastic:	KA
	Progressive K—Plastic	KH
	High Index Plastic 1.66/1.67	KH
	1.67 High Index Plastic Transitions	
	Signature:	
	Progressive K—Plastic	KA
	High Index Plastic 1.66/1.67	KH
	Photochromic	PP
	Polycarbonate:	
	Progressive K—Plastic	KA
	Polycarbonate	KD
	Trivex:	17.0
	Progressive K—Plastic	KA
	High Index Plastic 1.53-1.60/Trivex	КВ
	Trivex Transitions Signature:	
	Progressive K—Plastic	KA
	High Index Plastic 1.53-1.60/Trivex	KB
	Photochromic	PP
Amplitude BKS/	1.50 Plastic:	
Amplitude Mini BKS	Progressive K—Plastic	KA
(Hoya)	1.50 Plastic Polarized:	
(***,***)		KA
	Progressive K—Plastic Polarized	KP
	1.50 Plastic Transitions Signature GEN 8 /	
	XTRActive:	17.0
	Progressive K—Plastic	KA
	Photochromic	PP
	1.50 Plastic Sensity:	
	Progressive K—Plastic	KA
	Photochromic	PP
	1.50 Plastic Transitions Vantage:	
	Progressive K—Plastic	KA
	Polarized	KP
	Photochromic	PP
	1.60 High Index Plastic:	KΛ
	Progressive K—Plastic	KA KB
	High Index Plastic 1.66/1.67	I/D

Signature: Progressive K.—Plastic (AA) High Index Plastic Sensity: Progressive K.—Plastic (AA) High Index Plastic Sensity: Progressive K.—Plastic (AA) High Index Plastic (AB) Photochromic (AB)	4 00 Historia Bloods Toronto	1
Progressive K—Plastic KA High Index Plastic 1.66/1.67 KB Photochromic PP 1.60 High Index Plastic Sensity: Progressive K—Plastic KA High Index Plastic 1.66/1.67 KB Photochromic PP 1.67 High Index Plastic: Progressive K—Plastic KA High Index Plastic 1.66/1.67 KH 1.67 High Index Plastic Transitions Signature GEN 8 / XTRActive: Progressive K—Plastic KA High Index Plastic 1.66/1.67 KH 1.67 High Index Plastic Sensity: Progressive K—Plastic KA High Index Plastic 1.66/1.67 KH Photochromic PP 1.67 High Index Plastic Sensity: Progressive K—Plastic KA High Index Plastic 1.66/1.67 KH Photochromic PP 1.67 High Index Plastic Polarized: Progressive K—Plastic KA High Index Plastic 1.66/1.67 KH Photochromic KA High Index Plastic Polarized: Progressive K—Plastic KA High Index Plastic NG/1.67 KH Polarized KA Polycarbonate: Progressive K—Plastic KA Polycarbonate Fransitions Signature GEN 8 / XTRActive: Progressive K—Plastic KA Polycarbonate KD Photochromic PP Polycarbonate Transitions Vantage: Progressive K—Plastic KA Polycarbonate KD Photochromic PP Polycarbonate Transitions Vantage: Progressive K—Plastic KA Polycarbonate KD Polorarbonate KD Polorarbonate Fransitions Vantage: Progressive K—Plastic KA Polycarbonate KD Polorarbonate KD Polo	1.60 High Index Plastic Transitions	
High Index Plastic 1.66/1.67 Photochromic 1.60 High Index Plastic Sensity: Progressive K—Plastic High Index Plastic 1.66/1.67 High Index Plastic: Progressive K—Plastic Progressive K—Plastic Progressive K—Plastic Progressive K—Plastic Progressive K—Plastic High Index Plastic Transitions Signature GEN 8 / XTRActive: Progressive K—Plastic High Index Plastic 1.66/1.67 High Index Plastic Sensity: Progressive K—Plastic High Index Plastic Sensity: Progressive K—Plastic High Index Plastic Folarized: Progressive K—Plastic Progressive K—Plastic High Index Plastic Polarized: Progressive K—Plastic Progressive K—Plastic Foliarized	Signature:	
High Index Plastic 1-66/1-67 Photochromic PP 1.60 High Index Plastic Sensity: Progressive K—Plastic High Index Plastic 1-66/1-67 RB Photochromic PP 1.67 High Index Plastic: Progressive K—Plastic Progressive K—Plastic Righ Index Plastic 1-66/1-67 RH High Index Plastic 1-66/1-67 RH High Index Plastic Transitions Signature GEN 8 / XTRActive: Progressive K—Plastic RH High Index Plastic 1-66/1-67 RH Photochromic PP 1.67 High Index Plastic Sensity: Progressive K—Plastic KA High Index Plastic 1-66/1-67 RH Photochromic PP 1.67 High Index Plastic Polarized: Progressive K—Plastic RA High Index Plastic 1-66/1-67 RH Polarized Progressive K—Plastic RA Polycarbonate: Progressive K—Plastic RA Polycarbonate Transitions Signature GEN 8 / XTRActive: Progressive K—Plastic RA Polycarbonate RD Polycarbonate Sensity: Progressive K—Plastic RA Polycarbonate RD Polycarbonate RO Pol	Progressive K—Plastic	KA
Photochromic PP 1.60 High Index Plastic Sensity: Progressive K—Plastic KA High Index Plastic: Progressive K—Plastic: Progressive K—Plastic: Progressive K—Plastic: Progressive K—Plastic KA High Index Plastic 1.66/1.67 KH 1.67 High Index Plastic Transitions Signature GEN 8 / XTRActive: Progressive K—Plastic KA High Index Plastic 1.66/1.67 KH Photochromic PP 1.67 High Index Plastic Sensity: Progressive K—Plastic KA High Index Plastic 1.66/1.67 KH Photochromic PP 1.67 High Index Plastic Sensity: Progressive K—Plastic KA High Index Plastic 1.66/1.67 KH Photochromic PP 1.67 High Index Plastic Polarized: Progressive K—Plastic KA High Index Plastic 1.66/1.67 KH Polarized KP Polycarbonate: Progressive K—Plastic KA Polycarbonate KD Polycarbonate Transitions Signature GEN 8 / XTRActive: Progressive K—Plastic KA Polycarbonate KD Photochromic PP Polycarbonate Sensity: Progressive K—Plastic KA Polycarbonate KD Photochromic PP Polycarbonate Transitions Vantage: Progressive K—Plastic KA Polycarbonate KD Photochromic PP Polycarbonate Transitions Vantage: Progressive K—Plastic KA Polycarbonate KD Photochromic PP Polycarbonate Flastic KA Polycarbonate KD Photochromic PP Polycarbonate KA Polycarbonate KD Polycarbonate KD Polycarbonate KD Polycarbonate KD Polycarbonate KA Polycarbonate KD Polycarbonate KD Polycarbonate KA Polycarbonate		KB
1.60 High Index Plastic Sensity: Progressive K—Plastic KA High Index Plastic 1.66/1.67 KB Photochromic PP 1.67 High Index Plastic: Progressive K—Plastic KA High Index Plastic 1.66/1.67 KH 1.67 High Index Plastic Transitions Signature GEN 8 / XTRActive: Progressive K—Plastic KA High Index Plastic 1.66/1.67 KH Photochromic PP 1.67 High Index Plastic Sensity: Progressive K—Plastic KA High Index Plastic 1.66/1.67 KH Photochromic PP 1.67 High Index Plastic Polarized: Progressive K—Plastic KA High Index Plastic 1.66/1.67 KH Photochromic PP 1.67 High Index Plastic Polarized: Progressive K—Plastic KA High Index Plastic 1.66/1.67 KH Polarized KP Polycarbonate: Progressive K—Plastic KA Polycarbonate KD Polycarbonate Transitions Signature GEN 8 / XTR Active: Progressive K—Plastic KA Polycarbonate KD Photochromic PP Polycarbonate KD		PP
Progressive K—Plastic KA High Index Plastic 1.66/1.67 KB Photochromic PP 1.67 High Index Plastic: Progressive K—Plastic KA High Index Plastic 1.66/1.67 KH 1.67 High Index Plastic Transitions Signature GEN 8 / XTRActive: Progressive K—Plastic KA High Index Plastic KA High Index Plastic KA High Index Plastic Sensity: Progressive K—Plastic KA High Index Plastic Sensity: Progressive K—Plastic KA High Index Plastic 1.66/1.67 KH Photochromic PP 1.67 High Index Plastic Polarized: Progressive K—Plastic KA High Index Plastic 1.66/1.67 KH Photochromic PP 1.67 High Index Plastic Polarized: Progressive K—Plastic KA High Index Plastic NG Polycarbonate: Progressive K—Plastic KA Polycarbonate Polycarbonate KD Polycarbonate Transitions Signature GEN 8 / XTRActive: Progressive K—Plastic KA Polycarbonate KD Photochromic PP Polycarbonate Sensity: Progressive K—Plastic KA Polycarbonate KD Photochromic PP Polycarbonate Transitions Vantage: Progressive K—Plastic KA Polycarbonate KD Photochromic PP Polycarbonate Transitions Vantage: Progressive K—Plastic KA Polycarbonate KD Photochromic PP Polycarbonate Polarized: Progressive K—Plastic KA Polycarbonate KD Polycarbonate Polarized: Progressive K—Plastic KA Polycarbonate KD Polycarbonate Polarized: Progressive K—Plastic KA Polycarbonate KD Polycarbona		
High Index Plastic 1.66/1.67 PP 1.67 High Index Plastic: Progressive K—Plastic KA High Index Plastic 1.66/1.67 KH 1.67 High Index Plastic Transitions Signature GEN 8 / XTRActive: Progressive K—Plastic KA High Index Plastic 1.66/1.67 KH Photochromic PP 1.67 High Index Plastic Sensity: Progressive K—Plastic KA High Index Plastic Sensity: Progressive K—Plastic KA High Index Plastic Polarized: Progressive K—Plastic KA High Index Plastic Polarized: Progressive K—Plastic KA High Index Plastic Polarized: Progressive K—Plastic KA High Index Plastic 1.66/1.67 KH Polarized KP Polycarbonate: Progressive K—Plastic KA Polycarbonate Transitions Signature GEN 8 / XTRActive: Progressive K—Plastic KA Polycarbonate Transitions Signature GEN 8 / XTRActive: Progressive K—Plastic KA Polycarbonate Sensity: Progressive K—Plastic KA Polycarbonate Sensity: Progressive K—Plastic KA Polycarbonate KD Photochromic PP Polycarbonate Transitions Vantage: Progressive K—Plastic KA Polycarbonate KD Photochromic PP Polycarbonate Transitions Vantage: Progressive K—Plastic KA Polycarbonate KD	1.60 High Index Plastic Sensity:	
High Index Plastic 1.66/1.67 KB Photochromic PP 1.67 High Index Plastic: Progressive K—Plastic KA High Index Plastic 1.66/1.67 KH 1.67 High Index Plastic Transitions Signature GEN 8 / XTRActive: Progressive K—Plastic KA High Index Plastic 1.66/1.67 KH Photochromic PP 1.67 High Index Plastic Sensity: Progressive K—Plastic KA High Index Plastic 1.66/1.67 KH Photochromic PP 1.67 High Index Plastic Sensity: Progressive K—Plastic KA High Index Plastic 1.66/1.67 KH Photochromic PP 1.67 High Index Plastic Polarized: Progressive K—Plastic KA High Index Plastic 1.66/1.67 KH Polarized KP Polycarbonate: Progressive K—Plastic KA Polycarbonate KD Polycarbonate Transitions Signature GEN 8 / XTRActive: Progressive K—Plastic KA Polycarbonate KD Photochromic PP Polycarbonate Sensity: Progressive K—Plastic KA Polycarbonate KD Photochromic PP Polycarbonate Transitions Vantage: Progressive K—Plastic KA Polycarbonate KD Photochromic PP Polycarbonate Transitions Vantage: Progressive K—Plastic KA Polycarbonate KD Photochromic PP Polycarbonate Transitions Vantage: Progressive K—Plastic KA Polycarbonate KD P	Progressive K—Plastic	KA
Priotechromic PP 1.67 High Index Plastic: Progressive K—Plastic KA High Index Plastic 1.66/1.67 KH 1.67 High Index Plastic Transitions Signature GEN 8 / XTRActive: Progressive K—Plastic KA High Index Plastic 1.66/1.67 KH Photochromic PP 1.67 High Index Plastic Sensity: Progressive K—Plastic KA High Index Plastic 1.66/1.67 KH Photochromic PP 1.67 High Index Plastic Sensity: Progressive K—Plastic KA High Index Plastic 1.66/1.67 KH Photochromic PP 1.67 High Index Plastic Polarized: Progressive K—Plastic KA High Index Plastic NE Progressive K—Plastic KA High Index Plastic NE Polycarbonate: Progressive K—Plastic KA Polycarbonate Progressive K—Plastic KA Polycarbonate Transitions Signature GEN 8 / XTRActive: Progressive K—Plastic KA Polycarbonate NE Polycarbonate Sensity: Progressive K—Plastic KA Polycarbonate NE Polycarbonate Transitions Vantage: Progressive K—Plastic KA Polycarbonate KD Polycarbonate Transitions Vantage: Progressive K—Plastic KA Polycarbonate KD Polycarbonate Fransitions Vantage: Progressive K—Plastic KA Polycarbonate KD Polycarbonate Rolarized: Progressive K—Plastic KA Polycarbonate KD Polycarbonate Polarized: Progressive K—Plastic KA Polycarbonate KD Polycar		KB
1.67 High Index Plastic: Progressive K—Plastic KA High Index Plastic 1.66/1.67 KH 1.67 High Index Plastic Transitions Signature GEN 8 / XTRActive: Progressive K—Plastic KA High Index Plastic 1.66/1.67 KH Photochromic PP 1.67 High Index Plastic Sensity: Progressive K—Plastic KA High Index Plastic 1.66/1.67 KH Photochromic PP 1.67 High Index Plastic Polarized: Progressive K—Plastic KA High Index Plastic Polarized: Progressive K—Plastic KA High Index Plastic Polarized Progressive K—Plastic KA Polarized KP Polycarbonate: Progressive K—Plastic KA Polycarbonate Transitions Signature GEN 3 / XTRActive: Progressive K—Plastic KA Polycarbonate KD Polycarbonate Sensity: Progressive K—Plastic KA Polycarbonate KD Photochromic PP Polycarbonate Transitions Vantage: Progressive K—Plastic KA Polycarbonate KD Photochromic PP Polycarbonate Transitions Vantage: Progressive K—Plastic KA Polycarbonate KD Photochromic PP Polycarbonate Transitions Vantage: Progressive K—Plastic KA Polycarbonate KD Photochromic PP Polycarbonate Transitions Vantage: Progressive K—Plastic KA Polycarbonate KD		PP
Progressive K—Plastic KA High Index Plastic 1.66/1.67 KH 1.67 High Index Plastic Transitions Signature GEN 8 / XTRActive: Progressive K—Plastic KA High Index Plastic 1.66/1.67 KH Photochromic PP 1.67 High Index Plastic Sensity: Progressive K—Plastic KA High Index Plastic 1.66/1.67 KH Photochromic PP 1.67 High Index Plastic Sensity: Progressive K—Plastic KA High Index Plastic 1.66/1.67 KH Photochromic PP 1.67 High Index Plastic Polarized: Progressive K—Plastic KA High Index Plastic Polarized: Progressive K—Plastic KA High Index Plastic NEP Polycarbonate: Progressive K—Plastic KA Polycarbonate KD Polycarbonate Transitions Signature GEN 8 / XTRActive: Progressive K—Plastic KA Polycarbonate KD Photochromic PP Polycarbonate Sensity: Progressive K—Plastic KA Polycarbonate KD Photochromic PP Polycarbonate Sensity: Progressive K—Plastic KA Polycarbonate KD Photochromic PP Polycarbonate Transitions Vantage: Progressive K—Plastic KA Polycarbonate KD Photochromic PP Polycarbonate Transitions Vantage: Progressive K—Plastic KA Polycarbonate KD Polycarbonate KD Polycarbonate KD Polycarbonate KD Polycarbonate KD Polycarbonate KD Polycarbonate ND Polycarbonate KA Polycarbonate KD Polycarbonate KD Polycarbonate KA Poly		
High Index Plastic 1.66/1.67 KH 1.67 High Index Plastic Transitions Signature GEN 8 / XTRActive: Progressive K—Plastic KA High Index Plastic 1.66/1.67 KH Photochromic PP 1.67 High Index Plastic Sensity: Progressive K—Plastic KA High Index Plastic 1.66/1.67 KH Photochromic PP 1.67 High Index Plastic Polarized: Progressive K—Plastic KA High Index Plastic 1.66/1.67 KH Polarized KP Polycarbonate: Progressive K—Plastic KA Polycarbonate: Progressive K—Plastic KA Polycarbonate Transitions Signature GEN 8 / XTRActive: Progressive K—Plastic KA Polycarbonate Flastic KA Polycarbonate Sensity: Progressive K—Plastic KA Polycarbonate KD Photochromic PP Polycarbonate Transitions Vantage: Progressive K—Plastic KA Polycarbonate KD Polocarbonate KD Polocarbonate KD Polocarbonate KD Polycarbonate KA P	1.67 High Index Plastic:	
1.67 High Index Plastic Transitions Signature GEN 8 / XTRActive: Progressive K—Plastic KH High Index Plastic 1.66/1.67 KH Photochromic PP 1.67 High Index Plastic Sensity: Progressive K—Plastic Sensity: Progressive K—Plastic 1.66/1.67 KH High Index Plastic 1.66/1.67 KH Photochromic PP 1.67 High Index Plastic Polarized: Progressive K—Plastic KA High Index Plastic 1.66/1.67 KH Polarized KP Polycarbonate: Progressive K—Plastic KA Polycarbonate Progressive K—Plastic KA Polycarbonate Fransitions Signature GEN 8 / XTRActive: Progressive K—Plastic KA Polycarbonate KD Photochromic PP Polycarbonate Sensity: Progressive K—Plastic KA Polycarbonate KD Photochromic PP Polycarbonate Transitions Vantage: Progressive K—Plastic KA Polycarbonate KD Photochromic PP Polycarbonate Transitions Vantage: Progressive K—Plastic KA Polycarbonate Folarized KD Photochromic PP Polycarbonate Transitions Vantage: Progressive K—Plastic KA Polycarbonate KD Photochromic PP Polycarbonate Transitions Vantage: Progressive K—Plastic KA Polycarbonate KD Polarized KP Photochromic PP Polycarbonate Polarized: Progressive K—Plastic KA Polycarbonate KD Polarized KP Progressive K—Plastic KA Polycarbonate KD Progressive K—Plastic KA Polycarbonate KD Progressive K—Plastic KA Polycarbonate KD Prog	Progressive K—Plastic	
1.67 High Index Plastic Transitions Signature GEN 8 / XTRActive: Progressive K.—Plastic KA High Index Plastic 1.66/1.67 KH Photochromic PP 1.67 High Index Plastic Sensity: Progressive K.—Plastic KA High Index Plastic 1.66/1.67 KH Photochromic PP 1.67 High Index Plastic Polarized: Progressive K.—Plastic KA Polycarbonate: Progressive K.—Plastic KA Polycarbonate Transitions Signature GEN 8 / XTR Active: Progressive K.—Plastic KA Polycarbonate KD Polycarbonate KD Polycarbonate Sensity: Progressive K.—Plastic KA Polycarbonate Sensity: Progressive K.—Plastic KA Polycarbonate Fransitions Vantage: Progressive K.—Plastic KA Polycarbonate Transitions Vantage: Progressive K.—Plastic KA Polycarbonate Transitions Vantage: Progressive K.—Plastic KA Polycarbonate Folarized KD Polotarized KP Photochromic PP Polycarbonate Polarized: Progressive K.—Plastic KA Polycarbonate KD Polarized KP Progressive K.—Plastic KA Progressive	High Index Plastic 1.66/1.67	KH
Signature GEN 8 / XTRActive: Progressive K—Plastic KA High Index Plastic 1.66/1.67 KH Photochromic PP 1.67 High Index Plastic Sensity: Progressive K—Plastic KA High Index Plastic Sensity: Progressive K—Plastic KA High Index Plastic Polarized: Progressive K—Plastic Polarized: Progressive K—Plastic KA High Index Plastic Polarized: Progressive K—Plastic KA High Index Plastic Polarized Polycarbonate: Progressive K—Plastic KA Polycarbonate Progressive K—Plastic KA Polycarbonate KD Polycarbonate Transitions Signature GEN 8 / XTR Active: Progressive K—Plastic KA Polycarbonate KD Photochromic PP Polycarbonate Sensity: Progressive K—Plastic KA Polycarbonate KD Photochromic PP Polycarbonate Transitions Vantage: Progressive K—Plastic KA Polycarbonate Transitions Vantage: Progressive K—Plastic KA Polycarbonate KD Photochromic PP Polycarbonate Transitions Vantage: Progressive K—Plastic KA Polycarbonate KD Polarized KP Photochromic PP Polycarbonate Fransitions Vantage: Progressive K—Plastic KA Polycarbonate KD Polarized KP Progressive K—Plastic KA Polycarbonate Polarized: Progressive K—Plastic KA Polycarbonate KD Polarized KP Progressive K—Plastic KA		
Progressive K.—Plastic KA High Index Plastic 1.66/1.67 KH Photochromic PP 1.67 High Index Plastic Sensity: Progressive K.—Plastic KA High Index Plastic 1.66/1.67 KH Photochromic PP 1.67 High Index Plastic Polarized: Progressive K.—Plastic KA High Index Plastic Polarized: Progressive K.—Plastic KA High Index Plastic 1.66/1.67 KH Polarized KP Polycarbonate: Progressive K.—Plastic KA Polycarbonate Transitions Signature GEN 8 / XTR Active: Progressive K.—Plastic KA Polycarbonate Transitions Signature GEN 8 / XTR Active: Progressive K.—Plastic KA Polycarbonate Foliatic KA Polycarbonate Foliatic KA Polycarbonate KD Polycarbonate KD Photochromic PP Polycarbonate Sensity: Progressive K.—Plastic KA Polycarbonate KD Photochromic PP Polycarbonate Transitions Vantage: Progressive K.—Plastic KA Polycarbonate KD Polorized KP Photochromic PP Polycarbonate Foliatic KA Polycarbonate KD Polarized KP Photochromic PP Polycarbonate Polarized: Progressive K.—Plastic KA Polycarbonate KD Polarized KP Progressive K.—Plastic KA Polycarbonate Foliatic KA Polycarbonate RO Polycarbonate RO Polarized KP Progressive K.—Plastic KA Polycarbonate KD Polarized KP Progressive K.—Plastic KA Progressive K.—Plastic KA Progressive K.—Plastic KA Polycarbonate KD Polarized KP		
High Index Plastic 1.66/1.67 Photochromic PP 1.67 High Index Plastic Sensity: Progressive K—Plastic KA High Index Plastic 1.66/1.67 KH Photochromic PP 1.67 High Index Plastic Polarized: Progressive K—Plastic Polarized: Progressive K—Plastic KA High Index Plastic 1.66/1.67 KH Polarized KP Polycarbonate: Progressive K—Plastic KA Polycarbonate Transitions Signature GEN 8 / XTRActive: Progressive K—Plastic KA Polycarbonate KD Photochromic PP Polycarbonate Sensity: Progressive K—Plastic KA Polycarbonate Flastic KA Polycarbonate Frogressive K—Plastic KA Polycarbonate KD Photochromic PP Polycarbonate Transitions Vantage: Progressive K—Plastic KA Polycarbonate KD Photochromic PP Polycarbonate Transitions Vantage: Progressive K—Plastic KA Polycarbonate KD Polarized KP Photochromic PP Polycarbonate Flastic KA Polycarbonate KD Polarized KP Photochromic PP Polycarbonate NG Polycarbonate KA Polycarb		
High Index Plastic 1.66/1.67 KH Photochromic PP 1.67 High Index Plastic Sensity: Progressive K—Plastic KA High Index Plastic 1.66/1.67 KH Photochromic PP 1.67 High Index Plastic Polarized: Progressive K—Plastic KA High Index Plastic 1.66/1.67 KH Polarized KP Polarized KP Polycarbonate: Progressive K—Plastic KA High Index Plastic 1.66/1.67 KH Polarized KP Polycarbonate KD Progressive K—Plastic KA Polycarbonate KD Photochromic PP P Polycarbonate KD Polarized KP Progressive K—Plastic KA Pr	Progressive K—Plastic	
Protochromic PP 1.67 High Index Plastic Sensity: Progressive K—Plastic KA High Index Plastic 1.66/1.67 KH Photochromic PP 1.67 High Index Plastic Polarized: Progressive K—Plastic KA High Index Plastic 1.66/1.67 KH Polarized KP Polycarbonate: Progressive K—Plastic KA Polycarbonate Transitions Signature GEN 8 / XTRActive: Progressive K—Plastic KA Polycarbonate KD Polycarbonate KD Polycarbonate KD Polycarbonate KA Polycarbonate KA Polycarbonate KA Polycarbonate KA Polycarbonate KA Polycarbonate Sensity: Progressive K—Plastic KA Polycarbonate		KH
1.67 High Index Plastic Sensity: Progressive K—Plastic KA High Index Plastic 1.66/1.67 KH Photochromic PP 1.67 High Index Plastic Polarized: Progressive K—Plastic KA High Index Plastic 1.66/1.67 KH Polarized KP Polycarbonate: Progressive K—Plastic KA Polycarbonate KD Polycarbonate Transitions Signature GEN 8 / XTRActive: Progressive K—Plastic KA Polycarbonate KD Polycarbonate Sensity: Progressive K—Plastic KA Polycarbonate KD Polycarbonate Sensity: Progressive K—Plastic KA Polycarbonate KD Photochromic PP Polycarbonate KD Photochromic KA Polycarbonate KD Photochromic PP Polycarbonate KD Photochromic PP Polycarbonate Transitions Vantage: Progressive K—Plastic KA Polycarbonate KD Polarized KP Photochromic PP Polycarbonate KA Polycarbonate KD Polycarbonate KD Polycarbonate KD Polycarbonate KD Polycarbonate KA Polycarbonat		PP
Progressive K—Plastic KA High Index Plastic 1.66/1.67 KH Photochromic PP 1.67 High Index Plastic Polarized: Progressive K—Plastic KA High Index Plastic 1.66/1.67 KH Polarized KP Polycarbonate: Progressive K—Plastic KA Polycarbonate KD Polycarbonate Transitions Signature GEN 8 / XTR Active: Progressive K—Plastic KA Polycarbonate KD Polycarbonate KD Polycarbonate KD Polycarbonate KD Polycarbonate KD Polycarbonate KD Polycarbonate KD Photochromic PP Polycarbonate Sensity: Progressive K—Plastic KA Polycarbonate KD Photochromic PP Polycarbonate KD Photochromic KA Polycarbonate KD Photochromic PP Polycarbonate Transitions Vantage: Progressive K—Plastic KA Polycarbonate KD Polarized KP Photochromic PP Polycarbonate RO Polarized KP Photochromic RA Polycarbonate Folarized: Progressive K—Plastic KA Polycarbonate Folarized: Progressive K—Plastic KA Polycarbonate KD Polarized KP Polycarbonate KD Polarized KP Progressive K—Plastic KA Polycarbonate KD Polarized KP Trivex: Progressive K—Plastic KA		
High Index Plastic 1.66/1.67 KH Photochromic PP 1.67 High Index Plastic Polarized: Progressive K—Plastic KA High Index Plastic 1.66/1.67 KH Polarized KP Polycarbonate: Progressive K—Plastic KA Polycarbonate KD Polycarbonate Transitions Signature GEN 8 / XTRActive: Progressive K—Plastic KA Polycarbonate KD Photochromic PP Polycarbonate Sensity: Progressive K—Plastic KA Polycarbonate Sensity: Progressive K—Plastic KA Polycarbonate KD Photochromic PP Polycarbonate Sensity: Progressive K—Plastic KA Polycarbonate KD Photochromic PP Polycarbonate Transitions Vantage: Progressive K—Plastic KA Polycarbonate KD Photochromic PP Polycarbonate Transitions Vantage: Progressive K—Plastic KA Polycarbonate KD Polarized	1.67 High Index Plastic Sensity:	
High Index Plastic 1.66/1.67 Photochromic PP 1.67 High Index Plastic Polarized: Progressive K—Plastic Polycarbonate: Progressive K—Plastic Polycarbonate Transitions Signature GEN 8 / XTR Active: Progressive K—Plastic Polycarbonate KD Polycarbonate Folarized Progressive K—Plastic Progressive K—Plastic Progressive K—Plastic Progressive K—Plastic Progressive K—Plastic Polycarbonate Polycarbonate Polycarbonate Sensity: Progressive K—Plastic Progressive K—Plastic Progressive K—Plastic RA Polycarbonate KD Photochromic PP Polycarbonate Transitions Vantage: Progressive K—Plastic Progressive K—Plastic RA Polycarbonate Fransitions Vantage: Progressive K—Plastic Progressive K—Plastic RA Polycarbonate RD Polarized RD Polarized RD Polycarbonate Polarized: Progressive K—Plastic RA Polycarbonate RD Polarized RD RD RD RA		KA
Photochromic PP 1.67 High Index Plastic Polarized: Progressive K—Plastic KA High Index Plastic 1.66/1.67 KH Polarized KP Polycarbonate: Progressive K—Plastic KA Polycarbonate Transitions Signature GEN 8 / XTR Active: Progressive K—Plastic KA Polycarbonate KD Photochromic PP Polycarbonate Sensity: Progressive K—Plastic KA Polycarbonate Sensity: Progressive K—Plastic KA Polycarbonate FP Polycarbonate KD Photochromic PP Polycarbonate KD Photochromic PP Polycarbonate Transitions Vantage: Progressive K—Plastic KA Polycarbonate Transitions Vantage: Progressive K—Plastic KA Polycarbonate KD Polarized KP Photochromic PP Polycarbonate KD Polycarbonate KD Polycarbonate KD Polycarbonate KD Polycarbonate KD Polycarbonate KD Polycarbonate Polarized: Progressive K—Plastic KA Polycarbonate KD Polarized KP Progressive K—Plastic KA Polycarbonate Polarized: Progressive K—Plastic KA Polycarbonate KD Polarized KP Progressive K—Plastic KA Polycarbonate KD Polarized KP Trivex: Progressive K—Plastic KA		KH
1.67 High Index Plastic Polarized: Progressive K—Plastic KA High Index Plastic 1.66/1.67 KH Polarized KP Polycarbonate: Progressive K—Plastic KA Polycarbonate Transitions Signature GEN 8 / XTRActive: Progressive K—Plastic KA Polycarbonate KD Polycarbonate KD Photochromic PP Polycarbonate Sensity: Progressive K—Plastic KA Polycarbonate WD Photochromic PP Polycarbonate Sensity: Progressive K—Plastic KA Polycarbonate KD Photochromic PP Polycarbonate KD Photochromic PP Polycarbonate Transitions Vantage: Progressive K—Plastic KA Polycarbonate KD Polarized KD Polarized KP Photochromic PP Polycarbonate Polarized: Progressive K—Plastic KA Polycarbonate NC Polycarbonate Polarized: Progressive K—Plastic KA Polycarbonate Polarized: Progressive K—Plastic KA Polycarbonate NC Polarized KD Polarized KD Polarized KD Polarized KA Polycarbonate NC Polarized KA Polycarbonate NC Polarized KD		
Progressive K—Plastic KA High Index Plastic 1.66/1.67 KH Polarized KP Polycarbonate: Progressive K—Plastic KA Polycarbonate Transitions Signature GEN 8 / XTRActive: Progressive K—Plastic KA Polycarbonate KD Photochromic PP Polycarbonate Sensity: Progressive K—Plastic KA Polycarbonate KD Photochromic PP Polycarbonate Sensity: Progressive K—Plastic KA Polycarbonate KD Photochromic PP Polycarbonate KD Photochromic PP Polycarbonate Transitions Vantage: Progressive K—Plastic KA Polycarbonate KD Polycarbonate KA		• •
High Index Plastic 1.66/1.67 KH Polarized KP Polycarbonate: Progressive K—Plastic KA Polycarbonate Transitions Signature GEN 8 / XTR Active: Progressive K—Plastic KA Polycarbonate KD Photochromic PP Polycarbonate Sensity: Progressive K—Plastic KA Polycarbonate KD Photochromic PP Polycarbonate Sensity: Progressive K—Plastic KA Polycarbonate KD Photochromic PP Polycarbonate KD Photochromic PP Polycarbonate Transitions Vantage: Progressive K—Plastic KA Polycarbonate Transitions Vantage: Progressive K—Plastic KA Polycarbonate KD Polarized KP Photochromic PP Polycarbonate Polarized: Progressive K—Plastic KA Polycarbonate Polarized: Progressive K—Plastic KA Polycarbonate Folarized: Progressive K—Plastic KA Polycarbonate KD Polarized KP Progressive K—Plastic KA	1.67 High Index Plastic Polarized:	
High Index Plastic 1.66/1.67 Polarized Polycarbonate: Progressive K—Plastic Polycarbonate Transitions Signature GEN 8 / XTR Active: Progressive K—Plastic Polycarbonate KD Photochromic Polycarbonate Sensity: Progressive K—Plastic Progressive K—Plastic Progressive K—Plastic Polycarbonate Sensity: Progressive K—Plastic Photochromic PP Polycarbonate KD Photochromic PP Polycarbonate KD Photochromic PP Polycarbonate Transitions Vantage: Progressive K—Plastic KA Polycarbonate KD Polycarbonate KD Polycarbonate KD Polycarbonate KD Polycarbonate KD Polycarbonate NG Polycarbonate Polarized: Progressive K—Plastic KA Polycarbonate Polarized: Progressive K—Plastic KA Polycarbonate KD Polarized KP	Progressive K—Plastic	KA
Polycarbonate: Progressive K—Plastic KA Polycarbonate Transitions Signature GEN 8 / XTR Active: Progressive K—Plastic KA Polycarbonate KD Photochromic PP Polycarbonate Sensity: Progressive K—Plastic KA Polycarbonate KD Photochromic PP Polycarbonate KD Photochromic PP Polycarbonate KD Photochromic KA Polycarbonate KD Photochromic PP Polycarbonate Transitions Vantage: Progressive K—Plastic KA Polycarbonate KD Polarized KD Photochromic PP Polycarbonate Transitions Vantage: Progressive K—Plastic KA Polycarbonate KD Polarized KP Photochromic PP Polycarbonate Polarized: Progressive K—Plastic KA Polycarbonate WB Polarized KD Polarized KA Polycarbonate KD Polarized KD Polarized KA		KH
Polycarbonate: Progressive K—Plastic KA Polycarbonate Transitions Signature GEN 8 / XTRActive: Progressive K—Plastic KA Polycarbonate KD Photochromic PP Polycarbonate Sensity: Progressive K—Plastic KA Polycarbonate WD Photochromic PP Polycarbonate Sensity: Progressive K—Plastic KA Polycarbonate KD Photochromic PP Polycarbonate Transitions Vantage: Progressive K—Plastic KA Polycarbonate KD Polarized KD Photochromic PP Polycarbonate KD Photochromic PP Polycarbonate KD Polarized KP Photochromic PP Trives: Progressive K—Plastic KA Polycarbonate Folarized: KA Polycarbonate Folarized: KA Polycarbonate KD Polycarbonate KD Polarized KP Rogressive K—Plastic KA RA		
Progressive K—Plastic Polycarbonate KD Polycarbonate Transitions Signature GEN 8 / XTR Active: Progressive K—Plastic KA Polycarbonate KD Photochromic PP Polycarbonate Sensity: Progressive K—Plastic KA Polycarbonate WD Photochromic PP Polycarbonate Transitions Vantage: Progressive K—Plastic KA Polycarbonate Transitions Vantage: Progressive K—Plastic KA Polycarbonate KD Polarized KD Photochromic PP Polycarbonate Polarized: Progressive K—Plastic KA Polycarbonate FOlarized: Progressive K—Plastic KA Polycarbonate FOlarized: Progressive K—Plastic KA Polycarbonate FOlarized: Progressive K—Plastic KA Polycarbonate KD Polarized KD Polarized KD Polarized KD Polarized KD Polarized KD		
Polycarbonate Transitions Signature GEN 8 / XTRActive: Progressive K—Plastic KA Polycarbonate KD Photochromic PP Polycarbonate Sensity: Progressive K—Plastic KA Polycarbonate KD Photochromic PP Polycarbonate KD Photochromic PP Polycarbonate Transitions Vantage: Progressive K—Plastic KA Polycarbonate KD Polycarbonate KD Polycarbonate KD Polycarbonate KD Polycarbonate KD Polarized KP Photochromic PP Polycarbonate Polarized: Progressive K—Plastic KA Polycarbonate Folarized: Progressive K—Plastic KA Polycarbonate KD Polarized KD	Polycarbonate:	
Polycarbonate Transitions Signature GEN 8 / XTRActive: Progressive K—Plastic KA Polycarbonate KD Photochromic PP Polycarbonate Sensity: Progressive K—Plastic KA Polycarbonate KD Photochromic PP Polycarbonate Transitions Vantage: Progressive K—Plastic KA Polycarbonate Transitions Vantage: Progressive K—Plastic KA Polycarbonate KD Polarized KD Photochromic PP Polycarbonate KD Polarized KP Photochromic PP Polycarbonate Polarized: Progressive K—Plastic KA Polycarbonate Folarized: Progressive K—Plastic KA Polycarbonate KD Polarized KA	Progressive K—Plastic	KA
Polycarbonate Transitions Signature GEN 8 / XTRActive: Progressive K—Plastic KA Polycarbonate KD Photochromic PP Polycarbonate Sensity: Progressive K—Plastic KA Polycarbonate KD Photochromic PP Polycarbonate Transitions Vantage: Progressive K—Plastic KA Polycarbonate KD Polycarbonate KD Polycarbonate KD Polycarbonate KD Polycarbonate KD Polarized KP Photochromic PP Polycarbonate Polarized: Progressive K—Plastic KA Polycarbonate Folarized: Progressive K—Plastic KA Polycarbonate KD Polarized KD Polarized KD Polarized KA Polycarbonate KD Polarized KD Polarized KD Polarized KD Polarized KD Polarized KA		KD
8 / XTRActive: Progressive K—Plastic KA Polycarbonate Photochromic PP Polycarbonate Sensity: Progressive K—Plastic KA Polycarbonate KD Photochromic PP Polycarbonate KD Photochromic PP Polycarbonate Transitions Vantage: Progressive K—Plastic KA Polycarbonate KD Polycarbonate KD Polycarbonate KD Polycarbonate KD Polycarbonate KD Polycarbonate KD Polycarbonate KP Photochromic PP Polycarbonate Polarized: Progressive K—Plastic KA Polycarbonate KD		
Progressive K—Plastic Polycarbonate Photochromic Polycarbonate Sensity: Progressive K—Plastic Polycarbonate Photochromic Polycarbonate Photochromic PP Polycarbonate Transitions Vantage: Progressive K—Plastic Polycarbonate Polarized Polarized Photochromic PP Polycarbonate Polarized: Progressive K—Plastic KA Polycarbonate Polarized: Progressive K—Plastic KA Polycarbonate Polarized: Progressive K—Plastic KA Polycarbonate KD Polarized KC RO	_	
Polycarbonate Plastic KA Polycarbonate Sensity: Progressive K—Plastic KA Polycarbonate Transitions Vantage: Progressive K—Plastic KA Polycarbonate Transitions Vantage: Progressive K—Plastic KA Polycarbonate KD Polarized KP Photochromic PP Polycarbonate Polarized: Progressive K—Plastic KA Polycarbonate Polarized: Progressive K—Plastic KA Polycarbonate Polarized: Progressive K—Plastic KA Polycarbonate KD Polarized KD Polarized KA Polycarbonate KD Polarized KD Polarized KP	8 / XTRActive:	
Polycarbonate Photochromic PP Polycarbonate Sensity: Progressive K—Plastic KA Polycarbonate Fensitions Vantage: Progressive K—Plastic KA Polycarbonate Transitions Vantage: Progressive K—Plastic KA Polycarbonate KD Polarized KP Photochromic PP Polycarbonate Polarized: Progressive K—Plastic KA Polycarbonate Folarized: Progressive K—Plastic KA Polycarbonate Folarized: Progressive K—Plastic KA Polycarbonate KD Polarized KP Polarized KA Polycarbonate KD RA	Progressive K—Plastic	KA
Photochromic PP Polycarbonate Sensity: Progressive K—Plastic KA Polycarbonate KD Photochromic PP Polycarbonate Transitions Vantage: Progressive K—Plastic KA Polycarbonate KD Polarized KD Photochromic PP Polycarbonate Polarized: Progressive K—Plastic KA Polycarbonate Folarized: Progressive K—Plastic KA Polycarbonate Folarized: Progressive K—Plastic KA Polycarbonate KD Polarized KP Trivex: Progressive K—Plastic KA		KD
Polycarbonate Sensity: Progressive K—Plastic KA Polycarbonate KD Photochromic PP Polycarbonate Transitions Vantage: Progressive K—Plastic KA Polycarbonate KD Polarized KP Photochromic PP Polycarbonate Polarized: Progressive K—Plastic KA Polycarbonate KD Photochromic PP Trivex: Progressive K—Plastic KA Polycarbonate KD Polarized KD Polarized KD Polarized KD Polarized KD Polarized KP		
Progressive K—Plastic KA Polycarbonate KD Photochromic PP Polycarbonate Transitions Vantage: Progressive K—Plastic KA Polycarbonate KD Polarized KP Photochromic PP Polycarbonate Polarized: Progressive K—Plastic KA Polycarbonate Folarized: Progressive K—Plastic KA Polycarbonate KD Polarized KD Polarized KA Polycarbonate KD Polarized KD Polarized KA RO	FIIOLOGIIOIIIIC	
Progressive K—Plastic KA Polycarbonate KD Photochromic PP Polycarbonate Transitions Vantage: Progressive K—Plastic KA Polycarbonate KD Polarized KP Photochromic PP Polycarbonate Polarized: Progressive K—Plastic KA Polycarbonate Folarized: Progressive K—Plastic KA Polycarbonate KD Polarized KA Polycarbonate KD Polarized KA Polycarbonate KD Polarized KA RO	Polycarbonate Sensity:	
Polycarbonate Photochromic PP Polycarbonate Transitions Vantage: Progressive K—Plastic KA Polycarbonate KD Polarized KP Photochromic PP Polycarbonate Polarized: Progressive K—Plastic KA Polycarbonate WA Polycarbonate Folarized: Progressive K—Plastic KA Polycarbonate KD Polarized KP Trivex: Progressive K—Plastic KA		KA
Photochromic PP Polycarbonate Transitions Vantage: Progressive K—Plastic KA Polycarbonate KD Polarized KP Photochromic PP Polycarbonate Polarized: Progressive K—Plastic KA Polycarbonate KD Polarized KD Progressive K—Plastic KA Polycarbonate KD Polarized KP Trivex: Progressive K—Plastic KA		
Polycarbonate Transitions Vantage: Progressive K—Plastic KA Polycarbonate KD Polarized KP Photochromic PP Polycarbonate Polarized: Progressive K—Plastic KA Polycarbonate KD Polarized KD Progressive K—Plastic KA Polycarbonate KD Polarized KP Trivex: Progressive K—Plastic KA		
Progressive K—Plastic KA Polycarbonate KD Polarized KP Photochromic PP Polycarbonate Polarized: Progressive K—Plastic KA Polycarbonate KD Polarized KD Polarized KP Trivex: Progressive K—Plastic KA		• •
Progressive K—Plastic KA Polycarbonate KD Polarized KP Photochromic PP Polycarbonate Polarized: Progressive K—Plastic KA Polycarbonate KD Polarized KD Polarized KP Trivex: Progressive K—Plastic KA	Polycarbonate Transitions Vantage:	
Polycarbonate KD Polarized KP Photochromic PP Polycarbonate Polarized: Progressive K—Plastic KA Polycarbonate KD Polarized KP Trivex: Progressive K—Plastic KA		KA
Polarized KP Photochromic PP Polycarbonate Polarized: Progressive K—Plastic KA Polycarbonate KD Polarized KP Trivex: Progressive K—Plastic KA		
Photochromic PP Polycarbonate Polarized: Progressive K—Plastic KA Polycarbonate KD Polarized KP Trivex: Progressive K—Plastic KA		
Polycarbonate Polarized: Progressive K—Plastic KA Polycarbonate KD Polarized KP Trivex: Progressive K—Plastic KA		
Progressive K—Plastic KA Polycarbonate KD Polarized KP Trivex: Progressive K—Plastic KA	Photochromic	ГГ
Progressive K—Plastic KA Polycarbonate KD Polarized KP Trivex: Progressive K—Plastic KA	Polycarbonate Polarized:	
Polycarbonate KD Polarized KP Trivex: Progressive K—Plastic KA		KA
Polarized KP Trivex: Progressive K—Plastic KA		
Trivex: Progressive K—Plastic KA		
Progressive K—Plastic KA	Polarized	rr
Progressive K—Plastic KA	Trivex:	
· · · 3 · · · · · · · · · · · · · · · · · · ·		KA
Fightingex Plastic 1.55-1.60/Trivex ND		
	High index Plastic 1.55-1.60/Trivex	ועט

	Trivex Transitions Signature / XTRActive: Progressive K—Plastic High Index Plastic 1.53-1.60/Trivex Photochromic	KA KB PP	
	Trivex Sensity / Sensity Dark: Progressive K—Plastic High Index Plastic 1.53-1.60/Trivex Photochromic	KA KB PP	
	Trivex Transitions Vantage: Progressive K—Plastic High Index Plastic 1.53-1.60/Trivex Polarized Photochromic	KA KB KP PP	
	Trivex Polarized: Progressive K—Plastic High Index Plastic 1.53-1.60/Trivex Polarized	KA KB KP	
AO-XT166 (SOLA)	Aspheric 1.66 High Index Plastic: High Index Plastic 1.66/1.67	АН	LC
Aris (X-Cel)	Trivex SV, RD24, FT28, FT35, 7x28, 8x35: High Index Plastic 1.53-1.60/Trivex	AB	LC
	Trivex SV, RD24, FT28, FT35, 7x28 Transitions Signature:	ΛR	LC
	Photochromic	PP	
	Trivex SV Transitions XTRActive: High Index Plastic 1.53-1.60/Trivex Photochromic	AB PP	LC
	Trivex Double D28: High Index Plastic 1.53-1.60/Trivex Occupational Lens—Plastic – no charge to the patient for the occupational portion of the lens.	AB	LC
	Trivex FT35: High Index Plastic 1.53-1.60/Trivex Photochromic	AB PP	LC
Armorx EZst (VisionCraft Optical Dimensions)	Anti-Reflective Coating C	QT	LC
Armorx Sun (VisionCraft Optical Dimensions)	Anti-Reflective Coating C	QT	LC
HOYA Array VL (Hoya)	1.50 Plastic: Progressive F—Plastic	FA	
	1.50 Plastic Transitions Signature GEN 8 / XTRActive:	ΓΛ.	
	Photochromic	PP	
	1.50 Plastic Sensity / Sensity Dark: Progressive F—Plastic	FA	
(VisionCraft Optical Dimensions) Armorx Sun (VisionCraft Optical Dimensions)	Trivex SV, RD24, FT28, FT35, 7x28 Transitions Signature: High Index Plastic 1.53-1.60/Trivex Photochromic Trivex SV Transitions XTRActive: High Index Plastic 1.53-1.60/Trivex Photochromic Trivex Double D28: High Index Plastic 1.53-1.60/Trivex Occupational Lens—Plastic – no charge to the patient for the occupational portion of the lens. Trivex FT35: High Index Plastic 1.53-1.60/Trivex Photochromic Anti-Reflective Coating C 1.50 Plastic: Progressive F—Plastic 1.50 Plastic Transitions Signature GEN 8 / XTRActive: Progressive F—Plastic Photochromic 1.50 Plastic Sensity / Sensity Dark:	AB PP AB PP AB AB PP QT QT FA PP	LC LC

4 FO Digetic Transitions Venters	
1.50 Plastic Transitions Vantage:	E 4
Progressive F—Plastic	FA
Polarized	FP
Photochromic	PP
1.50 Plastic Polarized:	
Progressive F—Plastic	FA
Polarized	FP
	1.1
1.56 BluTech Indoor:	
Progressive F—Plastic	FA
High Index Plastic 1.53-1.60/Trivex	FB
Plastic Dyes - Solid Color (Except Pink I & II)	MN
, , ,	
1.56 BluTech Outoor:	Ε.Δ.
Progressive F—Plastic	FA
High Index Plastic 1.53-1.60/Trivex	FB
Polarized	FP
Plastic Dyes - Solid Color (Except Pink I & II)	MN
1.60 High Index Plastic Transitions	
Signature:	Ε Λ
Progressive F—Plastic	FA
High Index Plastic 1.53-1.60/Trivex	FB
Photochromic	PP
1.60 High Index Plastic Sensity / Sensity	
Dark:	Γ.
Progressive F—Plastic	FA
High Index Plastic 1.53-1.60/Trivex	FB
Photochromic	PP
1.67 High Index Plastic:	
	FA
Progressive F—Plastic	
High Index Plastic 1.66/1.67	FH
1.67 High Index Plastic Transitions	
Signature GEN 8 / XTRActive:	
Progressive F—Plastic	FA
	FH
High Index Plastic 1.66/1.67	PP
Photochromic	
1.67 High Index Plastic Sensity / Sensity	
Dark:	
Progressive F—Plastic	FA
High Index Plastic 1.66/1.67	FH
Photochromic	PP
1.67 High Index Plastic Polarized:	
Progressive F—Plastic	FA
High Index Plastic 1.66/1.67	FH
Polarized	FP
1.70 High Index Plastic:	E.A.
Progressive F—Plastic	FA
High Index Plastic 1.70 & Above	FJ
Polycarbonate:	
	FA
Progressive F—Plastic	
Polycarbonate	FD

	Polycarbonate Transitions Signature GEN	1
	8 / XTRActive:	
	Progressive F—Plastic	FA
	Polycarbonate	FD
	Photochromic	PP
		• •
	Polycarbonate Sensity / Sensity Dark:	E 4
	Progressive F—Plastic	FA
	Polycarbonate	FD
	Photochromic	PP
	Polycarbonate Transitions Vantage:	
	Progressive F—Plastic	FA
	Polycarbonate	FD
	Polarized	FP
	Photochromic	PP
	Polycarbonate Polarized:	
	Progressive O—Plastic	FA
	Polycarbonate	FD
	Polarized	FP
	Trivex:	
	Progressive O—Plastic	FA
	High Index Plastic 1.53-1.60/Trivex	FB
		10
	Trivex Transitions Signature / XTRActive:	FA
	Progressive O—Plastic	FB
	High Index Plastic 1.53-1.60/Trivex	PP
	Photochromic	FF
	Trivex Sensity / Sensity Dark:	
	Progressive O—Plastic	FA
	High Index Plastic 1.53-1.60/Trivex	FB
	Photochromic	PP
	Trivex Transitions Vantage:	
	Progressive O—Plastic	FA
	High Index Plastic 1.53-1.60/Trivex	FB
	Polarized	FP
	Photochromic	PP
	Trivex Polarized:	
	Progressive O—Plastic	FA
	High Index Plastic 1.53-1.60/Trivex	FB
	Polarized	FP
HOYA Array Wrap VL	1.50 Plastic:	
(Hoya)	Progressive F—Plastic	FA
()		
	1.50 Plastic Transitions Signature GEN 8 / XTRActive:	
		FA
	Progressive F—Plastic Photochromic	PP
		• •
	1.50 Plastic Sensity / Sensity Dark:	
	Progressive F—Plastic	FA
	Photochromic	PP
	1.50 Plastic Transitions Vantage:	
	Progressive F—Plastic	FA
	Polarized	FP
	Photochromic	PP
i e e e e e e e e e e e e e e e e e e e	1	

4 FO Disetic Delevised.	
1.50 Plastic Polarized:	ΕΛ.
Progressive F—Plastic	FA
Polarized	FP
1.56 BluTech Indoor:	
Progressive F—Plastic	FA
	FB
High Index Plastic 1.53-1.60/Trivex	MN
Plastic Dyes - Solid Color (Except Pink I & II)	IVIIN
1.56 BluTech Outoor:	
Progressive F—Plastic	FA
High Index Plastic 1.53-1.60/Trivex	FB
Polarized	FP
	MN
Plastic Dyes - Solid Color (Except Pink I & II)	IVIIN
1.60 High Index Plastic:	
Progressive F—Plastic	FA
High Index Plastic 1.53-1.60/Trivex	FB
	. –
1.60 High Index Plastic Transitions	
Signature:	
Progressive F—Plastic	FA
High Index Plastic 1.53-1.60/Trivex	FB
Photochromic	PP
	• •
1.60 High Index Plastic Sensity / Sensity	
Dark:	
Progressive F—Plastic	FA
	FB
High Index Plastic 1.53-1.60/Trivex	PP
Photochromic	ГГ
1.67 High Index Plastic:	
Progressive F—Plastic	FA
High Index Plastic 1.66/1.67	FH
Trigit index t lastic 1.00/1.07	
1.67 High Index Plastic Transitions	
_	
Signature GEN 8 / XTRActive:	FA
Signature GEN 8 / XTRActive: Progressive F—Plastic	
Signature GEN 8 / XTRActive: Progressive F—Plastic High Index Plastic 1.66/1.67	FH
Signature GEN 8 / XTRActive: Progressive F—Plastic High Index Plastic 1.66/1.67 Photochromic	
Signature GEN 8 / XTRActive: Progressive F—Plastic High Index Plastic 1.66/1.67	FH
Signature GEN 8 / XTRActive: Progressive F—Plastic High Index Plastic 1.66/1.67 Photochromic 1.67 High Index Plastic Sensity / Sensity	FH
Signature GEN 8 / XTRActive: Progressive F—Plastic High Index Plastic 1.66/1.67 Photochromic 1.67 High Index Plastic Sensity / Sensity Dark:	FH
Signature GEN 8 / XTRActive: Progressive F—Plastic High Index Plastic 1.66/1.67 Photochromic 1.67 High Index Plastic Sensity / Sensity Dark: Progressive F—Plastic	FH PP FA
Signature GEN 8 / XTRActive: Progressive F—Plastic High Index Plastic 1.66/1.67 Photochromic 1.67 High Index Plastic Sensity / Sensity Dark: Progressive F—Plastic High Index Plastic 1.66/1.67	FH PP FA FH
Signature GEN 8 / XTRActive: Progressive F—Plastic High Index Plastic 1.66/1.67 Photochromic 1.67 High Index Plastic Sensity / Sensity Dark: Progressive F—Plastic High Index Plastic 1.66/1.67 Photochromic	FH PP FA
Signature GEN 8 / XTRActive: Progressive F—Plastic High Index Plastic 1.66/1.67 Photochromic 1.67 High Index Plastic Sensity / Sensity Dark: Progressive F—Plastic High Index Plastic 1.66/1.67	FH PP FA FH
Signature GEN 8 / XTRActive: Progressive F—Plastic High Index Plastic 1.66/1.67 Photochromic 1.67 High Index Plastic Sensity / Sensity Dark: Progressive F—Plastic High Index Plastic 1.66/1.67 Photochromic 1.67 High Index Plastic Polarized:	FH PP FA FH
Signature GEN 8 / XTRActive: Progressive F—Plastic High Index Plastic 1.66/1.67 Photochromic 1.67 High Index Plastic Sensity / Sensity Dark: Progressive F—Plastic High Index Plastic 1.66/1.67 Photochromic 1.67 High Index Plastic Polarized: Progressive F—Plastic	FH PP FA FH PP
Signature GEN 8 / XTRActive: Progressive F—Plastic High Index Plastic 1.66/1.67 Photochromic 1.67 High Index Plastic Sensity / Sensity Dark: Progressive F—Plastic High Index Plastic 1.66/1.67 Photochromic 1.67 High Index Plastic Polarized: Progressive F—Plastic High Index Plastic 1.66/1.67	FH PP FA FH PP
Signature GEN 8 / XTRActive: Progressive F—Plastic High Index Plastic 1.66/1.67 Photochromic 1.67 High Index Plastic Sensity / Sensity Dark: Progressive F—Plastic High Index Plastic 1.66/1.67 Photochromic 1.67 High Index Plastic Polarized: Progressive F—Plastic High Index Plastic 1.66/1.67 Polarized	FH PP FA FH PP
Signature GEN 8 / XTRActive: Progressive F—Plastic High Index Plastic 1.66/1.67 Photochromic 1.67 High Index Plastic Sensity / Sensity Dark: Progressive F—Plastic High Index Plastic 1.66/1.67 Photochromic 1.67 High Index Plastic Polarized: Progressive F—Plastic High Index Plastic 1.66/1.67	FH PP FA FH PP FA FH FP
Signature GEN 8 / XTRActive: Progressive F—Plastic High Index Plastic 1.66/1.67 Photochromic 1.67 High Index Plastic Sensity / Sensity Dark: Progressive F—Plastic High Index Plastic 1.66/1.67 Photochromic 1.67 High Index Plastic Polarized: Progressive F—Plastic High Index Plastic 1.66/1.67 Polarized	FH PP FA FH PP
Signature GEN 8 / XTRActive: Progressive F—Plastic High Index Plastic 1.66/1.67 Photochromic 1.67 High Index Plastic Sensity / Sensity Dark: Progressive F—Plastic High Index Plastic 1.66/1.67 Photochromic 1.67 High Index Plastic Polarized: Progressive F—Plastic High Index Plastic 1.66/1.67 Polarized Polycarbonate: Progressive F—Plastic	FH PP FA FH PP FA FH FP
Signature GEN 8 / XTRActive: Progressive F—Plastic High Index Plastic 1.66/1.67 Photochromic 1.67 High Index Plastic Sensity / Sensity Dark: Progressive F—Plastic High Index Plastic 1.66/1.67 Photochromic 1.67 High Index Plastic Polarized: Progressive F—Plastic High Index Plastic 1.66/1.67 Polarized Polycarbonate: Progressive F—Plastic Polycarbonate	FH PP FA FH FP FA
Signature GEN 8 / XTRActive: Progressive F—Plastic High Index Plastic 1.66/1.67 Photochromic 1.67 High Index Plastic Sensity / Sensity Dark: Progressive F—Plastic High Index Plastic 1.66/1.67 Photochromic 1.67 High Index Plastic Polarized: Progressive F—Plastic High Index Plastic 1.66/1.67 Polarized Polycarbonate: Progressive F—Plastic Polycarbonate Polycarbonate Transitions Signature GEN	FH PP FA FH FP FA
Signature GEN 8 / XTRActive: Progressive F—Plastic High Index Plastic 1.66/1.67 Photochromic 1.67 High Index Plastic Sensity / Sensity Dark: Progressive F—Plastic High Index Plastic 1.66/1.67 Photochromic 1.67 High Index Plastic Polarized: Progressive F—Plastic High Index Plastic 1.66/1.67 Polarized Polycarbonate: Progressive F—Plastic Polycarbonate	FH PP FA FH FP FA FH FP
Signature GEN 8 / XTRActive: Progressive F—Plastic High Index Plastic 1.66/1.67 Photochromic 1.67 High Index Plastic Sensity / Sensity Dark: Progressive F—Plastic High Index Plastic 1.66/1.67 Photochromic 1.67 High Index Plastic Polarized: Progressive F—Plastic High Index Plastic 1.66/1.67 Polarized Polycarbonate: Progressive F—Plastic Polycarbonate Polycarbonate Transitions Signature GEN 8 / XTRActive:	FH PP FA FH FP FA FD FA
Signature GEN 8 / XTRActive: Progressive F—Plastic High Index Plastic 1.66/1.67 Photochromic 1.67 High Index Plastic Sensity / Sensity Dark: Progressive F—Plastic High Index Plastic 1.66/1.67 Photochromic 1.67 High Index Plastic Polarized: Progressive F—Plastic High Index Plastic 1.66/1.67 Polarized Polycarbonate: Progressive F—Plastic Polycarbonate Polycarbonate Transitions Signature GEN 8 / XTRActive: Progressive F—Plastic	FH PP FA FH FP FA FH FP
Signature GEN 8 / XTRActive: Progressive F—Plastic High Index Plastic 1.66/1.67 Photochromic 1.67 High Index Plastic Sensity / Sensity Dark: Progressive F—Plastic High Index Plastic 1.66/1.67 Photochromic 1.67 High Index Plastic Polarized: Progressive F—Plastic High Index Plastic 1.66/1.67 Polarized Polycarbonate: Progressive F—Plastic Polycarbonate Polycarbonate Transitions Signature GEN 8 / XTRActive:	FH PP FA FH FP FA FD FA

	Polycarbonate Sensity / Sensity Dark:	
		FA
	Progressive F—Plastic	
	Polycarbonate	FD
	Photochromic	PP
	Polycarbonate Transitions Vantage:	
	Progressive F—Plastic	FA
		FD
	Polycarbonate	
	Polarized	FP
	Photochromic	PP
	Polycarbonate Polarized:	
	Progressive F—Plastic	FA
	Polycarbonate	FD
		FP
	Polarized	FF
	Trivex:	
	Progressive F—Plastic	FA
	High Index Plastic 1.53-1.60/Trivex	FB
		· -
	Trivex Transitions Signature / XTRActive:	
	Progressive F—Plastic	FA
	High Index Plastic 1.53-1.60/Trivex	FB
	Photochromic	PP
	Trivex Sensity / Sensity Dark:	FA
	Progressive F—Plastic	
	High Index Plastic 1.53-1.60/Trivex	FB
	Photochromic	PP
	Trivex Transitions Vantage:	
	Progressive F—Plastic	FA
		FB
	High Index Plastic 1.53-1.60/Trivex	FP
	Polarized	
	Photochromic	PP
	Trivex Polarized:	
	Progressive F—Plastic	FA
	High Index Plastic 1.53-1.60/Trivex	FB
	_ -	FP
	Polarized	
Array 2 Wrap 11, 13,	1.50 Plastic:	
15, 17, VL (Hoya)	Progressive O—Plastic	OA
' ' ' ' ' ' ' ' ' ' ' ' ' ' ' ' ' ' '	1.50 Plastic Transitions Signature GEN 8 /	
	XTRActive:	04
	Progressive O—Plastic	OA
	Photochromic	PP
	1.50 Plastic Sensity / Sensity Dark:	
	Progressive O—Plastic	OA
	Photochromic	PP
		1.1
	1.50 Plastic Polarized:	
	Progressive O—Plastic	OA
	Polarized	OP
	1.56 BluTech Indoor:	
	Progressive O—Plastic	OA
	High Index Plastic 1.53-1.60/Trivex	OB
	Plastic Dyes - Solid Color (Except Pink I & II)	MN
	1.60 High Index Plastic:	
		OA
	Progressive O—Plastic	OB
	High Index Plastic 1.53-1.60/Trivex	OB

	4.00 U. L. L. Divida Tarada	
	1.60 High Index Plastic Transitions	
	Signature:	
	Progressive O—Plastic	OA
	High Index Plastic 1.53-1.60/Trivex	OB
	Photochromic	PP
	4 CO High Index Blockic Consists	
	1.60 High Index Plastic Sensity:	O.A.
	Progressive O—Plastic	OA
	High Index Plastic 1.53-1.60/Trivex	OB
	Photochromic	PP
	1.67 High Index Plastic:	
	Progressive O—Plastic	OA
	High Index Plastic 1.66/1.67	OH
		311
	1.67 High Index Plastic Sensity / Sensity	
	Dark:	
	Progressive O—Plastic	OA
	High Index Plastic 1.66/1.67	OH
	Photochromic	PP
	1.67 High Index Plastic Transitions	
	Signature GEN 8 / XTRActive:	
	Progressive O—Plastic	OA
	High Index Plastic 1.66/1.67	OH
	Photochromic	PP
	1.67 High Index Plastic Polarized:	
		OA
	Progressive O—Plastic	OH
	High Index Plastic 1.66/1.67	
	Polarized	OP
	1.70 High Index Plastic:	
	Progressive O—Plastic	OA
	High Index Plastic 1.70 & Above	OJ
	1.74 High Index Plastic:	O 4
	Progressive O—Plastic	OA
	High Index Plastic 1.70 & Above	OJ
	Polycarbonate:	
	Progressive O—Plastic	OA
	-	OD
	Polycarbonate	
	Polycarbonate Sensity / Sensity Dark:	
	Progressive O—Plastic	OA
	Polycarbonate	OD
	Photochromic	PP
	Polycarbonate Transitions Signature GEN	
	8 / XTRActive:	04
	Progressive O—Plastic	OA
	Polycarbonate	OD
	Photochromic	PP
	Polycarbonate Polarized:	
	Progressive O—Plastic	OA
	Polycarbonate	OD
	Polarized	OP
		Ų1
	Trivex:	
	Progressive O—Plastic	OA
	High Index Plastic 1.53-1.60/Trivex	ОВ

	Trivey Transitions Cianature / VTD Actives		
	Trivex Transitions Signature / XTRActive:	0.4	
	Progressive O—Plastic	OA OB	
	High Index Plastic 1.53-1.60/Trivex	PP	
	Photochromic	PP	
	Trivex Sensity / Sensity Dark:		
	Progressive O—Plastic	OA	
	High Index Plastic 1.53-1.60/Trivex	ОВ	
	Photochromic	PP	
	Trivex Polarized:		
	Progressive O—Plastic	OA	
	High Index Plastic 1.53-1.60/Trivex	ОВ	
	Polarized	OP	
AR-X Performance	Anti-Reflective Coating B	QN	LC
(RX Optical)			
AR-X Performance	Anti-Reflective Coating C	QT	LC
Plus (RX Optical)			
AR-X Performance	Anti-Reflective Coating D	QV	LC
Plus UV (RX Optical)	The state of the s		
ASL Polycarbonate	Aspheric Polycarbonate:		LC
Aspheric (SOLA)	Polycarbonate	AD	
Aspire (X-Cel)	Aspheric 1.56 Mid Index Plastic:		LC
Asplie (A-Cei)	High Index Plastic 1.53-1.60/Trivex	AB	LO
Aspire Clear 16 (X-Cel)	High Index Glass 1.60—1.80 (Clear)	AF	LC
atLast (Pixel Optics)	atLast 1.59:		
	Progressive K—Polycarbonate	KA	
	Polycarbonate	KD	
	atLast 1.67:		
	Progressive K—Plastic	KA	
	High Index Plastic 1.66/1.67	KH	
Attitude III Fashion	1.50 Plastic:		CM
	Progressive O—Plastic	OA	Olvi
15/18 (Shamir)			014
	1.50 Plastic Transitions Signature GEN 8 /		СМ
	XTRActive:	0.4	
	Progressive O—Plastic	OA PP	
	Photochromic	FF	
	1.50 Plastic sunsync / sunsync Drive XT /		CM
	sunsync Elite:		
	Progressive O—Plastic	OA	
	Photochromic	PP	
	1.50 Plastic Transitions DriveWear /		CM
	Vantage:	0.4	
	Progressive O—Plastic	OA	
	Polarized	OP	
	Photochromic	PP	
	1.50 Plastic Polarized:		CM
	Progressive O—Plastic	OA	
	Polarized	OP	

		014
1.56 Mid Index Plastic:		CM
Progressive O—Plastic	OA	
High Index Plastic 1.53-1.60/Trivex	OB	
1.56 Mid Index Plastic Polarized:		CM
Progressive O—Plastic	OA	•
High Index Plastic 1.53-1.60/Trivex	OB	
	OP	
Polarized	OF	
1.60 High Index Plastic:		CM
Progressive O—Plastic	OA	
High Index Plastic 1.53-1.60/Trivex	OB	
		CM
1.60 High Index Plastic Transitions		СМ
Signature GEN 8 / XTRActive:	0.4	
Progressive O—Plastic	OA	
High Index Plastic 1.53-1.60/Trivex	ОВ	
Photochromic	PP	
4 CO High Index Diestic Deleviced.		СМ
1.60 High Index Plastic Polarized:	ΟΛ	CIVI
Progressive O—Plastic	OA	
High Index Plastic 1.53-1.60/Trivex	OB	
Polarized	OP	
1.67 High Index Plastic:		CM
	OA	Civi
Progressive O—Plastic	OH	
High Index Plastic 1.66/1.67	ОП	
1.67 High Index Plastic Transitions		CM
Signature GEN 8 / XTRActive:		
Progressive O—Plastic	OA	
	OH	
High Index Plastic 1.66/1.67	PP	
Photochromic		
1.67 High Index Plastic sunsync / sunsync		CM
Drive XT / sunsync Elite:		
Progressive O—Plastic	OA	
	UA	
High Index Plastic 1.66/1.67	OH	
High Index Plastic 1.66/1.67 Photochromic	OH	СМ
High Index Plastic 1.66/1.67 Photochromic 1.67 High Index Plastic Polarized:	OH	СМ
High Index Plastic 1.66/1.67 Photochromic 1.67 High Index Plastic Polarized: Progressive O—Plastic	OH PP	СМ
High Index Plastic 1.66/1.67 Photochromic 1.67 High Index Plastic Polarized: Progressive O—Plastic High Index Plastic 1.66/1.67	OH PP OA OH	СМ
High Index Plastic 1.66/1.67 Photochromic 1.67 High Index Plastic Polarized: Progressive O—Plastic High Index Plastic 1.66/1.67 Polarized	OH PP OA	
High Index Plastic 1.66/1.67 Photochromic 1.67 High Index Plastic Polarized: Progressive O—Plastic High Index Plastic 1.66/1.67	OH PP OA OH OP	СМ
High Index Plastic 1.66/1.67 Photochromic 1.67 High Index Plastic Polarized: Progressive O—Plastic High Index Plastic 1.66/1.67 Polarized	OH PP OA OH OP	
High Index Plastic 1.66/1.67 Photochromic 1.67 High Index Plastic Polarized: Progressive O—Plastic High Index Plastic 1.66/1.67 Polarized Polycarbonate:	OH PP OA OH OP	
High Index Plastic 1.66/1.67 Photochromic 1.67 High Index Plastic Polarized: Progressive O—Plastic High Index Plastic 1.66/1.67 Polarized Polycarbonate: Progressive O—Plastic Polycarbonate	OH PP OA OH OP	СМ
High Index Plastic 1.66/1.67 Photochromic 1.67 High Index Plastic Polarized: Progressive O—Plastic High Index Plastic 1.66/1.67 Polarized Polycarbonate: Progressive O—Plastic Polycarbonate Polycarbonate BluTech Indoor w/Lab	OH PP OA OH OP	
High Index Plastic 1.66/1.67 Photochromic 1.67 High Index Plastic Polarized: Progressive O—Plastic High Index Plastic 1.66/1.67 Polarized Polycarbonate: Progressive O—Plastic Polycarbonate BluTech Indoor w/Lab Choice AR Category D:	OH PP OA OH OP OA OD	СМ
High Index Plastic 1.66/1.67 Photochromic 1.67 High Index Plastic Polarized: Progressive O—Plastic High Index Plastic 1.66/1.67 Polarized Polycarbonate: Progressive O—Plastic Polycarbonate BluTech Indoor w/Lab Choice AR Category D: Progressive O—Plastic	OH PP OA OH OP OA OD	СМ
High Index Plastic 1.66/1.67 Photochromic 1.67 High Index Plastic Polarized: Progressive O—Plastic High Index Plastic 1.66/1.67 Polarized Polycarbonate: Progressive O—Plastic Polycarbonate BluTech Indoor w/Lab Choice AR Category D: Progressive O—Plastic Polycarbonate	OH PP OA OH OP OA OD	СМ
High Index Plastic 1.66/1.67 Photochromic 1.67 High Index Plastic Polarized: Progressive O—Plastic High Index Plastic 1.66/1.67 Polarized Polycarbonate: Progressive O—Plastic Polycarbonate BluTech Indoor w/Lab Choice AR Category D: Progressive O—Plastic	OH PP OA OH OP OA OD	СМ
High Index Plastic 1.66/1.67 Photochromic 1.67 High Index Plastic Polarized: Progressive O—Plastic High Index Plastic 1.66/1.67 Polarized Polycarbonate: Progressive O—Plastic Polycarbonate BluTech Indoor w/Lab Choice AR Category D: Progressive O—Plastic Polycarbonate	OH PP OA OH OP OA OD	СМ
High Index Plastic 1.66/1.67 Photochromic 1.67 High Index Plastic Polarized: Progressive O—Plastic High Index Plastic 1.66/1.67 Polarized Polycarbonate: Progressive O—Plastic Polycarbonate BluTech Indoor w/Lab Choice AR Category D: Progressive O—Plastic Polycarbonate Plastic Dyes - Solid Color (Except Pink I & II) Anti-Reflective Coating D	OH PP OA OH OP OA OD	СМ
High Index Plastic 1.66/1.67 Photochromic 1.67 High Index Plastic Polarized: Progressive O—Plastic High Index Plastic 1.66/1.67 Polarized Polycarbonate: Progressive O—Plastic Polycarbonate BluTech Indoor w/Lab Choice AR Category D: Progressive O—Plastic Polycarbonate Plastic Dyes - Solid Color (Except Pink I & II) Anti-Reflective Coating D Polycarbonate BluTech Outdoor w/Lab	OH PP OA OH OP OA OD	СМ
High Index Plastic 1.66/1.67 Photochromic 1.67 High Index Plastic Polarized: Progressive O—Plastic High Index Plastic 1.66/1.67 Polarized Polycarbonate: Progressive O—Plastic Polycarbonate BluTech Indoor w/Lab Choice AR Category D: Progressive O—Plastic Polycarbonate Plastic Dyes - Solid Color (Except Pink I & II) Anti-Reflective Coating D Polycarbonate BluTech Outdoor w/Lab Choice AR Category D:	OH PP OA OH OP OA OD MN QV	CM
High Index Plastic 1.66/1.67 Photochromic 1.67 High Index Plastic Polarized: Progressive O—Plastic High Index Plastic 1.66/1.67 Polarized Polycarbonate: Progressive O—Plastic Polycarbonate BluTech Indoor w/Lab Choice AR Category D: Progressive O—Plastic Polycarbonate Plastic Dyes - Solid Color (Except Pink I & II) Anti-Reflective Coating D Polycarbonate BluTech Outdoor w/Lab Choice AR Category D: Progressive O—Plastic	OH PP OA OH OP OA OD MN QV	CM
High Index Plastic 1.66/1.67 Photochromic 1.67 High Index Plastic Polarized: Progressive O—Plastic High Index Plastic 1.66/1.67 Polarized Polycarbonate: Progressive O—Plastic Polycarbonate BluTech Indoor w/Lab Choice AR Category D: Progressive O—Plastic Polycarbonate Plastic Dyes - Solid Color (Except Pink I & II) Anti-Reflective Coating D Polycarbonate BluTech Outdoor w/Lab Choice AR Category D:	OH PP OA OH OP OA OD MN QV	CM
High Index Plastic 1.66/1.67 Photochromic 1.67 High Index Plastic Polarized: Progressive O—Plastic High Index Plastic 1.66/1.67 Polarized Polycarbonate: Progressive O—Plastic Polycarbonate BluTech Indoor w/Lab Choice AR Category D: Progressive O—Plastic Polycarbonate Plastic Dyes - Solid Color (Except Pink I & II) Anti-Reflective Coating D Polycarbonate BluTech Outdoor w/Lab Choice AR Category D: Progressive O—Plastic	OH PP OA OH OP OA OD MN QV	СМ
High Index Plastic 1.66/1.67 Photochromic 1.67 High Index Plastic Polarized: Progressive O—Plastic High Index Plastic 1.66/1.67 Polarized Polycarbonate: Progressive O—Plastic Polycarbonate BluTech Indoor w/Lab Choice AR Category D: Progressive O—Plastic Polycarbonate Plastic Dyes - Solid Color (Except Pink I & II) Anti-Reflective Coating D Polycarbonate BluTech Outdoor w/Lab Choice AR Category D: Progressive O—Plastic Polycarbonate BluTech Outdoor w/Lab Choice AR Category D: Progressive O—Plastic Polycarbonate	OH PP OA OH OP OA OD MN QV	СМ
High Index Plastic 1.66/1.67 Photochromic 1.67 High Index Plastic Polarized: Progressive O—Plastic High Index Plastic 1.66/1.67 Polarized Polycarbonate: Progressive O—Plastic Polycarbonate BluTech Indoor w/Lab Choice AR Category D: Progressive O—Plastic Polycarbonate Plastic Dyes - Solid Color (Except Pink I & II) Anti-Reflective Coating D Polycarbonate BluTech Outdoor w/Lab Choice AR Category D: Progressive O—Plastic Polycarbonate BluTech Outdoor w/Lab Choice AR Category D: Progressive O—Plastic Polycarbonate Polarized	OH PP OA OH OP OA OD MN QV	СМ

	Polycarbonate Transitions Signature GEN		СМ
	8 / XTRActive:		
	Progressive O—Plastic	OA	
	Polycarbonate	OD	
	Photochromic	PP	
	Polycarbonate sunsync / sunsync Drive		CM
	XT / sunsync Elite:		OW
	Progressive O—Plastic	OA	
	Polycarbonate	OD	
	Photochromic	PP	
	Polycarbonate Transitions DriveWear /		CM
	Vantage:		Civi
	Progressive O—Plastic	OA	
		OD	
	Polycarbonate Polarized	OP	
	Photochromic	PP	
			014
	Polycarbonate Polarized:	OA	СМ
	Progressive O—Plastic	OD	
	Polycarbonate Polarized	OP	
		OF.	014
	Trivex:	O 4	CM
	Progressive O—Plastic	OA	
	High Index Plastic 1.53-1.60/Trivex	ОВ	
	Trivex Transitions Signature GEN 8 /		CM
	XTRActive:		
	Progressive O—Plastic	OA	
	High Index Plastic 1.53-1.60/Trivex	OB	
	Photochromic	PP	
	Trivex sunsync / sunsync Drive XT:		CM
	Progressive O—Plastic	OA	
	High Index Plastic 1.53-1.60/Trivex	OB	
	Photochromic	PP	
	Trivex Transitions Vantage:		CM
	Progressive O—Plastic	OA	
	High Index Plastic 1.53-1.60/Trivex	ОВ	
	Polarized	OP	
	Photochromic	PP	
	Trivex Polarized:		СМ
	Progressive O—Plastic	OA	=
	High Index Plastic 1.53-1.60/Trivex	OB	
	Polarized	OP	
Attitude III Sport 18	1.50 Plastic:		CM
(Shamir)	Progressive O—Plastic	OA	O IVI
(=)			CM
	1.50 Plastic Transitions Signature GEN 8 / XTRActive:		CIVI
		OA	
	Progressive O—Plastic	PP	
	Photochromic	1 1	
	1.50 Plastic sunsync / sunsync Drive XT /		CM
	sunsync Elite:	0.4	
	sunsync Elite: Progressive O—Plastic Photochromic	OA PP	

1.50 Plastic Transitions DriveWear /		CM
Vantage:		
Progressive O—Plastic	OA	
Polarized	OP	
Photochromic	PP	
1.50 Plastic Polarized:		СМ
Progressive O—Plastic	OA	Olvi
Polarized	OP	
		014
1.56 Mid Index Plastic:	0.4	CM
Progressive O—Plastic	OA	
High Index Plastic 1.53-1.60/Trivex	ОВ	
1.56 Mid Index Plastic Polarized:		CM
Progressive O—Plastic	OA	
High Index Plastic 1.53-1.60/Trivex	ОВ	
Polarized	OP	
1.60 High Index Plastic:		CM
Progressive O—Plastic	OA	
High Index Plastic 1.53-1.60/Trivex	ОВ	
1.60 High Index Plastic Transitions		СМ
Signature GEN 8/ XTRActive:		Civi
	OA	
Progressive O—Plastic	OB	
High Index Plastic 1.53-1.60/Trivex Photochromic	PP	
1.60 High Index Plastic Polarized:		СМ
Progressive O—Plastic	OA	
High Index Plastic 1.53-1.60/Trivex	OB	
Polarized	OP	
1.67 High Index Plastic:		CM
Progressive O—Plastic	OA	
High Index Plastic 1.66/1.67	ОН	
1.67 High Index Plastic Transitions		CM
Signature GEN 8 / XTRActive:		
Progressive O—Plastic	OA	
High Index Plastic 1.66/1.67	ОН	
Photochromic	PP	
1.67 High Index Plastic sunsync / sunsync		СМ
		Civi
Drive XT / sunsync Elite:	OA	
Progressive O—Plastic	OH	
High Index Plastic 1.66/1.67 Photochromic	PP	
1.67 High Index Plastic Polarized:		CM
Progressive O—Plastic	OA	
High Index Plastic 1.66/1.67	OH	
Polarized	OP	
Polycarbonate:		CM
Progressive O—Plastic	OA	
Polycarbonate	OD	
<u> </u>		

Polycarbonate BluTech Indoor w/Lab		CM
Choice AR Category D:	0.4	
Progressive O—Plastic	OA	
Polycarbonate	OD	
Plastic Dyes - Solid Color (Except Pink I & II)	MN	
Anti-Reflective Coating D	QV	
Polycarbonate BluTech Outdoor w/Lab		CM
Choice AR Category D:	0.4	
Progressive O—Plastic	OA	
Polycarbonate	OD	
Polarized	OP	
Plastic Dyes - Solid Color (Except Pink I & II)	MN	
Anti-Reflective Coating D	QV	
Polycarbonate sunsync / sunsync Drive		CM
XT / sunsync Elite:		
Progressive O—Plastic	OA	
Polycarbonate	OD	
Photochromic	PP	
Polycarbonate Transitions Signature GEN		CM
8 / XTRActive:		
Progressive O—Plastic	OA	
Polycarbonate	OD	
Photochromic	PP	
Polycarbonate Transitions DriveWear /		СМ
Vantage:		0
Progressive O—Plastic	OA	
Polycarbonate	OD	
Polarized	OP	
Photochromic	PP	
Polycarbonate Polarized:		CM
	OA	Civi
Progressive O—Plastic Polycarbonate	OD	
Polarized	OP	
	<u> </u>	014
Trivex:	Ο Δ	СМ
Progressive O—Plastic	OA OB	
High Index Plastic 1.53-1.60/Trivex	ОВ	
Trivex Transitions Signature GEN 8/		CM
XTRActive:		
Progressive O—Plastic	OA	
High Index Plastic 1.53-1.60/Trivex	OB	
Photochromic	PP	
Trivex sunsync / sunsync Drive XT:		СМ
Progressive O—Plastic	OA	
High Index Plastic 1.53-1.60/Trivex	ОВ	
Photochromic	PP	
Trivex Transitions Vantage:		СМ
Progressive O—Plastic	OA	-···
High Index Plastic 1.53-1.60/Trivex	OB	
Polarized	OP	
Photochromic	PP	

Trivex Polarized: Progressive O—Plastic OA High Index Plastic 1.53-1.60/Trivex OB Polarized Digital 1.50 Plastic: Digial Aspheric - Plastic Digital 1.50 Plastic Transitions Signature / XTRActive: Digial Aspheric - Plastic Digial Aspheric - Plastic Digial Aspheric - Plastic Digial Aspheric - Plastic Digital 1.50 Plastic Transitions DriveWear Photochromic Digital 1.50 Plastic Transitions DriveWear / Vantage: Digial Aspheric - Plastic Digial Aspheric - Plastic Digial Aspheric - Plastic Digital 1.50 Plastic Polarized: Digial Aspheric - Plastic Digital 1.50 Plastic Polarized: Digial Aspheric - Plastic Digial Asph
High Index Plastic 1.53-1.60/Trivex OB OP Polarized Digital 1.50 Plastic: Digital 1.50 Plastic Transitions Signature / XTRActive: Digital Aspheric - Plastic BA Photochromic PP Digital 1.50 Plastic Transitions DriveWear / Vantage: Digital 1.50 Plastic Transitions DriveWear / Vantage: Digital 1.50 Plastic Transitions DriveWear / Polarized - Plastic A Polarized - Plastic A Photochromic PP Digital 1.50 Plastic Polarized: Digital Aspheric - Plastic BA Polarized - Plastic A DA Digital 1.56 Mid Index Plastic: Digital 1.56 Mid Index Plastic: Digital 1.56 Plastic Polarized: Digital 1.56 Plastic Polarized: Digital 1.56 Plastic Polarized: Digital 1.50 Plastic Polarized: Digital 1.50 Plastic 1.53-1.60/Trivex BB Digital 1.60 High Index Plastic: Digital Aspheric - Plastic BA High Index Plastic 1.53-1.60/Trivex BB Digital 1.60 High Index Plastic Transitions Signature / XTRActive: Digital Aspheric - Plastic DA DA DA DA DA DA DA DA DB DA DB DA DB DA DB DA DB DA DB DB DA DB
Attitude III SV (Shamir) Digital 1.50 Plastic: Digial Aspheric - Plastic Digial 1.50 Plastic Transitions DriveWear PP Digital 1.50 Plastic Transitions DriveWear / Vantage: Digial Aspheric - Plastic Polarized - Plastic A Photochromic PP Digital 1.50 Plastic Polarized: Digial Aspheric - Plastic Polarized - Plastic Digial Aspheric - Plastic
Digital 1.50 Plastic Transitions Signature / XTRActive: Digial Aspheric - Plastic Photochromic Digital 1.50 Plastic Transitions DriveWear / Vantage: Digial Aspheric - Plastic Polarized - Plastic A Photochromic PP Digital 1.50 Plastic Transitions DriveWear / Vantage: Digial Aspheric - Plastic Polarized - Plastic A Photochromic PP Digital 1.50 Plastic Polarized: Digial Aspheric - Plastic BA Polarized - Plastic A DA Digital 1.56 Mid Index Plastic: Digial Aspheric - Plastic BA High Index Plastic 1.53-1.60/Trivex BB Digital 1.56 Plastic Polarized: Digial Aspheric - Plastic BA High Index Plastic 1.53-1.60/Trivex BB Digital 1.60 High Index Plastic: Digial Aspheric - Plastic BA High Index Plastic 1.53-1.60/Trivex BB Digital 1.60 High Index Plastic: Digial Aspheric - Plastic BA High Index Plastic 1.53-1.60/Trivex BB Digital 1.60 High Index Plastic BA High Index Plastic Transitions Signature / XTRActive: Digial Aspheric - Plastic BA High Index Plastic 1.53-1.60/Trivex BB Digital 1.60 High Index Plastic BA Polarized - Plastic BA Polarized - Plastic BA Polarized - Plastic BA
Digital 1.50 Plastic Transitions Signature / XTRActive: Digial Aspheric - Plastic BA Photochromic PP Digital 1.50 Plastic Transitions DriveWear / Vantage: Digial Aspheric - Plastic BA Polarized - Plastic A DA Photochromic PP Digital 1.50 Plastic Polarized: LC Digial Aspheric - Plastic BA Polarized - Plastic A DA Photochromic BA Digital 1.56 Mid Index Plastic: LC Digial Aspheric - Plastic BA High Index Plastic 1.53-1.60/Trivex BB Digital 1.56 Plastic Polarized: LC Digial Aspheric - Plastic BA High Index Plastic BA Polarized - Plastic BB Digital 1.60 High Index Plastic: BA High Index Plastic 1.53-1.60/Trivex BB Digital 1.60 High Index Plastic BA High Index Plastic BBA Digital 1.60 High Index Plastic BBA High Index Plastic 1.53-1.60/Trivex BB Digital 1.60 High Index Plastic BBA High Index Plastic Transitions Signature / XTRActive: Digial Aspheric - Plastic BA High Index Plastic BBA Piolarized - Plastic BBA Photochromic BB Digital 1.60 High Index Plastic BBA Plastic 1.53-1.60/Trivex BB Photochromic BB Digital 1.60 High Index Plastic BBA Plastic Polarized: BA Polarized - Plastic BA
XTRActive: Digial Aspheric - Plastic
Digial Aspheric - Plastic Photochromic PP Digital 1.50 Plastic Transitions DriveWear / Vantage: Digial Aspheric - Plastic BA Polarized - Plastic A DA Photochromic PP Digital 1.50 Plastic Polarized: LC Digial Aspheric - Plastic BA Polarized - Plastic A DA Photochromic BA Polarized - Plastic Polarized: LC Digial Aspheric - Plastic BA Polarized - Plastic BA High Index Plastic 1.53-1.60/Trivex BB Digital 1.56 Plastic Polarized: LC Digial Aspheric - Plastic BA Polarized - Plastic BA Polarized - Plastic BA High Index Plastic 1.53-1.60/Trivex BB Digital 1.60 High Index Plastic: LC Digial Aspheric - Plastic BA High Index Plastic 1.53-1.60/Trivex BB Digital 1.60 High Index Plastic: LC Digial Aspheric - Plastic BA High Index Plastic Transitions Signature / XTRActive: Digial Aspheric - Plastic BA High Index Plastic 1.53-1.60/Trivex BB Photochromic BA Polarized - Plastic BA High Index Plastic BA High Index Plastic 1.53-1.60/Trivex BB Photochromic BA Plogial Aspheric - Plastic BA Plograted - Plastic
Photochromic PP
Digital 1.50 Plastic Transitions DriveWear / Vantage: Digial Aspheric - Plastic BA Polarized - Plastic A DA Photochromic PP
/ Vantage: Digial Aspheric - Plastic BA Polarized - Plastic A DA Photochromic PP Digital 1.50 Plastic Polarized: BA Polarized - Plastic BA Polarized - Plastic BA Polarized - Plastic A DA Digital 1.56 Mid Index Plastic: BA High Index Plastic 1.53-1.60/Trivex BB Digital 1.56 Plastic Polarized: LC Digial Aspheric - Plastic BA Polarized - Plastic A DA High Index Plastic 1.53-1.60/Trivex BB Digital 1.60 High Index Plastic: LC Digial Aspheric - Plastic BA High Index Plastic BBA High Index Plastic I.53-1.60/Trivex BB Digital 1.60 High Index Plastic: BA High Index Plastic BBA High Index Plastic Transitions LC Signature / XTRActive: Digial Aspheric - Plastic BA High Index Plastic 1.53-1.60/Trivex BB Photochromic BB Photochromic BB Photochromic BB Polarized - Plastic BA Polarized - Plastic BBA
Digial Aspheric - Plastic BA Polarized - Plastic A Photochromic PP Digital 1.50 Plastic Polarized: LC Digial Aspheric - Plastic BA Polarized - Plastic A DA Digital 1.56 Mid Index Plastic: LC Digial Aspheric - Plastic BA High Index Plastic 1.53-1.60/Trivex BB Digital 1.56 Plastic Polarized: LC Digial Aspheric - Plastic BA Polarized - Plastic A DA High Index Plastic 1.53-1.60/Trivex BB Digital 1.60 High Index Plastic: LC Digial Aspheric - Plastic BA High Index Plastic BBA High Index Plastic BBA High Index Plastic BBA High Index Plastic BBA High Index Plastic I.53-1.60/Trivex BB Digital 1.60 High Index Plastic Transitions Signature / XTRActive: Digial Aspheric - Plastic BA High Index Plastic 1.53-1.60/Trivex BB Photochromic BB Digital 1.60 High Index Plastic BBA Plastic 1.53-1.60/Trivex BB Photochromic BB Digital 1.60 High Index Plastic BBA Photochromic BB Digital 1.60 High Index Plastic BBA Photochromic BB Digital 1.60 High Index Plastic BBA Polarized - Plastic BBA Polarized - Plastic BBA Polarized - Plastic BBA
Polarized - Plastic A Photochromic Digital 1.50 Plastic Polarized: Digial Aspheric - Plastic Polarized - Plastic BA Polarized - Plastic A DA Digital 1.56 Mid Index Plastic: Digial Aspheric - Plastic High Index Plastic 1.53-1.60/Trivex BB Digital 1.56 Plastic Polarized: Digial Aspheric - Plastic BA Polarized - Plastic BA Polarized - Plastic BA High Index Plastic 1.53-1.60/Trivex BB Digital 1.60 High Index Plastic: Digial Aspheric - Plastic BA High Index Plastic 1.53-1.60/Trivex BB Digital 1.60 High Index Plastic Transitions Signature / XTRActive: Digial Aspheric - Plastic BA High Index Plastic 1.53-1.60/Trivex BB Digital 1.60 High Index Plastic Transitions Signature / XTRActive: Digial Aspheric - Plastic BA High Index Plastic 1.53-1.60/Trivex BB Photochromic Digital 1.60 High Index Plastic Polarized: Digial Aspheric - Plastic BA Polarized - Plastic A DA
Photochromic PP
Digital 1.50 Plastic Polarized:LCDigial Aspheric - PlasticBAPolarized - Plastic ADADigital 1.56 Mid Index Plastic:LCDigial Aspheric - PlasticBAHigh Index Plastic 1.53-1.60/TrivexBBDigital 1.56 Plastic Polarized:LCDigial Aspheric - Plastic ADAPolarized - Plastic ADAHigh Index Plastic 1.53-1.60/TrivexBBDigital 1.60 High Index Plastic:LCDigial Aspheric - PlasticBAHigh Index Plastic 1.53-1.60/TrivexBBDigital 1.60 High Index Plastic TransitionsLCSignature / XTRActive:Digial Aspheric - PlasticBAHigh Index Plastic 1.53-1.60/TrivexBBPhotochromicPPDigital 1.60 High Index Plastic Polarized:LCDigial Aspheric - PlasticBAPolarized - Plastic ADA
Digial Aspheric - Plastic A DA Digital 1.56 Mid Index Plastic: LC Digial Aspheric - Plastic BA High Index Plastic 1.53-1.60/Trivex BB Digital 1.56 Plastic Polarized: LC Digial Aspheric - Plastic BA Polarized - Plastic A DA High Index Plastic 1.53-1.60/Trivex BB Digital 1.60 High Index Plastic: LC Digial Aspheric - Plastic BA High Index Plastic 1.53-1.60/Trivex BB Digital 1.60 High Index Plastic: BA High Index Plastic 1.53-1.60/Trivex BB Digital 1.60 High Index Plastic Transitions Signature / XTRActive: Digial Aspheric - Plastic BA High Index Plastic 1.53-1.60/Trivex BB Photochromic PP Digital 1.60 High Index Plastic Polarized: LC Digial Aspheric - Plastic BA Polarized - Plastic BA Polarized - Plastic BA Polarized - Plastic BA
Polarized - Plastic A Digital 1.56 Mid Index Plastic: Digial Aspheric - Plastic High Index Plastic 1.53-1.60/Trivex BB Digital 1.56 Plastic Polarized: Digial Aspheric - Plastic Polarized - Plastic A High Index Plastic 1.53-1.60/Trivex BB Digital 1.60 High Index Plastic: Digial Aspheric - Plastic BA High Index Plastic BBA High Index Plastic BBA High Index Plastic BBA High Index Plastic BBA High Index Plastic Transitions Digital 1.60 High Index Plastic Transitions Signature / XTRActive: Digial Aspheric - Plastic BA High Index Plastic 1.53-1.60/Trivex BB Photochromic Digital 1.60 High Index Plastic Polarized: Digial Aspheric - Plastic BA Polarized - Plastic A DA
Digital 1.56 Mid Index Plastic:LCDigial Aspheric - PlasticBAHigh Index Plastic 1.53-1.60/TrivexBBDigital 1.56 Plastic Polarized:LCDigial Aspheric - PlasticBAPolarized - Plastic ADAHigh Index Plastic 1.53-1.60/TrivexBBDigital 1.60 High Index Plastic:LCDigial Aspheric - PlasticBAHigh Index Plastic 1.53-1.60/TrivexBBDigital 1.60 High Index Plastic TransitionsLCSignature / XTRActive:BADigial Aspheric - PlasticBAHigh Index Plastic 1.53-1.60/TrivexBBPhotochromicPPDigital 1.60 High Index Plastic Polarized:LCDigial Aspheric - PlasticBAPolarized - Plastic ADA
Digial Aspheric - Plastic
High Index Plastic 1.53-1.60/Trivex Digital 1.56 Plastic Polarized: Digial Aspheric - Plastic Digital 1.60 High Index Plastic: Digial Aspheric - Plastic BA High Index Plastic 1.53-1.60/Trivex Digital 1.60 High Index Plastic: BA High Index Plastic 1.53-1.60/Trivex BB Digital 1.60 High Index Plastic Transitions Signature / XTRActive: Digial Aspheric - Plastic BA High Index Plastic 1.53-1.60/Trivex BB Photochromic Digital 1.60 High Index Plastic Polarized: Digial Aspheric - Plastic BA Plastic Plastic BA Polarized - Plastic BA Polarized - Plastic BA DA
Digital 1.56 Plastic Polarized: Digial Aspheric - Plastic Polarized - Plastic A High Index Plastic 1.53-1.60/Trivex Digital 1.60 High Index Plastic: Digial Aspheric - Plastic High Index Plastic 1.53-1.60/Trivex BB Digital 1.60 High Index Plastic Transitions Signature / XTRActive: Digial Aspheric - Plastic Digial Aspheric - Plastic Photochromic Digital 1.60 High Index Plastic Transitions EC Signature / XTRActive: Digial Aspheric - Plastic Photochromic Digital 1.60 High Index Plastic Polarized: Digial Aspheric - Plastic
Digial Aspheric - Plastic BA Polarized - Plastic A DA High Index Plastic 1.53-1.60/Trivex Digital 1.60 High Index Plastic: LC Digial Aspheric - Plastic BA High Index Plastic 1.53-1.60/Trivex BB Digital 1.60 High Index Plastic Transitions Signature / XTRActive: Digial Aspheric - Plastic BA High Index Plastic 1.53-1.60/Trivex BB Photochromic BA Plastic 1.53-1.60/Trivex BB Photochromic PP Digital 1.60 High Index Plastic Polarized: LC Digial Aspheric - Plastic BA Polarized - Plastic A DA
Polarized - Plastic A High Index Plastic 1.53-1.60/Trivex Digital 1.60 High Index Plastic: Digial Aspheric - Plastic High Index Plastic 1.53-1.60/Trivex BB Digital 1.60 High Index Plastic Transitions Signature / XTRActive: Digial Aspheric - Plastic High Index Plastic 1.53-1.60/Trivex BB Photochromic Digital 1.60 High Index Plastic Polarized: Digial Aspheric - Plastic
Digital 1.60 High Index Plastic: Digial Aspheric - Plastic High Index Plastic 1.53-1.60/Trivex BB Digital 1.60 High Index Plastic Transitions Signature / XTRActive: Digial Aspheric - Plastic High Index Plastic 1.53-1.60/Trivex BB Photochromic PP Digital 1.60 High Index Plastic Polarized: Digial Aspheric - Plastic DA
Digital 1.60 High Index Plastic: Digial Aspheric - Plastic High Index Plastic 1.53-1.60/Trivex BB Digital 1.60 High Index Plastic Transitions Signature / XTRActive: Digial Aspheric - Plastic High Index Plastic 1.53-1.60/Trivex BB Photochromic PP Digital 1.60 High Index Plastic Polarized: Digial Aspheric - Plastic DA
Digial Aspheric - Plastic BA High Index Plastic 1.53-1.60/Trivex BB Digital 1.60 High Index Plastic Transitions LC Signature / XTRActive: Digial Aspheric - Plastic BA High Index Plastic 1.53-1.60/Trivex BB Photochromic PP Digital 1.60 High Index Plastic Polarized: LC Digial Aspheric - Plastic BA Polarized - Plastic A
High Index Plastic 1.53-1.60/Trivex Digital 1.60 High Index Plastic Transitions Signature / XTRActive: Digial Aspheric - Plastic High Index Plastic 1.53-1.60/Trivex Photochromic Digital 1.60 High Index Plastic Polarized: Digial Aspheric - Plastic Polarized - Plastic A DA
Signature / XTRActive: Digial Aspheric - Plastic BA High Index Plastic 1.53-1.60/Trivex BB Photochromic PP Digital 1.60 High Index Plastic Polarized: LC Digial Aspheric - Plastic BA Polarized - Plastic A DA
Signature / XTRActive: Digial Aspheric - Plastic BA High Index Plastic 1.53-1.60/Trivex BB Photochromic PP Digital 1.60 High Index Plastic Polarized: LC Digial Aspheric - Plastic BA Polarized - Plastic A DA
High Index Plastic 1.53-1.60/Trivex Photochromic Digital 1.60 High Index Plastic Polarized: Digial Aspheric - Plastic Polarized - Plastic A DA
Photochromic PP Digital 1.60 High Index Plastic Polarized: LC Digial Aspheric - Plastic BA Polarized - Plastic A DA
Digital 1.60 High Index Plastic Polarized: Digial Aspheric - Plastic Polarized - Plastic A DA
Digial Aspheric - Plastic BA Polarized - Plastic A DA
Polarized - Plastic A DA
I HIGH INGOVERICATION AND A STATEMENT OF THE PROPERTY OF THE P
High Index Plastic 1.53-1.60/Trivex DB
Digital 1.67 High Index Plastic: LC
Digial Aspheric - Plastic BA High Index Plastic 1.66/1.67 BH
<u> </u>
Digital 1.67 High Index Plastic Transitions LC Signature / XTRActive:
Digial Aspheric - Plastic BA
High Index Plastic 1.66/1.67 BH
Photochromic PP
Digital 1.67 High Index Plastic Polarized: LC
Digial Aspheric - Plastic BA
Polarized - Plastic A DA
Polarized - High Index Plastic 1.66/1.67 DH
Digital Polycarbonate: LC
Digial Aspheric - Polycarbonate BD

	Digital Polycarbonate Transitions		LC
	Signature / XTRActive:		
	Digial Aspheric - Polycarbonate	BD	
	Photochromic	PP	
	Digital Polycarbonate Transitions		LC
	DriveWear / Vantage:		LO
	Digial Aspheric - Polycarbonate	BD	
	Polarized - Plastic A	DA	
	Photochromic	PP	
			1.0
	Digital Polycarbonate Polarized:	DD	LC
	Digial Aspheric - Polycarbonate	BD	
	Polarized - Plastic A	DA	
	Digital Trivex:		LC
	Digial Aspheric - Plastic	BA	
	High Index Plastic 1.53-1.60/Trivex	BB	
	Digital Trivex Transitions Signature / XTRActive:		LC
	Digial Aspheric - Plastic	BA	
	High Index Plastic 1.53-1.60/Trivex	BB	
	Photochromic	PP	
	Digital Trivex Transitions Vantage:		LC
	Digial Aspheric - Plastic	BA	LO
	Polarized - Plastic A	DA	
		DB	
	High Index Plastic 1.53-1.60/Trivex Photochromic	PP	
			1.0
	Digital Trivex Polarized:	ВА	LC
	Digial Aspheric - Plastic Polarized - Plastic A	DA	
	High Index Plastic 1.53-1.60/Trivex	DB	
Aura (I-Coat)	Anti-Reflective Coating D	QV	
` '	<u> </u>	Q V	CM
Autograph II+ Fixed	1.50 Plastic:	OA	Civi
11/13/15/18, Variable	Progressive O—Plastic	<u> </u>	
(Shamir)	1.50 Plastic sunsync / sunsync Drive XT /		CM
	sunsync Elite:		
	Progressive O—Plastic	OA	
	Photochromic	PP	
	1.50 Plastic Transitions Signature GEN 8 / XTRActive:		CM
	Progressive O—Plastic	OA	
	Photochromic	PP	
			CM
	1.50 Plastic Transitions DriveWear /	OA	CIVI
	Vantage:	OP OP	
	Progressive O—Plastic	PP	
	Polarized	1 1	
	Photochromic		
	1.50 Plastic Polarized:		CM
	Progressive O—Plastic	OA	
	Polarized	OP	
	1.56 BluTech Indoor:		CM
	Progressive O—Plastic	OA	
	High Index Plastic 1.53-1.60/Trivex	OB	
	Plastic Dyes - Solid Color (Except Pink I & II)	MN	

4 50 DivTook Outcom		CM
1.56 BluTech Outoor:	OA	CM
Progressive O—Plastic		
High Index Plastic 1.53-1. Polarized	OP OB	
Plastic Dyes - Solid Color		
	(=/:00	014
1.60 High Index Plastic		CM
Progressive O—Plastic	OA OB	
High Index Plastic 1.53-1.	60/Trivex OB	
1.60 High Index Plastic	c Transitions	CM
Signature GEN 8/ XTR	Active:	
Progressive O—Plastic	OA	
High Index Plastic 1.53-1.	60/Trivex OB	
Photochromic	PP	
1.60 High Index Plasti	c Polarized:	CM
Progressive O—Plastic	OA	
High Index Plastic 1.53-1.	60/Trivex OB	
Polarized	OP	
	c:	CM
1.67 High Index Plastic	OA	Civi
Progressive O—Plastic High Index Plastic 1.66/1.		
	<u> </u>	
1.67 High Index Plasti		CM
Drive XT / sunsync Eli	te:	
Progressive O—Plastic	OA	
High Index Plastic 1.66/1.	67 OH	
Photochromic	PP	
1.67 High Index Plastic	c Transitions	CM
Signature GEN 8 / XTF		
Progressive O—Plastic	OA	
High Index Plastic 1.66/1.	67 OH	
Photochromic	PP	
1.67 High Index Plastic	c Polarized	CM
Progressive O—Plastic	OA	····
High Index Plastic 1.66/1.		
Polarized	OP	
		CN4
1.74 High Index Plastic		CM
Progressive O—Plastic	OA Above OJ	
High Index Plastic 1.70 &		
1.74 High Index Plastic	c Transitions	CM
Signature:		
Progressive O—Plastic	OA	
High Index Plastic 1.70 &	Above OJ	
Photochromic	PP	
Polycarbonate:		СМ
Progressive O—Plastic	OA	-
Polycarbonate	OD	
		CM
Polycarbonate BluTed	in indoor w/Lab	CM
Choice AR Category D:	OA	
Progressive O—Plastic	OD	
Polycarbonate		
Plastic Dyes - Solid Color	(Except Pink I & II) MN QV	
Anti-Reflective Coating D	Qv	
<u> </u>		

Polycarbonate BluTech Outdoor w/Lab		CM
Choice AR Category D:		Olvi
Progressive O—Plastic	OA	
Polycarbonate	OD	
Polycarbonate	OP	
	MN	
Plastic Dyes - Solid Color (Except Pink I & II)	QV	
Anti-Reflective Coating D	ωv	
Polycarbonate sunsync / sunsync Drive		CM
XT / sunsync Elite:	0.4	
Progressive O—Plastic	OA	
Polycarbonate	OD	
Photochromic	PP	
Polycarbonate Transitions Signature GEN		СМ
8 / XTRActive:		
Progressive O—Plastic	OA	
Polycarbonate	OD	
Photochromic	PP	
Polycarbonate Transitions DriveWear /		CM
Vantage:		
Progressive O—Plastic	OA	
Polycarbonate	OD	
Polarized	OP	
Photochromic	PP	
		CNA
Polycarbonate Polarized:	0.4	СМ
Progressive O—Plastic	OA	
Polycarbonate	OD	
Polarized	OP	
Trivex:		CM
Progressive O—Plastic	OA	
High Index Plastic 1.53-1.60/Trivex	ОВ	
Trivex sunsync / sunsync Drive XT:		CM
Progressive O—Plastic	OA	
High Index Plastic 1.53-1.60/Trivex	ОВ	
Photochromic	PP	
Trivex Transitions Signature GEN 8 /		CM
XTRActive:		<u>-</u>
Progressive O—Plastic	OA	
High Index Plastic 1.53-1.60/Trivex	OB	
Photochromic	PP	
	I I	CN4
Trivex Transitions Vantage:	04	СМ
Progressive O—Plastic	OA	
High Index Plastic 1.53-1.60/Trivex	OB	
Polarized	OP	
Photochromic	PP	
Trivex Polarized:		CM
Progressive O—Plastic	OA	
High Index Plastic 1.53-1.60/Trivex	ОВ	
Polarized	OP	
1.50 Plastic:		CM
	NA	CIVI
Progressive N—Plastic	NA	

Autograph III, Fixed	1.50 Plastic Transitions Signature GEN 8 /		СМ
11/13/15/18, Variable	XTRActive:		
(Shamir)	Progressive N—Plastic	NA	
	Photochromic	PP	
	1.50 Plastic sunsync / sunsync Drive XT /		СМ
	sunsync Elite:		
	Progressive N—Plastic	NA	
	Photochromic	PP	
	1.50 Plastic Transitions DriveWear /		CM
	Vantage:		
		NA	
	Progressive N—Plastic Polarized	NP	
		PP	
	Photochromic		
	1.50 Plastic Polarized:		CM
	Progressive N—Plastic	NA	
	Polarized	NP	
	1.56 Mid Index Plastic:		CM
	Progressive N—Plastic	NA	
	High Index Plastic 1.53-1.60/Trivex	NB	
	1.56 BluTech Indoor:		CM
	Progressive N—Plastic	NA	Civi
	High Index Plastic 1.53-1.60/Trivex	NB	
		MN	
	Plastic Dyes - Solid Color (Except Pink I & II)	IVIIN	
	1.56 BluTech Outoor:		CM
	Progressive N—Plastic	NA	
	High Index Plastic 1.53-1.60/Trivex	NB	
	Polarized	NP	
	Plastic Dyes - Solid Color (Except Pink I & II)	MN	
	1.60 High Index Plastic:		CM
	Progressive N—Plastic	NA	
	High Index Plastic 1.53-1.60/Trivex	NB	
	1.60 High Index Plastic Transitions		CM
	Signature GEN 8 / XTRActive:	NA	
	Progressive N—Plastic	NB	
	High Index Plastic 1.53-1.60/Trivex	PP	
	Photochromic	1 1	
	1.60 High Index Plastic Polarized:	N 1 A	CM
	Progressive N—Plastic	NA	
	High Index Plastic 1.53-1.60/Trivex	NB	
	Polarized	NP	
	1.67 High Index Plastic:	·	CM
	Progressive N—Plastic	NA	
	High Index Plastic 1.66/1.67	NH	
	1.67 High Index Plastic Polarized:		СМ
	Progressive N—Plastic	NA	
	High Index Plastic 1.66/1.67	NH	
	Polarized	NP	
	1.67 High Index Plastic Transitions		CM
			CIVI
	Signature GEN 8/ XTRActive:	NA	
	Progressive N—Plastic	NH	
	High Index Plastic 1.66/1.67	PP	
	Photochromic		

1.67 High Index Plastic sunsync / sunsync		
ilor ingli maex i lacile carleyilo i carleyilo	;	CM
Drive XT / sunsync Elite:		
Progressive N—Plastic	NA	
High Index Plastic 1.66/1.67	NH	
Photochromic	PP	
4.74 High Index Disation		CM
1.74 High Index Plastic:	NΙΔ	Civi
Progressive N—Plastic	NA	
High Index Plastic 1.70 & Above	NJ	
1.74 High Index Plastic Transitions		CM
Signature:		
Progressive N—Plastic	NA	
High Index Plastic 1.70 & Above	NJ	
Photochromic	PP	
		CM
Polycarbonate:	NIA	Civi
Progressive N—Plastic	NA	
Polycarbonate	ND	
Polycarbonate BluTech Indoor w/Lab		CM
Choice AR Category D:		
Progressive N—Plastic	NA	
Polycarbonate	ND	
•	MN	
Plastic Dyes - Solid Color (Except Pink I & II)	QV	
Anti-Reflective Coating D	Ų۷	
Polycarbonate BluTech Outdoor w/Lab		СМ
Choice AR Category D:		
Progressive N—Plastic	NA	
Polycarbonate	ND	
Polarized	NP	
Plastic Dyes - Solid Color (Except Pink I & II)	MN	
Anti-Reflective Coating D	QV	
		CM
Polycarbonate Transitions Signature GEN		CIVI
8 / XTRActive:	NA	
Progressive N—Plastic		
Polycarbonate	ND	
Photochromic	PP	
Polycarbonate sunsync / sunsync Drive		CM
XT / sunsync Elite:	NA	
XT / sunsync Elite: Progressive N—Plastic		
XT / sunsync Elite: Progressive N—Plastic Polycarbonate	NA ND PP	
XT / sunsync Elite: Progressive N—Plastic Polycarbonate Photochromic	ND	CNA
XT / sunsync Elite: Progressive N—Plastic Polycarbonate Photochromic Polycarbonate Transitions DriveWear /	ND	СМ
XT / sunsync Elite: Progressive N—Plastic Polycarbonate Photochromic Polycarbonate Transitions DriveWear / Vantage:	ND PP	СМ
XT / sunsync Elite: Progressive N—Plastic Polycarbonate Photochromic Polycarbonate Transitions DriveWear / Vantage: Progressive N—Plastic	ND PP NA	СМ
XT / sunsync Elite: Progressive N—Plastic Polycarbonate Photochromic Polycarbonate Transitions DriveWear / Vantage:	ND PP NA ND	СМ
XT / sunsync Elite: Progressive N—Plastic Polycarbonate Photochromic Polycarbonate Transitions DriveWear / Vantage: Progressive N—Plastic	ND PP NA ND NP	СМ
XT / sunsync Elite: Progressive N—Plastic Polycarbonate Photochromic Polycarbonate Transitions DriveWear / Vantage: Progressive N—Plastic Polycarbonate	ND PP NA ND	СМ
XT / sunsync Elite: Progressive N—Plastic Polycarbonate Photochromic Polycarbonate Transitions DriveWear / Vantage: Progressive N—Plastic Polycarbonate Polarized Photochromic	ND PP NA ND NP	
XT / sunsync Elite: Progressive N—Plastic Polycarbonate Photochromic Polycarbonate Transitions DriveWear / Vantage: Progressive N—Plastic Polycarbonate Polarized Photochromic Polycarbonate Polarized:	ND PP NA ND NP PP	СМ
XT / sunsync Elite: Progressive N—Plastic Polycarbonate Photochromic Polycarbonate Transitions DriveWear / Vantage: Progressive N—Plastic Polycarbonate Polarized Photochromic Polycarbonate Polarized: Progressive N—Plastic	ND PP NA ND NP PP	
XT / sunsync Elite: Progressive N—Plastic Polycarbonate Photochromic Polycarbonate Transitions DriveWear / Vantage: Progressive N—Plastic Polycarbonate Polarized Photochromic Polycarbonate Polarized: Progressive N—Plastic Polycarbonate	ND PP NA ND NP PP	
XT / sunsync Elite: Progressive N—Plastic Polycarbonate Photochromic Polycarbonate Transitions DriveWear / Vantage: Progressive N—Plastic Polycarbonate Polarized Photochromic Polycarbonate Polarized: Progressive N—Plastic	ND PP NA ND NP PP	СМ
XT / sunsync Elite: Progressive N—Plastic Polycarbonate Photochromic Polycarbonate Transitions DriveWear / Vantage: Progressive N—Plastic Polycarbonate Polarized Photochromic Polycarbonate Polarized: Progressive N—Plastic Polycarbonate	ND PP NA ND NP PP	
XT / sunsync Elite: Progressive N—Plastic Polycarbonate Photochromic Polycarbonate Transitions DriveWear / Vantage: Progressive N—Plastic Polycarbonate Polarized Photochromic Polycarbonate Polarized: Progressive N—Plastic Polycarbonate Polarized: Progressive N—Plastic Polycarbonate Polarized	ND PP NA ND NP PP	СМ

	Trivex Transitions Signature GEN 8/		CM
	_	NA	Ow
	XTRActive:	NB	
	Progressive N—Plastic		
	High Index Plastic 1.53-1.60/Trivex	PP	
	Photochromic		
	Trivex sunsync / sunsync Drive XT:		CM
	Progressive N—Plastic	NA	
	High Index Plastic 1.53-1.60/Trivex	NB	
	Photochromic	PP	
		ГГ	
	Trivex Transitions Vantage:		CM
	Progressive N—Plastic	NA	
	High Index Plastic 1.53-1.60/Trivex	NB	
	Polarized	NP	
	Photochromic	PP	
			014
	Trivex Polarized:		CM
	Progressive N—Plastic	NA	
	High Index Plastic 1.53-1.60/Trivex	NB	
	Polarized	NP	
Autograph II Office	1.50 Plastic:		
(Shamir)	Near Variable Focus	IA	
(Shariir)			
	1.60 High Index Plastic:		
	Near Variable Focus	IA	
	NVF - High Index Plastic 1.53-1.60/Trivex	IB	
	Polycarbonate:		
	Near Variable Focus	IA	
	Polycarbonate	ID	
	<u> </u>		
Autograph II/III SV	Digital 1.50 Plastic:		LC
Attitude (Shamir)	Digial Aspheric - Plastic	BA	
	Digital 1.50 Plastic Transitions Signature /		LC
	XTRActive:	BA	
	Digial Aspheric - Plastic	PP	
	Photochromic	ГГ	
	Digital 1.50 Plastic Transitions DriveWear /		LC
	Vantage:		
	Digial Aspheric - Plastic	BA	
	Polarized - Plastic A	DA	
	Photochromic	PP	
	Digital 1.50 Plastic Polarized:		LC
	Digial Aspheric - Plastic	ВА	
	Polarized - Plastic A	DA	
		DA	
	Digital 1.56 Mid Index Plastic:		LC
	Digial Aspheric - Plastic	BA	
	High Index Plastic 1.53-1.60/Trivex	BB	
	Digital 1.56 Mid Index Plastic Polarized:		LC
	Digial Aspheric - Plastic	BA	
	Polarized - Plastic A	DA	
		BB	
	High Index Plastic 1.53-1.60/Trivex	סט	
	Digital 1.60 High Index Plastic:		LC
	Aspheric Lenses—Plastic	BA	
	High Index Plastic 1.53-1.60/Trivex	BB	

BA BB PP	LC
BA DA DB	LC
BA BH	LC
BA BH PP	LC
BA DA DH	LC
BD	LC
BD PP	LC
BD DA PP	LC
BD DA	LC
BA BB	LC
BA BB PP	LC
BA DA DB PP	LC
BA DA DB	LC
	BB PP BA DA DB BA BH BA BH PP BA DA DH BD BD PP BD DA PP BD DA PP BA BB BA BB PP BA DA DB PP BA DA DB PP BA DA DB PP

Autograph III SV	Digital 1.56 BluTech Indoor:		LC
(Shamir)	Digital 1.36 Bit rechindoor. Digital Aspheric - Plastic	ВА	LO
(Silalilii)	High Index Plastic 1.53-1.60/Trivex	BB	
	Plastic Dyes - Solid Color (Except Pink I & II)	MN	
	· · · · · · · · · · · · · · · · · · ·		LC
	Digital 1.56 BluTech Outdoor: Digial Aspheric - Plastic	BA	LC
	Polarized - Plastic A	DA	
		DB	
	High Index Plastic 1.53-1.60/Trivex Plastic Dyes - Solid Color (Except Pink I & II)	MN	
	Digital 1.74 High Index Plastic:		LC
	Digial Aspheric - Plastic	BA	
	High Index Plastic 1.70 & Above	BJ	
	Digital 1.74 High Index Plastic Transitions		LC
	Signature:		
	Digial Aspheric - Plastic	BA	
	High Index Plastic 1.70 & Above	BJ	
	Photochromic	PP	
Autograph II SV Neox	Unavailable*		
(Shamir)	4.50 BL 4		014
Autograph	1.50 Plastic:	NΙΛ	CM
Intelligence Fixed	Progressive N—Plastic	NA	
11/13/15/18, Variable	1.50 Plastic Transitions Signature GEN 8 /:		CM
(Shamir)	Progressive N—Plastic	NA	
	Photochromic	PP	
	1.50 Plastic sunsync / sunsync Drive XT /		CM
	sunsync Elite:		
	Progressive N—Plastic	NA	
	Photochromic	PP	
	1.50 Plastic Transitions DriveWear /		CM
	Vantage:		
	Progressive N—Plastic	NA	
	Polarized	NP	
	Photochromic	PP	
	1.50 Plastic Polarized:		CM
	Progressive N—Plastic	NA	
	Polarized	NP	
	1.56 Mid Index Plastic:		CM
	Progressive N—Plastic	NA	
	High Index Plastic 1.53-1.60/Trivex	NB	
	1.56 BluTech Indoor:		CM
	Progressive N—Plastic	NA	Ç.,v.
	High Index Plastic 1.53-1.60/Trivex	NB	
	Plastic Dyes - Solid Color (Except Pink I & II)	MN	
	1.56 BluTech Outoor:		CM
	Progressive N—Plastic	NA	Civi
	High Index Plastic 1.53-1.60/Trivex	NB	
	Polarized	NP	
	Plastic Dyes - Solid Color (Except Pink I & II)	MN	
	· · · · · · · · · · · · · · · · · · ·		CM
	1.60 High Index Plastic:	NA	Civi
	Progressive N—Plastic High Index Plastic 1.53-1.60/Trivex	NB	
	Trigit muck Flastic 1.55-1.00/Trivex	ואט	

4 00 11 - 1 - 1 - 1		
1.60 High index	Relastic Transitions	CM
Signature GEN		
Progressive N—P		
	NB	
High Index Plastic	: 1.53-1.60/Trivex PP	
Photochromic	PP	
1 60 High Index	Plastic Polarized:	CM
Progressive N—P		•
High Index Plastic		
Polarized	NP	
1.67 High Index	Plastic	CM
		OW
Progressive N—P		
High Index Plastic	: 1.66/1.67 NH	
1.67 High Index	Plastic Polarized:	CM
Progressive N—P		•
High Index Plastic		
Polarized	NP	
1 67 High Index	Plastic Transitions	CM
		Olvi
Signature GEN		
Progressive N—P		
High Index Plastic	: 1.66/1.67 NH	
Photochromic	PP	
		014
	Plastic sunsync / sunsync	CM
Drive XT / suns	ync Elite:	
Progressive N—P		
High Index Plastic	idotio	
	PP	
Photochromic		
1.74 High Index	Plastic:	CM
Progressive N—P		
High Index Plastic	1.70 & Above	
1.74 High Index	Plastic Transitions	CM
Signature:		
	lastic NA	
Progressive N—P	143110	
High Index Plastic	1.70 0.710010	
Photochromic	PP	
Polycarbonate:		CM
I		JIVI
Progressive N—P		
Polycarbonate	ND	
	BluTech Indoor w/l ah	CNA
Polycarbonate		(JIVI
Polycarbonate		СМ
Choice AR Categ	jory D:	CIVI
Choice AR Category Progressive N—P	Jory D: lastic NA	Civi
Choice AR Categ	gory D: lastic NA ND	CIVI
Choice AR Category Progressive N—P Polycarbonate	gory D: lastic NA ND	CIVI
Progressive N—P Polycarbonate Plastic Dyes - Sol	lastic NA ND id Color (Except Pink I & II) MN	CIVI
Choice AR Category Progressive N—P Polycarbonate Plastic Dyes - Sol Anti-Reflective Co	lastic NA ND id Color (Except Pink I & II) MN eating D QV	
Choice AR Category Progressive N—P Polycarbonate Plastic Dyes - Sol Anti-Reflective Co	lastic NA ND id Color (Except Pink I & II) MN	CM
Polycarbonate Polycarbonate Polycarbonate Polycarbonate	plory D: Ilastic NA ND Id Color (Except Pink I & II) Pating D Reating D Reating D	
Choice AR Categoressive N—P Polycarbonate Plastic Dyes - Sol Anti-Reflective Co Polycarbonate Choice AR Categore	pory D: clastic NA ND id Color (Except Pink I & II) MN eating D QV BluTech Outdoor w/Lab pory D:	
Choice AR Categoressive N—P Polycarbonate Plastic Dyes - Sol Anti-Reflective Co Polycarbonate Choice AR Categoressive N—P	pory D: Plastic NA ND Id Color (Except Pink I & II) Pating D BluTech Outdoor w/Lab pory D: Plastic NA	
Choice AR Categoressive N—P Polycarbonate Plastic Dyes - Sol Anti-Reflective Co Polycarbonate Choice AR Categoressive N—P Polycarbonate	plastic NA ND id Color (Except Pink I & II) MN QV BluTech Outdoor w/Lab pory D: Plastic NA ND	
Choice AR Category Progressive N—P Polycarbonate Plastic Dyes - Sol Anti-Reflective Corporate Choice AR Category Progressive N—P Polycarbonate Polarized	plastic NA ND id Color (Except Pink I & II) MN outing D QV BluTech Outdoor w/Lab pory D: Plastic NA ND NP	
Choice AR Category Progressive N—P Polycarbonate Plastic Dyes - Sol Anti-Reflective Composition Progressive N—P Polycarbonate Polycarbonate Polycarbonate Polarized Plastic Dyes - Sol	Jory D: Jor	
Choice AR Category Progressive N—P Polycarbonate Plastic Dyes - Sol Anti-Reflective Corporate Choice AR Category Progressive N—P Polycarbonate Polarized	Jory D: Jor	

	Polycarbonate Transitions Signature GEN	I	CM
	8:		
	Progressive N—Plastic	NA	
	Polycarbonate	ND	
	Photochromic	PP	
	Polycarbonate sunsync / sunsync Drive		CM
	XT / sunsync Elite:	NA	
	Progressive N—Plastic	ND	
	Polycarbonate Photochromic	PP	
	Polycarbonate Transitions DriveWear /		CM
	Vantage:		
	Progressive N—Plastic	NA	
	Polycarbonate	ND	
	Polarized	NP	
	Photochromic	PP	
	Polycarbonate Polarized:		CM
	Progressive N—Plastic	NA	
	Polycarbonate	ND	
	Polarized	NP	
	Trivex:		СМ
	Progressive N—Plastic	NA	
	High Index Plastic 1.53-1.60/Trivex	NB	
	Trivex Transitions Signature GEN 8:		СМ
	Progressive N—Plastic	NA	
	High Index Plastic 1.53-1.60/Trivex	NB	
	Photochromic	PP	
	Trivex sunsync / sunsync Drive XT:		СМ
	Progressive N—Plastic	NA	
	High Index Plastic 1.53-1.60/Trivex	NB	
	Photochromic	PP	
	Trivex Transitions Vantage:		СМ
	Progressive N—Plastic	NA	
	High Index Plastic 1.53-1.60/Trivex	NB	
	Polarized	NP	
	Photochromic	PP	
	Trivex Polarized:		СМ
	Progressive N—Plastic	NA	
	High Index Plastic 1.53-1.60/Trivex	NB	
	Polarized	NP	
Avalanche Ultra (Truckee Meadows)	Anti-Reflective Coating C	QT	LC
Avantek (HOYA)	Genuine Hoya brand: Proprietary Genuine Brar Frame. Refer to the Billing Procedures for Proprietary Le Orders.		e
AVALVOT Casting	Plastic Dyes - Solid Color (Except Pink I & II)	MN	LC
AVN-VDT Coating			LU
(AVN)	Anti-Reflective Coating D	QV	
	UV Protection	SV	

В			
Blue Blocker	Plastic Dyes - Solid Color (Except Pink I & II) or	MN	LC
	Plastic Dyes - Gradient	MP	
	UV Protection	SV	
BluCrystal (Signet	Anti-Reflective Coating A	QM	LC
Armorlite)			
BluTech/Ultra Lenses	SV Indoor 1.56 Mid-Index Plastic:		LC
(BluTech, LLC)	High Index Plastic 1.53-1.60/Trivex	AB	
	Plastic Dyes - Solid Color (Except Pink I & II)	MN	
	SV Outdoor 1.56 Mid-Index Plastic:		LC
	Polarized - Plastic A	DA	
	High Index Plastic 1.53-1.60/Trivex	DB	
	Plastic Dyes - Solid Color (Except Pink I & II)	MN	
	Polycarbonate BluTech w/Lab Choice AR		LC
	Category D:		
	Polycarbonate	AD	
	Plastic Dyes - Solid Color (Except Pink I & II)	MN	
	Anti-Reflective Coating D	QV	
	Polycarbonate Outdoor BluTech w/Lab Choice		LC
	AR Category D:		
	Polarized - Plastic A	DA	
	Polarized Polycarbonate	DD	
	Plastic Dyes - Solid Color (Except Pink I & II)	MN	
	Anti-Reflective Coating D	QV	
Blue Eliminator I	Plastic Dyes—Gradients	MP	LC
(North American Coating	UV Protection	SV	
Co.)			
Blue Eliminator II	Mirror Coating—Solid or Single Gradient	QP	LC
			LU
(North American Coating	UV Protection	SV	LC
`	UV Protection		LO
Čo.)			
Čo.)	Polycarbonate Spherical:		LC
Čo.)	Polycarbonate Spherical: Polycarbonate	SV	LC
Co.)	Polycarbonate Spherical: Polycarbonate Trivex Spherical:	SV	
Co.)	Polycarbonate Spherical: Polycarbonate Trivex Spherical: High Index Plastic 1.53-1.60/Trivex	SV	LC LC
Co.)	Polycarbonate Spherical: Polycarbonate Trivex Spherical: High Index Plastic 1.53-1.60/Trivex 1.67 High Index Plastic Spherical:	AD AB	LC
Co.)	Polycarbonate Spherical: Polycarbonate Trivex Spherical: High Index Plastic 1.53-1.60/Trivex 1.67 High Index Plastic Spherical: High Index Plastic 1.66/1.67	SV	LC LC
Co.)	Polycarbonate Spherical: Polycarbonate Trivex Spherical: High Index Plastic 1.53-1.60/Trivex 1.67 High Index Plastic Spherical: High Index Plastic 1.66/1.67 Digital Polycarbonate:	AD AB AH	LC LC
Čo.)	Polycarbonate Spherical: Polycarbonate Trivex Spherical: High Index Plastic 1.53-1.60/Trivex 1.67 High Index Plastic Spherical: High Index Plastic 1.66/1.67	AD AB	LC LC
Co.)	Polycarbonate Spherical: Polycarbonate Trivex Spherical: High Index Plastic 1.53-1.60/Trivex 1.67 High Index Plastic Spherical: High Index Plastic 1.66/1.67 Digital Polycarbonate:	AD AB AH	LC LC
Co.)	Polycarbonate Spherical: Polycarbonate Trivex Spherical: High Index Plastic 1.53-1.60/Trivex 1.67 High Index Plastic Spherical: High Index Plastic 1.66/1.67 Digital Polycarbonate: Digial Aspheric - Polycarbonate	AD AB AH BD	LC LC LC
Co.)	Polycarbonate Spherical: Polycarbonate Trivex Spherical: High Index Plastic 1.53-1.60/Trivex 1.67 High Index Plastic Spherical: High Index Plastic 1.66/1.67 Digital Polycarbonate: Digial Aspheric - Polycarbonate Digital Trivex:	AD AB AH BD	LC LC LC
Čo.)	Polycarbonate Spherical: Polycarbonate Trivex Spherical: High Index Plastic 1.53-1.60/Trivex 1.67 High Index Plastic Spherical: High Index Plastic 1.66/1.67 Digital Polycarbonate: Digial Aspheric - Polycarbonate Digital Trivex: Digial Aspheric - Plastic High Index Plastic 1.53-1.60/Trivex	AD AB AH BD	LC LC LC
Čo.)	Polycarbonate Spherical: Polycarbonate Trivex Spherical: High Index Plastic 1.53-1.60/Trivex 1.67 High Index Plastic Spherical: High Index Plastic 1.66/1.67 Digital Polycarbonate: Digial Aspheric - Polycarbonate Digital Trivex: Digial Aspheric - Plastic High Index Plastic 1.53-1.60/Trivex Digital 1.67 High Index Plastic:	AD AB AH BD	LC LC LC LC
Čo.)	Polycarbonate Spherical: Polycarbonate Trivex Spherical: High Index Plastic 1.53-1.60/Trivex 1.67 High Index Plastic Spherical: High Index Plastic 1.66/1.67 Digital Polycarbonate: Digial Aspheric - Polycarbonate Digital Trivex: Digial Aspheric - Plastic High Index Plastic 1.53-1.60/Trivex	AD AB AH BD BA BB	LC LC LC LC
Co.) BlueZero (Shamir)	Polycarbonate Spherical: Polycarbonate Trivex Spherical: High Index Plastic 1.53-1.60/Trivex 1.67 High Index Plastic Spherical: High Index Plastic 1.66/1.67 Digital Polycarbonate: Digial Aspheric - Polycarbonate Digital Trivex: Digial Aspheric - Plastic High Index Plastic 1.53-1.60/Trivex Digital 1.67 High Index Plastic: Digial Aspheric - Plastic High Index Plastic 1.66/1.67	AD AB AH BD BA BB BA BH	LC LC LC LC
Co.) BlueZero (Shamir)	Polycarbonate Spherical: Polycarbonate Trivex Spherical: High Index Plastic 1.53-1.60/Trivex 1.67 High Index Plastic Spherical: High Index Plastic 1.66/1.67 Digital Polycarbonate: Digial Aspheric - Polycarbonate Digital Trivex: Digial Aspheric - Plastic High Index Plastic 1.53-1.60/Trivex Digital 1.67 High Index Plastic: Digial Aspheric - Plastic	AD AB AH BD BA BB BA BH	LC LC LC LC
Co.) BlueZero (Shamir)	Polycarbonate Spherical: Polycarbonate Trivex Spherical: High Index Plastic 1.53-1.60/Trivex 1.67 High Index Plastic Spherical: High Index Plastic 1.66/1.67 Digital Polycarbonate: Digial Aspheric - Polycarbonate Digital Trivex: Digial Aspheric - Plastic High Index Plastic 1.53-1.60/Trivex Digital 1.67 High Index Plastic: Digial Aspheric - Plastic High Index Plastic 1.66/1.67 Genuine Bollé brand: Proprietary Genuine Brand Frame.	AD AB AH BD BA BB BA BH d Lens &	LC LC LC LC
Co.) BlueZero (Shamir)	Polycarbonate Spherical: Polycarbonate Trivex Spherical: High Index Plastic 1.53-1.60/Trivex 1.67 High Index Plastic Spherical: High Index Plastic 1.66/1.67 Digital Polycarbonate: Digial Aspheric - Polycarbonate Digital Trivex: Digial Aspheric - Plastic High Index Plastic 1.53-1.60/Trivex Digital 1.67 High Index Plastic: Digial Aspheric - Plastic High Index Plastic 1.66/1.67 Genuine Bollé brand: Proprietary Genuine Brand	AD AB AH BD BA BB BA BH d Lens &	LC LC LC LC
BlueZero (Shamir) Bollé (Bollé America)	Polycarbonate Spherical: Polycarbonate Trivex Spherical: High Index Plastic 1.53-1.60/Trivex 1.67 High Index Plastic Spherical: High Index Plastic 1.66/1.67 Digital Polycarbonate: Digial Aspheric - Polycarbonate Digital Trivex: Digial Aspheric - Plastic High Index Plastic 1.53-1.60/Trivex Digital 1.67 High Index Plastic: Digial Aspheric - Plastic High Index Plastic 1.66/1.67 Genuine Bollé brand: Proprietary Genuine Brand Frame. Refer to the Billing Procedures for Proprietary Len Orders.	AD AB AH BD BA BB BA BH d Lens &	LC LC LC LC
(North American Coating Co.) BlueZero (Shamir) Bollé (Bollé America) Bristolite (Bristol C&D, Inc.)	Polycarbonate Spherical: Polycarbonate Trivex Spherical: High Index Plastic 1.53-1.60/Trivex 1.67 High Index Plastic Spherical: High Index Plastic 1.66/1.67 Digital Polycarbonate: Digial Aspheric - Polycarbonate Digital Trivex: Digial Aspheric - Plastic High Index Plastic 1.53-1.60/Trivex Digital 1.67 High Index Plastic: Digial Aspheric - Plastic High Index Plastic 1.66/1.67 Genuine Bollé brand: Proprietary Genuine Brand Frame. Refer to the Billing Procedures for Proprietary Len	AD AB AH BD BA BB BA BH d Lens &	LC LC LC LC

	Note: For cataract patients, choose Lenticular S\BF or Lenticular TF under Vision Type in eClaimpatient.		to
С	L.		
Camouflage (Camouflage)	Edge Coating	SQ	
Chemistrie Magnetic Lens System (Eyenavision)	Charge your patient 80% of U&C for the magnetic lenses.	c clip on	
Clarion XS AR (Sutherlin Optical)	Anti-Reflective Coating C	QT	LC
Clarion XS Plus AR (Sutherlin Optical)	Anti-Reflective Coating D	QV	LC
Claris AR (Clear Sight)	Anti-Reflective Coating C	QT	LC
Clear 16 (X-Cel)	High Index Glass 1.60-1.80 (Clear)	AF	LC
Clear Blue Filter (Vision-Ease)	Polycarbonate Spherical: Polycarbonate	AD	LC
Click 12	Genuine Click 12 brand: Proprietary Frame Mou Refer to the Billing Procedures for Proprietary Le Orders.		е
Chromagen (Chromagen Vision LLC)	Unavailable*		
Cobalt AR (Quantum Innovations)	Anti-Reflective Coating B	QN	LC
Cobalt Plus AR (Quantum Innovations)	Anti-Reflective Coating C	QT	LC
Color Free AR (Optima)	Unavailable*		
ColorMatic Extra (Rodenstock)	Single Vision 1.54 Mid-Index Plastic: High Index Plastic 1.53-1.60/Trivex Photochromic	AB PP	LC
	FT28 1.50 Plastic: Photochromic	PP	LC
ColorMax Color Vision Enhancement (ColorMax)	Unavailable*		
CompuClear (Essilor)	Unavailable*		
Computer Lenses	See CRT (VDT) Coating or CRT Trifocal Lenses.		
Cool Blue Coating (Carl Zeiss Vision)	Ski Type Coating	QR	LC
Coppertone (Vision- Ease)	SV/FT28/7x28 Polycarbonate Polarized: Polarized - Plastic A Polarized Polycarbonate	DA DD	LC
Costa Del Mar (Costa Del Mar)	Genuine Costa Del Mar brand: Proprietary Genu Lens & Frame. Refer to the Billing Procedures for Proprietary Le Orders.		e

CPF - Corning Photochromic Filter (Corning Medical Optics)	Unavailable*	
Crizal Avance UV Coating (Essilor)	Anti-Reflective Coating D UV Protection - Backside	QV BV
Crizal Alize UV Coating (Essilor)	Anti-Reflective Coating C UV Protection - Backside	QT BV
Crizal Easy UV Coating (Essilor)	Anti-Reflective Coating B UV Protection - Backside	QN BV
Crizal Prevencia Coating (Essilor)	Anti-Reflective Coating D UV Protection - Backside	QV BV
Crizal Prevencia Kids (Essilor)	Polycarbonate Anti-Reflective Coating B UV Protection - Backside	AD QN BV
Crizal Sapphire 360 UV Coating (Essilor)	Anti-Reflective Coating D UV Protection – Backside	QV BV
Crizal SunShield Coating (aka Crizal SunShield UV) (Essilor)	Anti-Reflective Coating D	QV
Crizal SunShield Mirror Coating (aka Crizal SunShield UV Mirror) (Essilor)	Anti-Reflective Coating D Mirror Coating	QV QP
Crizal UV Kids (Essilor)	Polycarbonate Anti-Reflective Coating A	AD QM
CRT (VDT) Coating	CRT coatings can come in different varieties lens enhancements should be based on the particular CRT coating.	• • •
CRT Trifocal Lenses (Vision-Ease)	Occupational Lenses—choose Trifocal und eClaim; no charge to the patient.	ler Vision Type in
D		
Datalite (Vision-Ease)	Occupational Lenses—choose Trifocal und eClaim; no charge to the patient.	ler Vision Type in
Definity w/ Dual Add 2.0 (Essilor)	1.50 Plastic: Progressive F—Plastic	FA
	1.50 Plastic Polarized: Progressive F—Plastic Polarized	FA FP
	1.60 High Index Plastic: Progressive F—Plastic High Index Plastic 1.53-1.60/Trivex	FA FB
	1.67 High Index Plastic: Progressive F—Plastic High Index Plastic 1.66/1.67	FA FH
	1.74 High Index Plastic w/ applicable Progressive F—Plastic High Index Plastic 1.70 & Above Anti-Reflective Coating C Crizal Alize UV	FA FJ QT BV

	I	
	1.74 High Index Plastic w/ applicable AR:	
	Progressive F—Plastic	FA
	High Index Plastic 1.70 & Above	FJ
		QV
	Anti-Reflective Coating D	
	UV Protection—Backside	BV
	Crizal Avance UV, Crizal Prevencia and Crizal	
	Sapphire 360 UV	
	Polycarbonate:	
	Progressive F—Plastic	FA
	Polycarbonate	FD
	Polycarbonate Polarized:	
	Progressive F—Plastic	FA
	Polycarbonate	FD
		FP
	Polarized	I F
	Trivex:	
	Progressive F—Plastic	FA
		FB
	High Index Plastic 1.53-1.60/Trivex	ט ו
Definity Short w/ Dual	1.50 Plastic:	
Add 2.0 (Essilor)	Progressive F—Plastic	FA
AUU E.U (LOSIIUI)		
	1.50 Plastic Polarized:	
	Progressive F—Plastic	FA
	Polarized	FP
	1.60 High Index Plastic:	
	Progressive F—Plastic	FA
	High Index Plastic 1.53-1.60/Trivex	FB
	1.67 High Index Plastic:	
	Progressive F—Plastic	FA
	High Index Plastic 1.66/1.67	FH
	1.74 High Index Plastic w/ applicable AR:	
	Progressive F—Plastic	FA
	High Index Plastic 1.70 & Above	FJ
	Anti-Reflective Coating C	QT
	Crizal Alize UV	BV
		:
	1.74 High Index Plastic w/ applicable AR:	
	Progressive F—Plastic	FA
	High Index Plastic 1.70 & Above	FJ
		QV
	Anti-Reflective Coating D	BV
	UV Protection—Backside	υv
	Crizal Avance UV, Crizal Prevencia and Crizal	
	Sapphire 360 UV	
	Polycarbonate:	
	Progressive F—Plastic	FA
	Polycarbonate	FD
	<u> </u>	
	Polycarbonate Polarized:	Ε.Δ.
	Progressive F—Plastic	FA
	Polycarbonate	FD
	Polarized	FP
	Trivex:	
	Progressive F—Plastic	FA
	High Index Plastic 1.53-1.60/Trivex	FB
	1	

Definity 3 (Essilor)	Unavailable*		
Definity 3 Plus (Essilor)	Unavailable*		
Duo Bifocal (Shamir)	Digital 1.50 Plastic: Digial Aspheric - Plastic	ВА	LC
	Digital 1.50 Plastic Polarized: Digial Aspheric - Plastic Polarized - Plastic A	BA DA	LC
	Digital 1.50 Plastic Transitions DriveWear / Vantage: Digial Aspheric - Plastic	BA	LC
	Polarized - Plastic A Photochromic	DA PP	
	Digital 1.50 Plastic Transitions Signature / XTRActive: Digial Aspheric - Plastic Photochromic	BA PP	LC
	Digital 1.56 Mid Index Plastic: Digial Aspheric - Plastic High Index Plastic 1.53-1.60/Trivex	BA BB	LC
	Digital 1.56 Mid Index Plastic Polarized: Digial Aspheric - Plastic Polarized - Plastic A High Index Plastic 1.53-1.60/Trivex	BA DA DB	LC
	1.56 BluTech Indoor: Digial Aspheric - Plastic High Index Plastic 1.53-1.60/Trivex Plastic Dyes - Solid Color (Except Pink I & II)	BA BB MN	LC
	1.56 BluTech Outdoor: Digial Aspheric - Plastic Polarized - Plastic A High Index Plastic 1.53-1.60/Trivex Plastic Dyes - Solid Color (Except Pink I & II)	BA DA DB MN	LC
	Digital 1.60 High Index Plastic: Aspheric Lenses—Plastic High Index Plastic 1.53-1.60/Trivex	BA BB	LC
	Digital 1.60 High Index Plastic Transitions Signature / XTRActive: Digial Aspheric - Plastic High Index Plastic 1.53-1.60/Trivex Photochromic	BA BB PP	LC
	Digital 1.60 High Index Plastic Polarized: Digial Aspheric - Plastic Polarized - Plastic A High Index Plastic 1.53-1.60/Trivex	BA DA DB	LC
	Digital 1.67 High Index Plastic: Digial Aspheric - Plastic High Index Plastic 1.66/1.67	BA BH	LC

	Digital 1.67 High Index Plastic Transitions		LC
	Signature / XTRActive:	ВА	
	Digial Aspheric - Plastic	BH	
	High Index Plastic 1.53-1.60/Trivex Photochromic	PP	
	Digital 1.67 High Index Plastic Polarized:	D.A	LC
	Digial Aspheric - Plastic	BA	
	Polarized - Plastic A	DA	
	High Index Plastic 1.66/1.67	BH	
	Digital Polycarbonate: Digial Aspheric - Polycarbonate	BD	LC
	Digital Polycarbonate Transitions Signature / XTRActive:		LC
	Digial Aspheric - Polycarbonate	BD	
	Photochromic	PP	
	Digital Polycarbonate Transitions Vantage: Digial Aspheric - Polycarbonate		LC
	Polarized - Plastic A	BD	
	Photochromic	DA	
	The total mention	PP	
	Digital Polycarbonate Polarized:		LC
	Digial Aspheric - Polycarbonate	BD	
	Polarized - Plastic A	DA	
	Digital Trivex:		LC
	Digial Aspheric - Plastic	BA	
	High Index Plastic 1.53-1.60/Trivex	BB	
	Digital Trivex Transitions XTRActive:		LC
	Digial Aspheric - Plastic	BA	
	High Index Plastic 1.53-1.60/Trivex	BB	
	Photochromic	PP	
	Digital Trivex Polarized:		LC
	Digial Aspheric - Plastic	BA	
	Polarized - Plastic A	DA	
	High Index Plastic 1.53-1.60/Trivex	DB	
Duratuff (Superior Ophthalmic Coatings)	Anti-Reflective Coating B	QN	LC
	Anti-Reflective Coating C	QT	LC
Duratuff EZ (Superior Ophthalmic Coatings)	-		
Duratuff Plus Sun (Superior Ophthalmic Coatings)	Anti-Reflective Coating D	QV	LC
Duratuff with EZ Clear (Superior	Anti-Reflective Coating D	QV	LC
Ophthalmic Coatings)			
Duratuff with EZ Plus (Superior Ophthalmic Coatings)	Anti-Reflective Coating D	QV	LC
DuraVision	Anti-Reflective Coating D	QV	
BlueProtect UV (Carl Zeiss Vision)			
DuraVision Chrome (Carl Zeiss Vision)	Anti-Reflective Coating B	QN	

DuraVision Platinum UV (Carl Zeiss Vision)	Anti-Reflective Coating D	QV
DuraVision Silver UV (Carl Zeiss Vision)	Anti-Reflective Coating C	QT
DuraVision Sun UV (Carl Zeiss Vision)	Anti-Reflective Coating D	QV
E		
Easy Lite 1.55 (Younger)	1.55 Mid Index Plastic, SV, FT28, FT35: High Index Plastic 1.53-1.60/Trivex	LC AB
Element 16/19 (Shamir)	1.50 Plastic: Progressive J—Plastic	JA
(Ghainii)	1.50 Plastic sunsync / sunsync Drive XT / sunsync Elite:	
	Progressive J—Plastic Photochromic	JA PP
	1.50 Plastic Transitions Signature GEN 8: Progressive J—Plastic Photochromic	JA PP
	1.50 Plastic Polarized: Progressive J—Plastic Polarized	JA JP
	1.60 High Index Plastic: Progressive J—Plastic High Index Plastic 1.53-1.60/Trivex	JA JB
	1.60 High Index Plastic Transitions Signature GEN 8: Progressive J—Plastic High Index Plastic 1.53-1.60/Trivex Photochromic	JA JB PP
	1.67 High Index Plastic: Progressive J—Plastic High Index Plastic 1.66/1.67	JA JH
	1.67 High Index Plastic Transitions Signature GEN 8: Progressive J—Plastic High Index Plastic 1.66/1.67 Photochromic	JA JH PP
	1.67 High Index Plastic sunsync / sunsync Drive XT / sunsync Elite: Progressive J—Plastic High Index Plastic 1.66/1.67 Photochromic	JA JH PP
	1.67 High Index Plastic Transitions Signature: Progressive J—Plastic High Index Plastic 1.66/1.67 Photochromic	JA JH PP
	Polycarbonate: Progressive J—Plastic Polycarbonate	JA JD

	Delveerbenete DivTeeb Indeer/I al-		
	Polycarbonate BluTech Indoor w/Lab		
	Choice AR Category D: Progressive J—Plastic	JA	
	Polycarbonate	JD	
	Plastic Dyes - Solid Color (Except Pink I & II)	MN	
	Anti-Reflective Coating D	QV	
	Polycarbonate BluTech Outdoor w/Lab		
	Choice AR Category D:	JA	
	Progressive J—Plastic Polycarbonate	JD	
	Polarized	JP	
	Plastic Dyes - Solid Color (Except Pink I & II)	MN	
	Anti-Reflective Coating D	QV	
	Polycarbonate sunsync / sunsync Drive		
	XT / sunsync Elite: Progressive J—Plastic	JA	
	Polycarbonate	JD	
	Photochromic	PP	
	Polycarbonate Transitions Signature GE	N	
	8 / XTRActive: Progressive J—Plastic	JA	
	Polycarbonate	JD	
	Photochromic	PP	
	Polycarbonate Polarized:		
	Progressive J—Plastic	JA	
	Polycarbonate	JD	
	Polarized	JP	
	Trivex:		
	Progressive J—Plastic	JA	
	High Index Plastic 1.53-1.60/Trivex	JB	
	Trivex sunsync / sunsync Drive XT:	1.0	
	Progressive J—Plastic	JA JB	
	High Index Plastic 1.53-1.60/Trivex	PP	
	Photochromic Trivex Transitions Signature GEN 8/	1.1	
	XTRActive:		
	Progressive J—Plastic	JA	
	High Index Plastic 1.53-1.60/Trivex	JB	
	Photochromic	PP	
Emergencee (Adlens)	Unavailable*		
Empower (Pixel Optics)	Unavailable*		
Encepcion (Vmax)	Unavailable*	OT.	1.0
Encore Sun (Encore Optics)	Anti-Reflective Coating C	QT	LC
Endura (Satis Vacuum)	Anti-Reflective Coating B	QN	
Essilor Bifocal AB (Essilor)	Digital Plastic: Digial Aspheric - Plastic	ВА	LC
	Digital Plastic Transitions:		LC
	= 13.100 1 100 110 110 110 110 1		
	Digial Aspheric - Plastic Photochromic	BA PP	

	Divided 4 07 High Indeed Disable		1.0
	Digital 1.67 High Index Plastic:	DΛ	LC
	Digial Aspheric - Plastic	BA	
	High Index Plastic 1.66/1.67	BH	
	Digital Polycarbonate:		LC
	Digial Aspheric - Polycarbonate	BD	
Essilor Colors	Solid Tint:		LC
		MN	LC
(Essilor)	Plastic Dyes - Solid Color (Except Pink I & II)	IVIIN	
	Gradient Tint:		LC
	Use Plastic Dyes- Gradient	MP	
	Polarized Solid Tint:		LC
	Use applicable polarized lens enhancement code		20
	· · · · · · · · · · · · · · · · · · ·	MN	
	and Plastic Dyes - Solid Color (Except Pink I & II)	IVIII	
	Polarized Gradient Tint:		LC
	Use applicable polarized lens enhancement code		
	and Plastic Dyes- Gradient	MP	
Essilor Computer	Airwear w/ applicable AR:		
Essilor Computer	Near Variable Focus - Plastic	IA	
Lens (Essilor)		ID	
	NVF - Polycarbonate	טו	
	0:		
	Crizal Easy UV, Crizal Alize UV, Crizal Avance		
	UV, or Crizal Prevencia		
Essilor Ideal (Essilor)	1.50 Plastic:		
,	Progressive K—Plastic	KA	
	1.50 Plastic Transitions Signature GEN 8 /		
	_		
	XTRActive:	KA	
	Progressive K—Plastic	PP	
	Photochromic	ГГ	
	1.50 Plastic Transitions Vantage:		
	Progressive K—Plastic	KA	
	Polarized	KP	
	Photochromic	PP	
	1.50 Plastic Polarized:	LΑ	
	Progressive K—Plastic	KA	
	Polarized	KP	
	1.60 High Index Plastic:		
	Progressive K—Plastic	KA	
	High Index Plastic 1.53-1.60/Trivex	KB	
	1.60 High Index Plastic Transitions		
	9		
	Signature GEN 8:	KA	
	Progressive K—Plastic	KB	
	High Index Plastic 1.53-1.60/Trivex	ND PP	
	Photochromic		
	1.67 High Index Plastic:		
	Progressive K—Plastic	KA	
	High Index Plastic 1.66/1.67	KH	
	1.67 High Index Plastic Transitions		
	Signature GEN 8 / XTRActive:	IZΛ	
	Progressive K—Plastic	KA	
	High Index Plastic 1.66/1.67	KH	
	Photochromic	PP	

	1.67 High Index Plastic Polarized:	
	Progressive K—Plastic	KA
	High Index Plastic 1.66/1.67	KH
	Polarized	KP
	Polycarbonate:	144
	Progressive K—Plastic	KA
	Polycarbonate	KD
	Polycarbonate Transitions Signature GEN	
	8 / XTRActive:	
	Progressive K—Plastic	KA
		KD
	Polycarbonate	PP
	Photochromic	' '
	Polycarbonate Transitions Vantage:	
	Progressive K—Plastic	KA
	Polycarbonate	KD
	Polarized	KP
	Photochromic	PP
	Polycarbonate Polarized:	17.0
	Progressive K—Plastic	KA
	Polycarbonate	KD
	Polarized	KP
	Trivex:	
	Progressive K—Plastic	KA
	High Index Plastic 1.53-1.60/Trivex	KB
		110
	Trivex Transitions Signature GEN 8 /	
	XTRActive:	1.6.0
	Progressive K—Plastic	KA
	High Index Plastic 1.53-1.60/Trivex	KB
	Photochromic	PP
Essilor Ideal	1.50 Plastic:	
Advanced (Essilor)	Progressive J—Plastic	JA
Advanced (Essilor)		071
	1.50 Plastic Transitions Signature GEN 8 /	
	XTRActive:	
	Progressive J—Plastic	JA
	Photochromic	PP
	1.50 Plastic Transitions Vantage:	
	Progressive J—Plastic	JA
	Polarized	JP
		PP
	Photochromic	r r
	1.50 Plastic Polarized:	
	Progressive J—Plastic	JA
	Polarized	JP
	1.60 High Index Plastic:	
	Progressive J—Plastic	JA
		JB
	High Index Plastic 1.53-1.60/Trivex	00
	1.60 High Index Plastic Transitions	
	Signature GEN 8:	
	Progressive J—Plastic	JA
	High Index Plastic 1.53-1.60/Trivex	JB
	Photochromic	PP
	1 HOLOGII OHIIC	

	4.07.11.1.1.1.1.1.1.1.		
	1.67 High Index Plastic:		
	Progressive J—Plastic	JA	
	High Index Plastic 1.66/1.67	JH	
	1.67 High Index Plastic Transitions		
	_		
	Signature GEN 8 / XTRActive:	JA	
	Progressive J—Plastic		
	High Index Plastic 1.66/1.67	JH	
	Photochromic	PP	
	1.67 High Index Plastic Polarized:		
		JA	
	Progressive J—Plastic	JH	
	High Index Plastic 1.66/1.67		
	Polarized	JP	
	Polycarbonate:		
	Progressive J—Plastic	JA	
	Polycarbonate	JD	
	•		
	Polycarbonate Transitions Signature G 8 / XTRActive:	EN	
		JA	
	Progressive J—Plastic	JD	
	Polycarbonate	PP	
	Photochromic	ΓΓ	
	Polycarbonate Transitions Vantage:	JA	
	Progressive J—Plastic		
	Polycarbonate	JD	
	Polarized	JP	
	Photochromic	PP	
	Polycarbonate Polarized:		
	Progressive I—Plastic	JA	
	Progressive J—Plastic	JA .ID	
	Progressive J—Plastic Polycarbonate	JD	
	Progressive J—Plastic Polycarbonate Polarized		
	Progressive J—Plastic Polycarbonate	JD JP	
	Progressive J—Plastic Polycarbonate Polarized	JD	
	Progressive J—Plastic Polycarbonate Polarized Trivex:	JD JP	
	Progressive J—Plastic Polycarbonate Polarized Trivex: Progressive J—Plastic High Index Plastic 1.53-1.60/Trivex	JD JP JA	
	Progressive J—Plastic Polycarbonate Polarized Trivex: Progressive J—Plastic High Index Plastic 1.53-1.60/Trivex Trivex Transitions Signature GEN 8 /	JD JP JA	
	Progressive J—Plastic Polycarbonate Polarized Trivex: Progressive J—Plastic High Index Plastic 1.53-1.60/Trivex Trivex Transitions Signature GEN 8 / XTRActive:	JD JP JA JB	
	Progressive J—Plastic Polycarbonate Polarized Trivex: Progressive J—Plastic High Index Plastic 1.53-1.60/Trivex Trivex Transitions Signature GEN 8 / XTRActive: Progressive J—Plastic	JD JP JA JB JA JB	
	Progressive J—Plastic Polycarbonate Polarized Trivex: Progressive J—Plastic High Index Plastic 1.53-1.60/Trivex Trivex Transitions Signature GEN 8 / XTRActive: Progressive J—Plastic High Index Plastic 1.53-1.60/Trivex	JD JP JA JB	
	Progressive J—Plastic Polycarbonate Polarized Trivex: Progressive J—Plastic High Index Plastic 1.53-1.60/Trivex Trivex Transitions Signature GEN 8 / XTRActive: Progressive J—Plastic High Index Plastic 1.53-1.60/Trivex Photochromic	JD JP JA JB JA JB	
Essilor Ideal	Progressive J—Plastic Polycarbonate Polarized Trivex: Progressive J—Plastic High Index Plastic 1.53-1.60/Trivex Trivex Transitions Signature GEN 8 / XTRActive: Progressive J—Plastic High Index Plastic 1.53-1.60/Trivex Photochromic 1.50 Plastic:	JD JP JA JB JA JB PP	
Essilor Ideal Advanced Wrap	Progressive J—Plastic Polycarbonate Polarized Trivex: Progressive J—Plastic High Index Plastic 1.53-1.60/Trivex Trivex Transitions Signature GEN 8 / XTRActive: Progressive J—Plastic High Index Plastic 1.53-1.60/Trivex Photochromic	JD JP JA JB JA JB	
	Progressive J—Plastic Polycarbonate Polarized Trivex: Progressive J—Plastic High Index Plastic 1.53-1.60/Trivex Trivex Transitions Signature GEN 8 / XTRActive: Progressive J—Plastic High Index Plastic 1.53-1.60/Trivex Photochromic 1.50 Plastic:	JD JP JA JB JB PP	
Advanced Wrap	Progressive J—Plastic Polycarbonate Polarized Trivex: Progressive J—Plastic High Index Plastic 1.53-1.60/Trivex Trivex Transitions Signature GEN 8 / XTRActive: Progressive J—Plastic High Index Plastic 1.53-1.60/Trivex Photochromic 1.50 Plastic: Progressive J—Plastic	JD JP JA JB JB PP	
Advanced Wrap	Progressive J—Plastic Polycarbonate Polarized Trivex: Progressive J—Plastic High Index Plastic 1.53-1.60/Trivex Trivex Transitions Signature GEN 8 / XTRActive: Progressive J—Plastic High Index Plastic 1.53-1.60/Trivex Photochromic 1.50 Plastic: Progressive J—Plastic 1.50 Plastic Transitions Signature GEN XTRActive:	JD JP JA JB JB PP	
Advanced Wrap	Progressive J—Plastic Polycarbonate Polarized Trivex: Progressive J—Plastic High Index Plastic 1.53-1.60/Trivex Trivex Transitions Signature GEN 8 / XTRActive: Progressive J—Plastic High Index Plastic 1.53-1.60/Trivex Photochromic 1.50 Plastic: Progressive J—Plastic 1.50 Plastic Transitions Signature GEN XTRActive: Progressive J—Plastic	JD JP JA JB JA JB PP	
Advanced Wrap	Progressive J—Plastic Polycarbonate Polarized Trivex: Progressive J—Plastic High Index Plastic 1.53-1.60/Trivex Trivex Transitions Signature GEN 8 / XTRActive: Progressive J—Plastic High Index Plastic 1.53-1.60/Trivex Photochromic 1.50 Plastic: Progressive J—Plastic 1.50 Plastic Transitions Signature GEN XTRActive: Progressive J—Plastic Progressive J—Plastic Photochromic	JD JP JA JB JA JB PP JA 8/	
Advanced Wrap	Progressive J—Plastic Polycarbonate Polarized Trivex: Progressive J—Plastic High Index Plastic 1.53-1.60/Trivex Trivex Transitions Signature GEN 8 / XTRActive: Progressive J—Plastic High Index Plastic 1.53-1.60/Trivex Photochromic 1.50 Plastic: Progressive J—Plastic 1.50 Plastic Transitions Signature GEN XTRActive: Progressive J—Plastic Progressive J—Plastic Photochromic 1.50 Plastic Polarized:	JD JP JA JB JA JB PP JA 8/ JA PP	
Advanced Wrap	Progressive J—Plastic Polycarbonate Polarized Trivex: Progressive J—Plastic High Index Plastic 1.53-1.60/Trivex Trivex Transitions Signature GEN 8 / XTRActive: Progressive J—Plastic High Index Plastic 1.53-1.60/Trivex Photochromic 1.50 Plastic: Progressive J—Plastic 1.50 Plastic Transitions Signature GEN XTRActive: Progressive J—Plastic Photochromic 1.50 Plastic Polarized: Progressive J—Plastic	JD JP JA JB JA JB PP JA 8/ JA PP	
Advanced Wrap	Progressive J—Plastic Polycarbonate Polarized Trivex: Progressive J—Plastic High Index Plastic 1.53-1.60/Trivex Trivex Transitions Signature GEN 8 / XTRActive: Progressive J—Plastic High Index Plastic 1.53-1.60/Trivex Photochromic 1.50 Plastic: Progressive J—Plastic 1.50 Plastic Transitions Signature GEN XTRActive: Progressive J—Plastic Progressive J—Plastic Photochromic 1.50 Plastic Polarized:	JD JP JA JB JA JB PP JA 8/ JA PP	
Advanced Wrap	Progressive J—Plastic Polycarbonate Polarized Trivex: Progressive J—Plastic High Index Plastic 1.53-1.60/Trivex Trivex Transitions Signature GEN 8 / XTRActive: Progressive J—Plastic High Index Plastic 1.53-1.60/Trivex Photochromic 1.50 Plastic: Progressive J—Plastic 1.50 Plastic Transitions Signature GEN XTRActive: Progressive J—Plastic Photochromic 1.50 Plastic Polarized: Progressive J—Plastic Photochromic	JD JP JA JB JA JB PP JA 8/ JA PP	
Advanced Wrap	Progressive J—Plastic Polycarbonate Polarized Trivex: Progressive J—Plastic High Index Plastic 1.53-1.60/Trivex Trivex Transitions Signature GEN 8 / XTRActive: Progressive J—Plastic High Index Plastic 1.53-1.60/Trivex Photochromic 1.50 Plastic: Progressive J—Plastic 1.50 Plastic Transitions Signature GEN XTRActive: Progressive J—Plastic Photochromic 1.50 Plastic Polarized: Progressive J—Plastic Photochromic 1.50 Plastic Polarized: Progressive J—Plastic Polarized 1.67 High Index Plastic:	JD JP JA JB JA JB PP JA A PP JA JP	
Advanced Wrap	Progressive J—Plastic Polycarbonate Polarized Trivex: Progressive J—Plastic High Index Plastic 1.53-1.60/Trivex Trivex Transitions Signature GEN 8 / XTRActive: Progressive J—Plastic High Index Plastic 1.53-1.60/Trivex Photochromic 1.50 Plastic: Progressive J—Plastic 1.50 Plastic Transitions Signature GEN XTRActive: Progressive J—Plastic Photochromic 1.50 Plastic Polarized: Progressive J—Plastic Photochromic	JD JP JA JB JA JB PP JA 8/ JA PP	

	1.67 High Index Plastic Transitions	
	Signature GEN 8 / XTRActive:	
	Progressive J—Plastic	JA
	High Index Plastic 1.66/1.67	JH
	Photochromic	PP
	Filotochioniic	
	Polycarbonate:	
	Progressive J—Plastic	JA
	Polycarbonate	JD
	-	
	Polycarbonate Transitions Signature GEN	
	8 / XTRActive:	
	Progressive J—Plastic	JA
	Polycarbonate	JD
	Photochromic	PP
	Polycarbonate Polarized:	
	Progressive J—Plastic	JA
	Polycarbonate	JD
	Polarized	JP
		OI .
Essilor Ideal Short	1.50 Plastic:	
(Essilor)	Progressive J—Plastic	JA
(Lecilei)		
	1.50 Plastic Transitions Signature GEN 8 /	
	XTRActive:	
	Progressive J—Plastic	JA
	Photochromic	PP
	1.50 Plastic Polarized:	
	Progressive J—Plastic	JA
	Polarized	JP
	1.60 High Index Plastic:	
	Progressive J—Plastic	JA
	High Index Plastic 1.53-1.60/Trivex	JB
	1.60 High Index Plastic Transitions	
	Signature GEN 8:	
	Progressive J—Plastic	JA
	High Index Plastic 1.53-1.60/Trivex	JB
	Photochromic	PP
	1.67 High Index Plastic:	
	Progressive J—Plastic	JA
	High Index Plastic 1.66/1.67	JH
	1.67 High Index Plastic Transitions	
	Signature GEN 8 / XTRActive:	
	Progressive J—Plastic	JA
	High Index Plastic 1.66/1.67	JH
	Photochromic	PP
	1.67 High Index Plastic Polarized:	
	Progressive J—Plastic	JA
	High Index Plastic 1.66/1.67	JH
	Polarized	JP
	Polycarbonate:	
	Progressive J—Plastic	JA
	Polycarbonate	JD
	,	

	Debased and Transfer of the Control		
	Polycarbonate Transitions Signature GEN 8 / XTRActive:		
	Progressive J—Plastic	JA	
	Polycarbonate	JD	
	Photochromic	PP	
	Polycarbonate Transitions Vantage:		
	Progressive J—Plastic	JA	
	Polycarbonate	JD	
	Polarized	JP	
	Photochromic	PP	
	Polycarbonate Polarized:	LA	
	Progressive J—Plastic	JA	
	Polycarbonate	JD JP	
	Polarized	UI	-
	Trivex:	JA	
	Progressive J—Plastic High Index Plastic 1.53-1.60/Trivex	JA JB	
	Trivex Transitions Signature GEN 8 / XTRActive:		
	Progressive J—Plastic	JA	
	High Index Plastic 1.53-1.60/Trivex	JB	
	Photochromic	PP	
Essilor Single Vision	Digital 1.67 High Index Plastic:		LC
360 (Essilor)	Digial Aspheric - Plastic	BA	
	High Index Plastic 1.66/1.67	ВН	
	Digital 1.67 High Index Plastic Transitions		LC
	Signature:	ВА	
	Digial Aspheric - Plastic	BH	
	High Index Plastic 1.66/1.67 Photochromic	PP	
			LC
	Digital 1.74 High Index Plastic:	ВА	LC
	Digial Aspheric - Plastic High Index Plastic 1.70 & Above	BJ	
			LC
	Digital Polycarbonate: Digial Aspheric - Polycarbonate	BD	LO
	<u> </u>	-	LC
	Digital Polycarbonate Transitions: Digial Aspheric - Polycarbonate	BD	LO
	Photochromic	PP	
Ethos (VSP)	1.50 Plastic:		
	Progressive K—Plastic	KA	
	1.50 Plastic sunsync / sunsync Drive XT /		
	sunsync Elite / sunsync Elite XT:		
	Progressive K—Plastic	KA	
	Photochromic	PP	
	1.50 Plastic PhotoFusion:		
	Progressive K—Plastic	KA	
	Photochromic	PP	
	1.50 Plastic Transitions Signature GEN 8:		
	Progressive K—Plastic	KA	
	Photochromic	PP	

	4 FO Disade Tassadda a Maria	1
	1.50 Plastic Transitions Vantage:	IZ A
	Progressive K—Plastic	KA
	Polarized	KP
	Photochromic	PP
	1.50 Plastic Polarized:	
	Progressive K—Plastic	KA
	Polarized	KP
	1.67 High Index Plastic:	
		KA
	Progressive K—Plastic	KH
	High Index Plastic 1.66/1.67	КΠ
	1.67 High Index Plastic sunsync / sunsync Drive XT / sunsync Elite / sunsync Elite XT:	
	Progressive K—Plastic	KA
	High Index Plastic 1.66/1.67	KH
	Photochromic	PP
	1.67 High Index Plastic PhotoFusion:	
	Progressive K—Plastic	KA
	5	KH
	High Index Plastic 1.66/1.67	PP
	Photochromic	ГГ
	1.67 High Index Plastic Transitions Signature GEN 8 / XTRActive:	KA
	Progressive K—Plastic	KH
	High Index Plastic 1.66/1.67	PP
	Photochromic	PP
	1.67 High Index Plastic Polarized:	
	Progressive K—Plastic	KA
	High Index Plastic 1.66/1.67	KH
	Polarized	KP
-		
	1.74 High Index Plastic:	IZΛ
	Progressive K—Plastic	KA
	High Index Plastic 1.70 & Above	KJ
	Polycarbonate:	
	Progressive K—Plastic	KA
	Polycarbonate	KD
	Polycarbonate sunsync / sunsync Drive XT / sunsync Elite / sunsync Elite XT:	
	Progressive K—Plastic	KA
	Polycarbonate	KD
	Photochromic	PP
	Polycarbonate PhotoFusion:	
	Progressive K—Plastic	KA
		KD
	Polycarbonate Photochromic	PP
	Polycarbonate Transitions Signature GEN	• •
	8 / XTRActive:	
	Progressive K—Plastic	KA
	Polycarbonate	KD
	Photochromic	PP
	1 Hotosillollillo	

	Polycarbonate Polarized:	
	Progressive K—Plastic	KA
		KD
	Polycarbonate	KP
	Polarized	KF
	Trivex:	
	Progressive K—Plastic	KA
	High Index Plastic 1.53-1.60/Trivex	KB
	Trivex Polarized:	
		KA
	Progressive K—Plastic	
	High Index Plastic 1.53-1.60/Trivex	KB
	Polarized	KP
	Trivex sunsync / sunsync Drive XT:	
	Progressive K—Plastic	KA
	High Index Plastic 1.53-1.60/Trivex	KB
	Photochromic	PP
	Trivex Transitions Signature:	14.0
	Progressive K—Plastic	KA
	High Index Plastic 1.53-1.60/Trivex	KB
	Photochromic	PP
Ethos Plus 14/18	1.50 Plastic:	
(VSP)	Progressive J—Plastic	JA
(101)	-	
	1.50 Plastic PhotoFusion:	
	Progressive J—Plastic	JA
	Photochromic	PP
	1.50 Plastic sunsync / sunsync Drive XT /	
	sunsync Elite / sunsync Elite XT:	
	Progressive J—Plastic	JA
	Photochromic	PP
		• •
	1.50 Plastic Signature Transitions GEN 8:	
	Progressive J—Plastic	JA
	Photochromic	PP
	1.50 Plastic Transitions Vantage:	
	Progressive J—Plastic	JA
		JP
	Polarized	PP
	Photochromic	1 1
	1.50 Plastic Polarized:	
	Progressive J—Plastic	JA
	Polarized	JP
	1.67 High Index Plastic:	
		JA
	Progressive J—Plastic	JH
	High Index Plastic 1.66/1.67	
	1.67 High Index Plastic sunsync / sunsync	;
	Drive XT / sunsync Elite / sunsync Elite	
	XT:	
	Progressive J—Plastic	JA
	High Index Plastic 1.66/1.67	JH
	Photochromic	PP
	1.67 High Index Plastic PhotoFusion:	
	Progressive J—Plastic	JA
	High Index Plastic 1.66/1.67	JH
	Photochromic	PP
	<u>l</u>	

	1.67 High Index Plastic Signature Transitions GEN 8/ XTRActive:	10	
	Progressive J—Plastic High Index Plastic 1.66/1.67 Photochromic	JA JH PP	
	1.67 High Index Plastic Polarized: Progressive J—Plastic High Index Plastic 1.66/1.67	JA JH	
	Polarized 1.74 High Index Plastic: Progressive J—Plastic	JP JA	
	High Index Plastic 1.70 & Above Polycarbonate:	JJ	
	Progressive J—Plastic Polycarbonate	JA JD	
	Polycarbonate sunsync / sunsync Drive XT / sunsync Elite / sunsync Elite XT: Progressive J—Plastic	JA JD	
	Polycarbonate Photochromic	PP	
	Polycarbonate PhotoFusion: Progressive J—Plastic Polycarbonate Photochromic	JA JD PP	
	Polycarbonate Transitions Signature GE	EN	
	8/ XTRActive: Progressive J—Plastic Polycarbonate Photochromic	JA JD PP	
	Polycarbonate Polarized: Progressive J—Plastic Polycarbonate Polarized	JA JD JP	
	Trivex: Progressive J—Plastic High Index Plastic 1.53-1.60/Trivex	JA JB	
	Trivex sunsync / sunsync Drive XT: Progressive J—Plastic High Index Plastic 1.53-1.60/Trivex Photochromic	JA JB PP	
	Trivex Transitions Signature: Progressive J—Plastic High Index Plastic 1.53-1.60/Trivex Photochromic	JA JB PP	
	Trivex Polarized: Progressive J—Plastic High Index Plastic 1.53-1.60/Trivex Polarized	JA JB JP	
Ethos XT (Capitol Optical)	Anti-Reflective Coating B	QN	LC
Ethos XT+ (Capitol Optical)	Anti-Reflective Coating C	QT	LC

Ethos TD+ (Capitol Optical)	Anti-Reflective Coating D	QV	LC
Everclear (Optiks Unlimited)	Anti-Reflective Coating B	QN	LC
Everclear Extreme (Optiks Unlimited)	Anti-Reflective Coating C	QT	LC
Everyday B (IOT)	1.50 Plastic: Progressive K—Plastic	KA	
	1.50 Plastic sunsync: Progressive K—Plastic Photochromic	KA PP	
	1.50 Plastic Photochromic Transitions Signature GEN 8 / XTRActive: Progressive K—Plastic	KA	
	Photochromic 1.50 Plastic Transitions DriveWear /	PP	
	Vantage: Progressive K—Plastic Polarized Photochromic	KA KP PP	
	1.50 Plastic Polarized: Progressive K—Plastic Polarized	KA KP	
	1.60 High Index Plastic: Progressive K—Plastic High Index Plastic 1.53-1.60/Trivex	KA KB	
	1.60 High Index Plastic sunsync: Progressive K—Plastic High Index Plastic 1.53-1.60/Trivex Photochromic	KA KB PP	
	1.60 High Index Plastic Photochromic Transitions Signature: Progressive K—Plastic High Index Plastic 1.53-1.60/Trivex Photochromic	KA KB PP	
	1.60 High Index Plastic Polarized: Progressive K—Plastic High Index Plastic 1.53-1.60/Trivex Polarized	KA KB KP	
	1.67 High Index Plastic: Progressive K—Plastic High Index Plastic 1.66/1.67	KA KH	
	1.67 High Index Plastic Photochromic Transitions Signature GEN 8 / XTRActive Progressive K—Plastic High Index Plastic 1.66/1.67 Photochromic	KA KH PP	
	1.67 High Index Plastic Polarized: Progressive K—Plastic High Index Plastic 1.66/1.67 Polarized	KA KH KP	

	4 74 12 1 1 1 1 7 7	
	1.74 High Index Plastic:	IZΛ
	Progressive K—Plastic	KA
	High Index Plastic 1.70 & Above	KJ
	Polycarbonate:	
	Progressive K—Plastic	KA
	Polycarbonate	KD
	Polycarbonate sunsync:	KA
	Progressive K—Plastic	KA KD
	Polycarbonate	
	Photochromic	PP
	Polycarbonate Photochromic Transitions	
	Signature / XTRActive:	
	Progressive K—Plastic	KA
	Polycarbonate	KD
	Photochromic	PP
	Polycarbonate Transitions DriveWear /	
	Vantage:	LΑ
	Progressive K—Plastic	KA
	Polycarbonate	KD
	Polarized	KP
	Photochromic	PP
	Polycarbonate Polarized:	
	Progressive K—Plastic	KA
	Polycarbonate	KD
	Polarized	KP
	Trivex:	1.60
	Progressive K—Plastic	KA
	High Index Plastic 1.53-1.60/Trivex	KB
	Trivex sunsync:	
	Progressive K—Plastic	KA
	High Index Plastic 1.53-1.60/Trivex	KB
	Photochromic	PP
	Trivex Photochromic Transitions	
	Signature / XTRActive:	IZΛ
	Progressive K—Plastic	KA
	High Index Plastic 1.53-1.60/Trivex	KB
	Photochromic	PP
	Trivex Transitions Vantage:	
	Progressive K—Plastic	KA
	High Index Plastic 1.53-1.60/Trivex	KB
	Polarized	KP
	Photochromic	PP
	Trivex Polarized:	164
	Progressive K—Plastic	KA
	High Index Plastic 1.53-1.60/Trivex	KB
	Polarized	KP
Eyecode Lenses	Unavailable*	
(Essilor)	J	
* *	0	
Eyephorics Lenses	Genuine SwissFlex brand: Proprietary Frame Mo	
(Dist. By Optica Italee)	Refer to the Billing Procedures for Proprietary Ler	ns and Frame
	Orders.	
	•	

Digital 1.50 Plastic:	
Digial Aspheric - Plastic	BA
Digital 1.50 Plastic Transitions Signature GEN 8/ XTRActive:	9
	BA
Photochromic	PP
Digital 1.50 Plastic Transitions Vantage:	DA
	BA
Polarized - Plastic A Photochromic	DA PP
Digital 1.50 Plastic Polarized:	DA
Digial Aspheric - Plastic Polarized - Plastic A	BA DA
Digital 1.60 High Index Plastic:	
	BA
-	BB
	ВА
	BB
Photochromic	PP
Digital 1.67 Plastic High Index:	
Digial Aspheric - Plastic	BA
High Index Plastic 1.66/1.67	BH
Digital 1.67 High Index Plastic Transition Signature GEN 8/ XTRActive:	IS
	BA
	BH
Photochromic	PP
Digital 1.67 High Index Plastic Transition	ns
	DA
,	BA DA
	DH
	PP
Digital 1.67 High Index Plastic Polarized:	
	BA
	DA DH
AR:	
Digial Aspheric - Plastic	BA
High Index Plastic 1.70 & Above	BJ
Anti Reflective Coating D	QV
UV Protection - Backside	BV
Crizal Avance UV, Crizal Prevencia and Crizal Sapphire 360 UV	
	Digital 1.50 Plastic Transitions Signature GEN 8/ XTRActive: Digial Aspheric - Plastic Photochromic Digital 1.50 Plastic Transitions Vantage: Digial Aspheric - Plastic Polarized - Plastic Pigial Aspheric - Plastic Pigial Aspheric - Plastic Pigial Aspheric - Plastic Pigial 1.60 High Index Plastic Transitions Signature GEN 8: Digial Aspheric - Plastic Pigial Plastic Plastic Plastic Plastic Pigial Aspheric - Plastic Polarized - Plastic

	Digital 1.74 High Index Plastic Photochromic	
	w/ applicable AR:	
	1	BA
	Digial Aspheric - Plastic	BJ
	High Index Plastic 1.70 & Above	
	Photochromic	PP
	Anti Reflective Coating D	QV
	UV Protection - Backside	BV
	Crizal Avance UV, Crizal Prevencia and Crizal	
	Sapphire 360 UV	
	Digital 1.74 High Index Plastic Transitions	
	Signature:	
	Digial Aspheric - Plastic	BA
	High Index Plastic 1.70 & Above	BJ
	Photochromic	PP
	Digital Trivex	DA
	Digial Aspheric - Plastic	BA
	High Index Plastic 1.53-1.60/Trivex	BB
	Digital Trivex Transitions Signature GEN	
	8:	
	Digial Aspheric - Plastic	BA
	High Index Plastic 1.53-1.60/Trivex	BB
	Photochromic	PP
	Digital Polycarbonate:	
	Digial Aspheric - Polycarbonate	BD
	Digital Polycarbonate Transitions	
	Signature GEN 8 / XTRActive:	DD
	Digial Aspharia Dalysarhanata	RII
	Digial Aspheric - Polycarbonate	BD
	Photochromic	PP
	Photochromic	
	Photochromic Digital Polycarbonate Transitions	
	Photochromic Digital Polycarbonate Transitions Vantage:	PP
	Photochromic Digital Polycarbonate Transitions Vantage: Digial Aspheric - Polycarbonate	PP BD
	Photochromic Digital Polycarbonate Transitions Vantage: Digial Aspheric - Polycarbonate Polarized - Plastic A	PP BD DA
	Photochromic Digital Polycarbonate Transitions Vantage: Digial Aspheric - Polycarbonate	PP BD
	Photochromic Digital Polycarbonate Transitions Vantage: Digial Aspheric - Polycarbonate Polarized - Plastic A Photochromic	PP BD DA
	Photochromic Digital Polycarbonate Transitions Vantage: Digial Aspheric - Polycarbonate Polarized - Plastic A Photochromic Digital Polycarbonate Polarized:	BD DA PP
	Photochromic Digital Polycarbonate Transitions Vantage: Digial Aspheric - Polycarbonate Polarized - Plastic A Photochromic Digital Polycarbonate Polarized: Digial Aspheric - Polycarbonate	BD DA PP
	Photochromic Digital Polycarbonate Transitions Vantage: Digial Aspheric - Polycarbonate Polarized - Plastic A Photochromic Digital Polycarbonate Polarized: Digial Aspheric - Polycarbonate Polarized - Plastic A	BD DA PP
Eyezen+ 1, 2, 3, 4	Photochromic Digital Polycarbonate Transitions Vantage: Digial Aspheric - Polycarbonate Polarized - Plastic A Photochromic Digital Polycarbonate Polarized: Digial Aspheric - Polycarbonate Polarized - Plastic A Digital 1.50 Plastic:	BD DA PP BD DA
Eyezen+ 1, 2, 3, 4 (Essilor)	Photochromic Digital Polycarbonate Transitions Vantage: Digial Aspheric - Polycarbonate Polarized - Plastic A Photochromic Digital Polycarbonate Polarized: Digial Aspheric - Polycarbonate Polarized - Plastic A Digital 1.50 Plastic: Digial Aspheric - Plastic	BD DA PP BD DA
	Photochromic Digital Polycarbonate Transitions Vantage: Digial Aspheric - Polycarbonate Polarized - Plastic A Photochromic Digital Polycarbonate Polarized: Digial Aspheric - Polycarbonate Polarized - Plastic A Digital 1.50 Plastic:	BD DA PP BD DA
	Photochromic Digital Polycarbonate Transitions Vantage: Digial Aspheric - Polycarbonate Polarized - Plastic A Photochromic Digital Polycarbonate Polarized: Digial Aspheric - Polycarbonate Polarized - Plastic A Digital 1.50 Plastic: Digial Aspheric - Plastic Technical Add-On A	BD DA PP BD DA
	Photochromic Digital Polycarbonate Transitions Vantage: Digial Aspheric - Polycarbonate Polarized - Plastic A Photochromic Digital Polycarbonate Polarized: Digial Aspheric - Polycarbonate Polarized - Plastic A Digital 1.50 Plastic: Digial Aspheric - Plastic Technical Add-On A Digital 1.50 Plastic Transitions Signature	BD DA PP BD DA
	Photochromic Digital Polycarbonate Transitions Vantage: Digial Aspheric - Polycarbonate Polarized - Plastic A Photochromic Digital Polycarbonate Polarized: Digial Aspheric - Polycarbonate Polarized - Plastic A Digital 1.50 Plastic: Digial Aspheric - Plastic Technical Add-On A Digital 1.50 Plastic Transitions Signature GEN 8 / XTRActive:	BD DA PP BD DA BA TA
	Photochromic Digital Polycarbonate Transitions Vantage: Digial Aspheric - Polycarbonate Polarized - Plastic A Photochromic Digital Polycarbonate Polarized: Digial Aspheric - Polycarbonate Polarized - Plastic A Digital 1.50 Plastic: Digial Aspheric - Plastic Technical Add-On A Digital 1.50 Plastic Transitions Signature GEN 8 / XTRActive: Digial Aspheric - Plastic	BD DA PP BD DA BA TA BA
	Photochromic Digital Polycarbonate Transitions Vantage: Digial Aspheric - Polycarbonate Polarized - Plastic A Photochromic Digital Polycarbonate Polarized: Digial Aspheric - Polycarbonate Polarized - Plastic A Digital 1.50 Plastic: Digial Aspheric - Plastic Technical Add-On A Digital 1.50 Plastic Transitions Signature GEN 8 / XTRActive: Digial Aspheric - Plastic Photochromic	BD DA PP BD DA TA BA TA
	Photochromic Digital Polycarbonate Transitions Vantage: Digial Aspheric - Polycarbonate Polarized - Plastic A Photochromic Digital Polycarbonate Polarized: Digial Aspheric - Polycarbonate Polarized - Plastic A Digital 1.50 Plastic: Digial Aspheric - Plastic Technical Add-On A Digital 1.50 Plastic Transitions Signature GEN 8 / XTRActive: Digial Aspheric - Plastic	BD DA PP BD DA BA TA BA
	Photochromic Digital Polycarbonate Transitions Vantage: Digial Aspheric - Polycarbonate Polarized - Plastic A Photochromic Digital Polycarbonate Polarized: Digial Aspheric - Polycarbonate Polarized - Plastic A Digital 1.50 Plastic: Digial Aspheric - Plastic Technical Add-On A Digital 1.50 Plastic Transitions Signature GEN 8 / XTRActive: Digial Aspheric - Plastic Photochromic Technical Add-On A	BD DA PP BD DA TA BA TA
	Photochromic Digital Polycarbonate Transitions Vantage: Digial Aspheric - Polycarbonate Polarized - Plastic A Photochromic Digital Polycarbonate Polarized: Digial Aspheric - Polycarbonate Polarized - Plastic A Digital 1.50 Plastic: Digial Aspheric - Plastic Technical Add-On A Digital 1.50 Plastic Transitions Signature GEN 8 / XTRActive: Digial Aspheric - Plastic Photochromic Technical Add-On A Digital 1.50 Plastic Transitions Vantage:	BD DA PP BD DA BA TA BA PP TA
	Photochromic Digital Polycarbonate Transitions Vantage: Digial Aspheric - Polycarbonate Polarized - Plastic A Photochromic Digital Polycarbonate Polarized: Digial Aspheric - Polycarbonate Polarized - Plastic A Digital 1.50 Plastic: Digial Aspheric - Plastic Technical Add-On A Digital 1.50 Plastic Transitions Signature GEN 8 / XTRActive: Digial Aspheric - Plastic Photochromic Technical Add-On A Digital 1.50 Plastic Transitions Vantage: Digial Aspheric - Plastic	BD DA PP BD DA BA TA BA PP TA BA
	Photochromic Digital Polycarbonate Transitions Vantage: Digial Aspheric - Polycarbonate Polarized - Plastic A Photochromic Digital Polycarbonate Polarized: Digial Aspheric - Polycarbonate Polarized - Plastic A Digital 1.50 Plastic: Digial Aspheric - Plastic Technical Add-On A Digital 1.50 Plastic Transitions Signature GEN 8 / XTRActive: Digial Aspheric - Plastic Photochromic Technical Add-On A Digital 1.50 Plastic Transitions Vantage: Digial Aspheric - Plastic Polarized - Plastic A	BD DA PP BD DA BA TA BA PP TA BA DA
	Photochromic Digital Polycarbonate Transitions Vantage: Digial Aspheric - Polycarbonate Polarized - Plastic A Photochromic Digital Polycarbonate Polarized: Digial Aspheric - Polycarbonate Polarized - Plastic A Digital 1.50 Plastic: Digial Aspheric - Plastic Technical Add-On A Digital 1.50 Plastic Transitions Signature GEN 8 / XTRActive: Digial Aspheric - Plastic Photochromic Technical Add-On A Digital 1.50 Plastic Transitions Vantage: Digial Aspheric - Plastic	BD DA PP BD DA BA TA BA PP TA BA

Digital 1.50 Plastic Polarized: Digial Aspheric - Plastic BA Polarized - Plastic A DA Technical Add-On A TA Digital 1.60 High Index Plastic:	
Polarized - Plastic A DA Technical Add-On A TA	
Technical Add-On A TA	
755111155117155	
Digital 1 60 High Index Plastic:	
Technical Add-On A TA	
Digital 1.60 High Index Plastic Transitions	
Signature GEN 8:	
Digial Aspheric - Plastic BA	
High Index Plastic 1.53-1.60/Trivex BB	
Photochromic PP	
Technical Add-On A TA	
Digital 1.67 Plastic High Index:	
Digial Aspheric - Plastic BA	
High Index Plastic 1.66/1.67	
Technical Add-On A TA	
Digital 1.67 High Index Plastic Transitions	
GEN 8 / XTRActive:	
Digial Aspheric - Plastic BA	
High Index Plastic 1.66/1.67 BH	
Photochromic PP	
Technical Add-On A	
Toolillical / National	
Digital 1.67 High Index Plastic Transitions	
Vantage:	
Digial Aspheric - Plastic BA	
Polarized - Plastic A DA	
Polarized - Plastic A DA Polarized - High Index Plastic 1.66/1.67 DH	
Polarized - Plastic A Polarized - High Index Plastic 1.66/1.67 Photochromic PP	
Polarized - Plastic A Polarized - High Index Plastic 1.66/1.67 DH	
Polarized - Plastic A Polarized - High Index Plastic 1.66/1.67 Photochromic PP	
Polarized - Plastic A Polarized - High Index Plastic 1.66/1.67 Photochromic Technical Add-On A Digital 1.67 High Index Plastic Polarized:	
Polarized - Plastic A Polarized - High Index Plastic 1.66/1.67 Photochromic Technical Add-On A Digital 1.67 High Index Plastic Polarized: Digial Aspheric - Plastic DA DH PP TA BA	
Polarized - Plastic A Polarized - High Index Plastic 1.66/1.67 Photochromic Technical Add-On A Digital 1.67 High Index Plastic Polarized: Digial Aspheric - Plastic Polarized - Plastic A DA DA DA DA DA DA DA DA DA	
Polarized - Plastic A Polarized - High Index Plastic 1.66/1.67 Photochromic Technical Add-On A Digital 1.67 High Index Plastic Polarized: Digial Aspheric - Plastic Polarized - Plastic A Polarized - High Index Plastic 1.66/1.67 DA Polarized - High Index Plastic 1.66/1.67	
Polarized - Plastic A Polarized - High Index Plastic 1.66/1.67 Photochromic Technical Add-On A Digital 1.67 High Index Plastic Polarized: Digial Aspheric - Plastic Polarized - Plastic A Polarized - High Index Plastic 1.66/1.67 TA DA Polarized - High Index Plastic 1.66/1.67 Technical Add-On A DA TA	
Polarized - Plastic A Polarized - High Index Plastic 1.66/1.67 Photochromic Technical Add-On A Digital 1.67 High Index Plastic Polarized: Digial Aspheric - Plastic Polarized - Plastic A Polarized - High Index Plastic 1.66/1.67 Technical Add-On A Digital 1.74 High Index Plastic w/	
Polarized - Plastic A Polarized - High Index Plastic 1.66/1.67 Photochromic Technical Add-On A Digital 1.67 High Index Plastic Polarized: Digial Aspheric - Plastic Polarized - Plastic A Polarized - High Index Plastic 1.66/1.67 Technical Add-On A Digital 1.74 High Index Plastic w/ Applicable AR:	
Polarized - Plastic A Polarized - High Index Plastic 1.66/1.67 Photochromic Technical Add-On A Digital 1.67 High Index Plastic Polarized: Digial Aspheric - Plastic Polarized - Plastic A Polarized - High Index Plastic 1.66/1.67 DH Technical Add-On A Digital 1.74 High Index Plastic w/ Applicable AR: Digial Aspheric - Plastic BA	
Polarized - Plastic A Polarized - High Index Plastic 1.66/1.67 Photochromic Technical Add-On A Digital 1.67 High Index Plastic Polarized: Digial Aspheric - Plastic Polarized - Plastic A Polarized - High Index Plastic 1.66/1.67 DH Technical Add-On A Digital 1.74 High Index Plastic w/ Applicable AR: Digial Aspheric - Plastic BA	
Polarized - Plastic A Polarized - High Index Plastic 1.66/1.67 Photochromic Technical Add-On A Digital 1.67 High Index Plastic Polarized: Digial Aspheric - Plastic Polarized - Plastic A Polarized - High Index Plastic 1.66/1.67 DH Technical Add-On A Digital 1.74 High Index Plastic w/ applicable AR: Digial Aspheric - Plastic BA High Index Plastic 1.70 & Above BJ	
Polarized - Plastic A Polarized - High Index Plastic 1.66/1.67 Photochromic Technical Add-On A Digital 1.67 High Index Plastic Polarized: Digial Aspheric - Plastic Polarized - Plastic A Polarized - Plastic A Polarized - High Index Plastic 1.66/1.67 DH Technical Add-On A Digital 1.74 High Index Plastic w/ applicable AR: Digial Aspheric - Plastic BA High Index Plastic 1.70 & Above Anti Reflective Coating D	
Polarized - Plastic A Polarized - High Index Plastic 1.66/1.67 Photochromic Technical Add-On A Digital 1.67 High Index Plastic Polarized: Digial Aspheric - Plastic Polarized - Plastic A Polarized - High Index Plastic 1.66/1.67 Technical Add-On A Digital 1.74 High Index Plastic w/ Applicable AR: Digial Aspheric - Plastic BA DA Polarized - High Index Plastic 1.66/1.67 BH Technical Add-On A Digital 1.74 High Index Plastic w/ Applicable AR: Digial Aspheric - Plastic High Index Plastic 1.70 & Above BJ Anti Reflective Coating D QV UV Protection - Backside	
Polarized - Plastic A Polarized - High Index Plastic 1.66/1.67 Photochromic Technical Add-On A Digital 1.67 High Index Plastic Polarized: Digial Aspheric - Plastic Polarized - Plastic A Polarized - Plastic A Polarized - High Index Plastic 1.66/1.67 DH Technical Add-On A Digital 1.74 High Index Plastic w/ applicable AR: Digial Aspheric - Plastic BA High Index Plastic 1.70 & Above Anti Reflective Coating D	
Polarized - Plastic A Polarized - High Index Plastic 1.66/1.67 Photochromic Technical Add-On A Digital 1.67 High Index Plastic Polarized: Digial Aspheric - Plastic Polarized - Plastic A Polarized - High Index Plastic 1.66/1.67 Technical Add-On A Digital 1.74 High Index Plastic w/ applicable AR: Digial Aspheric - Plastic High Index Plastic 1.70 & Above Anti Reflective Coating D UV Protection - Backside Technical Add-On A DA DA DA DA DA DA DA DA DA	
Polarized - Plastic A Polarized - High Index Plastic 1.66/1.67 Photochromic Technical Add-On A Digital 1.67 High Index Plastic Polarized: Digial Aspheric - Plastic Polarized - Plastic A Polarized - Plastic A Polarized - High Index Plastic 1.66/1.67 Technical Add-On A Digital 1.74 High Index Plastic w/ applicable AR: Digial Aspheric - Plastic High Index Plastic BA High Index Plastic 1.70 & Above Anti Reflective Coating D UV Protection - Backside Technical Add-On A Crizal Avance UV, Crizal Prevencia and Crizal	
Polarized - Plastic A Polarized - High Index Plastic 1.66/1.67 Photochromic Technical Add-On A Digital 1.67 High Index Plastic Polarized: Digial Aspheric - Plastic Polarized - Plastic A Polarized - High Index Plastic 1.66/1.67 Technical Add-On A Digital 1.74 High Index Plastic w/ applicable AR: Digial Aspheric - Plastic High Index Plastic 1.70 & Above Anti Reflective Coating D UV Protection - Backside Technical Add-On A DA DA DA DA DA DA DA DA DA	
Polarized - Plastic A Polarized - High Index Plastic 1.66/1.67 Photochromic Technical Add-On A TA Digital 1.67 High Index Plastic Polarized: Digial Aspheric - Plastic Polarized - Plastic A Polarized - High Index Plastic 1.66/1.67 DH Technical Add-On A TA Digital 1.74 High Index Plastic w/ applicable AR: Digial Aspheric - Plastic BA High Index Plastic 1.70 & Above Anti Reflective Coating D UV Protection - Backside Technical Add-On A Crizal Avance UV, Crizal Prevencia and Crizal Sapphire 360 UV	
Polarized - Plastic A Polarized - High Index Plastic 1.66/1.67 Photochromic Technical Add-On A TA Digital 1.67 High Index Plastic Polarized: Digial Aspheric - Plastic Polarized - Plastic A Polarized - High Index Plastic 1.66/1.67 Technical Add-On A Digital 1.74 High Index Plastic w/ applicable AR: Digial Aspheric - Plastic High Index Plastic index Plastic w/ Applicable AR: Digial Aspheric - Plastic High Index Plastic index Plastic BA High Index Plastic index Plastic BA Anti Reflective Coating D UV Protection - Backside Technical Add-On A Crizal Avance UV, Crizal Prevencia and Crizal Sapphire 360 UV Digital 1.74 High Index Plastic w/	
Polarized - Plastic A Polarized - High Index Plastic 1.66/1.67 Photochromic Technical Add-On A TA Digital 1.67 High Index Plastic Polarized: Digial Aspheric - Plastic Polarized - Plastic A Polarized - High Index Plastic 1.66/1.67 Technical Add-On A Digital 1.74 High Index Plastic w/ applicable AR: Digial Aspheric - Plastic BA High Index Plastic w/ applicable AR: Digial Aspheric - Plastic BA High Index Plastic 1.70 & Above BJ Anti Reflective Coating D QV UV Protection - Backside Technical Add-On A Crizal Avance UV, Crizal Prevencia and Crizal Sapphire 360 UV Digital 1.74 High Index Plastic w/ applicable AR:	
Polarized - Plastic A Polarized - High Index Plastic 1.66/1.67 Photochromic Technical Add-On A Digital 1.67 High Index Plastic Polarized: Digial Aspheric - Plastic Digial Aspheric - Plastic Polarized - High Index Plastic 1.66/1.67 DH Technical Add-On A Digital 1.74 High Index Plastic w/ applicable AR: Digial Aspheric - Plastic High Index Plastic 1.70 & Above Anti Reflective Coating D UV Protection - Backside Technical Add-On A Crizal Avance UV, Crizal Prevencia and Crizal Sapphire 360 UV Digital 1.74 High Index Plastic w/ applicable AR: Digial Aspheric - Plastic	
Polarized - Plastic A Polarized - High Index Plastic 1.66/1.67 Photochromic Technical Add-On A Digital 1.67 High Index Plastic Polarized: Digial Aspheric - Plastic Polarized - High Index Plastic 1.66/1.67 DH Technical Add-On A Digital 1.74 High Index Plastic w/ applicable AR: Digial Aspheric - Plastic High Index Plastic 1.70 & Above Anti Reflective Coating D UV Protection - Backside Technical Add-On A Crizal Avance UV, Crizal Prevencia and Crizal Sapphire 360 UV Digital 1.74 High Index Plastic w/ applicable AR: Digial Aspheric - Plastic BA Crizal Avance UV, Crizal Prevencia and Crizal Sapphire 360 UV Digital 1.74 High Index Plastic w/ applicable AR: Digial Aspheric - Plastic BA High Index Plastic - BA High Index Plastic - BA BA High Index Plastic 1.70 & Above BJ	
Polarized - Plastic A Polarized - High Index Plastic 1.66/1.67 Photochromic Technical Add-On A Digital 1.67 High Index Plastic Polarized: Digial Aspheric - Plastic Polarized - Plastic A Polarized - High Index Plastic 1.66/1.67 DH Technical Add-On A Digital 1.74 High Index Plastic u/ Applicable AR: Digial Aspheric - Plastic BA Digital 1.74 High Index Plastic w/ Applicable AR: Digial Aspheric - Plastic BA High Index Plastic 1.70 & Above BJ Anti Reflective Coating D UV Protection - Backside Technical Add-On A Crizal Avance UV, Crizal Prevencia and Crizal Sapphire 360 UV Digital 1.74 High Index Plastic w/ Applicable AR: Digial Aspheric - Plastic BA High Index Plastic 1.70 & Above BJ Applicable AR: Digial Aspheric - Plastic BA High Index Plastic BA High Index Plastic BA High Index Plastic BA Anti-Reflective Coating C	
Polarized - Plastic A Polarized - High Index Plastic 1.66/1.67 Photochromic Technical Add-On A Digital 1.67 High Index Plastic Polarized: Digial Aspheric - Plastic Polarized - High Index Plastic 1.66/1.67 DH Technical Add-On A Digital 1.74 High Index Plastic w/ applicable AR: Digial Aspheric - Plastic High Index Plastic 1.70 & Above Anti Reflective Coating D UV Protection - Backside Technical Add-On A Crizal Avance UV, Crizal Prevencia and Crizal Sapphire 360 UV Digital 1.74 High Index Plastic w/ applicable AR: Digial Aspheric - Plastic BA High Index Plastic - Plastic BA B	

Digital 4 74 High Indox Blootic Blootschucusis	
Digital 1.74 High Index Plastic Photochromic	
w/ applicable AR:	
Digial Aspheric - Plastic	BA
High Index Plastic 1.70 & Above	BJ
Photochromic	PP
Anti Reflective Coating D	QV
UV Protection – Backside	BV
	TA
Technical Add-On A	14
Crizal Avanca IIV Crizal Provencia and Crizal	
Crizal Avance UV, Crizal Prevencia and Crizal Sapphire 360 UV	
Digital 1.74 High Index Photochromic	
Transitions Signature w/ applicable AR:	
Digial Aspheric - Plastic	BA
High Index Plastic 1.70 & Above	BJ
Photochromic	PP
Anti-Reflective Coating C	QT
	BV
Crizal Alize UV	
Technical Add-On A	TA
Digital 1.74 High Index Plastic Transitions Signature:	
Digial Aspheric - Plastic	BA
High Index Plastic 1.70 & Above	BJ
Photochromic	PP
Anti Reflective Coating D	QV
UV Protection – Backside	BV
Technical Add-On A	TA
Digital Trivex	
Digial Aspheric - Plastic	BA
High Index Plastic 1.53-1.60/Trivex	BB
1 9	TA
Technical Add-On A	17
Digital Trivex Transitions Signature GEN 8:	
	D.A.
Digial Aspheric - Plastic	BA
High Index Plastic 1.53-1.60/Trivex	BB
Photochromic	PP
Technical Add-On A	TA
Digital Polycarbonate:	
Digial Aspheric - Polycarbonate	BD
Technical Add-On A	TA
Digital Polycarbonate Transitions	
Signature GEN 8 / XTRActive:	
_	BD
Digial Aspheric - Polycarbonate	
Photochromic	PP
Technical Add-On A	TA
Digital Polycarbonate Transitions	
Vantage:	BD.
Digial Aspheric - Polycarbonate	BD
Polarized - Plastic A	DA
Photochromic	PP
Technical Add-On A	TA
1 1 1 1 1 1 1 1 1 1 1 1 1 1 1 1 1 1 1	

	Digital Polycarbonate Polarized:		
	Digial Aspheric - Polycarbonate	BD	
	Polarized - Plastic A	DA	
	Technical Add-On A	TA	
EZ2VUE (SOLA)	Blended Bifocal—Plastic	GA	LC
F			
FT25/28 (Vision Ease)	Glass	AE	
	PGX Glass:		
	Glass	AE	
	Photochromic – Glass	PM	
	Thin & Dark Glass:		
	Glass	AE	
	Photochromic - Glass	PM	
FT25/28 (X-Cel)	Glass	AE	
	PGX Glass:		
	Glass	AE	
	Photochromic - Glass	PM	
	Thin & Dark Glass:		
	Glass	AE	
	Photochromic – Glass	PM	
FT28/35 (LensCo)	Glass	AE	
	PGX Glass:		
	Glass	AE	
	Photochromic – Glass	PM	
Fisher Price (SOLA)	Aspheric Plus Powers:		LC
	Polycarbonate	AD	
	Spherical Minus Powers:		LC
	Polycarbonate	AD	
Focal-Lite (Vision-	Aspheric Plastic 1.50	AA	LC
Ease)			
Focus (Adlens)	Genuine Adlens Lenses brand: Proprieta Lens & Frame. Refer to the Billing Proce		
	Lens and Frame Orders.	dures for Froprietally	
Foundation XT (Carl	Scratch Resistant Coating B	QS	
Zeiss Vision)	Ĭ		
Freedom ID (X-Cel)	1.50 Plastic:		
, ,	Progressive K—Plastic	KA	
	1.50 Plastic Polarized:		
	Progressive K—Plastic	KA	
	Polarized	KP	
	1.50 Plastic Transitions Signature:		
	Progressive K—Plastic	KA	
	Photochromic	PP	
	Polycarbonate Polarized:	17.4	
	Progressive K—Plastic	KA KD	
	Polycarbonate	KD KP	
	Polarized	INF	

	Trivex:		
	Progressive K—Plastic	KA	
	High Index Plastic 1.53-1.60/Trivex	KB	
	Trivex Transitions Signature / XTRActive:		
	Progressive K—Plastic	KA	
	High Index Plastic 1.53-1.60/Trivex	KB	
	Photochromic	PP	
	Trivex Transitions Vantage:		
	Progressive K—Plastic	KA	
	High Index Plastic 1.53-1.60/Trivex	KB	
	Polarized	KP	
	Photochromic	PP	
	Clear Glass:		
	Progressive K—Glass/High Index Glass	KE	
	High Index Glass Polarized:		
	Progressive K—Glass/High Index Glass	KE	
	Polarized	KP	
	Thin & Dark Glass:		
	Progressive K—Glass/High Index Glass	KE	
	Photochromic—Glass	PM	
	Autumn Gold Glass:		
	Progressive K—Glass/High Index Glass	KE	
	Photochromic—Glass	PM	
	Autumn Gold High Index Glass Polarized:		
	Progressive K—Glass/High Index Glass	KE	
	Polarized	KP	
	Photochromic—Glass	PM	
	PGX/PBX Glass:		
	Progressive K—Glass/High Index Glass	KE	
	Photochromic—Glass	PM	
	PGX/PBX High Index Glass Polarized:		
	Progressive K—Glass/High Index Glass	KE	
	Polarized	KP	
	Photochromic—Glass	PM	
Fusion Gold (I-Coat Company)	Anti-Reflective Coating A	QM	LC
G			
Glacier Plus UV (Shamir)	Anti-Reflective Coating D	QV	
Glass High Index (Aura Laminated)	See Laminated High Index		
Gold ET Coating (Carl Zeiss Vision)	Anti-Reflective Coating A	QM	LC
Golfer's Classic (Aire O'Lite)	Plastic Bifocal RD-15: Unavailable*		
GT2 (Carl Zeiss	1.50 Plastic:		
Vision)	Progressive F—Plastic	FA	
	1.50 Plastic PhotoFusion:		
	Progressive F—Plastic	FA	
	Photochromic	PP	

	4 50 Diagtic Transitions Signature.	
	1.50 Plastic Transitions Signature:	ΓΛ
	Progressive F—Plastic	FA
	Photochromic	PP
	1.50 Plastic Polarized:	
	Progressive F—Plastic	FA
		FP
	Polarized	ГГ
	1.67 Plastic High Index:	
	Progressive F—Plastic	FA
	High Index Plastic 1.66/1.67	FH
		111
	1.67 Plastic High Index PhotoFusion:	
	Progressive F—Plastic	FA
	High Index Plastic 1.66/1.67	FH
	Photochromic	PP
	1.67 Plastic High Index Transitions	
	Signature:	
	Progressive F—Plastic	FA
	High Index Plastic 1.66/1.67	FH
	Photochromic	PP
	Polycarbonate:	
	Progressive F—Plastic	FA
	Polycarbonate	FD
	<u> </u>	
	Polycarbonate PhotoFusion:	F.A.
	Progressive F—Plastic	FA
	Polycarbonate	FD
	Photochromic	PP
	Polycarbonate Transitions Signature:	
	, ,	FA
	Progressive F—Plastic	
	Polycarbonate	FD
	Photochromic	PP
	1.60 High Index Glass:	
		FE
	Progressive F—Glass/High Index Glass	1 L
	1.60 High Index Glass Photochromic:	
	Progressive F—Glass/High Index Glass	FE
	Photochromic—Glass	PM
070 01 1/0 1 = 1		
GT2 Short (Carl Zeiss	1.50 Plastic:	
Vision)	Progressive F—Plastic	FA
·	1.50 Plastic PhotoFusion:	
		FA
	Progressive F—Plastic	
	Photochromic	PP
	1.50 Plastic Transitions Signature:	
	Progressive F—Plastic	FA
		PP
	Photochromic	ГГ
	1.50 Plastic Polarized:	
	Progressive F—Plastic	FA
	Polarized	FP
	1.67 Plastic High Index:	
	Progressive F—Plastic	FA
	High Index Plastic 1.66/1.67	FH

i .	4 OT DISCULLED DISCUEST		
	1.67 Plastic High Index PhotoFusion:	Ε.Δ	
	Progressive F—Plastic	FA	
	High Index Plastic 1.66/1.67	FH	
	Photochromic	PP	
	1.67 Plastic High Index Transitions		
	Signature:		
	Progressive F—Plastic	FA	
	High Index Plastic 1.66/1.67	FH	
	Photochromic	PP	
	Polycarbonate:		
	Progressive F—Plastic	FA	
	Polycarbonate	FD	
	Polycarbonate PhotoFusion:	FA	
	Progressive F—Plastic	FD	
	Polycarbonate	PP	
	Photochromic	PP	
	Polycarbonate Transitions Signature:		
	Progressive F—Plastic	FA	
	Polycarbonate	FD	
	Photochromic	PP	
Gunnar Computer	Genuine Gunnar Optiks brand: Proprietary Genui	ne Brand	
Eyewear (Gunnar	Lens & Frame.		
Optiks)	Refer to the Billing Procedures for Proprietary Lens	s and Frame	9
Optiks)	Orders.		
Н	<u> </u>		
Hemisphere (Adlens)	Unavailable*		
• ` ` '			
Hi-Contrast Amber Polarized (K.B. Co.)	Unavailable*		
Hi Contrast Polarized	Polarized - Plastic A	DA	LC
(K.B. Co.)			
High-X (X-Cel)	High-X 1.55, High-X 1.55 Aspheric, FT28, FT35, 7x28:		LC
,	FT35, 7x28:	AB	LC
,	FT35, 7x28: High Index Plastic 1.53-1.60/Trivex	AB	LC
,	FT35, 7x28:	AB	LC
High-X (X-Cel)	FT35, 7x28: High Index Plastic 1.53-1.60/Trivex High-X FT28 1.67: Unavailable*		LC
High-X (X-Cel) HiVision Coating	FT35, 7x28: High Index Plastic 1.53-1.60/Trivex High-X FT28 1.67:	AB QN	LC
High-X (X-Cel) HiVision Coating (Hoya)	FT35, 7x28: High Index Plastic 1.53-1.60/Trivex High-X FT28 1.67: Unavailable* Anti-Reflective Coating B	QN	LC
High-X (X-Cel) HiVision Coating (Hoya) HiVision with	FT35, 7x28: High Index Plastic 1.53-1.60/Trivex High-X FT28 1.67: Unavailable*		LC
High-X (X-Cel) HiVision Coating (Hoya) HiVision with ViewProtect Coating	FT35, 7x28: High Index Plastic 1.53-1.60/Trivex High-X FT28 1.67: Unavailable* Anti-Reflective Coating B	QN	LC
HiVision Coating (Hoya) HiVision with ViewProtect Coating (Hoya)	FT35, 7x28: High Index Plastic 1.53-1.60/Trivex High-X FT28 1.67: Unavailable* Anti-Reflective Coating B Anti-Reflective Coating C	QN QT	
High-X (X-Cel) HiVision Coating (Hoya) HiVision with ViewProtect Coating	FT35, 7x28: High Index Plastic 1.53-1.60/Trivex High-X FT28 1.67: Unavailable* Anti-Reflective Coating B	QN	LC
High-X (X-Cel) HiVision Coating (Hoya) HiVision with ViewProtect Coating (Hoya)	FT35, 7x28: High Index Plastic 1.53-1.60/Trivex High-X FT28 1.67: Unavailable* Anti-Reflective Coating B Anti-Reflective Coating C	QN QT	
High-X (X-Cel) HiVision Coating (Hoya) HiVision with ViewProtect Coating (Hoya) HMC (Carl Zeiss Vision)	FT35, 7x28: High Index Plastic 1.53-1.60/Trivex High-X FT28 1.67: Unavailable* Anti-Reflective Coating B Anti-Reflective Coating C Anti-Reflective Coating A	QN QT QM	LC
High-X (X-Cel) HiVision Coating (Hoya) HiVision with ViewProtect Coating (Hoya) HMC (Carl Zeiss Vision) HMC+ (Carl Zeiss	FT35, 7x28: High Index Plastic 1.53-1.60/Trivex High-X FT28 1.67: Unavailable* Anti-Reflective Coating B Anti-Reflective Coating C	QN QT	
High-X (X-Cel) HiVision Coating (Hoya) HiVision with ViewProtect Coating (Hoya) HMC (Carl Zeiss Vision) HMC+ (Carl Zeiss Vision)	FT35, 7x28: High Index Plastic 1.53-1.60/Trivex High-X FT28 1.67: Unavailable* Anti-Reflective Coating B Anti-Reflective Coating C Anti-Reflective Coating A	QN QT QM QT	LC LC
High-X (X-Cel) HiVision Coating (Hoya) HiVision with ViewProtect Coating (Hoya) HMC (Carl Zeiss Vision) HMC+ (Carl Zeiss Vision) HMCX (Carl Zeiss	FT35, 7x28: High Index Plastic 1.53-1.60/Trivex High-X FT28 1.67: Unavailable* Anti-Reflective Coating B Anti-Reflective Coating C Anti-Reflective Coating A	QN QT QM	LC
High-X (X-Cel) HiVision Coating (Hoya) HiVision with ViewProtect Coating (Hoya) HMC (Carl Zeiss Vision) HMC+ (Carl Zeiss Vision)	FT35, 7x28: High Index Plastic 1.53-1.60/Trivex High-X FT28 1.67: Unavailable* Anti-Reflective Coating B Anti-Reflective Coating C Anti-Reflective Coating A	QN QT QM QT	LC LC
High-X (X-Cel) HiVision Coating (Hoya) HiVision with ViewProtect Coating (Hoya) HMC (Carl Zeiss Vision) HMC+ (Carl Zeiss Vision) HMCX (Carl Zeiss Vision)	FT35, 7x28: High Index Plastic 1.53-1.60/Trivex High-X FT28 1.67: Unavailable* Anti-Reflective Coating B Anti-Reflective Coating C Anti-Reflective Coating C Anti-Reflective Coating C	QN QT QM QT QV	LC LC
High-X (X-Cel) HiVision Coating (Hoya) HiVision with ViewProtect Coating (Hoya) HMC (Carl Zeiss Vision) HMC+ (Carl Zeiss Vision) HMCX (Carl Zeiss	FT35, 7x28: High Index Plastic 1.53-1.60/Trivex High-X FT28 1.67: Unavailable* Anti-Reflective Coating B Anti-Reflective Coating C Anti-Reflective Coating A	QN QT QM QT QV	LC LC
High-X (X-Cel) HiVision Coating (Hoya) HiVision with ViewProtect Coating (Hoya) HMC (Carl Zeiss Vision) HMC+ (Carl Zeiss Vision) HMCX (Carl Zeiss Vision)	FT35, 7x28: High Index Plastic 1.53-1.60/Trivex High-X FT28 1.67: Unavailable* Anti-Reflective Coating B Anti-Reflective Coating C Anti-Reflective Coating C Anti-Reflective Coating C Anti-Reflective Coating D Genuine Hobie brand: Proprietary Genuine Bran Frame.	QN QT QM QT QV d Lens &	LC LC
High-X (X-Cel) HiVision Coating (Hoya) HiVision with ViewProtect Coating (Hoya) HMC (Carl Zeiss Vision) HMC+ (Carl Zeiss Vision) HMCX (Carl Zeiss Vision)	FT35, 7x28: High Index Plastic 1.53-1.60/Trivex High-X FT28 1.67: Unavailable* Anti-Reflective Coating B Anti-Reflective Coating C Anti-Reflective Coating C Anti-Reflective Coating C Anti-Reflective Coating D Genuine Hobie brand: Proprietary Genuine Bran	QN QT QM QT QV d Lens &	LC LC

Hoya Clarity Shield (Hoya)	Scratch Resistant Coating B	QS
Hoyalux GP (Hoya)	1.50 Plastic: Progressive K—Plastic	КА
Hoyalux GP Wide (Hoya)	1.50 Plastic: Progressive J—Plastic	JA
	1.50 Plastic Transitions Signature: Progressive J—Plastic Photochromic	JA PP
	1.50 Plastic Sensity: Progressive J—Plastic Photochromic	JA PP
	1.50 Plastic Polarized: Progressive J—Plastic Polarized	JA JP
	1.60 High Index Plastic: Progressive J—Plastic High Index Plastic 1.53-1.60/Trivex	JA JB
	1.60 High Index Plastic Transitions Signature: Progressive J—Plastic High Index Plastic 1.53-1.60/Trivex Photochromic	JA JB PP
	1.70 High Index Plastic: Progressive J—Plastic High Index Plastic 1.70 & Above	JA JJ
	Polycarbonate: Progressive J—Plastic Polycarbonate	JA JD
	Polycarbonate Transitions Signature: Progressive J—Plastic Polycarbonate Photochromic	JA JD PP
	Polycarbonate Sensity: Progressive J—Plastic Polycarbonate Photochromic	JA JD PP
	Polycarbonate Polarized: Progressive J—Plastic Polycarbonate Polarized	JA JD JP
	Trivex: Progressive J—Plastic High Index Plastic 1.53-1.60/Trivex	JA JB
	Trivex Transitions Signature: Progressive J—Plastic High Index Plastic 1.53-1.60/Trivex Photochromic	JA JB PP

	Trivex Sensity:		
	Progressive J—Plastic	JA	
	High Index Plastic 1.53-1.60/Trivex	JB	
	Photochromic	PP	
Hoyalux iD InStyle	Unavailable*		
(Hoya)			
Hoyalux iD Lifestyle 3	1.50 Plastic:		CM
Indoor / Outdoor /	Progressive N—Plastic	NA	
Urban	1.50 Plastic Transitions Signature GEN 8:		CM
(Hoya)	Progressive N—Plastic	NA	
	Photochromic	PP	
	1.50 Plastic Sensity / Sensity Dark:		CM
	Progressive N—Plastic	NA	
	Photochromic	PP	
	1.60 High Index Plastic:		CM
	Progressive N—Plastic	NA	
	High Index Plastic 1.53-1.60/Trivex	NB	
	1.60 High Index Plastic Transitions		CM
	Signature:		Civi
	Progressive N—Plastic	NA	
	High Index Plastic 1.53-1.60/Trivex	NB	
	Photochromic	PP	
	1.60 High Index Plastic Sensity / Sensity		CM
	Dark:		Civi
	Progressive N—Plastic	NA	
	High Index Plastic 1.53-1.60/Trivex	NB	
	Photochromic	PP	
	1.67 High Index Plastic:		CM
	Progressive N—Plastic	NA	Civi
	High Index Plastic 1.66/1.67	NH	
+	1.67 High Index Plastic Transitions		CM
	Signature GEN 8:		Civi
	Progressive N—Plastic	NA	
	High Index Plastic 1.66/1.67	NH	
	Photochromic	PP	
	1.67 High Index Plastic Sensity / Sensity		СМ
	Dark:	NIA	
	Progressive N—Plastic	NA	
	High Index Plastic 1.66/1.67	NH	
	Photochromic	PP	
	1.74 High Index Plastic:		СМ
	Progressive N—Plastic	NA	
	High Index Plastic 1.70 & Above	NJ	
	Polycarbonate:		CM
	Progressive N—Plastic	NA	
	Polycarbonate	ND	
	Polycarbonate Transitions Signature GEN		CM
		A 1 A	
	8:	NA	
	8: Progressive N—Plastic	ND	

	Polycarbonate Sensity / Sensity Dark: Progressive N—Plastic Polycarbonate Photochromic	NA ND PP	СМ
	Polycarbonate Polarized: Progressive N—Plastic Polycarbonate Polarized	NA ND NP	СМ
	Trivex: Progressive N—Plastic High Index Plastic 1.53-1.60/Trivex	NA NB	СМ
	Trivex Transitions Signature: Progressive N—Plastic High Index Plastic 1.53-1.60/Trivex Photochromic	NA NB PP	СМ
	Trivex Sensity / Sensity Dark: Progressive N—Plastic High Index Plastic 1.53-1.60/Trivex Photochromic	NA NB PP	СМ
Hoyalux iDMyStyle 2 Adventure / Modern / Detail / Stable	1.60 High Index Plastic: Progressive N—Plastic High Index Plastic 1.53-1.60/Trivex	NA NB	СМ
(Hoya)	1.60 High Index Plastic Sensity / Sensity Dark: Progressive N— Plastic	NA NB	СМ
	High Index Plastic 1.53-1.60/Trivex Photochromic	PP	CM
	1.67 High Index Plastic: Progressive N—Plastic High Index Plastic 1.66/1.67	NA NH	CIVI
	1.67 High Index Plastic Sensity / Sensity Dark: Progressive N—Plastic High Index Plastic 1.66/1.67 Photochromic	NA NH PP	СМ
	1.74 High Index Plastic: Progressive N—Plastic High Index Plastic 1.70 & Above	NA NJ	СМ
	Polycarbonate: Progressive N—Plastic Polycarbonate	NA ND	СМ
	Polycarbonate Sensity / Sensity Dark: Progressive N—Plastic Polycarbonate Photochromic	NA ND PP	СМ
	Trivex: Progressive N—Plastic High Index Plastic 1.53-1.60/Trivex	NA NB	СМ
	Trivex Sensity / Sensity Dark: Progressive N—Plastic High Index Plastic 1.53-1.60/Trivex Photochromic	NA NB PP	СМ

Hoyalux iD MyStyle (Hoya)	Unavailable*		
Hoyalux iD Screen/Space/Zoom	1.50 Plastic: Near Variable Focus - Plastic	IA	СМ
(Hoya)	Trivex: Near Variable Focus - Plastic NVF - High Index Plastic 1.53-1.60/Trivex	IA IB	СМ
	Trivex Sensity / Sensity Dark: Near Variable Focus - Plastic NVF - High Index Plastic 1.53-1.60/Trivex Photochromic	IA IB PP	СМ
	1.60 High Index Plastic: Near Variable Focus - Plastic NVF - High Index Plastic 1.53-1.60/Trivex	IA IB	СМ
	1.67 High Index Plastic: Near Variable Focus - Plastic NVF - High Index Plastic 1.66/1.67	IA II	СМ
Hoyalux iD SV (Hoya)	Digital 1.60 Plastic High Index Sensity/Sensity Dark:		LC
	Digial Aspheric - Plastic High Index Plastic 1.53-1.60/Trivex Photochromic	BA BB PP	
	Digital 1.67 Plastic High Index: Digial Aspheric - Plastic High Index Plastic 1.66/1.67	BA BH	LC
	Digital 1.67 Plastic High Index Sensity/Sensity Dark: Digial Aspheric - Plastic High Index Plastic 1.66/1.67 Photochromic	BA BH PP	LC
	Digital 1.74 Plastic High Index: Digial Aspheric - Plastic High Index Plastic 1.70 & Above	BA BJ	LC
Hoyalux Summit cd/iQ (Hoya)	1.50 Plastic: Progressive F—Plastic	FA	
	1.50 Plastic Transitions Signature / XTRActive: Progressive F—Plastic Photochromic	FA PP	
	1.60 High Index Plastic: Progressive F—Plastic High Index Plastic 1.53-1.60/Trivex	FA FB	
	1.60 High Index Plastic Transitions Signature: Progressive F—Plastic High Index Plastic 1.53-1.60/Trivex Photochromic	FA FB PP	
	1.67 High Index Plastic: Progressive F—Plastic High Index Plastic 1.66/1.67	FA FH	

	1.67 High Index Plastic Transitions	
	Signature:	
	Progressive F—Plastic	FA
	High Index Plastic 1.66/1.67	FH
	Photochromic	PP
	1.70 High Index Plastic with HiVision:	
	Progressive F—Plastic	FA
	High Index Plastic 1.70 & Above	FJ
	Anti Reflective Coating B	QN
	1.70 High Index Plastic with Super HiVision:	
		FA
	Progressive F—Plastic	FJ
	High Index Plastic 1.70 & Above	QT
	Anti Reflective Coating C	Qı
	1.70 High Index Plastic with Super HiVision EX3:	
	Progressive F—Plastic	FA
	High Index Plastic 1.70 & Above	FJ
	Anti-Reflective Coating D	QV
	Polycarbonate:	
	Progressive F—Plastic	FA
	Polycarbonate	FD
	Polycarbonate Transitions Signature:	
	Progressive F—Plastic	FA
	Polycarbonate	FD
	Photochromic	PP
	Trivex:	
	Progressive F—Plastic	FA
	High Index Plastic 1.53-1.60/Trivex	FB
	Trivex Transitions Signature / XTRActive:	
	Progressive F—Plastic	FA
	High Index Plastic 1.53-1.60/Trivex	FB
	Photochromic	PP
	Trivex Transitions Vantage:	
	Progressive F—Plastic	FA
	High Index Plastic 1.53-1.60/Trivex	FB
	Polarized	FP
	Photochromic	PP
Hoyalux Summit	1.50 Plastic: Progressive F—Plastic	FA
ecp/iQ (Hoya)		173
	1.50 Plastic Transitions Signature / XTRActive:	
	Progressive F—Plastic	FA
	Photochromic	PP
	1.50 Plastic Polarized:	
	Progressive F—Plastic	FA
	Polarized	FP
	1.60 High Index Plastic:	
	Progressive F—Plastic	FA
	High Index Plastic 1.53-1.60/Trivex	FB

	1.60 High Index Plastic Transitions	
	Signature:	
	Progressive F—Plastic	FA
	1 0	FB
	High Index Plastic 1.53-1.60/Trivex	
	Photochromic	PP
	1.67 High Index Plastic:	
		FA
	Progressive F—Plastic	
	High Index Plastic 1.66/1.67	FH
	1.67 High Index Plastic Transitions	
	Signature:	
	, <u> </u>	- A
	Progressive F—Plastic	FA
	High Index Plastic 1.66/1.67	FH
	Photochromic	PP
	4 = 6 1 1 1 1 1 1 1 1 1 1 1 1 1 1 1 1 1 1	
	1.70 High Index Plastic with HiVision:	
	Progressive F—Plastic	FA
	High Index Plastic 1.70 & Above	FJ
	Anti-Reflective Coating B	QN
	1.70 High Index Plastic with Super	
	· · · · · · · · · · · · · · · · · · ·	
	HiVision:	
	Progressive F—Plastic	FA
	1 0	FJ
	High Index Plastic 1.70 & Above	
	Anti-Reflective Coating C	QT
	1.70 High Index Plastic with Super	
	HiVision EX3:	
	Progressive F—Plastic	FA
	<u> </u>	
	High Index Plastic 1.70 & Above	FJ
	Anti-Reflective Coating D	QV
	Anti-Reflective Coating D	
	Polycarbonate:	
	-	Π.Δ.
	Progressive F—Plastic	FA
	Polycarbonate	FD
	1 Oryoni Donato	
	Polycarbonate Transitions Signature:	
		⊏∧
	Progressive F—Plastic	FA
	Polycarbonate	ED.
		FD
	Photochromic	PP
	Photochromic	
	Photochromic Polycarbonate Polarized:	PP
	Photochromic Polycarbonate Polarized:	
	Photochromic Polycarbonate Polarized: Progressive F—Plastic	PP FA
	Photochromic Polycarbonate Polarized: Progressive F—Plastic Polycarbonate	FA FD
	Photochromic Polycarbonate Polarized: Progressive F—Plastic Polycarbonate	PP FA
	Photochromic Polycarbonate Polarized: Progressive F—Plastic Polycarbonate Polarized	FA FD
	Photochromic Polycarbonate Polarized: Progressive F—Plastic Polycarbonate	FA FD
	Photochromic Polycarbonate Polarized: Progressive F—Plastic Polycarbonate Polarized Trivex:	FA FD FP
	Photochromic Polycarbonate Polarized: Progressive F—Plastic Polycarbonate Polarized Trivex: Progressive F—Plastic	FA FD FP
	Photochromic Polycarbonate Polarized: Progressive F—Plastic Polycarbonate Polarized Trivex:	FA FD FP
	Photochromic Polycarbonate Polarized: Progressive F—Plastic Polycarbonate Polarized Trivex: Progressive F—Plastic High Index Plastic 1.53-1.60/Trivex	FA FD FP
	Photochromic Polycarbonate Polarized: Progressive F—Plastic Polycarbonate Polarized Trivex: Progressive F—Plastic	FA FD FP
	Photochromic Polycarbonate Polarized: Progressive F—Plastic Polycarbonate Polarized Trivex: Progressive F—Plastic High Index Plastic 1.53-1.60/Trivex Trivex Transitions Signature / XTRActive:	FA FD FP FA FB
	Photochromic Polycarbonate Polarized: Progressive F—Plastic Polycarbonate Polarized Trivex: Progressive F—Plastic High Index Plastic 1.53-1.60/Trivex Trivex Transitions Signature / XTRActive: Progressive F—Plastic	FA FB FA
	Photochromic Polycarbonate Polarized: Progressive F—Plastic Polycarbonate Polarized Trivex: Progressive F—Plastic High Index Plastic 1.53-1.60/Trivex Trivex Transitions Signature / XTRActive:	FA FB FA FB
	Photochromic Polycarbonate Polarized: Progressive F—Plastic Polycarbonate Polarized Trivex: Progressive F—Plastic High Index Plastic 1.53-1.60/Trivex Trivex Transitions Signature / XTRActive: Progressive F—Plastic High Index Plastic 1.53-1.60/Trivex	FA FB FA
	Photochromic Polycarbonate Polarized: Progressive F—Plastic Polycarbonate Polarized Trivex: Progressive F—Plastic High Index Plastic 1.53-1.60/Trivex Trivex Transitions Signature / XTRActive: Progressive F—Plastic High Index Plastic 1.53-1.60/Trivex Photochromic	FA FB FA FB
	Photochromic Polycarbonate Polarized: Progressive F—Plastic Polycarbonate Polarized Trivex: Progressive F—Plastic High Index Plastic 1.53-1.60/Trivex Trivex Transitions Signature / XTRActive: Progressive F—Plastic High Index Plastic 1.53-1.60/Trivex Photochromic	FA FB FA FB
	Photochromic Polycarbonate Polarized: Progressive F—Plastic Polycarbonate Polarized Trivex: Progressive F—Plastic High Index Plastic 1.53-1.60/Trivex Trivex Transitions Signature / XTRActive: Progressive F—Plastic High Index Plastic 1.53-1.60/Trivex Photochromic Trivex Transitions Vantage:	FA FB FA FB PP
	Photochromic Polycarbonate Polarized: Progressive F—Plastic Polycarbonate Polarized Trivex: Progressive F—Plastic High Index Plastic 1.53-1.60/Trivex Trivex Transitions Signature / XTRActive: Progressive F—Plastic High Index Plastic 1.53-1.60/Trivex Photochromic	FA FB FA FB PP
	Photochromic Polycarbonate Polarized: Progressive F—Plastic Polycarbonate Polarized Trivex: Progressive F—Plastic High Index Plastic 1.53-1.60/Trivex Trivex Transitions Signature / XTRActive: Progressive F—Plastic High Index Plastic 1.53-1.60/Trivex Photochromic Trivex Transitions Vantage: Progressive F—Plastic	FA FB FA FB PP
	Photochromic Polycarbonate Polarized: Progressive F—Plastic Polycarbonate Polarized Trivex: Progressive F—Plastic High Index Plastic 1.53-1.60/Trivex Trivex Transitions Signature / XTRActive: Progressive F—Plastic High Index Plastic 1.53-1.60/Trivex Photochromic Trivex Transitions Vantage: Progressive F—Plastic High Index Plastic 1.53-1.60/Trivex	FA FB PP FA FB FB FA FB
	Photochromic Polycarbonate Polarized: Progressive F—Plastic Polycarbonate Polarized Trivex: Progressive F—Plastic High Index Plastic 1.53-1.60/Trivex Trivex Transitions Signature / XTRActive: Progressive F—Plastic High Index Plastic 1.53-1.60/Trivex Photochromic Trivex Transitions Vantage: Progressive F—Plastic High Index Plastic 1.53-1.60/Trivex Polarized	FA FB PP FA FB FP
	Photochromic Polycarbonate Polarized: Progressive F—Plastic Polycarbonate Polarized Trivex: Progressive F—Plastic High Index Plastic 1.53-1.60/Trivex Trivex Transitions Signature / XTRActive: Progressive F—Plastic High Index Plastic 1.53-1.60/Trivex Photochromic Trivex Transitions Vantage: Progressive F—Plastic High Index Plastic 1.53-1.60/Trivex	FA FB PP FA FB FB FA FB
	Photochromic Polycarbonate Polarized: Progressive F—Plastic Polycarbonate Polarized Trivex: Progressive F—Plastic High Index Plastic 1.53-1.60/Trivex Trivex Transitions Signature / XTRActive: Progressive F—Plastic High Index Plastic 1.53-1.60/Trivex Photochromic Trivex Transitions Vantage: Progressive F—Plastic High Index Plastic 1.53-1.60/Trivex Polarized Photochromic	FA FB PP FA FB FP PP
Hoya Premium	Photochromic Polycarbonate Polarized: Progressive F—Plastic Polycarbonate Polarized Trivex: Progressive F—Plastic High Index Plastic 1.53-1.60/Trivex Trivex Transitions Signature / XTRActive: Progressive F—Plastic High Index Plastic 1.53-1.60/Trivex Photochromic Trivex Transitions Vantage: Progressive F—Plastic High Index Plastic 1.53-1.60/Trivex Polarized	FA FB PP FA FB FP
Hoya Premium	Photochromic Polycarbonate Polarized: Progressive F—Plastic Polycarbonate Polarized Trivex: Progressive F—Plastic High Index Plastic 1.53-1.60/Trivex Trivex Transitions Signature / XTRActive: Progressive F—Plastic High Index Plastic 1.53-1.60/Trivex Photochromic Trivex Transitions Vantage: Progressive F—Plastic High Index Plastic 1.53-1.60/Trivex Polarized Photochromic	FA FB PP FA FB FP PP
Hoya Premium Coating (Hoya)	Photochromic Polycarbonate Polarized: Progressive F—Plastic Polycarbonate Polarized Trivex: Progressive F—Plastic High Index Plastic 1.53-1.60/Trivex Trivex Transitions Signature / XTRActive: Progressive F—Plastic High Index Plastic 1.53-1.60/Trivex Photochromic Trivex Transitions Vantage: Progressive F—Plastic High Index Plastic 1.53-1.60/Trivex Polarized Photochromic	FA FB PP FA FB FP PP

Hoya Premium with ViewProtect Coating (Hoya)	Anti-Reflective Coating B	QN	
Hydrophobic Coating	Included in the Anti-Reflective Coating fee.		
Hyper Clear AR Coating (Southern Opt.)	Anti-Reflective Coating A	QM	LC
Hyperal (Essilor)	Aspheric Plastic 1.50	AA	LC
Hyperindex (Optima)	Unavailable*		
Hyperindex 160 Aspheric (Optima)	Unavailable*		
Hyperindex 166 Aspheric (Optima)	Unavailable*		
Hyperindex 166 Aspheric Double Concave (Optima)	Unavailable*		
Hyperview 166 (Optima)	Unavailable*		
	Anti Deficative Continue D	ON	1.0
iAR (Rooney Optical, Inc.)	Anti-Reflective Coating B	QN	LC
iAR MAX (Rooney Optical, Inc.)	Anti-Reflective Coating C	QT	LC
I-Clear or I-Clear Plus Coating (I-Coat)	Anti-Reflective Coating A	QM	LC
iD Lifestyle 2 Clarity/cd	1.50 Plastic: Progressive N—Plastic	NA	СМ
(Hoya)	1.50 Plastic Transitions Signature /		СМ
	XTRActive: Progressive N—Plastic Photochromic	NA PP	
	1.50 Plastic Sensity / Sensity Dark: Progressive N—Plastic Photochromic	NA PP	СМ
	1.60 High Index Plastic: Progressive N—Plastic High Index Plastic 1.53-1.60/Trivex	NA NB	СМ
	1.60 High Index Plastic Transitions Signature:		СМ
	Progressive N—Plastic High Index Plastic 1.53-1.60/Trivex Photochromic	NA NB PP	
	1.60 High Index Plastic Sensity / Sensity Dark:	NIA	СМ
	Progressive N—Plastic High Index Plastic 1.53-1.60/Trivex Photochromic	NA NB PP	
	1.67 High Index Plastic:		СМ
	Progressive N—Plastic	NA	
	High Index Plastic 1.66/1.67	NH	

	1.67 High Index Plastic Transitions Signature:		СМ
	Progressive N—Plastic	NA	
		NH	
	High Index Plastic 1.66/1.67 Photochromic	PP	
	1.67 High Index Plastic Sensity / Sensity		CM
	Dark:	NA	
	Progressive N—Plastic	NH	
	High Index Plastic 1.66/1.67 Photochromic	PP	
	1.74 High Index Plastic:		CM
	Progressive N—Plastic	NA	
	High Index Plastic 1.70 & Above	NJ	
	Polycarbonate:		CM
	Progressive N—Plastic	NA	
	Polycarbonate	ND	
	Polycarbonate Transitions Signature:	NIA	СМ
	Progressive N—Plastic	NA	
	Polycarbonate	ND	
	Photochromic	PP	
	Polycarbonate Sensity / Sensity Dark:	NA	СМ
	Progressive N—Plastic	ND ND	
	Polycarbonate Photochromic	PP	
	Polycarbonate Polarized:		СМ
	Progressive N—Plastic	NA	
	Polycarbonate	ND	
	Polarized	NP	
	Trivex:		CM
	Progressive N—Plastic	NA	
	High Index Plastic 1.53-1.60/Trivex	NB	
	Trivex Transitions Signature / XTRActive:		СМ
	Progressive N—Plastic	NA	
	High Index Plastic 1.53-1.60/Trivex Photochromic	NB PP	
			CM
	Trivex Sensity / Sensity Dark: Progressive N—Plastic	NA	Civi
	High Index Plastic 1.53-1.60/Trivex	NB	
	Photochromic	PP	
	Trivex Transitions Vantage:		СМ
	Progressive N—Plastic	NA	
	High Index Plastic 1.53-1.60/Trivex	NB	
	Polarized	NP	
	Photochromic	PP	
iD Lifestyle 2	1.50 Plastic:	NIA	СМ
Harmony/cd	Progressive N—Plastic	NA	
(Hoya)	1.50 Plastic Transitions Signature / XTRActive:		СМ
	Progressive N—Plastic	NA	
	Photochromic	PP	
	Photochromic	rr	

1.50	Plastic Sensity / Sensity Dark:		СМ
	ressive N—Plastic	NA	
	ochromic	PP	
1.60	High Index Plastic:		CM
	ressive N—Plastic	NA	•
	Index Plastic 1.53-1.60/Trivex	NB	
	High Index Plastic Transitions		СМ
	nature:		OIVI
	ressive N—Plastic	NA	
	Index Plastic 1.53-1.60/Trivex	NB	
	ochromic	PP	
	High Index Plastic Sensity / Sensity		СМ
Dar	•		Olvi
	ressive N—Plastic	NA	
	Index Plastic 1.53-1.60/Trivex	NB	
	ochromic	PP	
			CM
	' High Index Plastic:	NA	CIVI
	ressive N—Plastic	NH	
	Index Plastic 1.66/1.67	INII	
	High Index Plastic Transitions		СМ
	nature:	NA	
	ressive N—Plastic Index Plastic 1.66/1.67	NH	
	ochromic	PP	
			OM
	High Index Plastic Sensity / Sensity		CM
Dark		NA	
_	ressive N—Plastic	NH	
_	Index Plastic 1.66/1.67 ochromic	PP	
			014
	High Index Plastic:	NA	СМ
	ressive N—Plastic	NA NJ	
	Index Plastic 1.70 & Above	INJ	
	/carbonate:		CM
~	ressive N—Plastic	NA	
Poly	carbonate	ND	
Poly	carbonate Transitions Signature:		СМ
	ressive N—Plastic	NA	
Poly	carbonate	ND	
Phot	ochromic	PP	
Poly	carbonate Sensity / Sensity Dark:		СМ
	ressive N—Plastic	NA	
	carbonate	ND	
	ochromic	PP	
Poly	/carbonate Polarized:		СМ
	ressive N—Plastic	NA	
	carbonate	ND	
	rized	NP	
Triv	ex:		СМ
	ressive N—Plastic	NA	
	Index Plastic 1.53-1.60/Trivex	NB	

	Trivey Transitions Cianature / VTD Active		CM
	Trivex Transitions Signature / XTRActive:	NA	CIVI
	Progressive N—Plastic	NA NB	
	High Index Plastic 1.53-1.60/Trivex	PP	
	Photochromic	PP	
	Trivex Sensity / Sensity Dark:		CM
	Progressive N—Plastic	NA	
	High Index Plastic 1.53-1.60/Trivex	NB	
	Photochromic	PP	
	Trivex Transitions Vantage:		CM
	Progressive N—Plastic	NA	· · · · ·
	High Index Plastic 1.53-1.60/Trivex	NB	
	Polarized	NP	
	Photochromic	PP	
IFC Essential (In Focus Coatings)	Anti-Reflective Coating A	QM	LC
Image (Younger)	1.50 Plastic Transitions Signature GEN 8/		
9- (95.)	XTRActive:		
	Progressive K—Plastic	KA	
	Photochromic	PP	
	1.50 Plastic DriveWear:	17.0	
	Progressive K—Plastic	KA	
	Polarized	KP	
	Photochromic	PP	
	1.67 High Index Plastic:		
	Progressive K—Plastic	KA	
	High Index Plastic 1.66/1.67	KH	
	Polycarbonate:		
	Progressive K—Plastic	KA	
	Polycarbonate	KD	
		- ND	
	Polycarbonate Transitions Signature GEN		
	8/ XTRActive:	144	
	Progressive K—Plastic	KA	
	Polycarbonate	KD	
	Photochromic	PP	
	Polycarbonate Transitions DriveWear /		
	Vantage:		
	Progressive K—Plastic	KA	
	Polycarbonate	KD	
	Polarized	KP	
	Photochromic	PP	
	Trivex:	17.4	
	Progressive K—Plastic	KA	
	High Index Plastic 1.53-1.60/Trivex	KB	
Image Wrap (Younger)	Polycarbonate Polarized:		
	Progressive K—Plastic	KA	
	Polycarbonate	KD	
	Polarized	KP	
Indigo HD AR	Anti-Reflective Coating D	QV	LC
	Anti-Nellective Coating D	Qν	LO
Coating (Essilor)			
Indigo AR Coating	Anti-Reflective Coating C	QT	LC
(Essilor)			
(ESSIIOI)			

Indo (Indo Corporation)	SV Superfin 1.523, SV 1.523 Indosol: Unavailable*		
	SV Superfin 1.523 Aspheric: Aspheric Plastic 1.50	AA	LC
	SV Ultrafin 1.60 Aspheric: High Index Plastic 1.53-1.60/Trivex	AB	LC
	SV/Curve Top 28 Superfin 1.523 Photochromic: Photochromic	PP	LC
I-TEC (In Focus)	Anti-Reflective Coating B	QN	LC
I-TEC Premium (In Focus)	Anti-Reflective Coating C	QT	LC
J			
John Lennon Collection (Adlens)	Unavailable*		
K			
Kazuo Kawasaki Lenses (Dist. By Optica Italee)	Genuine Kazuo Kawasaki Lenses brand: Pro Mounting. Refer to the Billing Procedures for Proprietar Orders.		
Kodak Clean&CleAR (Signet Armorlite)	Anti-Reflective Coating D	QV	
KODAK Clean&CleAR	UV Protection - Backside	BV	
UV (Signet Armorlite)	Anti-Reflective Coating D	QV	
Kodak Clean&CleAR with Silk (Signet Armorlite)	Anti-Reflective Coating D	QV	
KODAK Clean&CleAR	UV Protection – Backside UV	BV	
UV with Silk (Signet Armorlite)	Anti-Reflective Coating D	QV	
Kodak CleAR Coating (Signet Armorlite)	Anti-Reflective Coating C	QT	
Kodak Anti Fatigue Lenses (Signet Armorlite)	Unavailable*		
Kodak Concise (Signet Armorlite)	1.50 Plastic: Progressive K—Plastic	KA	
	1.56 Mid Index Plastic:	144	
	Progressive K—Plastic High Index Plastic 1.53-1.60/Trivex	KA KB	
		I/D	
	1.60 TLX High Index Plastic: Progressive K—Plastic	KA	
	High Index Plastic 1.53-1.60/Trivex	KB	
	1.67 High Index Plastic:		
	Progressive K—Plastic	KA KH	
	High Index Plastic 1.66/1.67	NΠ	
	Dalvaarhanata:		
	Polycarbonate: Progressive K—Plastic	KA	

	Trivex:	
	Progressive K—Plastic	KA
	High Index Plastic 1.53-1.60/Trivex	KB
Kodak Digital Precise	1.50 Plastic:	
(Signet Armorlite)	Progressive F—Plastic	FA
(Oignet Armonite)		
	1.50 Plastic PhotoView:	FA
	Progressive F—Plastic Photochromic	PP
		1 1
	1.50 Plastic Transitions Signature GEN 8:	ΕΛ.
	Progressive F—Plastic	FA PP
	Photochromic	FF
	1.50 Plastic Polarized:	
	Progressive F—Plastic	FA
	Polarized	FP
	1.60 High Index Plastic:	
	Progressive F—Plastic	FA
	High Index Plastic 1.53-1.60/Trivex	FB
	1.67 High Index Plastic:	
	Progressive F—Plastic	FA
	High Index Plastic 1.66/1.67	FH
	1.67 High Index Plastic Transitions	
	Signature GEN 8:	
	Progressive F—Plastic	FA
	High Index Plastic 1.66/1.67	FH
	Photochromic	PP
	Polycarbonate:	
	Progressive F—Plastic	FA
	Polycarbonate	FD
	Polycarbonate PhotoView:	
	Progressive F—Plastic	FA
	Polycarbonate	FD
	Photochromic	PP
	Polycarbonate Transitions Signature	
	GEN 8:	
	Progressive F—Plastic	FA
	Polycarbonate	FD
	Photochromic	PP
	Trivex:	
	Progressive F—Plastic	FA
	High Index Plastic 1.53-1.60/Trivex	FB
Kodak Digital Precise	1.50 Plastic:	
Short (Signet Armorlite)	Progressive F—Plastic	FA
	1.50 Plastic PhotoView:	
	Progressive F—Plastic	FA
	Photochromic	PP
	1.50 Plastic Transitions Signature GEN 8:	
	Progressive F—Plastic	FA
	Photochromic	PP
	1.67 High Index Plastic:	
	Progressive F—Plastic	FA
	High Index Plastic 1.66/1.67	FH
]	

	1.67 High Index Plastic Transitions		1
	Signature:		
		FA	
	Progressive F—Plastic	FH	
	High Index Plastic 1.66/1.67	PP	
	Photochromic	PP	
	Polycarbonate:		
	Progressive F—Plastic	FA	
	Polycarbonate	FD	
	Polycarbonate PhotoView:	FA	
	Progressive F—Plastic		
	Polycarbonate	FD	
	Photochromic	PP	
	Polycarbonate Transitions Signature		
	GEN 8:	FA	
	Progressive F—Plastic		
	Polycarbonate	FD	
	Photochromic	PP	
KODAK Digital Single	Digital 1.50 Plastic:		LC
Vision (Signet Armorlite)	Digial Aspheric - Plastic	BA	
	0 1	_,,	LC
	Digital 1.50 Plastic Photochromic:	DΛ	LC
	Digial Aspheric - Plastic	BA	
	Photochromic	PP	
	Digital 1.50 Plastic Transitions Signature		LC
	/XTRActive:		
	Digial Aspheric - Plastic	BA	
	Photochromic	PP	
	Digital 4 50 Plactic Transitions Vantage		LC
	Digital 1.50 Plastic Transitions Vantage:	D.4	LC
	Digial Aspheric - Plastic	BA	
	Polarized - Plastic A	DA	
	Photochromic	PP	
	Digital 1.50 Plastic Transitions DriveWear:		LC
	Digial Aspheric - Plastic	BA	- -
	Polarized - Plastic A	DA	
	Photochromic	PP	
		1 1	
	Digital 1.50 Plastic Polarized:		LC
	Digial Aspheric - Plastic	BA	
	Polarized - Plastic A	DA	
	Digital 1.56 Mid Index Plastic:		LC
	Digial Aspheric - Plastic	ВА	
	High Index Plastic 1.53-1.60/Trivex	BB	
		טט	
	Digital 1.56 BluTech Indoor:		LC
	Digial Aspheric - Plastic	BA	
	High Index Plastic 1.53-1.60/Trivex	BB	
	Plastic Dyes - Solid Color (Except Pink I & II)	MN	
	Digital 1.56 BluTech Outdoor:		LC
		ВА	20
	Digial Aspheric - Plastic	DA	
	Polarized - Plastic A		
	High Index Plastic 1.53-1.60/Trivex	DB	
	Plastic Dyes - Solid Color (Except Pink I & II)	MN	

Digital Trivex:		LC
Digial Aspheric - Plastic	BA	
High Index Plastic 1.53-1.60/Trivex	BB	
Digital Trivex Transitions Signature /		LC
XTRActive:		
Digial Aspheric - Plastic	BA	
High Index Plastic 1.53-1.60/Trivex	BB	
Photochromic	PP	
Digital Trivex Transitions Vantage:		LC
Digial Aspheric - Plastic	BA	
Polarized - Plastic A	DA	
High Index Plastic 1.53-1.60/Trivex	DB	
Photochromic	PP	
Digital Trivex Polarized:		LC
Digial Aspheric - Plastic	BA	
Polarized - Plastic A	DA	
High Index Plastic 1.53-1.60/Trivex	DB	
Digital Polycarbonate:		LC
Digial Aspheric - Polycarbonate	BD	
Digital Polycarbonate Photochromic:		LC
Digial Aspheric - Polycarbonate	BD	
Photochromic	PP	
Digital Polycarbonate Transitions /		LC
XTRActive:		
Digial Aspheric - Polycarbonate	BD	
Photochromic	PP	
Digital Polycarbonate Transitions		LC
Vantage:		
Digial Aspheric - Polycarbonate	BD	
Polarized - Plastic A	DA	
Photochromic	PP	
Digital Polycarbonate Polarized:		LC
Digial Aspheric - Polycarbonate	BD	
Polarized - Plastic A	DA	
Digital 1.60 High Index Plastic:		LC
Digial Aspheric - Plastic	BA	
High Index Plastic 1.53-1.60/Trivex	BB	
Digital 1.60 High Index Plastic Transitions		LC
Signature:		
Digial Aspheric - Plastic	BA	
High Index Plastic 1.53-1.60/Trivex	BB	
Photochromic	PP	
Digital 1.60 High Index Plastic Polarized:		LC
Digial Aspheric - Plastic	BA	
Polarized - Plastic A	DA	
High Index Plastic 1.53-1.60/Trivex	DB	
Digital 1.67 High Index Plastic:		LC
Digial Aspheric - Plastic	BA	
High Index Plastic 1.66/1.67	ВН	
=		

	Digital 1.67 High Index Plastic Transitions		LC
	Signature / XTRActive:		20
	Digial Aspheric - Plastic	BA	
	High Index Plastic 1.66/1.67	BH	
		PP	
	Photochromic	PP	
	Digital 1.67 High Index Plastic Polarized:		LC
	Digial Aspheric - Plastic	BA	
	Polarized - Plastic A	DA	
	Polarized - High Index Plastic 1.66/1.67	DH	
			LC
	Digital 1.74 High Index Plastic:	BA	LO
	Digial Aspheric - Plastic		
	High Index Plastic 1.70 & Above	BJ	
	1.74 High Index Plastic Transitions		LC
	Signature:		
	Digial Aspheric - Plastic	BA	
	High Index Plastic 1.70 & Above	BJ	
		PP	
	Photochromic		
Kodak DSII (Signet	1.50 Plastic:		
Armorlite)	Progressive N—Plastic	NA	
	1.50 Plastic Transitions Signature:		
	Progressive N—Plastic	NA	
	Photochromic	PP	
	1.50 Plastic Polarized:		
	Progressive N—Plastic	NA	
	Polarized	NP	
	1.60 High Index Plastic:		
	Progressive N—Plastic	NA	
	High Index Plastic 1.53-1.60/Trivex	NB	
		.,,,	
	1.60 High Index Plastic Transitions		
	Signature:		
	Progressive N—Plastic	NA	
	High Index Plastic 1.53-1.60/Trivex	NB	
	Photochromic	PP	
	1.60 High Index Plastic Polarized:		
		NA	
	Progressive N—Plastic		
	High Index Plastic 1.53-1.60/Trivex	NB NP	
	Polarized	INF	
	1.67 High Index Plastic:		
	Progressive N—Plastic	NA	
	High Index Plastic 1.66/1.67	NH	
	1.67 High Index Plastic Transitions		
	Signature:	NIA	
	Progressive N—Plastic	NA	
	High Index Plastic 1.66/1.67	NH	
	Photochromic	PP	
	1.67 High Index Polarized:		
	Progressive N—Plastic	NA	
	High Index Plastic 1.66/1.67	NH	
	Polarized	NP	
	1 Gializou	• • • •	

			1
	Polycarbonate:	NΙΛ	
	Progressive N—Plastic	NA ND	
	Polycarbonate	טא	
	Polycarbonate Transitions Signature:		
	Progressive N—Plastic	NA	
	Polycarbonate	ND	
	Photochromic	PP	
	Polycarbonate Polarized:		
	Progressive N—Plastic	NA	
	Polycarbonate	ND	
	Polarized	NP	
	Trivex:		
	Progressive N—Plastic	NA	
	High Index Plastic 1.53-1.60/Trivex	NB	
	Trivex Transitions Signature:		
	Progressive N—Plastic	NA	
	High Index Plastic 1.53-1.60/Trivex	NB	
	Photochromic	PP	
Kodak Lenses	1.56 Single Vision Semi-Finished:		LC
(Signet Armorlite)	High Index Plastic 1.53-1.60/Trivex	AB	
	FT28 1.56 Aspheric:		LC
	<u> </u>	AB	LO
	High Index Plastic 1.53-1.60/Trivex	AD	
	1.70 SV High Index:		LC
	High Index Plastic 1.70 & Above	AJ	
	1.70 SV High Index Transitions Signature:		LC
	High Index Plastic 1.70 & Above	AJ	LO
	Photochromic	PP	
	Photochionic	- 1 1	
	Polycarbonate Aspheric:		LC
	Polycarbonate	AD	
	SV Trivex Photochromic:		LC
	High Index Plastic 1.53-1.60/Trivex	AB	
	Photochromic	PP	
			1.0
	SV Trivex Polarized:	DA	LC
	Polarized - Plastic A	DA	
	High Index Plastic 1.53-1.60/Trivex	DB	
	SV Trivex Polarized Photochromic:		LC
	Polarized - Plastic A	DA	
	High Index Plastic 1.53-1.60/Trivex	DB	
	Photochromic	PP	
Kodak Monitor (Signet	Unavailable*		
	Onavailable		
Armorlite)			
KODAK PowerUp	Digital 1.50 Plastic:	D.	
.40/.66 (Signet Armorlite)	Digial Aspheric - Plastic	BA	
	Technical Add-On A	TA	
	Digital 1.50 Plastic Polarized:		
	Digial Aspheric - Plastic	BA	
	Polarized - Plastic A	DA	
1		TA	
	Technical Add-On A	IA	

Digit	al Polycarbonate:	
	l Aspheric - Polycarbonate	BD
	nical Add-On A	TA
Digit GEN	al Polycarbonate Transitions Signature 8:	
	I Aspheric - Plastic	BA
	ochromic	PP
Tech	nical Add-On A	TA
	al Polycarbonate Polarized:	
	l Aspheric - Polycarbonate	BD
	rized - Plastic A nical Add-On A	DA TA
		IA .
\	Plastic: ressive J—Plastic	JA
	Plastic PhotoView:	
	ressive J—Plastic	JA
Photo	ochromic	PP
	Plastic PolarShades:	1.0
	ressive J—Plastic	JA
Polar		JP
	Plastic Transitions Signature GEN 8:	1.4
	ressive J—Plastic	JA PP
	ochromic	rr
	Mid Index Plastic:	10
	ressive J—Plastic	JA JB
	Index Plastic 1.53-1.60/Trivex	JD
	TLX High Index Plastic:	JA
	ressive J—Plastic Index Plastic 1.53-1.60/Trivex	JB
		0.5
	Plastic High Index: ressive J—Plastic	JA
	Index Plastic 1.66/1.67	JH
	High Index Transitions Signature	
GEN	•	
	ressive J—Plastic	JA
	Index Plastic 1.66/1.67	JH
	ochromic	PP
Poly	carbonate:	
Progr	ressive J—Plastic	JA
Polyd	carbonate	JD
	carbonate PhotoView:	
	ressive J—Plastic	JA
	carbonate	JD DD
	ochromic	PP
Poly	carbonate Transitions Signature l 8:	
1	ressive J—Plastic	JA
Progi		
Polyd	carbonate	JD
Polyd		JD PP
Polyc Photo Trive	carbonate ochromic ex:	PP
Polyc Photo Trive Progr	carbonate ochromic	

Kodak Precise	1.50 Plastic:	
PB/Short (Signet	Progressive J—Plastic	JA
Armorlite)	1.50 Plastic Polarized w/Total Blue AR:	
,	Progressive J—Plastic	JA
	Polarized	JP
	Anti Reflective Coating D	QV
	Polycarbonate Polarized w/Total Blue Al	R:
	Progressive J—Plastic	JA
	Polycarbonate	JD
	Polarized	JP
	Anti Reflective Coating D	QV
	1.50 Plastic PhotoView:	
	Progressive J—Plastic	JA
	Photochromic	PP
	1.50 Plastic Transitions Signature GEN 8 XTRActive:	3/
	Progressive J—Plastic	JA
	Photochromic	PP
	1.50 Plastic Polarized:	
	Progressive J—Plastic	JA
	Polarized	JP
	1.56 Mid Index Plastic w/Total Blue AR:	
	Progressive J—Plastic	JA
	High Index Plastic 1.53-1.60/Trivex	JB
	Anti-Reflective Coating D	QV
	1.67 High Index Plastic:	
	Progressive J—Plastic	JA
	High Index Plastic 1.66/1.67	JH
	1.67 High Index Plastic w/Total Blue AR:	
	Progressive J—Plastic	JA JH
	High Index Plastic 1.66/1.67 Anti-Reflective Coating D	QV
	1.67 High Index Transitions Signature G 8 / XTRActive:	LIV
	Progressive J—Plastic	JA
	High Index Plastic 1.66/1.67	JH
	Photochromic	PP
	1.67 High Index Plastic Polarized w/Tota	I
	Blue AR:	JA
	Progressive J—Plastic High Index Plastic 1.66/1.67	JH
	Polarized	JP
	Anti-Reflective Coating D	QV
	1.74 High Index Plastic w/Total Blue AR:	
	Progressive J—Plastic	JA
	High Index Plastic 1.70 & Above	JJ
	Anti-Reflective Coating D	QV

	4.74 High Index Directic Delevined w/Total	
	1.74 High Index Plastic Polarized w/Total	
	Blue AR:	
	Progressive J—Plastic	JA
	High Index Plastic 1.70 & Above	JJ
	Polarized	JP
	Anti-Reflective Coating D	QV
	Polycarbonate:	
	Progressive J—Plastic	JA
	Polycarbonate	JD
	Polycarbonate PhotoView:	
		10
	Progressive J—Plastic	JA
	Polycarbonate	JD
	Photochromic	PP
	Polycarbonate Transitions Signature GEN	
	· · · · · · · · · · · · · · · · · · ·	
	8 / XTRActive:	JA
	Progressive J—Plastic	_
	Polycarbonate	JD
	Photochromic	PP
	Polycarbonate Polarized:	
		JA
	Progressive J—Plastic	_
	Polycarbonate	JD
	Polarized	JP
	Trivex:	
	Progressive J—Plastic	JA
	High Index Plastic 1.53-1.60/Trivex	JB
		0.5
	Trivex Transitions Signature GEN 8 /	
	XTRActive:	
	Progressive J—Plastic	JA
	High Index Plastic 1.53-1.60/Trivex	JB
	Photochromic	PP
		1 1
Kodak Precise Short	1.50 Plastic:	
PB (Signet Armorlite)	Progressive J—Plastic	JA
	1.50 Plastic PhotoView:	
	Progressive J—Plastic	JA
1	I TOYICOOIVE JTT IAOIIU	
	Photochromic	PP
		PP
	Photochromic	
	Photochromic 1.50 Plastic Transitions Signature GEN 8:	PP
	Photochromic 1.50 Plastic Transitions Signature GEN 8: Progressive J—Plastic Photochromic	JA
	Photochromic 1.50 Plastic Transitions Signature GEN 8: Progressive J—Plastic Photochromic 1.67 High Index Plastic:	JA PP
	Photochromic 1.50 Plastic Transitions Signature GEN 8: Progressive J—Plastic Photochromic 1.67 High Index Plastic: Progressive J—Plastic	JA PP JA
	Photochromic 1.50 Plastic Transitions Signature GEN 8: Progressive J—Plastic Photochromic 1.67 High Index Plastic:	JA PP
	Photochromic 1.50 Plastic Transitions Signature GEN 8: Progressive J—Plastic Photochromic 1.67 High Index Plastic: Progressive J—Plastic High Index Plastic 1.66/1.67	JA PP JA
	Photochromic 1.50 Plastic Transitions Signature GEN 8: Progressive J—Plastic Photochromic 1.67 High Index Plastic: Progressive J—Plastic High Index Plastic 1.66/1.67 1.67 High Index Plastic Transitions	JA PP
	Photochromic 1.50 Plastic Transitions Signature GEN 8: Progressive J—Plastic Photochromic 1.67 High Index Plastic: Progressive J—Plastic High Index Plastic 1.66/1.67 1.67 High Index Plastic Transitions Signature GEN 8:	JA PP JA JH
	Photochromic 1.50 Plastic Transitions Signature GEN 8: Progressive J—Plastic Photochromic 1.67 High Index Plastic: Progressive J—Plastic High Index Plastic 1.66/1.67 1.67 High Index Plastic Transitions Signature GEN 8: Progressive J—Plastic	PP JA PP JA JH
	Photochromic 1.50 Plastic Transitions Signature GEN 8: Progressive J—Plastic Photochromic 1.67 High Index Plastic: Progressive J—Plastic High Index Plastic 1.66/1.67 1.67 High Index Plastic Transitions Signature GEN 8: Progressive J—Plastic High Index Plastic 1.66/1.67	PP JA PP JA JH JA JH
	Photochromic 1.50 Plastic Transitions Signature GEN 8: Progressive J—Plastic Photochromic 1.67 High Index Plastic: Progressive J—Plastic High Index Plastic 1.66/1.67 1.67 High Index Plastic Transitions Signature GEN 8: Progressive J—Plastic	PP JA PP JA JH
	Photochromic 1.50 Plastic Transitions Signature GEN 8: Progressive J—Plastic Photochromic 1.67 High Index Plastic: Progressive J—Plastic High Index Plastic 1.66/1.67 1.67 High Index Plastic Transitions Signature GEN 8: Progressive J—Plastic High Index Plastic 1.66/1.67 Photochromic	PP JA PP JA JH JA JH
	Photochromic 1.50 Plastic Transitions Signature GEN 8: Progressive J—Plastic Photochromic 1.67 High Index Plastic: Progressive J—Plastic High Index Plastic 1.66/1.67 1.67 High Index Plastic Transitions Signature GEN 8: Progressive J—Plastic High Index Plastic 1.66/1.67 Photochromic Polycarbonate:	PP JA PP JA JH JA JH PP
	Photochromic 1.50 Plastic Transitions Signature GEN 8: Progressive J—Plastic Photochromic 1.67 High Index Plastic: Progressive J—Plastic High Index Plastic 1.66/1.67 1.67 High Index Plastic Transitions Signature GEN 8: Progressive J—Plastic High Index Plastic 1.66/1.67 Photochromic	PP JA PP JA JH JA JH

	Delveerhenete Dhete\/iew	
	Polycarbonate PhotoView:	1.4
	Progressive J—Plastic	JA
	Polycarbonate	JD
	Photochromic	PP
	Polycarbonate Transitions Signature	
	GEN 8:	
	Progressive J—Plastic	JA
	Polycarbonate	JD
	Photochromic	PP
	FIIOLOGIIIOIIIIC	
Kodak Unique (Signet	1.50 Plastic:	
Armorlite)	Progressive O—Plastic	OA
,		
	1.50 Plastic PhotoView:	0.4
	Progressive O—Plastic	OA
	Photochromic	PP
	4 FO Digetic Delevised:	
	1.50 Plastic Polarized:	0.4
	Progressive O—Plastic	OA
	Polarized	OP
	1.50 Plastic Polarized w/ Total Blue:	
		04
	Progressive O—Plastic	OA
	Polarized	OP
	Anti-Reflective Coating D	QV
	1.50 Plastic Transitions Signature GEN	8/
		O/
	XTRActive:	04
	Progressive O—Plastic	OA
	Photochromic	PP
	1.50 Plastic DriveWear:	
		OA
	Progressive O—Plastic	_
	Polarized	OP
	Photochromic	PP
	1.56 Mid-Index Plastic:	
	Progressive O—Plastic	OA
		OB
	High Index Plastic 1.53-1.60/Trivex	Ob
	1.56 Mid Index Plastic w/Total Blue AR:	
	Progressive O—Plastic	OA
	High Index Plastic 1.53-1.60/Trivex	OB
	Anti-Reflective Coating D	QV
	1.60 High Index Plastic:	
	Progressive O—Plastic	OA
		OB
	High Index Plastic 1.53-1.60/Trivex	9 5
	1.60 High Index Plastic Transitions	
	Signature GEN 8/ XTRActive:	
	Progressive O—Plastic	OA
	High Index Plastic 1.53-1.60/Trivex	ОВ
	Photochromic	PP
	1.60 High Index Plastic Polarized:	
	Progressive O—Plastic	OA
	High Index Plastic 1.53-1.60/Trivex	ОВ
	Polarized	OP
	- Clarizou	

1.67 High Index Plastic:	
Progressive O—Plastic	OA
High Index Plastic 1.66/1.67	OH
1 67 High Index Blockie w/Total Blue AD.	
1.67 High Index Plastic w/Total Blue AR:	OA
Progressive O—Plastic	
High Index Plastic 166/1.67	OH
Anti-Reflective Coating D	QV
1.67 High Index Plastic Polarized:	
Progressive O—Plastic	OA
High Index Plastic 1.66/1.67	ОН
Polarized	OP
1.67 High Index Plastic Polarized w/Total	
Blue AR:	
Progressive O—Plastic	OA
High Index Plastic 166/1.67	OH
Polarized	OP
Anti-Reflective Coating D	QV
1.67 High Index Plastic Transitions	
Signature GEN 8/ XTRActive:	
	OA
Progressive O—Plastic	OH
High Index Plastic 1.66/1.67	PP
Photochromic	ГГ
1.74 High Index Plastic:	
Progressive O—Plastic	OA
High Index Plastic 1.70 & Above	OJ
1.74 High Index Plastic w/Total Blue AR:	
	OA
Progressive O—Plastic	OJ
High Index Plastic 1.70 & Above	QV
Anti-Reflective Coating D	QV
1.74 High Index Plastic Polarized w/Total	
Blue AR:	
Progressive O—Plastic	OA
High Index Plastic 1.70 & Above	OJ
Polarized	OP
Anti-Reflective Coating D	QV
<u> </u>	
1.74 High Index Plastic Transitions	
Signature:	04
Progressive O—Plastic	OA
High Index Plastic 1.70 & Above	OJ
Photochromic	PP
Polycarbonate:	
Progressive O—Plastic	OA
Polycarbonate	OD
•	- '
Polycarbonate PhotoView:	
Progressive O—Plastic	OA
Polycarbonate	OD
Photochromic	PP
B. L.	
Polycarbonate Transitions Signature GEN	
8 /XTRActive:	
Progressive O—Plastic	OA
Polycarbonate	OD
Photochromic	PP

	Debrasilianata Debailia I		1
	Polycarbonate Polarized:	O 4	
	Progressive O—Plastic	OA	
	Polycarbonate	OD	
	Polarized	OP	
	Polycarbonato Polarizod w/Total Plus:		
	Polycarbonate Polarized w/Total Blue:	OA	
	Progressive O—Plastic		
	Polycarbonate	OD	
	Polarized	OP	
	Anti-Reflective Coating D	QV	
	Trivex:		
	Progressive O—Plastic	OA	
	High Index Plastic 1.53-1.60/Trivex	OB	
	Trigit index Flastic 1.55-1.00/Trivex	<u> </u>	
	Trivex Transitions Signature GEN 8 /		
	XTRActive:		
	Progressive O—Plastic	OA	
	High Index Plastic 1.53-1.60/Trivex	OB	
	Photochromic	PP	
		<u> </u>	
	Trivex Polarized:		
	Progressive O—Plastic	OA	
	High Index Plastic 1.53-1.60/Trivex	OB	
	Polarized	OP	
Kodak Unique HD	1.50 Plastic:		CM
(Signet Armorlite)	Progressive O—Plastic	OA	
,	1.50 Plastic Polarized w/Total Blue AR:		CM
		OA	Civi
	Progressive O—Plastic		
	Polarized	OP OV	
	Anti-Reflective Coating D	QV	
	1.50 Plastic PhotoView:		CM
	Progressive O—Plastic	OA	
	Photochromic	PP	
	1.50 Plastic Transitions Signature GEN 8/		CM
	XTRActive:		
	Progressive O—Plastic	OA	
	Photochromic	PP	
	1.50 Plastic Transitions DriveWear /		CM
			Civi
	Vantage:	OA	
	Progressive O—Plastic	OP	
	Polarized		
	Photochromic	PP	
	1.50 Plastic Polarized:		CM
	Progressive O—Plastic	OA	
	Polarized	OP	
	1.56 Mid Index Plastic:		CM
	Progressive O-Plastic	OA	
	High Index Plastic 1.53-1.60/Trivex	OB	
			СМ
	1.56 Mid Index Plastic w/Total Blue AR:	O 4	CIVI
	Progressive O-Plastic	OA	
	High Index Plastic 1.53-1.60/Trivex	OB	
	Anti-Reflective Coating D	QV	
	·		

1.60 High Index Plastic:		CM
Progressive O—Plastic	OA	
High Index Plastic 1.53-1.60/Trivex	OB	
1.60 High Index Plastic Transitions		CM
Signature GEN 8:	OA	_
•	OB	
Progressive O—Plastic	PP	
High Index Plastic 1.53-1.60/Trivex	FF	
Photochromic		
1.60 High Index Plastic Polarized:		CM
Progressive O—Plastic	OA	
High Index Plastic 1.53-1.60/Trivex	OB	
Polarized	OP	
1.67 High Index Plastic:	0.4	CM
Progressive O—Plastic	OA	
High Index Plastic 1.66/1.67	ОН	
1.67 High Index Plastic w/Total Blue AR:		CM
Progressive O—Plastic	OA	Ç.VI
High Index Plastic 1.66/1.67	OH	
	QV	
Anti-Reflective Coating D	٧v	
1.67 High Index Plastic Transitions		СМ
Signature GEN 8 / XTRActive:		
Progressive O—Plastic	OA	
High Index Plastic 1.66/1.67	ОН	
Photochromic	PP	
1.67 High Index Plastic Polarized:		СМ
Progressive O—Plastic	OA	
High Index Plastic 1.66/1.67	OH	
	OP	
Polarized	OP	
1.67 High Index Plastic Polarized w/Total		СМ
Blue AR:		
Progressive O—Plastic	OA	
High Index Plastic 1.66/1.67	ОН	
Polarized	OP	
Anti-Reflective Coating D	QV	
		CNA
1.74 High Index Plastic:	0.4	CM
Progressive O—Plastic	OA	
High Index Plastic 1.70 & Above	OJ	
1.74 High Index Plastic w/Total Blue AR:		CM
Progressive O—Plastic	OA	
High Index Plastic 1.70 & Above	OJ	
Anti-Reflective Coating D	QV	
1.74 High Index Plastic Transitions		CM
Signature:		
o.gataro.	OA	
Progressive O—Plastic		
Progressive O—Plastic	O.I	
Progressive O—Plastic High Index Plastic 1.70 & Above Photochromic	OJ PP	

	1.74 High Index Plastic Polarized w/Total		СМ
	Blue AR:	OA	
	Progressive O—Plastic	OJ	
	High Index Plastic 1.70 & Above Polarized	OP	
	Anti-Reflective Coating D	QV	
			014
	Polycarbonate:	Ο Δ	CM
	Progressive O—Plastic	OA OD	
	Polycarbonate	OD	
	Polycarbonate PhotoView:		CM
	Progressive O—Plastic	OA	
	Polycarbonate	OD	
	Photochromic	PP	
	Polycarbonate Transitions Signature GEN		CM
	8/ XTRActive:	\circ	
	Progressive O—Plastic	OA OD	
	Polycarbonate	PP	
	Photochromic	⁻	
	Polycarbonate Transitions Vantage:	0.4	СМ
	Progressive O—Plastic	OA	
	Polycarbonate	OD	
	Polarized	OP PP	
	Photochromic	PP	
	Polycarbonate Polarized:	0.4	СМ
	Progressive O—Plastic	OA	
	Polycarbonate	OD OP	
	Polarized	UP	
	Polycarbonate Polarized w/Total Blue AR:		CM
	Progressive O—Plastic	OA	
	Polycarbonate	OD	
	Polarized	OP OV	
	Anti-Reflective Coating D	QV	
	Trivex:	_	СМ
	Progressive O—Plastic	OA	
	High Index Plastic 1.53-1.60/Trivex	ОВ	
	Trivex Transitions Signature GEN 8 / XTRActive:		СМ
	Progressive O—Plastic	OA	
	High Index Plastic 1.53-1.60/Trivex	OB	
	Photochromic	PP	
	Trivex Transitions Vantage:		СМ
	Progressive O—Plastic	OA	
	High Index Plastic 1.53-1.60/Trivex	OB	
	Polarized	OP	
	Photochromic	PP	
Kodak Unique DRO (Signet Armorlite)	1.50 Plastic: Progressive O—Plastic	OA	
	1.50 Plastic Transitions Signature GEN 8 /		
	XTRActive:		
	Progressive O—Plastic	OA	
	Photochromic	PP	
	1		

	T	
	1.50 Plastic Transitions Drivewear /	
	Vantage:	OA
	Progressive O—Plastic	OP
	Polarized	PP
	Photochromic	
	1.50 Plastic PhotoView:	
	Progressive O—Plastic	OA
	Photochromic	PP
	1.50 Plastic Polarized:	
	Progressive O—Plastic	OA
	Polarized	OP
	1.56 Mid Index Plastic:	
	Progressive O-Plastic	OA
	High Index Plastic 1.53-1.60/Trivex	ОВ
	1.60 High Index Plastic:	
	Progressive O—Plastic	OA
	High Index Plastic 1.53-1.60/Trivex	ОВ
	<u> </u>	
	1.60 High Index Plastic Transitions	
	Signature GEN 8:	
	Progressive O—Plastic	OA
	High Index Plastic 1.53-1.60/Trivex	OB
	Photochromic	PP
	1.60 High Index Plastic Polarized:	
		OA
	Progressive O—Plastic	
	High Index Plastic 1.53-1.60/Trivex	OB
	Polarized	OP
	1.67 High Index Plastic:	
	Progressive O—Plastic	OA
		OH
	High Index Plastic 1.66/1.67	ОН
	1.67 High Index Plastic Transitions	
	Signature GEN 8/ XTRActive:	OA
	Progressive O—Plastic	
	High Index Plastic 1.66/1.67	OH
	Photochromic	PP
	1.67 High Index Plastic Polarized:	ΟΛ
	Progressive O—Plastic	OA
	High Index Plastic 1.66/1.67	OH
	Polarized	OP
	1.74 High Index Plastic:	
i e	1.74 Figii iliuex Flastic.	
	Dragnagaiya O Di+:-	\cap
	Progressive O—Plastic	OA
	Progressive O—Plastic High Index Plastic 1.70 & Above	OA OJ
	High Index Plastic 1.70 & Above	
	High Index Plastic 1.70 & Above 1.74 High Index Plastic Transitions	
	High Index Plastic 1.70 & Above 1.74 High Index Plastic Transitions Signature:	Ol
	High Index Plastic 1.70 & Above 1.74 High Index Plastic Transitions Signature: Progressive O—Plastic	OJ
	High Index Plastic 1.70 & Above 1.74 High Index Plastic Transitions Signature: Progressive O—Plastic	OA OJ
	High Index Plastic 1.70 & Above 1.74 High Index Plastic Transitions Signature: Progressive O—Plastic High Index Plastic 1.70 & Above	OJ
	High Index Plastic 1.70 & Above 1.74 High Index Plastic Transitions Signature: Progressive O—Plastic High Index Plastic 1.70 & Above Photochromic	OA OJ
	High Index Plastic 1.70 & Above 1.74 High Index Plastic Transitions Signature: Progressive O—Plastic High Index Plastic 1.70 & Above Photochromic 1.74 High Index Plastic Polarized:	OJ OA OJ PP
	High Index Plastic 1.70 & Above 1.74 High Index Plastic Transitions Signature: Progressive O—Plastic High Index Plastic 1.70 & Above Photochromic	OJ OA OJ PP
	High Index Plastic 1.70 & Above 1.74 High Index Plastic Transitions Signature: Progressive O—Plastic High Index Plastic 1.70 & Above Photochromic 1.74 High Index Plastic Polarized: Progressive O—Plastic	OJ OA OJ PP
	High Index Plastic 1.70 & Above 1.74 High Index Plastic Transitions Signature: Progressive O—Plastic High Index Plastic 1.70 & Above Photochromic 1.74 High Index Plastic Polarized:	OJ OA OJ PP

	Polycarbonate: Progressive O—Plastic Polycarbonate	OA OD
	Polycarbonate Transitions Signature GEN 8/ XTRActive: Progressive O—Plastic	OA
	Polycarbonate Photochromic	OD PP
	Polycarbonate PhotoView: Progressive O—Plastic Polycarbonate Photochromic	OA OD PP
	Polycarbonate Transitions Vantage: Progressive O—Plastic Polycarbonate Polarized Photochromic	OA OD OP PP
	Polycarbonate Polarized: Progressive O—Plastic Polycarbonate Polarized	OA OD OP
	Trivex: Progressive O—Plastic High Index Plastic 1.53-1.60/Trivex	OA OB
	Trivex Transitions Signature GEN 8/ XTRActive: Progressive O—Plastic High Index Plastic 1.53-1.60/Trivex Photochromic	OA OB PP
	Trivex Transitions Vantage: Progressive O—Plastic High Index Plastic 1.53-1.60/Trivex Polarized Photochromic	OA OB OP PP
	Trivex Polarized: Progressive O—Plastic High Index Plastic 1.53-1.60/Trivex Polarized	OA OB OP
Kodak Unique DRO HD (Signet Armorlite)	1.50 Plastic: Progressive N—Plastic	NA
	1.50 Plastic Transitions Signature GEN 8 / XTRActive: Progressive N—Plastic	NA DD
	Photochromic 1.50 Plastic Transitions Drivewear /	PP
	Vantage: Progressive N—Plastic Polarized	NA NP
	Photochromic	PP

4 EO Dicatio DhataViour	
1.50 Plastic PhotoView:	NIA
Progressive N—Plastic	NA
Photochromic	PP
1.50 Plastic Polarized:	
	NA
Progressive N—Plastic	NP
Polarized	INP
1.56 Mid Index Plastic:	
	NA
Progressive N-Plastic	NB
High Index Plastic 1.53-1.60/Trivex	ND
1.60 High Index Plastic:	
Progressive N—Plastic	NA
High Index Plastic 1.53-1.60/Trivex	NB
Trigit index Flastic 1.55-1.00/Trivex	NB
1.60 High Index Plastic Transitions	
Signature:	
Progressive N—Plastic	NA
	NB
High Index Plastic 1.53-1.60/Trivex	PP
Photochromic	PP
1.60 High Index Plastic Polarized:	
Progressive N—Plastic	NA
	NB
High Index Plastic 1.53-1.60/Trivex	NP
Polarized	INF
1.67 High Index Plastic:	
Progressive N—Plastic	NA
High Index Plastic 1.66/1.67	NH
Trigit mask triabile 1.00/ 1.07	
1.67 High Index Plastic Transitions	
Signature GEN 8/ XTRActive:	
Progressive N—Plastic	NA
	NH
High Index Plastic 1.66/1.67	PP
Photochromic	ГГ
1.67 High Index Plastic Polarized:	
Progressive N—Plastic	NA
High Index Plastic 1.66/1.67	NH
Polarized	NP
	1 4 1
1.74 High Index Plastic:	
Progressive N—Plastic	NA
High Index Plastic 1.70 & Above	NJ
1.74 High Index Plastic Transitions	
Signature:	
Progressive N—Plastic	NA
High Index Plastic 1.70 & Above	NJ
	PP
Photochromic	
1.74 High Index Plastic Polarized:	
Progressive N—Plastic	NA
High Index Plastic 1.70 & Above	NJ
Polarized	NP
	1 11
Polycarbonate:	
Progressive N—Plastic	NA
Polycarbonate	ND
1 0,700,000,000	

	Polycarbonate Transitions Signature GEN		
	8/ XTRActive:		
	Progressive N—Plastic	NA	
	Polycarbonate	ND	
	Photochromic	PP	
	Polycarbonate Transitions Vantage:		
	Progressive N—Plastic	NA	
	Polycarbonate	ND	
	Polarized	NP	
	Photochromic	PP	
	Polycarbonate PhotoView:		
	Progressive N—Plastic	NA	
	Polycarbonate	ND	
	Photochromic	PP	
	Polycarbonate Polarized:		
	Progressive N—Plastic	NA	
	Polycarbonate	ND	
	Polarized	NP	
	Trivex:		
	Progressive N—Plastic	NA	
	High Index Plastic 1.53-1.60/Trivex	NB	
	Trivex Transitions Signature / XTRActive:		
	Progressive N—Plastic	NA	
	High Index Plastic 1.53-1.60/Trivex	NB	
	Photochromic	PP	
	Trivex Transitions Vantage:		
	Progressive N—Plastic	NA	
	High Index Plastic 1.53-1.60/Trivex	NB	
	Polarized	NP	
	Photochromic	PP	
	Trivex Polarized:		
	Progressive N—Plastic	NA	
	High Index Plastic 1.53-1.60/Trivex	NB	
	Polarized	NP	
Kodak Unique DS	Unavailable*		
•		OM	1.0
Komodo (Optical Resources)	Anti Reflective Coating A	QM	LC
Komodo Armor	Scratch Resistant Coating A	QQ	LC
(Optical Resources)			
Komodo Extreme (Optical Resources)	Anti Reflective Coating C	QT	LC
Komodo VES (Optical Resources)	Anti Reflective Coating B	QN	LC
L			
Laminated High Index	Polarized/Laminated Lenses—Glass	DE	LC
	High Index Glass 1.60-1.80 (Clear)	AF	
	Plus lens enhancement code for laminated	PM or MQ	
	material:	or MR	
	(For laminated photochromics or glass tints only)		
LTO Stainless Steel	Anti Reflective Coating C	QT	LC
(Lens Tech Optical)			
. ,			

LifeRx (Vision-Ease)	1.50 SV Aspheric Plastic:		LC
Life(X (Vision-Lase)	Aspheric Plastic 1.50	AA	LO
	Photochromic	PP	
			LC
	SV/FT28/FT35/D35/7x28:	AD	LC
	Polycarbonate	PP	
	Photochromic		
M			
Magnum (CSC Laboratory)	Anti-Reflective Coating B	QN	LC
Magnum Strada (CSC Laboratory)	Anti-Reflective Coating C	QT	LC
Maui Jim Ophthalmic	Digital 1.60 High Index Plastic:		
Single Vision w/ Maui	Digial Aspheric - Plastic	BA	
Jim AR (Maui Jim)	High Index Plastic 1.53-1.60/Trivex	BB	
	Anti-Reflective Coating D	QV	
	UV Protection - Backside	BV	
	Digital 1.67 High Index Plastic High		
	Contrast:		
	Digial Aspheric - Plastic	BA	
	High Index Plastic 1.66/1.67	ВН	
	Plastic Dyes – Solid Color (Except Pink I &	MN	
	Pink II)		
	Anti-Reflective Coating D	QV	
	UV Protection - Backside	BV	
	240.00.00		
	Digital 1.67 High Index Plastic:		
	Digial Aspheric - Plastic	BA	
	High Index Plastic 1.66/1.67	BH	
	Anti-Reflective Coating D	QV	
	UV Protection - Backside	BV	
	Digital Polycarbonate:		
	Digial Aspheric - Polycarbonate	BD	
	Anti-Reflective Coating D	QV	
	UV Protection - Backside	BV	
	Digital Trivex:		
	Digial Aspheric - Plastic	BA	
	High Index Plastic 1.53-1.60/Trivex	BB	
	Anti-Reflective Coating D	QV	
	UV Protection - Backside	BV	
Maui Jim Ophthalmic	1.60 High Index Plastic:		
Progressive w/ Maui	Progressive N—Plastic	NA	
Jim AR (Maui Jim)	High Index Plastic 1.53-1.60/Trivex	NB	
Jan Ait (maai onii)		0)/	
	Anti-Reflective Coating D	QV	
		QV BV	
	Anti-Reflective Coating D UV Protection - Backside		
	Anti-Reflective Coating D UV Protection - Backside 1.67 High Index Plastic High Contrast:	BV	
	Anti-Reflective Coating D UV Protection - Backside 1.67 High Index Plastic High Contrast: Progressive N—Plastic		
	Anti-Reflective Coating D UV Protection - Backside 1.67 High Index Plastic High Contrast: Progressive N—Plastic High Index Plastic 1.66/1.67	BV NA	
	Anti-Reflective Coating D UV Protection - Backside 1.67 High Index Plastic High Contrast: Progressive N—Plastic High Index Plastic 1.66/1.67 Plastic Dyes – Solid Color (Except Pink I &	BV NA NH	
	Anti-Reflective Coating D UV Protection - Backside 1.67 High Index Plastic High Contrast: Progressive N—Plastic High Index Plastic 1.66/1.67 Plastic Dyes – Solid Color (Except Pink I & Pink II)	BV NA NH	
	Anti-Reflective Coating D UV Protection - Backside 1.67 High Index Plastic High Contrast: Progressive N—Plastic High Index Plastic 1.66/1.67 Plastic Dyes – Solid Color (Except Pink I &	NA NH MN	

1		
	1.67 High Index Plastic:	
	Progressive N—Plastic	NA
	High Index Plastic 1.66/1.67	NH
	Anti-Reflective Coating D	QV
	UV Protection - Backside	BV
	Polycarbonate:	
		NA
	Progressive N—Plastic	ND
	Polycarbonate	
	Anti-Reflective Coating D	QV
	UV Protection - Backside	BV
	Trivex:	
	Progressive N—Plastic	NA
	High Index Plastic 1.53-1.60/Trivex	NB
	Anti-Reflective Coating D	QV
	UV Protection - Backside	BV
<u> </u>		
Maui Jim Office w/ Maui	1.60 High Index Plastic:	
Jim AR	Near Variable Focus - Plastic	IA
(Maui Jim)	NVF - High Index Plastic 1.53-1.60/Trivex	IB
	Anti-Reflective Coating D	QV
	UV Protection - Backside	BV
	1.67 High Index Plastic:	10
	Near Variable Focus - Plastic	IA
	NVF - High Index Plastic 1.66/1.67	II and
	Anti-Reflective Coating D	QV
	UV Protection - Backside	BV
	Digital 1.67 High Index Plastic High	
	Contrast:	
		IA
	Near Variable Focus - Plastic	
	NVF - High Index Plastic 1.66/1.67	mN
	Plastic Dyes – Solid Color (Except Pink I &	IVIIN
	Pink II)	OV
	Anti-Reflective Coating D	QV
	UV Protection - Backside	BV
	<u></u>	
	Polycarbonate:	
	Near Variable Focus - Plastic	IA
	NVF - Polycarbonate	ID
	Anti-Reflective Coating D	QV
	UV Protection - Backside	BV
	Trivex:	
		IA
	Near Variable Focus - Plastic	IB
	NVF - High Index Plastic 1.53-1.60/Trivex	
	Anti-Reflective Coating D	QV
	UV Protection - Backside	BV
Maui Jim Passport	Digital 1.60 High Index Plastic Polarized	
Single Vision w/ Maui	with Ski Type Mirror:	
		BA
	I Digital Aspheric Lenses - Plastic	$\Box \land$
Jim AR (Maui Jim)	Digital Aspheric Lenses - Plastic	
	Polarized - Plastic A	DA
	Polarized - Plastic A High Index Plastic 1.53-1.60/Trivex	DA DB
	Polarized - Plastic A High Index Plastic 1.53-1.60/Trivex Anti-Reflective Coating D	DA DB QV
	Polarized - Plastic A High Index Plastic 1.53-1.60/Trivex	DA DB
	Polarized - Plastic A High Index Plastic 1.53-1.60/Trivex Anti-Reflective Coating D UV Protection – Backside	DA DB QV BV
	Polarized - Plastic A High Index Plastic 1.53-1.60/Trivex Anti-Reflective Coating D	DA DB QV

	Digital 1.60 High Index Plastic Polarized with Solid & Single Gradient Mirror: Digital Aspheric Lenses - Plastic Polarized - Plastic A High Index Plastic 1.53-1.60/Trivex Anti-Reflective Coating D UV Protection – Backside	BA DA DB QV BV
	Mirror – Solid & Single Gradient	QP
	Digital Polycarbonate Polarized with Ski Type Mirror: Digital Aspheric Lenses - Polycarbonate Polarized - Plastic A	BD DA
	Anti-Reflective Coating D UV Protection – Backside	QV BV
	Ski Type Mirror	QR
	Digital Trivex Polarized with Solid & Single Gradient Mirror:	
	Digital Aspheric Lenses - Plastic Polarized - Plastic A	BA DA DB
	High Index Plastic 1.53-1.60/Trivex Anti-Reflective Coating D UV Protection – Backside	QV BV
	Mirror – Solid & Single Gradient	QP
	Digital Trivex Polarized with Ski Type Mirror:	
	Digital Aspheric Lenses - Plastic Polarized - Plastic A High Index Plastic 1.53-1.60/Trivex Anti-Reflective Coating D UV Protection – Backside	BA DA DB QV BV
	Ski Type Mirror	QR
Maui Jim Passport 2.0 Progressive w/ Maui	1.60 High Index Plastic Polarized with Ski Type Mirror:	
Jim AR (Maui Jim)	Progressive N—Plastic High Index Plastic 1.53-1.60/Trivex Polarized Anti-Reflective Coating D UV Protection – Backside	NA NB NP QV BV
	Ski Type Mirror	QR

applicable.		
Anti-Reflective Coating A Note: Charge for High Luster Edge Polish, if	QM	LC
Polarized/Laminated Lenses—Glass Ski Type Coating	DE QR	LC
Unavailable*		
(SV, FT28, 7x28): Polarized - Plastic A High Index Plastic 1.53-1.60/Trivex	DA DB	
1.56 Mid Index Plastic Polarized		LC
1.50 Plastic Polarized (SV, FT28, FT35):	DA	LC
	QR	
Anti-Reflective Coating D UV Protection – Backside	QV BV	
Polarized	NP	
Progressive N—Plastic	NA NB	
Mirror – Solid & Single Gradient	QP	
UV Protection – Backside	BV	
	QV	
High Index Plastic 1.53-1.60/Trivex	NB	
Trivex Polarized with Solid & Single Gradient Mirror:	NΛ	
Ski Type Mirror	QR	
UV Protection – Backside	BV	
Polarized		
Mirror: Progressive N—Plastic Polycarbonate	NA ND	
Polycarbonate Polarized with Ski Type		
Anti-Reflective Coating D		
Polarized	NP	
Progressive N—Plastic	NA NB	
	High Index Plastic 1.53-1.60/Trivex Polarized Anti-Reflective Coating D UV Protection – Backside Mirror – Solid & Single Gradient Polycarbonate Polarized with Ski Type Mirror: Progressive N—Plastic Polycarbonate Polarized Anti-Reflective Coating D UV Protection – Backside Ski Type Mirror Trivex Polarized with Solid & Single Gradient Mirror: Progressive N—Plastic High Index Plastic 1.53-1.60/Trivex Polarized Anti-Reflective Coating D UV Protection – Backside Mirror – Solid & Single Gradient Trivex Polarized with Ski Type Mirror: Progressive N—Plastic High Index Plastic 1.53-1.60/Trivex Polarized Anti-Reflective Coating D UV Protection – Backside Ski Type Mirror 1.50 Plastic Polarized (SV, FT28, FT35): Polarized - Plastic A 1.56 Mid Index Plastic Polarized (SV, FT28, 7x28): Polarized - Plastic A High Index Plastic 1.53-1.60/Trivex Unavailable* Polarized/Laminated Lenses—Glass Ski Type Coating Anti-Reflective Coating A	Solid & Single Gradient Mirror: Progressive N—Plastic NB Polarized NP Anti-Reflective Coating D QV UV Protection – Backside BV Mirror – Solid & Single Gradient QP Polycarbonate Polarized with Ski Type Mirror: Progressive N—Plastic NP Polycarbonate Polarized With Ski Type Mirror: Progressive N—Plastic NP Anti-Reflective Coating D QV UV Protection – Backside BV Ski Type Mirror QR Trivex Polarized with Solid & Single Gradient Mirror: Progressive N—Plastic NA High Index Plastic 1.53-1.60/Trivex NB Polarized NP Anti-Reflective Coating D QV UV Protection – Backside BV Mirror – Solid & Single Gradient QP Trivex Polarized with Ski Type Mirror: Progressive N—Plastic NA High Index Plastic 1.53-1.60/Trivex NB Polarized NP Anti-Reflective Coating D QV UV Protection – Backside BV Mirror – Solid & Single Gradient QP Trivex Polarized with Ski Type Mirror: Progressive N—Plastic NA High Index Plastic 1.53-1.60/Trivex NB Polarized NP Anti-Reflective Coating D QV UV Protection – Backside BV 1.50 Plastic Polarized (SV, FT28, FT35): Polarized - Plastic A 1.56 Mid Index Plastic A 1.56 Mid Index Plastic Polarized (SV, FT28, 7x28): Polarized - Plastic A DA High Index Plastic 1.53-1.60/Trivex DB Unavailable* Polarized/Laminated Lenses—Glass Ski Type Coating QR Anti-Reflective Coating A QM

N			
Natural (Essilor)	1.50 Plastic:		
	Progressive K—Plastic	KA	
	1.50 Plastic Transitions Signature GEN 8:		
	Progressive K—Plastic	KA	
	Photochromic	PP	
	1.60 High Index Plastic:		
	Progressive K—Plastic	KA	
	High Index Plastic 1.53-1.60/Trivex	KB	
	Polycarbonate:		
	Progressive K—Plastic	KA	
	Polycarbonate	KD	
	Polycarbonate Transitions Signature GEN 8:		
	Progressive K—Plastic	KA	
	Polycarbonate	KD	
	Photochromic	PP	
	Glass Photochromic:		
	Progressive K—Glass/High Index Glass	KE	
	Photochromic—Glass	PM	
Natural AR (Quantum	Anti-Reflective Coating D	QV	LC
Innovations)	That Reneouve Godding B	QV	LO
<u> </u>	1.50 Plastic:		
Natural Digital (Essilor)	Progressive K—Plastic	KA	
		101	
	1.50 Plastic Polarized:	KA	
	Progressive K—Plastic Polarized	KP	
		IXI	
	1.50 Plastic Transitions Signature GEN 8 /		
	XTRActive:	KA	
	Progressive K—Plastic Photochromic	PP	
	1.60 High Index Plastic:	KA	
	Progressive K—Plastic High Index Plastic 1.53-1.60/Trivex	KB	
		110	
	1.60 High Index Plastic Transitions		
	Signature GEN 8:	KA	
	Progressive K—Plastic High Index Plastic 1.53-1.60/Trivex	KB	
	Photochromic	PP	
	1.67 High Index Plastic:	KA	
	Progressive K—Plastic High Index Plastic 1.67	KH	
	1.67 High Index Plastic Polarized:	KA	
	Progressive K—Plastic High Index Plastic 1.67	KH	
	Polarized	KP	
	1.67 High Index Plastic Transitions		
	Signature GEN 8 / XTRActive:	KA	
	Progressive K—Plastic		
	High Index Plastic 1.67	KH	

	Polycarbonate: Progressive K—Plastic Polycarbonate	KA KD	
	Polycarbonate Polarized: Progressive K—Plastic Polycarbonate	KA KD	
	Polarized	KP	
	Polycarbonate Transitions Signature 8 / XTRActive:	GEN	
	Progressive K—Plastic	KA KD	
	Polycarbonate Photochromic	PP	
	Trivex: Progressive K—Plastic	KA	
	High Index Plastic 1.53-1.60/Trivex	KB	
	Trivex Transitions Signature GEN 8 / XTRActive:		
	Progressive K—Plastic High Index Plastic 1.53-1.60/Trivex	KA KB	
	Photochromic	PP	
Navigator (Signet Armorlite)	1.50 Plastic: Progressive K—Plastic	KA	
	1.50 Plastic PhotoView: Progressive K—Plastic Photochromic	KA PP	
	1.56 Mid Index Plastic:	IZ A	
	Progressive K – Plastic High Index Plastic 1.53-1.60/Trivex	KA KB	
	Plastic Polarized: Progressive K—Plastic Polarized	KA KP	
	Polycarbonate: Progressive K—Plastic Polycarbonate	KA KD	
Navigator Short Corridor (Signet	1.50 Plastic: Progressive K—Plastic	KA	
Armorlite)	1.50 Plastic PhotoView: Progressive K—Plastic Photochromic	KA PP	
	1.56 Mid Index Plastic: Progressive K—Plastic	KA KB	
	High Index Plastic 1.53-1.60/Trivex Polycarbonate: Progressive K—Plastic Polycarbonate	KA KD	
Nikon ECC (Nikon)	Anti-Reflective Coating C	QT	LC
Nikon HCC (Nikon)	Anti-Reflective Coating B	QN	LC
Nikon Performance (Nikon)	Genuine Nikon Performance brand: Propriet Mounting. Refer to the Billing Procedures for Proprietar Orders.		e

Nikon Presio i Digital	1.50 Plastic:	
13 (Nikon)	Progressive F—Plastic	FA
, ,	1.50 Plastic Transitions Signature: Progressive F—Plastic Photochromic	FA PP
	1.60 High Index Plastic: Progressive F—Plastic High Index Plastic 1.53-1.60/Trivex	FA FB
	1.60 High Index Plastic Transitions Signature: Progressive F—Plastic High Index Plastic 1.53-1.60/Trivex Photochromic	FA FB PP
	1.67 High Index Plastic: Progressive F—Plastic High Index Plastic 1.66/1.67	FA FH
	1.67 High Index Plastic Transitions Signature: Progressive F—Plastic High Index Plastic 1.66/1.67 Photochromic	FA FH PP
Nikon Presio i Digital	1.50 Plastic:	
15 (Nikon)	Progressive F—Plastic	FA
	1.60 High Index Plastic: Progressive F—Plastic High Index Plastic 1.53-1.60/Trivex	FA FB
	1.67 High Index Plastic: Progressive F—Plastic High Index Plastic 1.66/1.67	FA FH
	Polycarbonate: Progressive F—Plastic Polycarbonate	FA FD
Nikon Presio i Digital 10/12/14 (Nikon)	1.50 Plastic: Progressive F—Plastic	FA
	1.50 Plastic Transitions Signature: Progressive F—Plastic Photochromic	FA PP
	1.50 Plastic Transitions Vantage: Progressive F—Plastic Polarized Photochromic	FA FP PP
	1.60 High Index Plastic: Progressive F—Plastic High Index Plastic 1.53-1.60/Trivex	FA FB
	1.60 High Index Plastic Polarized: Progressive F—Plastic High Index Plastic 1.53-1.60/Trivex Polarized	FA FB FP

1.60 High Index Plastic Transitions Signature: Progressive F—Plastic FA High Index Plastic 1.53-1.60/Trivex Photochromic PP 1.67 High Index Plastic: Progressive F—Plastic FA High Index Plastic 1.66/1.67 FH
Progressive F—Plastic FA High Index Plastic 1.53-1.60/Trivex Photochromic PP 1.67 High Index Plastic: Progressive F—Plastic FA
High Index Plastic 1.53-1.60/Trivex Photochromic PP 1.67 High Index Plastic: Progressive F—Plastic FA
Photochromic PP 1.67 High Index Plastic: Progressive F—Plastic FA
1.67 High Index Plastic: Progressive F—Plastic FA
Progressive F—Plastic FA
High Index Plastic 1.66/1.67 FH
1.67 High Index Plastic Transitions
Signature:
Progressive F—Plastic FA
High Index Plastic 1.66/1.67
Photochromic PP
1 Hotelshire
Polycarbonate:
Progressive F—Plastic FA
Polycarbonate FD
Polycarbonate Transitions Signature:
Progressive F—Plastic FA
Polycarbonate FD
Photochromic
Polycarbonate Transitions Vantage:
Progressive F—Plastic FA
Polycarbonate FD
Polarized FP
Photochromic PP
likon Presio Power 1.50 Plastic: CM
0/12/14 (Nikon) Progressive O—Plastic OA
1.50 Plastic Polarized: CM
Progressive O—Plastic OA
Polarized OP
1.50 Plastic Transitions Signature: CM
Progressive O—Plastic OA
Photochromic
1.17.7.3.11.11.11.11.11.11.11.11.11.11.11.11.1
Progressive O—Plastic OA
High Index Plastic 1.53-1.60/Trivex OB
1.60 High Index Plastic Polarized: CM
Progressive O—Plastic OA
High Index Plastic 1.53-1.60/Trivex OB
Polarized OP
1.60 High Index Plastic Transitions CM
Signature: OA
Progressive O—Plastic OB
High Index Plastic 1.53-1.60/Trivex
Photochromic
1.67 High Index Plastic: CM Progressive O—Plastic OA
Progressive O—Plastic OA High Index Plastic 1.66/1.67 OH

	1.67 High Index Plastic Transitions		СМ
	Signature:		
	Progressive O—Plastic	OA	
	High Index Plastic 1.66/1.67	OH	
	Photochromic	PP	
	1.74 High Index Plastic:		CM
	Progressive O—Plastic	OA	
	High Index Plastic 1.70 & Above	OJ	
	1.74 High Index Plastic Transitions		CM
	Signature:	OA	• • • • • • • • • • • • • • • • • • • •
	Progressive O—Plastic	OJ	
	High Index Plastic 1.70 & Above	PP	
	Photochromic		
	Polycarbonate:		СМ
	Progressive O—Plastic	OA	0
	Polycarbonate	OD	
	Polycarbonate Polarized:		CM
		OA	CIVI
	Progressive O—Plastic Polycarbonate	OD	
	Polycarbonate Polarized	OP	
		<u> </u>	CM
	Polycarbonate Transitions Signature:	OA	CIVI
	Progressive O—Plastic	OD	
	Polycarbonate Photochromic	OP	
		<u> </u>	CN4
	Trivex:	0.4	СМ
	Progressive O—Plastic	OA OB	
	High Index Plastic 1.53-1.60/Trivex	UB	
	Trivex Transitions Signature:	0.4	CM
	Progressive O—Plastic	OA	
	High Index Plastic 1.53-1.60/Trivex	OB	
	Photochromic	PP	
Nikon SeeCoat Blue (Nikon)	Anti-Reflective Coating D	QV	LC
Nikon SeeCoat Plus (Nikon)	Anti-Reflective Coating D	QV	LC
	Heavellable*		
Nikon SeeMax Power Progressive (Nikon)	Unavailable*		
Nikon SeeMax Power	Unavailable*		
AP Progressive			
(Nikon)			
Nupolar Lenses	SV Polycarbonate		LC
(Younger)	Polycarbonate	AD	
(. 5		PP	
	Photochromic		
Nuncior I cases	Photochromic		1.0
Nupolar Lenses	SV, FT28, FT35, 7x28 Polarized Plastic:		LC
Nupolar Lenses (Younger)	SV, FT28, FT35, 7x28 Polarized Plastic: Polarized - Plastic A	DA	
_	SV, FT28, FT35, 7x28 Polarized Plastic: Polarized - Plastic A Polarized Polycarbonate:	DA	LC LC
_	SV, FT28, FT35, 7x28 Polarized Plastic: Polarized - Plastic A		

0			
Oakley Lenses (Oakley)	Genuine Oakley Lenses brand: Proprietary Gen Lens & Frame. Refer to the Billing Procedures for Proprietary Le Orders.		e
OC2 (Central Optical)	Anti-Reflective Coating C	QT	LC
OC2+ (Central Optical)	Anti-Reflective Coating D	QV	LC
Opticlear Coating (North American Coating Co.)	Anti-Reflective Coating A	QM	LC
Optima Products (Optima, Inc.)	Unavailable*		
Opti-Fog (Essilor)	Unavailable*		
Ovation (Essilor)	1.50 Plastic: Progressive K—Plastic	KA	
	1.50 Plastic Transitions Signature GEN 8: Progressive K—Plastic Photochromic	KA PP	
	1.67 Plastic Transitions Signature GEN 8: Progressive K—Plastic High Index Plastic 1.66/1.67 Photochromic	KA KH PP	
	Polycarbonate: Progressive K—Plastic Polycarbonate	KA KD	
	Polycarbonate Transitions Signature GEN 8: Progressive K—Plastic Polycarbonate Photochromic	KA KD PP	
	Polycarbonate Polarized:		
	Progressive K—Plastic	KA	
	Polycarbonate Polarized	KD KP	
	Thin-N-Lite: Progressive K—Plastic High Index Plastic 1.66/1.67	KA KH	
	Thin-N-Lite Transitions Signature:	KA	
	Progressive K—Plastic High Index Plastic 1.66/1.67 Photochromic	KH PP	
Overtion Digital			
Ovation Digital (Essilor)	1.50 Plastic: Progressive K—Plastic	KA	
	1.50 Plastic Polarized: Progressive K—Plastic Polarized	KA KP	
	1.50 Plastic Transitions Signature GEN 8 XTRActive:	/	
	Progressive K—Plastic Photochromic	KA PP	

	1.00 51 41	
	1.60 Plastic:	KA
	Progressive K—Plastic	KA KB
	High Index Plastic 1.53-1.60/Trivex	
	1.60 Plastic Transitions Signature G	
	Progressive K—Plastic	KA
	High Index Plastic 1.53-1.60/Trivex	KB
	Photochromic	PP
	1.67 Plastic:	
	Progressive K—Plastic	KA
	High Index Plastic 1.66/1.67	KH
	1.67 Plastic Polarized:	
	Progressive K—Plastic	KA
	High Index Plastic 1.66/1.67	KH
	Polarized	KP
	1.67 Plastic Transitions Signature G	EN 8/
	XTRActive:	
	Progressive K—Plastic	KA
	High Index Plastic 1.66/1.67	KH
	Photochromic	PP
	Polycarbonate:	
	Progressive K—Plastic	KA
	Polycarbonate	KD
	Polycarbonate Polarized:	
	Progressive K—Plastic	KA
	Polycarbonate	KD
	Polarized	KP
	Polycarbonate Transitions Signature 8 / XTRActive:	e GEN
	Progressive K—Plastic	KA
	Polycarbonate	KD
	Photochromic	PP
	Trivex:	
	Progressive K—Plastic	KA
	High Index Plastic 1.53-1.60/Trivex	KB
	Trivex Transitions Signature GEN 8	1
	XTRActive:	KA
	Progressive K—Plastic	KB
	High Index Plastic 1.53-1.60/Trivex	PP
	Photochromic	
P	1	
Panoptx (Panoptx)	Genuine Panoptx brand: Proprietary Genu	iine Brand Lens &
i anopix (Fanopix)	Frame.	anio Diana Long a
	Refer to the Billing Procedures for Propriets	ary Lens and Frame
	Orders.	,
Pentax AF (Pentax)	1.50 Plastic:	
i villax Ai (i Gillax)	Progressive J—Plastic	JA
	1.66 High Index Plastic:	
	Progressive J—Plastic	JA
	High Index Plastic 1.66/1.67	JH
	1 11g11 11100X 1 103110 1.00/1.01	U/ 1
Donton AF M: 1	4 FO Disetis.	
Pentax AF Mini (Pentax)	1.50 Plastic: Progressive F—Plastic	FA

	1 60 High Index Plactice		
	1.60 High Index Plastic:	FA	
	Progressive F—Plastic	FB	
	High Index Plastic 1.60	טי	
	1.66 High Index Plastic:	E 4	
	Progressive F—Plastic	FA	
	High Index Plastic 1.66/1.67	FH	
Pentax Surpass ECP Coating (Seiko)	Anti-Reflective Coating B	QN	LC
Perfas (Seiko)	Unavailable*		
Perfastar (Rodenstock)	Choose Lenticular BF under Vision Type in eClaimto patient.	–no charge	
Perfection Blue/Green AR Coating (Perfect Optics)	Anti-Reflective Coating C	QT	LC
PFO Product (PFO Global)	Unavailable*		
Phoenix SV and	Trivex SV/ST28 Non-Aspheric or		LC
Phoenix ST28 (Hoya)	Aspheric:	AB	
	High Index Plastic 1.53-1.60/Trivex	, (5	
	1.67 Plastic Hi Index Single Vision		LC
	Aspheric:	A.I.I.	
	High-Index Plastic 1.66/1.67	AH	
	1.67 Plastic Hi Index Single Vision		LC
	Aspheric Transitions:		
	High-Index Plastic 1.66/1.67	AH	
	Photochromic	PP	
	Nulux ep - Unavailable*		
	1.70 Nulux LX, SV Aspheric with HiVision:		LC
	High Index Plastic 1.70 & Above	AJ	
	Anti-Reflective Coating B	QN	
	1.70 Nulux LX, SV Aspheric with Super	-	LC
	HiVision:		LO
		AJ	
	High Index Plastic 1.70 & Above Anti-Reflective Coating C	QT	
	1.70 Nulux LX, SV Aspheric w/ Super		LC
	HiVision EX3:	Λ.Ι.	
	High Index Plastic 1.70 & Above	AJ OV	
	Anti-Reflective Coating D	QV	
Photopolar (Aura Lens Products)	Unavailable*		
Polarized Neutral	Unavailable*		
Gray/Brown (K.B. Co.)			
Polarized Sky Blue (K.B. Co.)	Unavailable*		
Polarized SV 1.67	Unavailable*		
Aspheric (Optima)			
Polycoat (VM Coating Laboratory)	Color Coating—Solid	MS	LC

Polylite (Columbian Bifocal)	Polycarbonate High Luster Edge Polish	AD SP	LC
Prestige II (Seiko)	Unavailable*		
Private Label Lenses (Various Manufacturers)	Unavailable*		
ProFit Products (ProFit Optix)	Unavailable*		
PRIO (PRIO)	UV Protection Scratch Resistant Coating Plastic Dyes Solid (Pink I & II) Plastic Dyes - Solid Color (Except Pink I & II)	SV QQ MM or MN	LC
	Charges for PRIO engraving and PRIO cases are a transaction between the patient, doctor, and contra		
ProView with UTC (In Focus)	Anti-Reflective Coating D	QV	LC
PureCoat (Carl Zeiss Vision)	Anti-Reflective Coating D	QV	
PureCoat Plus w/BlueProtect UV (Carl Zeiss Vision)	Anti-Reflective Coating D	QV	
PureSite Preference (Diversified Ophthalmics, Inc.)	Anti-Reflective Coating C	QT	LC
PureSite Preference Plus (Diversified Ophthalmics, Inc.)	Anti-Reflective Coating C	QT	LC
PureSite Preference Platinum (Diversified Ophthalmics, Inc.)	Anti-Reflective Coating D	QV	LC
R			
Ray Bans (Luxottica)	Genuine Ray Bans brand: Proprietary Genuine B Refer to the Billing Procedures for Proprietary Lens		
Razar (Central Optical Lab, Inc.)	Anti-Reflective Coating B	QN	LC
Razar XT (Central Optical Lab, Inc.)	Anti-Reflective Coating C	QT	LC
Real Eyes Coating (Great Lakes Coating Laboratory)	Anti-Reflective Coating A	QM	LC
Real Eyes SS Coating (Great Lakes Coating Laboratory)	Anti-Reflective Coating B	QN	LC
Recharge EX3 AR (Hoya)	Anti-Reflective Coating D	QV	
Reflection Free NP (Essilor)	Anti-Reflective Coating A	QM	LC
Repel (Peninsula Optical Lab, Inc.)	Anti-Reflective Coating B	QN	LC

Repel Plus (Peninsula Optical Lab, Inc.)	Anti-Reflective Coating C	QT	LC
Resolution (Optima)	Unavailable*		
Resolution Response (Optima)	Unavailable*		
Retinal Bliss DES (Quantum Innovations)	Anti-Reflective Coating D	QV	LC
Retinal Bliss UV (Quantum Innovations)	Anti-Reflective Coating D UV Protection - Backside	QV BV	
RF Endura (Essilor)	Anti-Reflective Coating B	QN	
RF Endura EZ (Essilor)	Anti-Reflective Coating C	QT	
RLX Lite (Signet Armorlite)	1.56 Mid Index Plastic: High Index Plastic 1.53-1.60/Trivex	AB	LC
	1.56 Mid Index Plastic Aspheric: High Index Plastic 1.53-1.60/Trivex	AB	LC
	1.60 High Index Plastic: High Index Plastic 1.53-1.60/Trivex	AB	LC
Round Seg 22 (Vision	Glass	AE	
Ease)	PGX Glass: Glass Photochromic – Glass	AE PM	
Round Seg 22 (X-Cel)	Glass	AE	
	PGX Glass: Glass Photochromic – Glass	AE PM	
Round Seg 25 (Vision Ease)	Glass	AE	
Round Seg 25 (X-Cel)	Glass	AE	
Rudy Project	Genuine Rudy Project Lenses brand: Propr Brand Lens & Frame. Refer to the Billing Procedures for Proprieta Orders.	-	9
Semplice (GK Optical)	Anti-Reflective Coating C	QT	LC
Sensity Photochromic (Hoya)	Sensity Photochromic Photochromic	PP	
	Sensity Photochromic w/ Mirror* Photochromic Ski Type Coating Or Mirror Coating *Mirrors are not branded for VSP orders and	PP QR QP	
	an unbranded or lab choice selection. The description request a specific brand or product for these	octor should not	

]	
Sentinel AR (Quantum Innovations)	Anti-Reflective Coating C	QT
Sentinel Plus AR (Quantum Innovations)	Anti-Reflective Coating D	QV
Sentinel Plus UV AR (Quantum Innovations)	Anti-Reflective Coating D UV Protection - Backside	QV BV
Serengeti Lenses (Serengeti)	Genuine Serengeti Lenses: Proprietary Genuine & Frame. Refer to the Billing Procedures for Proprietary Le Orders.	
Serengeti-like Coating	Lab-duplicated Serengeti: Ski Type Coating	LC QR
Shamir Computer / Workspace	1.50 Plastic: Near Variable Focus - Plastic	IA
(Shamir)	1.50 Plastic Polarized: Near Variable Focus - Plastic Polarized - Plastic A	IA DA
	1.50 Plastic Transitions Signature GEN 8 XTRActive: Near Variable Focus - Plastic Photochromic	IA PP
	1.50 Plastic sunsync / sunsync Drive XT / sunsync Elite: Near Variable Focus - Plastic	IA PP
	Photochromic 1.56 BluTech Indoor: Near Variable Focus - Plastic NVF-High Index Plastic 1.53-1.60/Trivex Plastic Dyes - Solid Color (Except Pink I & II)	IA IB MN
	1.56 BluTech Outdoor: Near Variable Focus - Plastic High Index Plastic 1.53-1.60/Trivex Polarized - Plastic A Plastic Dyes - Solid Color (Except Pink I & II)	IA DB DA MN
	1.60 High Index Plastic: Near Variable Focus - Plastic NVF - High Index Plastic 1.53-1.60/Trivex	IA IB
	1.60 High Index Plastic Transitions Signature GEN 8/ XTRActive: Near Variable Focus - Plastic NVF - High Index Plastic 1.53-1.60/Trivex Photochromic	IA IB PP
	1.67 High Index Plastic: Near Variable Focus - Plastic NVF - High Index Plastic 1.66.167	IA II
	1.67 High Index Plastic Transitions Signature GEN 8: Near Variable Focus - Plastic NVF - High Index Plastic 1.66/1.67 Photochromic	IA II PP

	1.67 High Index Plastic sunsync Elite:	
	Near Variable Focus - Plastic	IA
	NVF - High Index Plastic 1.66.167	II
	Photochromic	PP
	Polycarbonate:	
	Near Variable Focus - Plastic	IA
	NVF - Polycarbonate	ID
	Polycarbonate BluTech Indoor w/Lab	
	Choice AR Category D:	
	Near Variable Focus - Plastic	IA
	NVF - Polycarbonate	ID
	Plastic Dyes - Solid Color (Except Pink I & II)	MN
	Anti-Reflective Coating D	QV
	Anti-Nellective Coating D	
	Polycarbonate BluTech Outdoor w/Lab	
	Choice AR Category D:	
	Near Variable Focus - Plastic	IA
	Polarized Polycarbonate	DD
		DA
	Polarized - Plastic A	MN
	Plastic Dyes - Solid Color (Except Pink I & II)	
	Anti-Reflective Coating D	QV
	Polycarbonate Transitions Signature GEN 8	
	/XTRActive:	
	Near Variable Focus - Plastic	IA
	NVF - Polycarbonate	ID
	Photochromic	PP
		• •
	Polycarbonate sunsync / sunsync Drive XT /	
	sunsync Elite:	
	Near Variable Focus - Plastic	IA
	NVF - Polycarbonate	ID
	Photochromic	PP
	Trivex:	
	Near Variable Focus - Plastic	IA
	NVF - High Index Plastic 1.53-1.60/Trivex	IB
	Trivex Transitions Signature GEN 8/	
	XTRActive:	
	Near Variable Focus - Plastic	1.0
		IA
	NVF - High Index Plastic 1.53-1.60/Trivex	IB
	Photochromic	PP
	Trivex sunsync / sunsync Drive XT:	
	Near Variable Focus - Plastic	IA
		IB
	NVF - High Index Plastic 1.53-1.60/Trivex	
	Photochromic	PP
Shamir FirstPAL	1.50 Plastic:	
(Shamir)	Progressive F—Plastic	FA
	1.50 Plastic Polarized:	
	Progressive F—Plastic	FA
		FP
	Polarized	1.1
	1.50 Plastic Transitions Signature GEN 8 /	
	XTRActive:	
	Progressive F—Plastic	FA
	Photochromic	PP
İ		

1.50 Plastic sunsync / sunsync Drive XT /	
sunsync Elite:	
Progressive F—Plastic	FA
Photochromic	PP
1.50 Plastic Transitions DriveWear /	
Vantage:	Ε.Δ
Progressive F—Plastic	FA
Polarized	FP
Photochromic	PP
1.60 High Index Plastic:	
Progressive F—Plastic	FA
High Index Plastic 1.60	FB
	1.5
1.60 High Index Plastic Polarized:	
Progressive F—Plastic	FA
High Index Plastic 1.60	FB
Polarized	FP
1.60 High Index Plastic Transitions	
Signature GEN 8:	
	FA
Progressive F—Plastic	FB
High Index Plastic 1.60	PP
Photochromic	PP
1.67 High Index Plastic sunsync Elite:	
Progressive FPlastic	FA
High Index Plastic 1.66.167	FH
Photochromic	PP
Polycarbonate:	
Progressive F—Plastic	FA
Progressive F—Plastic Polycarbonate	FA FD
Polycarbonate	
Polycarbonate Polycarbonate BluTech Indoor w/Lab	
Polycarbonate Polycarbonate BluTech Indoor w/Lab Choice AR Category D:	
Polycarbonate Polycarbonate BluTech Indoor w/Lab Choice AR Category D: Progressive F—Plastic	FD
Polycarbonate Polycarbonate BluTech Indoor w/Lab Choice AR Category D: Progressive F—Plastic Polycarbonate	FA FD
Polycarbonate Polycarbonate BluTech Indoor w/Lab Choice AR Category D: Progressive F—Plastic Polycarbonate Plastic Dyes - Solid Color (Except Pink I & II)	FA FD MN
Polycarbonate Polycarbonate BluTech Indoor w/Lab Choice AR Category D: Progressive F—Plastic Polycarbonate Plastic Dyes - Solid Color (Except Pink I & II) Anti-Reflective Coating D	FA FD
Polycarbonate Polycarbonate BluTech Indoor w/Lab Choice AR Category D: Progressive F—Plastic Polycarbonate Plastic Dyes - Solid Color (Except Pink I & II) Anti-Reflective Coating D Polycarbonate BluTech Outdoor w/Lab	FA FD MN
Polycarbonate Polycarbonate BluTech Indoor w/Lab Choice AR Category D: Progressive F—Plastic Polycarbonate Plastic Dyes - Solid Color (Except Pink I & II) Anti-Reflective Coating D Polycarbonate BluTech Outdoor w/Lab Choice AR Category D:	FA FD MN QV
Polycarbonate Polycarbonate BluTech Indoor w/Lab Choice AR Category D: Progressive F—Plastic Polycarbonate Plastic Dyes - Solid Color (Except Pink I & II) Anti-Reflective Coating D Polycarbonate BluTech Outdoor w/Lab	FA FD MN QV
Polycarbonate Polycarbonate BluTech Indoor w/Lab Choice AR Category D: Progressive F—Plastic Polycarbonate Plastic Dyes - Solid Color (Except Pink I & II) Anti-Reflective Coating D Polycarbonate BluTech Outdoor w/Lab Choice AR Category D:	FA FD MN QV FA FD
Polycarbonate Polycarbonate BluTech Indoor w/Lab Choice AR Category D: Progressive F—Plastic Polycarbonate Plastic Dyes - Solid Color (Except Pink I & II) Anti-Reflective Coating D Polycarbonate BluTech Outdoor w/Lab Choice AR Category D: Progressive F—Plastic	FA FD MN QV
Polycarbonate Polycarbonate BluTech Indoor w/Lab Choice AR Category D: Progressive F—Plastic Polycarbonate Plastic Dyes - Solid Color (Except Pink I & II) Anti-Reflective Coating D Polycarbonate BluTech Outdoor w/Lab Choice AR Category D: Progressive F—Plastic Polycarbonate Polarized	FA FD MN QV FA FD FP MN
Polycarbonate Polycarbonate BluTech Indoor w/Lab Choice AR Category D: Progressive F—Plastic Polycarbonate Plastic Dyes - Solid Color (Except Pink I & II) Anti-Reflective Coating D Polycarbonate BluTech Outdoor w/Lab Choice AR Category D: Progressive F—Plastic Polycarbonate Polarized Plastic Dyes - Solid Color (Except Pink I & II)	FA FD MN QV FA FD FP
Polycarbonate BluTech Indoor w/Lab Choice AR Category D: Progressive F—Plastic Polycarbonate Plastic Dyes - Solid Color (Except Pink I & II) Anti-Reflective Coating D Polycarbonate BluTech Outdoor w/Lab Choice AR Category D: Progressive F—Plastic Polycarbonate Polarized Plastic Dyes - Solid Color (Except Pink I & II) Anti-Reflective Coating D	FA FD MN QV FA FD FP MN
Polycarbonate BluTech Indoor w/Lab Choice AR Category D: Progressive F—Plastic Polycarbonate Plastic Dyes - Solid Color (Except Pink I & II) Anti-Reflective Coating D Polycarbonate BluTech Outdoor w/Lab Choice AR Category D: Progressive F—Plastic Polycarbonate Polarized Plastic Dyes - Solid Color (Except Pink I & II) Anti-Reflective Coating D Polycarbonate Polarized:	FA FD MN QV FA FD FP MN QV
Polycarbonate BluTech Indoor w/Lab Choice AR Category D: Progressive F—Plastic Polycarbonate Plastic Dyes - Solid Color (Except Pink I & II) Anti-Reflective Coating D Polycarbonate BluTech Outdoor w/Lab Choice AR Category D: Progressive F—Plastic Polycarbonate Polarized Plastic Dyes - Solid Color (Except Pink I & II) Anti-Reflective Coating D Polycarbonate Polarized: Progressive F—Plastic	FA FD MN QV FA FD FP MN QV FA
Polycarbonate BluTech Indoor w/Lab Choice AR Category D: Progressive F—Plastic Polycarbonate Plastic Dyes - Solid Color (Except Pink I & II) Anti-Reflective Coating D Polycarbonate BluTech Outdoor w/Lab Choice AR Category D: Progressive F—Plastic Polycarbonate Polarized Plastic Dyes - Solid Color (Except Pink I & II) Anti-Reflective Coating D Polycarbonate Polarized: Progressive F—Plastic Polycarbonate	FA FD MN QV FA FD FP MN QV FA FD
Polycarbonate BluTech Indoor w/Lab Choice AR Category D: Progressive F—Plastic Polycarbonate Plastic Dyes - Solid Color (Except Pink I & II) Anti-Reflective Coating D Polycarbonate BluTech Outdoor w/Lab Choice AR Category D: Progressive F—Plastic Polycarbonate Polarized Plastic Dyes - Solid Color (Except Pink I & II) Anti-Reflective Coating D Polycarbonate Polarized: Progressive F—Plastic	FA FD MN QV FA FD FP MN QV FA
Polycarbonate BluTech Indoor w/Lab Choice AR Category D: Progressive F—Plastic Polycarbonate Plastic Dyes - Solid Color (Except Pink I & II) Anti-Reflective Coating D Polycarbonate BluTech Outdoor w/Lab Choice AR Category D: Progressive F—Plastic Polycarbonate Polarized Plastic Dyes - Solid Color (Except Pink I & II) Anti-Reflective Coating D Polycarbonate Polarized: Progressive F—Plastic Polycarbonate Polarized: Progressive F—Plastic Polycarbonate Polarized	FA FD MN QV FA FD FP MN QV FA FD
Polycarbonate BluTech Indoor w/Lab Choice AR Category D: Progressive F—Plastic Polycarbonate Plastic Dyes - Solid Color (Except Pink I & II) Anti-Reflective Coating D Polycarbonate BluTech Outdoor w/Lab Choice AR Category D: Progressive F—Plastic Polycarbonate Polarized Plastic Dyes - Solid Color (Except Pink I & II) Anti-Reflective Coating D Polycarbonate Polarized: Progressive F—Plastic Polycarbonate Polarized: Progressive F—Plastic Polycarbonate Polarized Polycarbonate Transitions Signature GEN	FA FD MN QV FA FD FP MN QV FA FD
Polycarbonate BluTech Indoor w/Lab Choice AR Category D: Progressive F—Plastic Polycarbonate Plastic Dyes - Solid Color (Except Pink I & II) Anti-Reflective Coating D Polycarbonate BluTech Outdoor w/Lab Choice AR Category D: Progressive F—Plastic Polycarbonate Polarized Plastic Dyes - Solid Color (Except Pink I & II) Anti-Reflective Coating D Polycarbonate Polarized: Progressive F—Plastic Polycarbonate Polarized: Progressive F—Plastic Polycarbonate Polarized Polycarbonate Transitions Signature GEN 8 / XTRActive:	FA FD MN QV FA FD FP MN QV FA FD
Polycarbonate BluTech Indoor w/Lab Choice AR Category D: Progressive F—Plastic Polycarbonate Plastic Dyes - Solid Color (Except Pink I & II) Anti-Reflective Coating D Polycarbonate BluTech Outdoor w/Lab Choice AR Category D: Progressive F—Plastic Polycarbonate Polarized Plastic Dyes - Solid Color (Except Pink I & II) Anti-Reflective Coating D Polycarbonate Polarized: Progressive F—Plastic Polycarbonate Polarized: Progressive F—Plastic Polycarbonate Polarized Polycarbonate Transitions Signature GEN 8 / XTR Active: Progressive F—Plastic	FA FD MN QV FA FD FP MN QV FA FD FP
Polycarbonate BluTech Indoor w/Lab Choice AR Category D: Progressive F—Plastic Polycarbonate Plastic Dyes - Solid Color (Except Pink I & II) Anti-Reflective Coating D Polycarbonate BluTech Outdoor w/Lab Choice AR Category D: Progressive F—Plastic Polycarbonate Polarized Plastic Dyes - Solid Color (Except Pink I & II) Anti-Reflective Coating D Polycarbonate Polarized: Progressive F—Plastic Polycarbonate Polarized: Progressive F—Plastic Polycarbonate Polarized Polycarbonate Transitions Signature GEN 8 / XTRActive:	FA FD MN QV FA FD FP MN QV FA FD FP

	- · · · · · · · · · · · · · · · · · · ·	1
	Polycarbonate sunsync / sunsync Drive	
	XT / sunsync Elite:	
	Progressive F—Plastic	FA
	Polycarbonate	FD
	Photochromic	PP
	Polycarbonate Transitions DriveWear /	
	Vantage:	
		FA
	Progressive F—Plastic	FD
	Polycarbonate	FP
	Polarized	
	Photochromic	PP
	Trivex sunsync / sunsync Drive XT:	
	Progressive F—Plastic	FA
	High Index Plastic 1.53-1.60/Trivex	FB
	Photochromic	PP
01 0 .1(0)/		
Shamir Golf SV	Unavailable*	
(Shamir)		
Shamir InTouch	1.50 Plastic:	
15mm, 18mm (Shamir)	Progressive O—Plastic	OA
Tomm, Tomm (Chamin)		_
	1.50 Plastic Polarized:	0.4
	Progressive O—Plastic	OA
	Polarized	OP
	1.50 Plastic Transitions Signature GEN 8 /	
	XTRActive:	
	Progressive O—Plastic	OA
	Photochromic	PP
	1.50 Plastic sunsync / sunsync Drive XT /	
	sunsync Elite:	
	Progressive O—Plastic	OA
	Photochromic	PP
	1.50 Plastic Transitions Vantage:	
	Progressive O—Plastic	OA
	Polarized	OP
		PP
	Photochromic	1 1
	1.56 Mid Index Plastic:	
	Progressive O—Plastic	OA
	High Index Plastic 1.53-1.60/Trivex	ОВ
	1.56 BluTech Indoor:	
	Progressive O—Plastic	OA
	High Index Plastic 1.53-1.60/Trivex	OB
		MN
	Plastic Dyes - Solid Color (Except Pink I & II)	
	1.56 BluTech Outoor:	
	Progressive O—Plastic	OA
	High Index Plastic 1.53-1.60/Trivex	ОВ
	Polarized	OP
	Plastic Dyes - Solid Color (Except Pink I & II)	MN
	1.60 High Index Plastic:	OA
	Progressive O—Plastic	
i	High Index Plastic 1.53-1.60/Trivex	ОВ

	_	
	1.60 High Index Plastic Polarized:	
	Progressive O—Plastic	OA
	High Index Plastic 1.53-1.60/Trivex	OB
	Polarized	OP
	1.60 High Index Plastic Transitions	
	Signature GEN 8/ XTRActive:	
	Progressive O—Plastic	OA
	High Index Plastic 1.53-1.60/Trivex	ОВ
	Photochromic	PP
	1.67 High Index Plastic:	
	Progressive O—Plastic	OA
	High Index Plastic 1.66/1.67	OH
	1.67 High Index Plastic Polarized:	04
	Progressive O—Plastic	OA
	High Index Plastic 1.66/1.67	OH
	Polarized	OP
	1.67 High Index Plastic Transitions	
	Signature GEN 8/ XTRActive:	
	Progressive O—Plastic	OA
	High Index Plastic 1.66/1.67	OH
	Photochromic	PP
	1.67 High Index Plastic sunsync / sunsync	
	Drive XT / sunsync Elite:	
	Progressive O—Plastic	OA
	High Index Plastic 1.66/1.67	ОН
	Photochromic	PP
	1.74 High Index Plastic:	
	Progressive O—Plastic	OA
	High Index Plastic 1.70 & Above	OJ
	1.74 High Index Plastic Transitions	
	Signature:	OA
	Progressive O—Plastic	OJ
	High Index Plastic 1.70 & Above	PP
	Photochromic	11
	Polycarbonate:	
	Progressive O—Plastic	OA
	Polycarbonate	OD
	Polycarbonate BluTech Indoor w/Lab	
	Choice AR Category D:	
	Progressive O—Plastic	OA
	Polycarbonate	OD
	Plastic Dyes - Solid Color (Except Pink I & II)	MN
	Anti-Reflective Coating D	QV
	Polycarbonate BluTech Outdoor w/Lab	
	Choice AR Category D:	
	Progressive O—Plastic	OA
	Polycarbonate	OD
	Polarized	OP
•	i dianzeu	
	Plastic Dives - Solid Color (Eveent Pink I & II)	MN
	Plastic Dyes - Solid Color (Except Pink I & II) Anti-Reflective Coating D	MN QV

	Delveerbenete Delevised.	
	Polycarbonate Polarized: Progressive O—Plastic	OA
	Polycarbonate	OD
	Polarized	OP
	Polycarbonate Transitions Signature GEN	
	8 / XTRActive:	
	Progressive O—Plastic	OA
	Polycarbonate	OD
	Photochromic	PP
	Polycarbonate sunsync / sunsync Drive	
	XT / sunsync Elite:	
	Progressive O—Plastic	OA
	Polycarbonate	OD
	Photochromic	PP
	Polycarbonate Transitions Vantage:	
	Progressive O—Plastic	OA
	Polycarbonate	OD
	Polarized	OP
	Photochromic	PP
	Trivex:	
	Progressive O—Plastic	OA
	High Index Plastic 1.53-1.60/Trivex	ОВ
	Trivex Polarized:	0.4
	Progressive O—Plastic	OA
	High Index Plastic 1.53-1.60/Trivex	OB OP
	Polarized	Or
	Trivex Transitions Transitions Signature	
	GEN 8 / XTRActive:	OA
	Progressive O—Plastic High Index Plastic 1.53-1.60/Trivex	OB
	Photochromic	PP
	Trivex Transitions sunsync / sunsync	
	Drive XT:	
	Progressive O—Plastic	OA
	High Index Plastic 1.53-1.60/Trivex	ОВ
	Photochromic	PP
Shamir Spectrum+	1.50 Plastic:	
14mm, 16mm, 18mm	Progressive F—Plastic	FA
(Shamir)	1.50 Plastic Polarized:	
	Progressive F—Plastic	FA
	Polarized	FP
	1.50 Plastic Transitions Signature GEN 8/	
	XTRActive:	
	Progressive F—Plastic	FA
	Photochromic	PP
	1.50 Plastic sunsync / sunsync Drive XT /	
	sunsync Elite:	
	Progressive F—Plastic	FA
	Photochromic	PP
	1	

1.50 Plastic Transitions DriveWear / Vantage:	
Progressive F—Plastic Polarized Photochromic	FA FP PP
1.67 High Index Plastic Transitions Signature GEN 8: Progressive F—Plastic High Index Plastic 1.66/1.67 Photochromic	FA FH PP
Polycarbonate: Progressive F—Plastic Polycarbonate	FA FD
Polycarbonate BluTech Indoor w/Lab Choice AR Category D: Progressive F—Plastic Polycarbonate Plastic Dyes - Solid Color (Except Pink I & II) Anti-Reflective Coating D	FA FD MN QV
Polycarbonate BluTech Outdoor w/Lab Choice AR Category D: Progressive F—Plastic Polycarbonate Polarized Plastic Dyes - Solid Color (Except Pink I & II) Anti-Reflective Coating D	FA FD FP MN QV
Polycarbonate Polarized: Progressive F—Plastic Polycarbonate Polarized	FA FD FP
Polycarbonate Transitions Signature GEN 8 / XTRActive: Progressive F—Plastic Polycarbonate Photochromic	FA FD PP
Polycarbonate sunsync / sunsync Drive XT / sunsync Elite: Progressive F—Plastic Polycarbonate Photochromic	FA FD PP
Polycarbonate Transitions DriveWear / Vantage: Progressive F—Plastic Polycarbonate Polarized Photochromic	FA FD FP PP
Trivex: Progressive F—Plastic High Index Plastic 1.53-1.60/Trivex	FA FB
Trivex Polarized: Progressive F—Plastic High Index Plastic 1.53-1.60/Trivex Polarized	FA FB FP

Trivex Transitions Signature GEN 8 /	
_	ΕΛ
XTRActive:	FA
Progressive F—Plastic	FB
High Index Plastic 1.53-1.60/Trivex	PP
Photochromic	
Trivay sunsync / sunsync Driva YT:	
Trivex sunsync / sunsync Drive XT:	FA
Progressive F—Plastic	FB
High Index Plastic 1.53-1.60/Trivex	
Photochromic	PP
Trivex Transitions Vantage:	
Progressive F – Plastic	FA
High Index Plastic 1.53-1.60/Trivex	FB
Polarized	FP
Photochromic – Plastic B	PP
	' '
1.56 Mid Index Plastic:	
Progressive F—Plastic	FA
High Index Plastic 1.53-1.60/Trivex	FB
1.56 BluTech Indoor:	
Progressive F—Plastic	FA
	FB
High Index Plastic 1.53-1.60/Trivex	
Plastic Dyes - Solid Color (Except Pink I & II)	MN
1.56 BluTech Outoor:	
Progressive F—Plastic	FA
High Index Plastic 1.53-1.60/Trivex	FB
Polarized	FP
Plastic Dyes - Solid Color (Except Pink I & II)	MN
1.60 High Index Plastic:	- •
Progressive F—Plastic	FA
High Index Plastic 1.53-1.60/Trivex	FB
1.60 High Index Plastic Polarized:	
Progressive F—Plastic	FA
I	FB
High Index Plastic 1.53-1.60/Trivex	FP
Polarized	I F
1.60 High Index Plastic Transitions	
Signature GEN 8/ XTRActive:	
Progressive F—Plastic	FA
High Index Plastic 1.53-1.60/Trivex	FB
Photochromic	PP
1.67 High Index Plastic:	
Progressive F—Plastic	FA
High Index Plastic 1.66/1.67	FH
1.67 High Index Plastic Polarized:	
Progressive F—Plastic	FA
I	FH
High Index Plastic 1.66/1.67	FP
Polarized	ГГ
1.67 High Index Plastic Transitions	
Signature / XTRActive:	
Progressive F—Plastic	FA
High Index Plastic 1.66/1.67	FH
Photochromic	PP

	1 67 High Index Plactic supering / supering		
	1.67 High Index Plastic sunsync / sunsync		
	Drive XT / sunsync Elite:	FA	
	Progressive F—Plastic	FH	
	High Index Plastic 1.66/1.67	PP	
	Photochromic	ГГ	
	1.74 High Index Plastic:		
	Progressive F—Plastic	FA	
	High Index Plastic 1. 70 & Above	FJ	
	1.74 High Index Plastic Transitions		
	Signature:		
	Progressive F—Plastic	FA	
	High Index Plastic 1.70 & Above	FJ	
	Photochromic	PP	
Shamir Spectrum SV	Digital 1.50 Plastic:		LC
(Shamir)	Digial Aspheric - Plastic	BA	
	Digital 1.50 Plastic Polarized:		LC
	Digial Aspheric - Plastic	BA	
	Polarized - Plastic A	DA	
			LC
	Digital 1.50 Plastic Transitions Signature:	ВА	LC
	Digial Aspheric - Plastic	PP	
	Photochromic	FF	
	Digital 1.50 Plastic Transitions Vantage:		LC
	Digial Aspheric - Plastic	BA	
	Polarized - Plastic A	DA	
	Photochromic	PP	
	Digital 1.60 High Index Plastic:		LC
	Digial Aspheric - Plastic	BA	
	High Index Plastic 1.53-1.60/Trivex	BB	
			LC
	Digital 1.60 High Index Plastic Polarized:	DΛ	LC
	Digial Aspheric - Plastic	BA DA	
	Polarized - Plastic A		
	High Index Plastic 1.53-1.60/Trivex	DB	
	Digital 1.60 High Index Plastic Transitions		LC
	Signature:		
	Digial Aspheric - Plastic	BA	
	High Index Plastic 1.53-1.60/Trivex	BB	
	Photochromic	PP	
			LC
	Digital 1.67 High Index Plastic:	ВА	LC
	Digial Aspheric - Plastic	BH	
	High Index Plastic 1.66/1.67	DΠ	
	Digital 1.67 High Index Plastic Transitions		LC
	Signature:		
	Digial Aspheric - Plastic	BA	
	High Index Plastic 1.66/1.67	BH	
	Photochromic	PP	
	Digital 1.67 High Index Plastic Polarized:		LC
	Digial Aspheric - Plastic	ВА	LO
	Polarized - Plastic A	DA	
	Polarized - Flastic A Polarized - High Index Plastic 1.66/1.67	DH	
	I Gianzeu - Fright muez Frasilo 1.00/1.07	2.1	

	Digital 4.74 High Index Digetion		1.0
	Digital 1.74 High Index Plastic:		LC
	Digial Aspheric - Plastic	BA	
	High Index Plastic 1.70 & Above	BJ	
			1.0
	Digital Polycarbonate:		LC
	Digial Aspheric - Polycarbonate	BD	
	Digital Dalyaarhanata Dalarinada		LC
	Digital Polycarbonate Polarized:	D.D.	LC
	Digial Aspheric - Polycarbonate	BD	
	Polarized - Plastic A	DA	
	Digital Dalyaarhanata Transitions		LC
	Digital Polycarbonate Transitions		LC
	Signature:		
	Digial Aspheric - Polycarbonate	BD	
	Photochromic	PP	
	Digital Polycarbonate Transitions		LC
	Vantage:		
	Digial Aspheric - Polycarbonate	BD	
		DA	
	Polarized - Plastic A	PP	
	Photochromic	PP	
	Digital Trivex Polarized:		LC
		ВА	LO
	Digial Aspheric - Plastic		
	Polarized - Plastic A	DA	
	High Index Plastic 1.53-1.60/Trivex	DB	
	Digital Trivoy Transitions Signature		LC
	Digital Trivex Transitions Signature:	D.4	LC
	Digial Aspheric - Plastic	BA	
	High Index Plastic 1.53-1.60/Trivex	BB	
	Photochromic	PP	
Ole and a Delane (Ol			ON A
Shamir Relax (Shamir)	Digital 1.50 Plastic:		CM
	Digial Aspheric - Plastic	BA	
	Technical Add-On A	TA	
	Digital 1.50 Plastic Polarized:		CM
		D.4	Civi
	Digial Aspheric - Plastic	BA	
	Polarized - Plastic A	DA	
	Technical Add-On A	TA	
	Digital 1 50 Plactic Transitions Signature CEA		СМ
	Digital 1.50 Plastic Transitions Signature GEN	•	CIVI
	8/XTRActive:		
	Digial Aspheric - Plastic	BA	
	Photochromic	PP	
	Technical Add-On A	TA	
			01.
	Digital 1.50 Plastic sunsync / sunsync		CM
	Drive XT / sunsync Elite:		
	Digial Aspheric - Plastic	BA	
	Photochromic	PP	
		TA	
	Technical Add-On A	IA	
	Digital 1.50 Plastic Transitions DriveWear /		CM
	Vantage:		0.11
		DΛ	
	Digial Aspheric - Plastic	BA	
	Polarized - Plastic A	DA	
	Photochromic	PP	
		PP TA	

Digital 1.56 BluTech Indoor:		CM
	ВА	Olvi
Digial Aspheric - Plastic		
High Index Plastic 1.53-1.60/Trivex	BB	
Plastic Dyes - Solid Color (Except Pink I & II)	MN	
Technical Add-On A	TA	
Digital 1.56 BluTech Outdoor:		СМ
_	BA	O IVI
Digial Aspheric - Plastic		
Polarized - Plastic A	DA	
High Index Plastic 1.53-1.60/Trivex	DB	
Plastic Dyes - Solid Color (Except Pink I & II)	MN	
Technical Add-On A	TA	
Digital 1.60 High Index Plastic:		СМ
Digial Aspheric - Plastic	BA	J
_ ·	BB	
High Index Plastic 1.53-1.60/Trivex		
Technical Add-On A	TA	
Digital 1.60 High Index Plastic Polarized:		CM
Digial Aspheric - Plastic	BA	
Polarized - Plastic A	DA	
High Index Plastic 1.53-1.60/Trivex	DB	
	TA	
Technical Add-On A	174	
Digital 1.60 High Index Plastic Transitions		CM
Signature GEN 8 / XTRActive:		
Digial Aspheric - Plastic	BA	
High Index Plastic 1.53-1.60/Trivex	BB	
Photochromic	PP	
Technical Add-On A	TA	
		CM
Digital 1.67 High Index Plastic:	DA	CIVI
Digial Aspheric - Plastic	BA	
High Index Plastic 1.66/1.67	BH	
Technical Add-On A	TA	
Digital 1.67 High Index Plastic Polarized:		CM
Digial Aspheric - Plastic	BA	· · · ·
	DA	
Polarized - Plastic A		
Polarized - High Index Plastic 1.66/1.67	DH	
Technical Add-On A	TA	
Digital 1.67 High Index Plastic Transitions		СМ
Signature GEN 8 / XTRActive:		
Digial Aspheric - Plastic	BA	
	BH	
High Index Plastic 1.66/1.67		
Photochromic	PP TA	
Technical Add-On A	TA	
Digital 1.67 High Index Plastic sunsync /		CM
sunsync Drive XT / sunsync Elite:		
Digial Aspheric - Plastic	BA	
	BH	
High Index Plastic 1.66/1.67	PP	
Photochromic		
Technical Add-On A	TA	
Digital Polycarbonate:		CM
Digial Aspheric - Polycarbonate	BD	
Technical Add-On A	TA	
	.,,	

Digital Polycorhopeta Polorizada		CM
Digital Polycarbonate Polarized:	BD	CIVI
Digial Aspheric - Polycarbonate Polarized - Plastic A		
	DA	
Technical Add-On A	TA	
Digital Polycarbonate Transitions		CM
Signature GEN 8/ XTRActive:		
Digial Aspheric - Polycarbonate	BD	
Photochromic	PP	
Technical Add-On A	TA	
Digital Polycarbonate sunsync / sunsync		CM
Drive XT / sunsync Elite:		•
Digial Aspheric - Polycarbonate	BD	
Photochromic	PP	
	TA	
Technical Add-On A	173	
Digital Polycarbonate DriveWear /		CM
Vantage:		
Digial Aspheric - Polycarbonate	BD	
Polarized - Plastic A	DA	
Photochromic	PP	
Technical Add-On A	TA	
		CNA
Digital Polycarbonate BluTech Indoor		СМ
w/Lab Choice AR Category D:	DD	
Digital Aspheric Polycarbonate	BD	
Plastic Dyes - Solid Color (Except Pink I & II)	MN	
Technical Add-On A	TA	
Anti-Reflective Coating D	QV	
Digital Polycarbonate BluTech Outdoor		CM
w/Lab Choice AR Category D:	BD	
w/Lab Choice AR Category D: Digital Aspheric Polycarbonate		
w/Lab Choice AR Category D: Digital Aspheric Polycarbonate Polarized - Plastic A	DA	
w/Lab Choice AR Category D: Digital Aspheric Polycarbonate Polarized - Plastic A Plastic Dyes - Solid Color (Except Pink I & II)	DA MN	
w/Lab Choice AR Category D: Digital Aspheric Polycarbonate Polarized - Plastic A Plastic Dyes - Solid Color (Except Pink I & II) Technical Add-On A	DA MN TA	
w/Lab Choice AR Category D: Digital Aspheric Polycarbonate Polarized - Plastic A Plastic Dyes - Solid Color (Except Pink I & II) Technical Add-On A Anti-Reflective Coating D	DA MN	
w/Lab Choice AR Category D: Digital Aspheric Polycarbonate Polarized - Plastic A Plastic Dyes - Solid Color (Except Pink I & II) Technical Add-On A Anti-Reflective Coating D Digital Trivex:	DA MN TA QV	СМ
w/Lab Choice AR Category D: Digital Aspheric Polycarbonate Polarized - Plastic A Plastic Dyes - Solid Color (Except Pink I & II) Technical Add-On A Anti-Reflective Coating D Digital Trivex: Digial Aspheric - Plastic	DA MN TA QV	
w/Lab Choice AR Category D: Digital Aspheric Polycarbonate Polarized - Plastic A Plastic Dyes - Solid Color (Except Pink I & II) Technical Add-On A Anti-Reflective Coating D Digital Trivex: Digial Aspheric - Plastic High Index Plastic 1.53-1.60/Trivex	DA MN TA QV BA BB	
w/Lab Choice AR Category D: Digital Aspheric Polycarbonate Polarized - Plastic A Plastic Dyes - Solid Color (Except Pink I & II) Technical Add-On A Anti-Reflective Coating D Digital Trivex: Digial Aspheric - Plastic	DA MN TA QV	
w/Lab Choice AR Category D: Digital Aspheric Polycarbonate Polarized - Plastic A Plastic Dyes - Solid Color (Except Pink I & II) Technical Add-On A Anti-Reflective Coating D Digital Trivex: Digial Aspheric - Plastic High Index Plastic 1.53-1.60/Trivex Technical Add-On A	DA MN TA QV BA BB	СМ
w/Lab Choice AR Category D: Digital Aspheric Polycarbonate Polarized - Plastic A Plastic Dyes - Solid Color (Except Pink I & II) Technical Add-On A Anti-Reflective Coating D Digital Trivex: Digial Aspheric - Plastic High Index Plastic 1.53-1.60/Trivex Technical Add-On A Digital Trivex Polarized:	DA MN TA QV BA BB TA	
w/Lab Choice AR Category D: Digital Aspheric Polycarbonate Polarized - Plastic A Plastic Dyes - Solid Color (Except Pink I & II) Technical Add-On A Anti-Reflective Coating D Digital Trivex: Digial Aspheric - Plastic High Index Plastic 1.53-1.60/Trivex Technical Add-On A Digital Trivex Polarized: Digial Aspheric - Plastic	DA MN TA QV BA BB TA	СМ
w/Lab Choice AR Category D: Digital Aspheric Polycarbonate Polarized - Plastic A Plastic Dyes - Solid Color (Except Pink I & II) Technical Add-On A Anti-Reflective Coating D Digital Trivex: Digial Aspheric - Plastic High Index Plastic 1.53-1.60/Trivex Technical Add-On A Digital Trivex Polarized: Digial Aspheric - Plastic Polarized - Plastic A	DA MN TA QV BA BB TA	СМ
w/Lab Choice AR Category D: Digital Aspheric Polycarbonate Polarized - Plastic A Plastic Dyes - Solid Color (Except Pink I & II) Technical Add-On A Anti-Reflective Coating D Digital Trivex: Digial Aspheric - Plastic High Index Plastic 1.53-1.60/Trivex Technical Add-On A Digital Trivex Polarized: Digial Aspheric - Plastic Polarized - Plastic A High Index Plastic 1.53-1.60/Trivex	DA MN TA QV BA BB TA BA DA DB	СМ
w/Lab Choice AR Category D: Digital Aspheric Polycarbonate Polarized - Plastic A Plastic Dyes - Solid Color (Except Pink I & II) Technical Add-On A Anti-Reflective Coating D Digital Trivex: Digial Aspheric - Plastic High Index Plastic 1.53-1.60/Trivex Technical Add-On A Digital Trivex Polarized: Digial Aspheric - Plastic Polarized - Plastic A High Index Plastic 1.53-1.60/Trivex Technical Add-On A	DA MN TA QV BA BB TA	CM
w/Lab Choice AR Category D: Digital Aspheric Polycarbonate Polarized - Plastic A Plastic Dyes - Solid Color (Except Pink I & II) Technical Add-On A Anti-Reflective Coating D Digital Trivex: Digial Aspheric - Plastic High Index Plastic 1.53-1.60/Trivex Technical Add-On A Digital Trivex Polarized: Digial Aspheric - Plastic Polarized - Plastic A High Index Plastic 1.53-1.60/Trivex Technical Add-On A Digital Trivex Transitions Signature GEN 8/	DA MN TA QV BA BB TA BA DA DB	СМ
w/Lab Choice AR Category D: Digital Aspheric Polycarbonate Polarized - Plastic A Plastic Dyes - Solid Color (Except Pink I & II) Technical Add-On A Anti-Reflective Coating D Digital Trivex: Digial Aspheric - Plastic High Index Plastic 1.53-1.60/Trivex Technical Add-On A Digital Trivex Polarized: Digial Aspheric - Plastic Polarized - Plastic A High Index Plastic 1.53-1.60/Trivex Technical Add-On A Digital Trivex Transitions Signature GEN 8/ XTRActive:	DA MN TA QV BA BB TA BA DA DB TA	CM
w/Lab Choice AR Category D: Digital Aspheric Polycarbonate Polarized - Plastic A Plastic Dyes - Solid Color (Except Pink I & II) Technical Add-On A Anti-Reflective Coating D Digital Trivex: Digial Aspheric - Plastic High Index Plastic 1.53-1.60/Trivex Technical Add-On A Digital Trivex Polarized: Digial Aspheric - Plastic Polarized - Plastic A High Index Plastic 1.53-1.60/Trivex Technical Add-On A Digital Trivex Transitions Signature GEN 8/ XTRActive: Digial Aspheric - Plastic	DA MN TA QV BA BB TA BA DA DB TA	CM
w/Lab Choice AR Category D: Digital Aspheric Polycarbonate Polarized - Plastic A Plastic Dyes - Solid Color (Except Pink I & II) Technical Add-On A Anti-Reflective Coating D Digital Trivex: Digial Aspheric - Plastic High Index Plastic 1.53-1.60/Trivex Technical Add-On A Digital Trivex Polarized: Digial Aspheric - Plastic Polarized - Plastic A High Index Plastic 1.53-1.60/Trivex Technical Add-On A Digital Trivex Transitions Signature GEN 8/ XTRActive: Digial Aspheric - Plastic High Index Plastic 1.53-1.60/Trivex	DA MN TA QV BA BB TA BA DB TA	CM
w/Lab Choice AR Category D: Digital Aspheric Polycarbonate Polarized - Plastic A Plastic Dyes - Solid Color (Except Pink I & II) Technical Add-On A Anti-Reflective Coating D Digital Trivex: Digial Aspheric - Plastic High Index Plastic 1.53-1.60/Trivex Technical Add-On A Digital Trivex Polarized: Digial Aspheric - Plastic Polarized - Plastic A High Index Plastic 1.53-1.60/Trivex Technical Add-On A Digital Trivex Transitions Signature GEN 8/ XTRActive: Digial Aspheric - Plastic High Index Plastic 1.53-1.60/Trivex Photochromic	DA MN TA QV BA BB TA BA DB TA BA BB PP	CM
w/Lab Choice AR Category D: Digital Aspheric Polycarbonate Polarized - Plastic A Plastic Dyes - Solid Color (Except Pink I & II) Technical Add-On A Anti-Reflective Coating D Digital Trivex: Digial Aspheric - Plastic High Index Plastic 1.53-1.60/Trivex Technical Add-On A Digital Trivex Polarized: Digial Aspheric - Plastic Polarized - Plastic A High Index Plastic 1.53-1.60/Trivex Technical Add-On A Digital Trivex Transitions Signature GEN 8/ XTRActive: Digial Aspheric - Plastic High Index Plastic 1.53-1.60/Trivex	DA MN TA QV BA BB TA BA DB TA	CM
w/Lab Choice AR Category D: Digital Aspheric Polycarbonate Polarized - Plastic A Plastic Dyes - Solid Color (Except Pink I & II) Technical Add-On A Anti-Reflective Coating D Digital Trivex: Digial Aspheric - Plastic High Index Plastic 1.53-1.60/Trivex Technical Add-On A Digital Trivex Polarized: Digial Aspheric - Plastic Polarized - Plastic A High Index Plastic 1.53-1.60/Trivex Technical Add-On A Digital Trivex Transitions Signature GEN 8/ XTRActive: Digial Aspheric - Plastic High Index Plastic 1.53-1.60/Trivex Photochromic Technical Add-On A	DA MN TA QV BA BB TA BA DB TA BA BB PP	CM
w/Lab Choice AR Category D: Digital Aspheric Polycarbonate Polarized - Plastic A Plastic Dyes - Solid Color (Except Pink I & II) Technical Add-On A Anti-Reflective Coating D Digital Trivex: Digial Aspheric - Plastic High Index Plastic 1.53-1.60/Trivex Technical Add-On A Digital Trivex Polarized: Digial Aspheric - Plastic Polarized - Plastic A High Index Plastic 1.53-1.60/Trivex Technical Add-On A Digital Trivex Transitions Signature GEN 8/ XTRActive: Digial Aspheric - Plastic High Index Plastic 1.53-1.60/Trivex Photochromic Technical Add-On A Digital Trivex sunsync / sunsync Drive XT:	DA MN TA QV BA BB TA BA DB TA BA BB PP TA	CM
w/Lab Choice AR Category D: Digital Aspheric Polycarbonate Polarized - Plastic A Plastic Dyes - Solid Color (Except Pink I & II) Technical Add-On A Anti-Reflective Coating D Digital Trivex: Digial Aspheric - Plastic High Index Plastic 1.53-1.60/Trivex Technical Add-On A Digital Trivex Polarized: Digial Aspheric - Plastic Polarized - Plastic A High Index Plastic 1.53-1.60/Trivex Technical Add-On A Digital Trivex Transitions Signature GEN 8/ XTRActive: Digial Aspheric - Plastic High Index Plastic 1.53-1.60/Trivex Photochromic Technical Add-On A Digital Trivex sunsync / sunsync Drive XT: Digial Aspheric - Plastic	DA MN TA QV BA BB TA BA BB PP TA	CM
w/Lab Choice AR Category D: Digital Aspheric Polycarbonate Polarized - Plastic A Plastic Dyes - Solid Color (Except Pink I & II) Technical Add-On A Anti-Reflective Coating D Digital Trivex: Digial Aspheric - Plastic High Index Plastic 1.53-1.60/Trivex Technical Add-On A Digital Trivex Polarized: Digial Aspheric - Plastic Polarized - Plastic A High Index Plastic 1.53-1.60/Trivex Technical Add-On A Digital Trivex Transitions Signature GEN 8/ XTRActive: Digial Aspheric - Plastic High Index Plastic 1.53-1.60/Trivex Photochromic Technical Add-On A Digital Trivex sunsync / sunsync Drive XT: Digial Aspheric - Plastic High Index Plastic 1.53-1.60/Trivex	DA MN TA QV BA BB TA BA DB TA BA BB PP TA	CM
w/Lab Choice AR Category D: Digital Aspheric Polycarbonate Polarized - Plastic A Plastic Dyes - Solid Color (Except Pink I & II) Technical Add-On A Anti-Reflective Coating D Digital Trivex: Digial Aspheric - Plastic High Index Plastic 1.53-1.60/Trivex Technical Add-On A Digital Trivex Polarized: Digial Aspheric - Plastic Polarized - Plastic A High Index Plastic 1.53-1.60/Trivex Technical Add-On A Digital Trivex Transitions Signature GEN 8/ XTRActive: Digial Aspheric - Plastic High Index Plastic 1.53-1.60/Trivex Photochromic Technical Add-On A Digital Trivex sunsync / sunsync Drive XT: Digial Aspheric - Plastic	DA MN TA QV BA BB TA BA BB PP TA	CM

	Digital Trivey Transitions Vantage		CM
	Digital Trivex Transitions Vantage: Digial Aspheric - Plastic	ВА	Civi
	Polarized - Plastic A	DA	
		DB	
	High Index Plastic 1.53-1.60/Trivex	PP	
	Photochromic	TA	
	Technical Add-On A		
Shan-Lite (Shane-	Polarized - Plastic A	DA	LC
Michael)	Ski Type Coating	QR	
SharpView+ (Essilor)	Anti-Reflective Coating A	QM	LC
Shaw Lens (Shaw Lens, Inc.)	Unavailable*		
Shooter Lenses (K.B. Co.)	Unavailable*		
Silhouette/Adidas (Silhouette)	Genuine Silhouette/Adidas brand: Proprietar Frame.	-	
	Refer to the Billing Procedures for Proprietary		
Silhouette Panorama	Genuine Silhouette brand: Proprietary Genu		
Lens (Silhouette)	Refer to the Billing Procedures for Proprietary	Lens and Fram	e Orders.
Skylet Tint	Plastic Dyes - Solid Color (Except Pink I &	II) or MN	LC
Chylet IIII	Plastic Dyes - Gradient	MP	
	UV Protection	SV	
SmallFit (Essilor)	1.50 Plastic:	144	
	Progressive K—Plastic	KA	
	1.50 Plastic Polarized:		
	Progressive K—Plastic	KA	
	Polarized	KP	
	1 50 Plactic Transitions Signature CEN	10.	
	1.50 Plastic Transitions Signature GEN	KA	
	Progressive K—Plastic	PP	
	Photochromic	PF	
	1.60 High Index Plastic:		
	Progressive K—Plastic	KA	
	High Index Plastic 1.53-1.60/Trivex	KB	
	1.67 High Index Plastic:		
	Progressive K—Plastic	KA	
	High Index Plastic 1.66/1.67	KH	
	1.67 High Index Plastic Transitions		
	Signature GEN 8:	14.4	
	Progressive K—Plastic	KA	
	High Index Plastic 1.66/1.67	KH	
	Photochromic	PP	
	Polycarbonate:		
	Progressive K—Plastic	KA	
	Polycarbonate	KD	
	•	<u> </u>	
	Polycarbonate Transitions Signature		
	GEN 8:	IZΛ	
	Progressive K—Plastic	KA	
	Polycarbonate	KD	
	Photochromic	PP	

	Polycarbonate Polarized:		
	Progressive K—Plastic	KA	
	Polycarbonate	KD	
	Polarized	KP	
SOLA ATL HD SV	Digital 1.50 Plastic:		LC
(SOLA)	Digial Aspheric - Plastic	BA	
	Digital 1.50 Plastic Photochromic:		LC
	Digial Aspheric - Plastic	BA	20
	Photochromic	PP	
	Digital 1.50 Plastic Polarized:		LC
	Digial Aspheric - Plastic	ВА	LO
	Polarized - Plastic A	DA	
	Digital 1.50 Plastic Transitions:		LC
	Digial Aspheric - Plastic	ВА	LO
	Photochromic	PP	
		• • •	1.0
	Digital 1.50 Plastic Transitions Vantage:	BA	LC
	Digial Aspheric - Plastic Polarized - Plastic A	DA DA	
	Photochromic	PP	
		••	10
	Digital 1.67 High Index Plastic:	BA	LC
	Digial Aspheric - Plastic	BH	
	High Index Plastic 1.66/1.67	ы	
	Digital 1.67 High Index Plastic		LC
	Photochromic:	DΛ	
	Digial Aspheric - Plastic	BA BH	
	High Index Plastic 1.66/1.67 Photochromic	PP	
	Digital 1.67 High Index Plastic Transitions		LC
	Signature / XTRActive:	BA	
	Digial Aspheric - Plastic	BH	
	High Index Plastic 1.66/1.67 Photochromic	PP	
		• • •	1.0
	Digital Polycarbonate:	BD	LC
	Digial Aspheric - Polycarbonate	סט	
	Digital Polycarbonate Photochromic:	DD	LC
	Digial Aspheric - Polycarbonate Photochromic	BD PP	
		r r	
	Digital Polycarbonate Polarized:	DD	LC
	Digial Aspheric - Polycarbonate	BD	
	Polarized - Plastic A	DA	
	Digital Polycarbonate Transitions		LC
	Signature / XTRActive:	ΡD	
	Digial Aspheric - Polycarbonate Photochromic	BD PP	
		F.F.	
	Digital Polycarbonate Transitions		LC
	Vantage:	BD	
	Digial Aspheric - Polycarbonate Polarized - Plastic A	BD DA	
	Photochromic	PP	
		- 1 1	1.0
	Digital Trivex:	BA	LC
	Digial Aspheric - Plastic High Index Plastic 1.53-1.60/Trivex	BB	
	Trigit fluex Flastic 1.55-1.00/Trivex	טט	

	District Till Till Till Till Till Till Till Til		1.0
	Digital Trivex Transitions Signature:		LC
	Digial Aspheric - Plastic	BA	
	High Index Plastic 1.53-1.60/Trivex	BB	
	Photochromic	PP	
		-	
	Digital Trivex Photochromic:		LC
	Digial Aspheric - Plastic	BA	
	High Index Plastic 1.53-1.60/Trivex	BB	
	Photochromic	PP	
	Digital Trivex Polarized:		LC
	Digial Aspheric - Plastic	BA	
	Polarized - Plastic A	DA	
		DB	
	High Index Plastic 1.53-1.60/Trivex	טט	
	Digital Trivex Polarized Photochromic:		LC
	Digial Aspheric - Plastic	BA	
	Polarized - Plastic A	DA	
	High Index Plastic 1.53-1.60/Trivex	DB	
	Photochromic	PP	
SOLAMAX (Carl Zeiss	1.50 Plastic:		
		KA	
Vision)	Progressive K—Plastic	IVA	
	1.50 Plastic PhotoFusion:		
	Progressive K—Plastic	KA	
		PP	
	Photochromic	ГГ	
	1.50 Plastic Transitions Signature:		
	Progressive K—Plastic	KA	
	Photochromic	PP	
	Photochronic	1 1	
	Polycarbonate:		
	Progressive K—Plastic	KA	
	Polycarbonate	KD	
	-	110	
	Polycarbonate PhotoFusion:		
	Progressive K—Plastic	KA	
	Polycarbonate	KD	
		PP	
	Photochromic	ГГ	
	Polycarbonate Transitions Signature:		
	Progressive K—Plastic	KA	
	-	KD	
	Polycarbonate		
	Photochromic	PP	
Somo (Somo Optical)	Aspheric 1.50 Plastic:		LC
(Aspheric Plastic 1.50	AA	-
	·	, v t	
	Spherical 1.56 Mid Index Plastic:		LC
	High Index Plastic 1.53-1.60/Trivex	AB	
			1.0
	Aspheric 1.56 Mid Index Plastic:		LC
	High Index Plastic 1.53-1.60/Trivex	AB	
	Aspheric 1.60 High Index Plastic:		LC
		ΛD	LO
	High Index Plastic 1.53-1.60/Trivex	AB	
Spazio (SOLA)	Unavailable*		
Sportlife Coating	Ski Type Coating	QR	LC
(North American Coating			
Co.)			
<u> </u>	Consider Cost Ontic Lowers beauty Burney of the	Canula a Data	ad l aus 0
Spy Optic	Genuine Spy Optic Lenses brand: Proprietary	Genuine Brai	iu Lens &
	Frame.		
	Refer to the Billing Procedures for Proprietary L	ens and Fram	e Orders.
	<u> </u>		

Suncloud Rose (Suncloud)	Genuine Suncloud Rose brand: Proprietary Frame. Refer to the Billing Procedures for Proprietary		
Suncloud-like	<u> </u>	y Ecris and Fram	LC
Coating	Lab-duplicated Suncloud: Ski Type Coating	QR	LC
SunRx (Vision-Ease)	SunRx Mirror Coating:		LC
	Polarized - Plastic A	DA	
	Polarized Polycarbonate	DD	
	Mirror Coating	QP	
	SunRx SV, D-28, 7x28:		LC
	Polarized - Plastic A	DA	
	Polarized Polycarbonate	DD	
sunsync	Photochromic	PP	
Photochromic (VSP)	Note: sunsync is available in many lens style the specific lens brand name for the approprienhancement code(s).		o
Super 16 (Seiko)	SV Spherical Trivex: High Index Plastic 1.53-1.60/Trivex	AB	LC
Super 16 Mx (Seiko)	SV Aspheric Trivex:		LC
- SP • III. (00110)	High Index Plastic 1.53-1.60/Trivex	AB	-
Super ET Coating (Carl Zeiss Vision)	Anti-Reflective Coating A	QM	LC
Super HiVision Coating (Hoya)	Anti-Reflective Coating C	QT	
Super HiVision EX3 Coating (Hoya)	Anti-Reflective Coating D	QV	
Super Surpass ECP Coating (Seiko)	Anti-Reflective Coating C	QT	LC
Super SV Diacoat (Seiko)	SV High Index Plastic Aspheric: High Index Plastic 1.66/1.67	АН	LC
Super SV 1.67	SV 1.67 High Index Plastic Aspheric		LC
Transitions (Seiko)	Transitions Signature:		
	High Index Plastic 1.66/1.67	AH	
	Photochromic	PP	
Superfocus (Superfocus)	Unavailable*		
Super Resistant (Seiko)	Anti-Reflective Coating D	QV	LC
Super Resistant Blu (Seiko)	Anti-Reflective Coating D	QV	LC
Superior SV (Seiko)	Digital 1.50 Plastic:		LC
	Digial Aspheric - Plastic	BA	
	Digital 1.50 Plastic Polarized:		LC
	Digial Aspheric - Plastic	BA	
	Polarized - Plastic A	DA	
	Digital 1.50 Plastic Transitions / XTRActive:		LC
	Digial Aspheric - Plastic	BA	
	Photochromic	PP	

	Digital 1.50 Plastic Sensity:		LC
	Digial Aspheric - Plastic	BA	
	Photochromic	PP	
			1.0
	Digital 1.50 Plastic Transitions Vantage:		LC
	Digial Aspheric - Plastic	BA	
	Polarized - Plastic A	DA	
	Photochromic	PP	
-			LC
	Digital Trivex:	DΛ	LC
	Digial Aspheric - Plastic	BA	
	High Index Plastic 1.53-1.60/Trivex	BB	
	Digital Trivex Transitions Signature /		LC
	XTRActive:		
	Digial Aspheric - Plastic	BA	
		BB	
	High Index Plastic 1.53-1.60/Trivex		
	Photochromic	PP	
	Digital Trivex Sensity:		LC
	Digial Aspheric - Plastic	BA	
	High Index Plastic 1.53-1.60/Trivex	BB	
	Photochromic	PP	
		FF	
	Digital Trivex Polarized:		LC
	Digial Aspheric - Plastic	BA	
	Polarized - Plastic A	DA	
	High Index Plastic 1.53-1.60/Trivex	DB	
-	<u>`</u>		1.0
	Digital Trivex Transitions Vantage:	5.4	LC
	Digial Aspheric - Plastic	BA	
	Polarized - Plastic A	DA	
	High Index Plastic 1.53-1.60/Trivex	DB	
	Photochromic	PP	
-			1.0
	Digital Polycarbonate:	DD	LC
	Digial Aspheric - Polycarbonate	BD	
	Digital Polycarbonate Polarized:		LC
	Digial Aspheric - Polycarbonate	BD	
	Polarized - Plastic A	DA	
-			1.0
	Digital Polycarbonate Sensity:	DD	LC
	Digial Aspheric - Polycarbonate	BD	
	Photochromic	PP	
İ	Digital Polycarbonate Transitions		LC
	Signature / XTRActive:		
	Digial Aspheric - Polycarbonate	BD	
	Photochromic	PP	
		1 F	
	Digital Polycarbonate Transitions		LC
	Vantage:		
	Digial Aspheric - Polycarbonate	BD	
	Polarized - Plastic A	DA	
	Photochromic	PP	
	Digital 1.56 Mid Index Plastic:		LC
	Digial Aspheric - Plastic	BA	
	High Index Plastic 1.53-1.60/Trivex	BB	
	J	_ 	

	Digital 4 EC Mid Index Plactic Transitions		1.0
	Digital 1.56 Mid Index Plastic Transitions Signature:		LC
	Digial Aspheric - Plastic	BA	
	High Index Plastic 1.53-1.60/Trivex	BB	
	Photochromic	PP	
	Digital 1.60 High Index Plastic:		LC
	Digial Aspheric - Plastic	BA	
	High Index Plastic 1.53-1.60/Trivex	BB	
	Digital 1.60 High Index Plastic Transitions		LC
	Signature:		
	Digial Aspheric - Plastic	BA	
	High Index Plastic 1.53-1.60/Trivex	BB	
	Photochromic	PP	
	Digital 1.67 High Index Plastic:		LC
	Digial Aspheric - Plastic	BA	
	High Index Plastic 1.66/1.67	BH	
	Digital 1.67 High Index Plastic Sensity:		LC
	Digial Aspheric - Plastic	BA	
	High Index Plastic 1.66/1.67	BH	
	Photochromic	PP	
	Digital 1.67 High Index Plastic Polarized:	5.4	LC
	Digial Aspheric - Plastic	BA	
	Polarized - Plastic A	DA	
	Polarized - High Index Plastic 1.66/1.67	DH	
	Digital 1.67 High Index Plastic Transitions		LC
	Signature / XTRActive:	D.4	
	Digial Aspheric - Plastic	BA	
	High Index Plastic 1.66/1.67	BH	
	Photochromic	PP	
	Digital 1.74 High Index Plastic:		LC
	Digial Aspheric - Plastic	BA	
	High Index Plastic 1.70 & Above	BJ	
	Digital 1.74 High Index Plastic Transitions		LC
	Signature:	ВА	
	Digial Aspheric - Plastic	BJ	
	High Index Plastic 1.70 & Above	PP BJ	
0	Photochromic	Г г	
Surmount/Surmount Ws 10/12/14 (Seiko)	1.50 Plastic: Progressive O—Plastic	OA	
VV3 10/12/14 (SCIKO)			
	1.50 Plastic Polarized:	OA	
	Progressive O—Plastic Polarized	OP OP	
	1.50 Plastic Transitions Signature GEN 8 /		
	XTRActive:		
	Progressive O—Plastic	OA	
	Photochromic	PP	
	1.50 Plastic Transitions Vantage:		
	Progressive O—Plastic	OA	
	Polarized	OP	
	Photochromic	PP	
	1 Hotourionno	• •	

4.00 DL	
1.60 Plastic High Index:	04
Progressive O—Plastic	OA OB
High Index Plastic 1.53-1.60/Trivex	ОВ
1.60 Plastic High Index Transitions	
Signature:	0.4
Progressive O—Plastic	OA OB
High Index Plastic 1.53-1.60/Trivex	OB PP
Photochromic	PP
1.67 Plastic High Index:	
Progressive O—Plastic	OA
High Index Plastic 1.66/1.67	ОН
1.67 Plastic High Index Polarized:	
Progressive O—Plastic	OA
High Index Plastic 1.66/1.67	ОН
Polarized	OP
1.67 High Index Plastic Transitions	
Signature GEN 8:	OA
Progressive O—Plastic	OH
High Index Plastic 1.66/1.67 Photochromic	PP
1.67 Plastic High Index Transitions	
Vantage:	
Progressive O—Plastic	OA
High Index Plastic 1.66/1.67	OH
Polarized	OP
Photochromic	PP
1.74 High Index Plastic:	
Progressive O—Plastic	OA
High Index Plastic 1.70 & Above	OJ
Polycarbonate:	
Progressive O—Plastic	OA
Polycarbonate	OD
Polycarbonate Polarized:	0.4
Progressive O—Plastic	OA OD
Polycarbonate	OD OB
Polarized	OP
Polycarbonate Transitions Signature	
GEN 8:	-
Progressive O—Plastic	OA
Polycarbonate	OD
Photochromic	PP
Polycarbonate Transitions Vantage:	
Progressive O—Plastic	OA
Polycarbonate	OD
Polarized	OP
Photochromic	PP
Trivex:	OA
Progressive O—Plastic High Index Plastic 1.53-1.60/Trivex	OB
I DIOU INGEX PIASIIC I 5.5-1 NU/TRIVEX	CD

	Trivoy Transitions Vantaga		
	Trivex Transitions Vantage:	OA	
	Progressive O—Plastic	OB	
	High Index Plastic 1.53-1.60/Trivex		
	Polarized	OP	
	Photochromic	PP	
SV/ST28 iQ (Hoya)	Digital 1.50 Plastic Aspheric:		LC
	Digial Aspheric - Plastic	BA	
	Digital 1.50 Plastic Aspheric Polarized:		LC
	Digial Aspheric - Plastic	BA	
	Polarized - Plastic A	DA	
	Digital 1.50 Plastic Aspheric Transitions		LC
	Signature / XTR Active:		LO
		ВА	
	Digial Aspheric - Plastic	PP	
	Photochromic		
	Digital 1.50 Plastic Aspheric		LC
	Sensity/Sensity Dark:		
	Digial Aspheric - Plastic	ВА	
	Photochromic	PP	
			LC
	Digital 1.56 BluTech Indoor:	ВА	LC
	Digial Aspheric - Plastic		
	High Index Plastic 1.53-1.60/Trivex	BB	
	Plastic Dyes - Solid Color (Except Pink I & II)	MN	
	Digital 1.56 BluTech Outdoor:		LC
	Digial Aspheric - Plastic	BA	
	Polarized - Plastic A	DA	
	High Index Plastic 1.53-1.60/Trivex	DB	
	Plastic Dyes - Solid Color (Except Pink I & II)	MN	
	Digital 1.60 High Index Plastic Sensity/Sensity		LC
	Dark:		-
	Digial Aspheric - Plastic	ВА	
	High Index Plastic 1.53-1.60/Trivex		
	Photochromic	BB	
	FIIOLOGIIIOIIIIC	PP	
	Digital 1.67 High Index Plastic:		LC
	Digial Aspheric - Plastic	BA	
	High Index Plastic 1.66/1.67	BH	
	Digital 1.67 High Index Plastic Sensity/Sensity		LC
	Dark:		
	Digial Aspheric - Plastic	ВА	
	High Index Plastic 1.66/1.67	BH	
	Photochromic	PP	
		rr'	
	Digital 1.74 High Index Plastic:		LC
	Digial Aspheric - Plastic	BA	
	High Index Plastic 1.70 & Above	BJ	
	Digital Polycarbonate:		LC
	Digial Aspheric - Polycarbonate	BD	<u>-</u> -
	Digital Polycarbonate Polarized:		LC
		DΓ	LO
	Digial Aspheric - Polycarbonate Polarized - Plastic A	BD DA	
	FUIAITZEU - FIASIIC A	DA	

	Digital Polycarbonate Sensity/Sensity Dark:		LC
	Digial Aspheric - Polycarbonate Photochromic	BD PP	
	Digital Trivex Aspheric: Digial Aspheric - Plastic	BA	LC
	High Index Plastic 1.53-1.60/Trivex Digital Trivex Aspheric Transitions	BB	LC
	Signature: Digial Aspheric - Plastic High Index Plastic 1.53-1.60/Trivex Photochromic	BA BB PP	Lo
	Digital Trivex Aspheric Sensity/Sesnity		LC
	Digial Aspheric - Plastic High Index Plastic 1.53-1.60/Trivex Photochromic	BA BB PP	
SV (Thai Optical Group)	Tribrid: High Index Plastic 1.53-1.60/Trivex	AB	LC
	1.74 EcoLeaf: Unavailable*		
SwissFlex (Eye- Systems)	Genuine SwissFlex brand: Proprietary Frame M Refer to the Billing Procedures for Proprietary Lei		ne Orders.
Sync III 5/9/13 (Hoya)	Digital 1.50 Plastic: Digial Aspheric - Plastic Technical Add-On A	BA TA	
	Digital 1.50 Plastic Polarized: Digial Aspheric - Plastic Polarized - Plastic A Technical Add-On A	BA DA TA	
	Digital 1.50 Plastic Sensity/Sensity Dark: Digial Aspheric - Plastic Photochromic Technical Add-On A	BA PP TA	
	Digital 1.50 Plastic Transitions Signature GE 8 / XTRActive:	N BA	
	Digial Aspheric - Plastic Photochromic Technical Add-On A	PP TA	
	Digital 1.50 Plastic Transitions XTRActive: Digial Aspheric - Polycarbonate Photochromic Technical Add-On A	BD PP TA	
	Digital 1.50 Plastic Transitions Vantage: Digial Aspheric - Plastic Polarized - Plastic A Photochromic	BA DA PP	
	Technical Add-On A	TA	

Digital 1.56 BluTech Indoor:	
Digial Aspheric - Plastic	BA
High Index Plastic 1.53-1.60/Trivex	BB
	MN
Plastic Dyes - Solid Color (Except Pink I & II)	
Technical Add-On A	TA
Digital 1.60 High Index Plastic:	
	BA
Digial Aspheric - Plastic	
High Index Plastic 1.53-1.60/Trivex	BB
Technical Add-On A	TA
Divital 4 CO High Index Blookin Consists	
Digital 1.60 High Index Plastic Sensity:	5.4
Digial Aspheric - Plastic	BA
High Index Plastic 1.53-1.60/Trivex	BB
Photochromic	PP
Technical Add-On A	TA
	17.
Digital 1.60 High Index Plastic Transitions	
XTRActive:	BA
Digial Aspheric - Plastic	BB
	PP
High Index Plastic 1.53-1.60/Trivex	
Photochromic	TA
Technical Add-On A	
Digital 1 67 High Index Plastics	
Digital 1.67 High Index Plastic:	D.4
Digial Aspheric - Plastic	BA
High Index Plastic 1.66/1.67	BH
Technical Add-On A	TA
Digital 1.67 High Index Plastic Sensity:	
Digial Aspheric - Plastic	BA
High Index Plastic 1.66/1.67	BH
	PP
Photochromic	
Technical Add-On A	
Technical Add-Off A	TA
	TA .
Digital 1.67 High Index Plastic Transitions	TA .
Digital 1.67 High Index Plastic Transitions Signature GEN 8:	
Digital 1.67 High Index Plastic Transitions Signature GEN 8: Digial Aspheric - Plastic	ВА
Digital 1.67 High Index Plastic Transitions Signature GEN 8:	
Digital 1.67 High Index Plastic Transitions Signature GEN 8: Digial Aspheric - Plastic High Index Plastic 1.66/1.67	ВА
Digital 1.67 High Index Plastic Transitions Signature GEN 8: Digial Aspheric - Plastic High Index Plastic 1.66/1.67 Photochromic	BA BH PP
Digital 1.67 High Index Plastic Transitions Signature GEN 8: Digial Aspheric - Plastic High Index Plastic 1.66/1.67 Photochromic Technical Add-On A	BA BH
Digital 1.67 High Index Plastic Transitions Signature GEN 8: Digial Aspheric - Plastic High Index Plastic 1.66/1.67 Photochromic Technical Add-On A Digital 1.67 High Index Plastic Polarized:	BA BH PP TA
Digital 1.67 High Index Plastic Transitions Signature GEN 8: Digial Aspheric - Plastic High Index Plastic 1.66/1.67 Photochromic Technical Add-On A	BA BH PP
Digital 1.67 High Index Plastic Transitions Signature GEN 8: Digial Aspheric - Plastic High Index Plastic 1.66/1.67 Photochromic Technical Add-On A Digital 1.67 High Index Plastic Polarized: Digial Aspheric - Plastic	BA BH PP TA
Digital 1.67 High Index Plastic Transitions Signature GEN 8: Digial Aspheric - Plastic High Index Plastic 1.66/1.67 Photochromic Technical Add-On A Digital 1.67 High Index Plastic Polarized: Digial Aspheric - Plastic Polarized - Plastic A	BA BH PP TA BA DA
Digital 1.67 High Index Plastic Transitions Signature GEN 8: Digial Aspheric - Plastic High Index Plastic 1.66/1.67 Photochromic Technical Add-On A Digital 1.67 High Index Plastic Polarized: Digial Aspheric - Plastic Polarized - Plastic A Polarized - High Index Plastic 1.66/1.67	BA BH PP TA BA DA DH
Digital 1.67 High Index Plastic Transitions Signature GEN 8: Digial Aspheric - Plastic High Index Plastic 1.66/1.67 Photochromic Technical Add-On A Digital 1.67 High Index Plastic Polarized: Digial Aspheric - Plastic Polarized - Plastic A	BA BH PP TA BA DA
Digital 1.67 High Index Plastic Transitions Signature GEN 8: Digial Aspheric - Plastic High Index Plastic 1.66/1.67 Photochromic Technical Add-On A Digital 1.67 High Index Plastic Polarized: Digial Aspheric - Plastic Polarized - Plastic A Polarized - High Index Plastic 1.66/1.67 Technical Add-On A	BA BH PP TA BA DA DH
Digital 1.67 High Index Plastic Transitions Signature GEN 8: Digial Aspheric - Plastic High Index Plastic 1.66/1.67 Photochromic Technical Add-On A Digital 1.67 High Index Plastic Polarized: Digial Aspheric - Plastic Polarized - Plastic A Polarized - High Index Plastic 1.66/1.67 Technical Add-On A Digital 1.74 High Index Plastic:	BA BH PP TA BA DA DH TA
Digital 1.67 High Index Plastic Transitions Signature GEN 8: Digial Aspheric - Plastic High Index Plastic 1.66/1.67 Photochromic Technical Add-On A Digital 1.67 High Index Plastic Polarized: Digial Aspheric - Plastic Polarized - Plastic A Polarized - High Index Plastic 1.66/1.67 Technical Add-On A Digital 1.74 High Index Plastic: Digial Aspheric - Plastic	BA BH PP TA BA DA DH TA
Digital 1.67 High Index Plastic Transitions Signature GEN 8: Digial Aspheric - Plastic High Index Plastic 1.66/1.67 Photochromic Technical Add-On A Digital 1.67 High Index Plastic Polarized: Digial Aspheric - Plastic Polarized - Plastic A Polarized - High Index Plastic 1.66/1.67 Technical Add-On A Digital 1.74 High Index Plastic: Digial Aspheric - Plastic High Index Plastic High Index Plastic 1.70 & Above	BA BH PP TA BA DA DH TA
Digital 1.67 High Index Plastic Transitions Signature GEN 8: Digial Aspheric - Plastic High Index Plastic 1.66/1.67 Photochromic Technical Add-On A Digital 1.67 High Index Plastic Polarized: Digial Aspheric - Plastic Polarized - Plastic A Polarized - High Index Plastic 1.66/1.67 Technical Add-On A Digital 1.74 High Index Plastic: Digial Aspheric - Plastic	BA BH PP TA BA DA DH TA
Digital 1.67 High Index Plastic Transitions Signature GEN 8: Digial Aspheric - Plastic High Index Plastic 1.66/1.67 Photochromic Technical Add-On A Digital 1.67 High Index Plastic Polarized: Digial Aspheric - Plastic Polarized - Plastic A Polarized - High Index Plastic 1.66/1.67 Technical Add-On A Digital 1.74 High Index Plastic: Digial Aspheric - Plastic High Index Plastic 1.70 & Above Technical Add-On A	BA BH PP TA BA DA DH TA
Digital 1.67 High Index Plastic Transitions Signature GEN 8: Digial Aspheric - Plastic High Index Plastic 1.66/1.67 Photochromic Technical Add-On A Digital 1.67 High Index Plastic Polarized: Digial Aspheric - Plastic Polarized - Plastic A Polarized - High Index Plastic 1.66/1.67 Technical Add-On A Digital 1.74 High Index Plastic: Digial Aspheric - Plastic High Index Plastic High Index Plastic 1.70 & Above Technical Add-On A Digital Trivex:	BA BH PP TA BA DA DH TA BA BJ TA
Digital 1.67 High Index Plastic Transitions Signature GEN 8: Digial Aspheric - Plastic High Index Plastic 1.66/1.67 Photochromic Technical Add-On A Digital 1.67 High Index Plastic Polarized: Digial Aspheric - Plastic Polarized - Plastic A Polarized - High Index Plastic 1.66/1.67 Technical Add-On A Digital 1.74 High Index Plastic: Digial Aspheric - Plastic High Index Plastic 1.70 & Above Technical Add-On A Digital Trivex: Digial Aspheric - Plastic	BA BH PP TA BA DA DH TA BA BJ TA
Digital 1.67 High Index Plastic Transitions Signature GEN 8: Digial Aspheric - Plastic High Index Plastic 1.66/1.67 Photochromic Technical Add-On A Digital 1.67 High Index Plastic Polarized: Digial Aspheric - Plastic Polarized - Plastic A Polarized - High Index Plastic 1.66/1.67 Technical Add-On A Digital 1.74 High Index Plastic: Digial Aspheric - Plastic High Index Plastic 1.70 & Above Technical Add-On A Digital Trivex: Digial Aspheric - Plastic High Index Plastic 1.53-1.60/Trivex	BA BH PP TA BA DA DH TA BA BJ TA BA BB
Digital 1.67 High Index Plastic Transitions Signature GEN 8: Digial Aspheric - Plastic High Index Plastic 1.66/1.67 Photochromic Technical Add-On A Digital 1.67 High Index Plastic Polarized: Digial Aspheric - Plastic Polarized - Plastic A Polarized - High Index Plastic 1.66/1.67 Technical Add-On A Digital 1.74 High Index Plastic: Digial Aspheric - Plastic High Index Plastic 1.70 & Above Technical Add-On A Digital Trivex: Digial Aspheric - Plastic	BA BH PP TA BA DA DH TA BA BJ TA
Digital 1.67 High Index Plastic Transitions Signature GEN 8: Digial Aspheric - Plastic High Index Plastic 1.66/1.67 Photochromic Technical Add-On A Digital 1.67 High Index Plastic Polarized: Digial Aspheric - Plastic Polarized - Plastic A Polarized - High Index Plastic 1.66/1.67 Technical Add-On A Digital 1.74 High Index Plastic: Digial Aspheric - Plastic High Index Plastic 1.70 & Above Technical Add-On A Digital Trivex: Digial Aspheric - Plastic High Index Plastic 1.53-1.60/Trivex Technical Add-On A	BA BH PP TA BA DA DH TA BA BJ TA BA BB
Digital 1.67 High Index Plastic Transitions Signature GEN 8: Digial Aspheric - Plastic High Index Plastic 1.66/1.67 Photochromic Technical Add-On A Digital 1.67 High Index Plastic Polarized: Digial Aspheric - Plastic Polarized - Plastic A Polarized - High Index Plastic 1.66/1.67 Technical Add-On A Digital 1.74 High Index Plastic: Digial Aspheric - Plastic High Index Plastic 1.70 & Above Technical Add-On A Digital Trivex: Digial Aspheric - Plastic High Index Plastic 1.53-1.60/Trivex Technical Add-On A Digital Trivex Sensity / Sensity Dark:	BA BH PP TA BA DA DH TA BA BJ TA BA BB TA
Digital 1.67 High Index Plastic Transitions Signature GEN 8: Digial Aspheric - Plastic High Index Plastic 1.66/1.67 Photochromic Technical Add-On A Digital 1.67 High Index Plastic Polarized: Digial Aspheric - Plastic Polarized - Plastic A Polarized - High Index Plastic 1.66/1.67 Technical Add-On A Digital 1.74 High Index Plastic: Digial Aspheric - Plastic High Index Plastic 1.70 & Above Technical Add-On A Digital Trivex: Digial Aspheric - Plastic High Index Plastic 1.53-1.60/Trivex Technical Add-On A	BA BH PP TA BA DA DH TA BA BJ TA BA BB TA
Digital 1.67 High Index Plastic Transitions Signature GEN 8: Digial Aspheric - Plastic High Index Plastic 1.66/1.67 Photochromic Technical Add-On A Digital 1.67 High Index Plastic Polarized: Digial Aspheric - Plastic Polarized - Plastic A Polarized - High Index Plastic 1.66/1.67 Technical Add-On A Digital 1.74 High Index Plastic: Digial Aspheric - Plastic High Index Plastic 1.70 & Above Technical Add-On A Digital Trivex: Digial Aspheric - Plastic High Index Plastic 1.53-1.60/Trivex Technical Add-On A Digital Trivex Sensity / Sensity Dark: Digial Aspheric - Plastic	BA BH PP TA BA DA DH TA BA BJ TA BA BB TA
Digital 1.67 High Index Plastic Transitions Signature GEN 8: Digial Aspheric - Plastic High Index Plastic 1.66/1.67 Photochromic Technical Add-On A Digital 1.67 High Index Plastic Polarized: Digial Aspheric - Plastic Polarized - Plastic A Polarized - High Index Plastic 1.66/1.67 Technical Add-On A Digital 1.74 High Index Plastic: Digial Aspheric - Plastic High Index Plastic 1.70 & Above Technical Add-On A Digital Trivex: Digial Aspheric - Plastic High Index Plastic 1.53-1.60/Trivex Technical Add-On A Digital Trivex Sensity / Sensity Dark: Digial Aspheric - Plastic High Index Plastic 1.53-1.60/Trivex	BA BH PP TA BA DA DH TA BA BJ TA BA BB TA
Digital 1.67 High Index Plastic Transitions Signature GEN 8: Digial Aspheric - Plastic High Index Plastic 1.66/1.67 Photochromic Technical Add-On A Digital 1.67 High Index Plastic Polarized: Digial Aspheric - Plastic Polarized - Plastic A Polarized - High Index Plastic 1.66/1.67 Technical Add-On A Digital 1.74 High Index Plastic: Digial Aspheric - Plastic High Index Plastic 1.70 & Above Technical Add-On A Digital Trivex: Digial Aspheric - Plastic High Index Plastic 1.53-1.60/Trivex Technical Add-On A Digital Trivex Sensity / Sensity Dark: Digial Aspheric - Plastic	BA BH PP TA BA DA DH TA BA BJ TA BA BB TA

Name and	
XTRActive: Digial Aspheric - Plastic BA	
High Index Plastic 1.53-1.60/Trivex Photochromic BB PP	
Technical Add-On A TA	
Digital Trivex Transitions Vantage:	
Digial Aspheric - Plastic BA Polarized - Plastic A DA	
High Index Plastic 1.53-1.60/Trivex DB	
Photochromic PP Technical Add-On A TA	
Digital Trivex Polarized:	
Digial Aspheric - Plastic BA Polarized - Plastic A DA	
High Index Plastic 1.53-1.60/Trivex DB	
Technical Add-On A TA	
Digital Polycarbonate: Digial Aspheric - Polycarbonate BD	
Technical Add-On A TA	
Digital Polycarbonate Transitions Signature GEN 8:	
Digial Aspheric - Polycarbonate BD	
Photochromic PP Technical Add-On A TA	
Digital Polycarbonate Sensity:	
Digial Aspheric - Polycarbonate BD	
Photochromic PP Technical Add-On A TA	
Digital Polycarbonate Polarized:	
Digial Aspheric - Polycarbonate BD	
Polarized - Plastic A DA Technical Add-On A TA	
synchrony Access 75, Plastic:	
125 Near Variable Focus - Plastic IA (Carl Zeiss Vision) Polycarbonate:	
Polycarbonate: Near Variable Focus - Plastic	
NVF - Polycarbonate ID	
synchrony Easy Adapt/One 1.50 Plastic: Progressive J—Plastic JA	
(Carl Zeiss Vision) 1.50 Plastic PhotoFusion:	
Progressive J—Plastic JA	
Photochromic PP	
1.50 Plastic Transitions Signature: Progressive J—Plastic JA	
Photochromic PP	
Polycarbonate: Progressive J—Plastic JA	
Progressive J—Plastic JA Polycarbonate JD	
Polycarbonate PhotoFusion:	
Progressive J—Plastic JA Polycarbonate JD	

	D. I I	
	Polycarbonate Transitions Signature:	
	Progressive J—Plastic	JA
	Polycarbonate	JD
	Photochromic	PP
	Polycarbonate Polarized:	
	Progressive J—Plastic	JA
	Polycarbonate	JD
	Polarized	JP
	4 07 High Index Disation	
	1.67 High Index Plastic:	
	Progressive J—Plastic	JA
	High Index Plastic 1.66/1.67	JH
	1.67 High Index Plastic PhotoFusion:	
	1	JA
	Progressive J—Plastic	-
	High Index Plastic 1.66/1.67	JH
	Photochromic	PP
	1.67 High Index Plastic Transitions	
	Signature:	JA
	Progressive J—Plastic	JH
	High Index Plastic 1.66/1.67	
	Photochromic	PP
	1.67 High Index Plastic Polarized:	
	Progressive J—Plastic	JA
		JH
	High Index Plastic 1.66/1.67	
	Polarized	JP
synchrony EasyView/	1.50 Plastic:	
Instinctive (Carl Zeiss	Progressive K—Plastic	KA
•		
Vision)	1.50 Plastic PhotoFusion:	
	Progressive K—Plastic	KA
	Photochromic	PP
	1.50 Plastic Transitions Signature:	
		KA
	Progressive K—Plastic	PP
	Photochromic	PP
	1.50 Plastic Transitions Vantage:	
	Progressive K—Plastic	KA
	Polarized	KP
	Photochromic	PP
	1.50 Plastic Polarized:	
	Progressive K—Plastic	KA
	Polarized	KP
	Polycarbonate:	14.0
	Progressive K—Plastic	KA
	Polycarbonate	KD
	Polycarbonate PhotoFusion:	
	Progressive K—Plastic	KA
		KD
	Polycarbonate	
	Photochromic	PP
	Polycarbonate Transitions Signature /	
	XTRActive:	
		KA
	Progressive K—Plastic	KD
	Polycarbonate	PP
	Photochromic	i F

Polycarbonate Transitions Vantage:	
Progressive K—Plastic	KA
Polycarbonate	KD
	KP
Polarized	
Photochromic	PP
Dalamanhamata Dalamina da	
Polycarbonate Polarized:	
Progressive K—Plastic	KA
Polycarbonate	KD
Polarized	KP
1 Olalized	13
Trivex:	
Progressive K—Plastic	KA
0	
High Index Plastic 1.53-1.60/Trivex	KB
Trivex Transitions Signature:	
	KA
Progressive K—Plastic	
High Index Plastic 1.53-1.60/Trivex	KB
Photochromic	PP
Trivex Polarized:	
Progressive K—Plastic	KA
High Index Plastic 1.53-1.60/Trivex	KB
	KP
Polarized	KP
1.60 High Index Plastic:	
l — — — — — — — — — — — — — — — — — — —	LΑ
Progressive K—Plastic	KA
High Index Plastic 1.66/1.67	KB
4 CO High Index Digetic Dhete Fusion.	
1.60 High Index Plastic PhotoFusion:	
Progressive K—Plastic	KA
High Index Plastic 1.53-1.60/Trivex	KB
Photochromic	PP
Filotochioniic	• •
1.60 High Index Plastic Transitions	
Signature:	
•	KA
Progressive K—Plastic	
High Index Plastic 1.53-1.60/Trivex	KB
Photochromic	PP
1.67 High Index Plastic:	
Progressive K—Plastic	KA
Progressive K—Plastic	KA KH
Progressive K—Plastic High Index Plastic 1.66/1.67	KA KH
High Index Plastic 1.66/1.67	
High Index Plastic 1.66/1.67 1.67 High Index Plastic PhotoFusion:	KH
High Index Plastic 1.66/1.67 1.67 High Index Plastic PhotoFusion: Progressive K—Plastic	KH KA
High Index Plastic 1.66/1.67 1.67 High Index Plastic PhotoFusion:	KH KA KH
High Index Plastic 1.66/1.67 1.67 High Index Plastic PhotoFusion: Progressive K—Plastic	KH KA
High Index Plastic 1.66/1.67 1.67 High Index Plastic PhotoFusion: Progressive K—Plastic High Index Plastic 1.66/1.67 Photochromic	KH KA KH
High Index Plastic 1.66/1.67 1.67 High Index Plastic PhotoFusion: Progressive K—Plastic High Index Plastic 1.66/1.67	KH KA KH
High Index Plastic 1.66/1.67 1.67 High Index Plastic PhotoFusion: Progressive K—Plastic High Index Plastic 1.66/1.67 Photochromic 1.67 High Index Plastic Transitions	KH KA KH
High Index Plastic 1.66/1.67 1.67 High Index Plastic PhotoFusion: Progressive K—Plastic High Index Plastic 1.66/1.67 Photochromic 1.67 High Index Plastic Transitions Signature / XTRActive:	KH KA KH PP
High Index Plastic 1.66/1.67 1.67 High Index Plastic PhotoFusion: Progressive K—Plastic High Index Plastic 1.66/1.67 Photochromic 1.67 High Index Plastic Transitions Signature / XTRActive: Progressive K—Plastic	KH KA KH PP
High Index Plastic 1.66/1.67 1.67 High Index Plastic PhotoFusion: Progressive K—Plastic High Index Plastic 1.66/1.67 Photochromic 1.67 High Index Plastic Transitions Signature / XTRActive: Progressive K—Plastic High Index Plastic 1.66/1.67	KH KA KH PP KA KH
High Index Plastic 1.66/1.67 1.67 High Index Plastic PhotoFusion: Progressive K—Plastic High Index Plastic 1.66/1.67 Photochromic 1.67 High Index Plastic Transitions Signature / XTRActive: Progressive K—Plastic	KH KA KH PP
High Index Plastic 1.66/1.67 1.67 High Index Plastic PhotoFusion: Progressive K—Plastic High Index Plastic 1.66/1.67 Photochromic 1.67 High Index Plastic Transitions Signature / XTRActive: Progressive K—Plastic High Index Plastic 1.66/1.67 Photochromic	KH KA KH PP KA KH
High Index Plastic 1.66/1.67 1.67 High Index Plastic PhotoFusion: Progressive K—Plastic High Index Plastic 1.66/1.67 Photochromic 1.67 High Index Plastic Transitions Signature / XTRActive: Progressive K—Plastic High Index Plastic 1.66/1.67 Photochromic 1.67 High Index Plastic Polarized:	KH KA KH PP KA KH PP
High Index Plastic 1.66/1.67 1.67 High Index Plastic PhotoFusion: Progressive K—Plastic High Index Plastic 1.66/1.67 Photochromic 1.67 High Index Plastic Transitions Signature / XTRActive: Progressive K—Plastic High Index Plastic 1.66/1.67 Photochromic	KH KA KH PP KA KH
High Index Plastic 1.66/1.67 1.67 High Index Plastic PhotoFusion: Progressive K—Plastic High Index Plastic 1.66/1.67 Photochromic 1.67 High Index Plastic Transitions Signature / XTRActive: Progressive K—Plastic High Index Plastic 1.66/1.67 Photochromic 1.67 High Index Plastic Polarized: Progressive K—Plastic	KH KA KH PP KA KH PP
High Index Plastic 1.66/1.67 1.67 High Index Plastic PhotoFusion: Progressive K—Plastic High Index Plastic 1.66/1.67 Photochromic 1.67 High Index Plastic Transitions Signature / XTRActive: Progressive K—Plastic High Index Plastic 1.66/1.67 Photochromic 1.67 High Index Plastic Polarized: Progressive K—Plastic High Index Plastic 1.66/1.67	KA KH PP KA KH PP
High Index Plastic 1.66/1.67 1.67 High Index Plastic PhotoFusion: Progressive K—Plastic High Index Plastic 1.66/1.67 Photochromic 1.67 High Index Plastic Transitions Signature / XTRActive: Progressive K—Plastic High Index Plastic 1.66/1.67 Photochromic 1.67 High Index Plastic Polarized: Progressive K—Plastic	KA KH PP KA KH PP
High Index Plastic 1.66/1.67 1.67 High Index Plastic PhotoFusion: Progressive K—Plastic High Index Plastic 1.66/1.67 Photochromic 1.67 High Index Plastic Transitions Signature / XTRActive: Progressive K—Plastic High Index Plastic 1.66/1.67 Photochromic 1.67 High Index Plastic Polarized: Progressive K—Plastic High Index Plastic High Index Plastic High Index Plastic	KA KH PP KA KH PP KA KH PP
High Index Plastic 1.66/1.67 1.67 High Index Plastic PhotoFusion: Progressive K—Plastic High Index Plastic 1.66/1.67 Photochromic 1.67 High Index Plastic Transitions Signature / XTRActive: Progressive K—Plastic High Index Plastic 1.66/1.67 Photochromic 1.67 High Index Plastic Polarized: Progressive K—Plastic High Index Plastic 1.66/1.67 Polarized 1.74 High Index Plastic w/HMCX:	KA KH PP KA KH PP KA KH PP KA KH PP
High Index Plastic 1.66/1.67 1.67 High Index Plastic PhotoFusion: Progressive K—Plastic High Index Plastic 1.66/1.67 Photochromic 1.67 High Index Plastic Transitions Signature / XTRActive: Progressive K—Plastic High Index Plastic 1.66/1.67 Photochromic 1.67 High Index Plastic Polarized: Progressive K—Plastic High Index Plastic 1.66/1.67 Polarized 1.74 High Index Plastic w/HMCX: Progressive K—Plastic	KA KH PP KA KH PP KA KH PP KA KH KP
High Index Plastic 1.66/1.67 1.67 High Index Plastic PhotoFusion: Progressive K—Plastic High Index Plastic 1.66/1.67 Photochromic 1.67 High Index Plastic Transitions Signature / XTRActive: Progressive K—Plastic High Index Plastic 1.66/1.67 Photochromic 1.67 High Index Plastic Polarized: Progressive K—Plastic High Index Plastic 1.66/1.67 Polarized 1.74 High Index Plastic w/HMCX: Progressive K—Plastic High Index Plastic 1.70 & Above	KA KH PP KA KH PP KA KH PP KA KH KP
High Index Plastic 1.66/1.67 1.67 High Index Plastic PhotoFusion: Progressive K—Plastic High Index Plastic 1.66/1.67 Photochromic 1.67 High Index Plastic Transitions Signature / XTRActive: Progressive K—Plastic High Index Plastic 1.66/1.67 Photochromic 1.67 High Index Plastic Polarized: Progressive K—Plastic High Index Plastic 1.66/1.67 Polarized 1.74 High Index Plastic w/HMCX: Progressive K—Plastic	KA KH PP KA KH PP KA KH PP KA KH KP

	Trivex Polarized Photochromic:		1
		KA	
	Progressive K—Plastic		
	High Index Plastic 1.53-1.60/Trivex	KB	
	Polarized	KP	
	Photochromic	PP	
overshamy LIDC CV	Digital 1 50 Plactice		LC
synchrony HDC SV	Digital 1.50 Plastic:	D.4	LC
(Carl Zeiss Vision)	Digial Aspheric - Plastic	BA	
	Digital 1.50 Plastic PhotoFusion:		LC
	Digial Aspheric - Plastic	BA	
	Photochromic	PP	
		11	
	Digital 1.50 Plastic Transitions Signature:		LC
	Digial Aspheric - Plastic	BA	
	Photochromic	PP	
	Digital 4 50 Plactic Transitions Vantage		1.0
	Digital 1.50 Plastic Transitions Vantage:	D.4	LC
	Digial Aspheric - Plastic	BA	
	Polarized - Plastic A	DA	
	Photochromic	PP	
	Digital 1.50 Plastic Polarized:		LC
		DΛ	LO
	Digial Aspheric - Plastic	BA	
	Polarized - Plastic A	DA	
	Digital Trivex:		LC
	Digial Aspheric - Plastic	BA	
	High Index Plastic 1.53-1.60/Trivex	BB	
		ъъ	
	Digital Trivex Polarized:		LC
	Digial Aspheric - Plastic	BA	
	Polarized - Plastic A	DA	
	High Index Plastic 1.53-1.60/Trivex	DB	
	Digital Trivex Photochromic:		LC
	Digial Aspheric - Plastic	BA	
	High Index Plastic 1.53-1.60/Trivex	BB	
	Photochromic	PP	
	Digital Trivex Polarized Photochromic:		LC
	Digial Aspheric - Plastic	BA	
	Polarized - Plastic A	DA	
	High Index Plastic 1.53-1.60/Trivex	DB	
		PP	
	Photochromic	· ·	
	Digital Polycarbonate:		LC
	Digial Aspheric - Polycarbonate	BD	
		-	1.0
	Digital Polycarbonate PhotoFusion:	D.D.	LC
	Digial Aspheric - Polycarbonate	BD	
	Photochromic	PP	
	Digital Polycarbonate Transitions /		LC
	XTRActive:		
		DD	
	Digial Aspheric - Polycarbonate	BD	
	Photochromic	PP	
	Digital Polycarbonate Transitions Vantage:		LC
	Digial Aspheric - Polycarbonate		
	Polarized - Plastic A		
		BD	
	Photochromic	DA	
		PP	

	Digital Polycarbonate Polarized:		LC
	Digial Aspheric - Polycarbonate	BD	20
	Polarized - Plastic A	DA	
	Digital 1.60 High Index Plastic:		LC
	Digial Aspheric - Plastic	BA	LO
	High Index Plastic 1.53-1.60/Trivex	BB	
	Digital 1.60 High Index Plastic		LC
	PhotoFusion:		LC
	Digial Aspheric - Plastic	BA	
	High Index Plastic 1.53-1.60/Trivex	BB	
	Photochromic	PP	
	Digital 1.60 High Index Plastic Transitions		LC
	Signature:	D.4	
	Digial Aspheric - Plastic	BA	
	High Index Plastic 1.53-1.60/Trivex	BB PP	
	Photochromic	FF	
	Digital 1.67 High Index Plastic:	D.4	LC
	Digial Aspheric - Plastic	BA	
	High Index Plastic 1.66/1.67	ВН	
	Digital 1.67 High Index Plastic Photochromic:		LC
	Digial Aspheric - Plastic	BA	
	High Index Plastic 1.66/1.67	BH	
	Photochromic	PP	
	Digital 1.67 High Index Plastic Transitions		LC
	Signature / XTRActive:	DA	
	Digial Aspheric - Plastic	BA BH	
	High Index Plastic 1.66/1.67 Photochromic	PP	
			LC
	Digital 1.67 High Index Plastic Polarized:	ВА	LC
	Digial Aspheric - Plastic Polarized - Plastic A	DA	
	Polarized - Flastic A Polarized - High Index Plastic 1.66/1.67	DH	
	Digital 1.74 High Index Plastic w/ Lab Choice	= • •	
	AR Category D:		
	Digial Aspheric - Plastic High Index	ВА	
	High Index Plastic 1.70 & Above	BJ	
	Anti-Reflective Coating D	QV	
synchrony	1.50 Plastic:		
Performance HD 13,	Progressive F—Plastic	FA	
15, 17, 19	1.50 Plastic PhotoFusion:		
(Carl Zeiss Vision)	Progressive F—Plastic	FA	
	Photochromic	PP	
	1.50 Plastic Transitions Signature:		
	Progressive F—Plastic	FA	
	Photochromic	PP	
	1.50 Plastic Transitions Vantage:		
	Progressive F—Plastic	FA	
1			
	Polarized Photochromic	FP PP	

1.50 Plastic Polarized:	
	FA
Progressive F—Plastic	FP
Polarized	ГГ
Polycarbonate:	
Progressive F—Plastic	FA
Polycarbonate	FD
Polycarbonate PhotoFusion:	
	FA
Progressive F—Plastic	FD
Polycarbonate	PP
Photochromic	FF
Polycarbonate Transitions Signature /	
XTRActive:	
Progressive F—Plastic	FA
Polycarbonate	FD
Photochromic	PP
Polycarbonate Transitions Vantage:	FA
Progressive F—Plastic	
Polycarbonate	FD
Polarized	FP
Photochromic	PP
Polycarbonate Polarized:	
Progressive F—Plastic	FA
Polycarbonate	FD
Polarized	FP
Trivex:	ΕΛ.
Progressive F—Plastic	FA
High Index Plastic 1.53-1.60/Trivex	FB
Trivex Transitions Signature:	
Progressive F—Plastic	FA
High Index Plastic 1.53-1.60/Trivex	FB
Photochromic	PP
Trivex Polarized:	
	FA
Progressive F—Plastic	FB
High Index Plastic 1.53-1.60/Trivex	FP
Polarized	ГГ
1.60 High Index Plastic:	
Progressive F—Plastic	FA
High Index Plastic 1.66/1.67	FB
1.60 High Index Plastic PhotoFusion:	
Progressive F—Plastic	FA
	FB
High Index Plastic 1.53-1.60/Trivex Photochromic	PP
	1 1
1.60 High Index Plastic Transitions	
Signature:	FA
Progressive F—Plastic	FB
High Index Plastic 1.53-1.60/Trivex	PP
Photochromic	
1.67 High Index Plastic:	E^
Progressive F—Plastic	FA
High Index Plastic 1.66/1.67	FH

	T	
	1.67 High Index Plastic PhotoFusion:	
	Progressive F—Plastic	FA
	High Index Plastic 1.66/1.67	FH
	Photochromic	PP
	1.67 High Index Plastic Transitions	
	Signature / XTRActive:	
		FA
	Progressive F—Plastic	FH
	High Index Plastic 1.66/1.67	PP
	Photochromic	ГГ
	1.67 High Index Plastic Polarized:	
	Progressive F—Plastic	FA
	High Index Plastic 1.66/1.67	FH
	Polarized	FP
	1.74 High Index Plastic w/HMCX:	FA
	Progressive F—Plastic	
	High Index Plastic 1.70 & Above	FJ OV
	Anti-Reflective Coating D	QV
synchrony	1.50 Plastic:	
Performance HDV	Progressive O—Plastic	OA
(Carl Zeiss Vision)	1.50 Plastic PhotoFusion:	
(Gail Zoloo Viololi)		OA
	Progressive O—Plastic Photochromic	PP
	1.50 Plastic Transitions Signature:	
	Progressive O—Plastic	OA
	Photochromic	PP
	1.50 Plastic Transitions Vantage:	
	Progressive O—Plastic	OA
	Polarized	OP
		PP
	Photochromic	ГГ
	1.50 Plastic Polarized:	
	Progressive O—Plastic	OA
	Polarized	OP
	Polycarbonate:	
	Progressive O—Plastic	OA
	Polycarbonate	OD
	-	
	Polycarbonate PhotoFusion:	
	Progressive O—Plastic	OA
	Polycarbonate	OD
	Photochromic	PP
	Polycarbonate Transitions Signature /	
	XTRActive:	
	Progressive O—Plastic	OA
		OD
	Polycarbonate	PP
	Photochromic	
	Polycarbonate Transitions Vantage:	
	Progressive O—Plastic	OA
	Polycarbonate	OD
	Polarized	OP
	Photochromic	PP

	Dolyoorhonata Balarizada	
	Polycarbonate Polarized:	04
	Progressive O—Plastic	OA
	Polycarbonate	OD
	Polarized	OP
	Trivex:	
	Progressive O—Plastic	OA
		OB
	High Index Plastic 1.53-1.60/Trivex	ОВ
	Trivex Transitions Signature:	
	Progressive O—Plastic	OA
	High Index Plastic 1.53-1.60/Trivex	ОВ
	Photochromic	PP
	Trivex Polarized:	
	Progressive O—Plastic	OA
	High Index Plastic 1.53-1.60/Trivex	ОВ
	1 =	OP
	Polarized	OF
	1.60 High Index Plastic:	
	Progressive O—Plastic	OA
	High Index Plastic 1.66/1.67	OB
	1.60 High Index Plastic PhotoFusion:	
	Progressive O—Plastic	OA
	High Index Plastic 1.53-1.60/Trivex	ОВ
	Photochromic	PP
	1.60 High Index Plastic Transitions	
	Signature:	OA
	Progressive O—Plastic	ОВ
		PP
	High Index Plastic 1.53-1.60/Trivex	
	Photochromic	
	1.67 High Index Plastic:	
	Progressive O—Plastic	OA
	High Index Plastic 1.66/1.67	OH
	1.67 High Index Plastic PhotoFusion:	
	Progressive O—Plastic	
	1 1091000110 0 1 140410	OA
		OA OH
	High Index Plastic 1.66/1.67	OH
	High Index Plastic 1.66/1.67 Photochromic	
	High Index Plastic 1.66/1.67 Photochromic 1.67 High Index Plastic Transitions	OH
	High Index Plastic 1.66/1.67 Photochromic 1.67 High Index Plastic Transitions	OH PP
	High Index Plastic 1.66/1.67 Photochromic 1.67 High Index Plastic Transitions Signature / XTRActive:	OH
	High Index Plastic 1.66/1.67 Photochromic 1.67 High Index Plastic Transitions Signature / XTRActive: Progressive O—Plastic	OH PP
	High Index Plastic 1.66/1.67 Photochromic 1.67 High Index Plastic Transitions Signature / XTRActive: Progressive O—Plastic High Index Plastic 1.66/1.67	OH PP OA OH
	High Index Plastic 1.66/1.67 Photochromic 1.67 High Index Plastic Transitions Signature / XTRActive: Progressive O—Plastic High Index Plastic 1.66/1.67 Photochromic	OH PP OA
	High Index Plastic 1.66/1.67 Photochromic 1.67 High Index Plastic Transitions Signature / XTRActive: Progressive O—Plastic High Index Plastic 1.66/1.67	OH PP OA OH
	High Index Plastic 1.66/1.67 Photochromic 1.67 High Index Plastic Transitions Signature / XTRActive: Progressive O—Plastic High Index Plastic 1.66/1.67 Photochromic 1.67 High Index Plastic Polarized:	OH PP OA OH
	High Index Plastic 1.66/1.67 Photochromic 1.67 High Index Plastic Transitions Signature / XTRActive: Progressive O—Plastic High Index Plastic 1.66/1.67 Photochromic 1.67 High Index Plastic Polarized: Progressive O—Plastic	OH PP OA OH PP
	High Index Plastic 1.66/1.67 Photochromic 1.67 High Index Plastic Transitions Signature / XTRActive: Progressive O—Plastic High Index Plastic 1.66/1.67 Photochromic 1.67 High Index Plastic Polarized: Progressive O—Plastic High Index Plastic 1.66/1.67	OH PP OA OH PP
	High Index Plastic 1.66/1.67 Photochromic 1.67 High Index Plastic Transitions Signature / XTRActive: Progressive O—Plastic High Index Plastic 1.66/1.67 Photochromic 1.67 High Index Plastic Polarized: Progressive O—Plastic High Index Plastic 1.66/1.67 Polarized	OH PP OA OH PP
	High Index Plastic 1.66/1.67 Photochromic 1.67 High Index Plastic Transitions Signature / XTRActive: Progressive O—Plastic High Index Plastic 1.66/1.67 Photochromic 1.67 High Index Plastic Polarized: Progressive O—Plastic High Index Plastic 1.66/1.67 Polarized 1.74 High Index Plastic w/HMCX:	OH PP OA OH PP OA OH OP
	High Index Plastic 1.66/1.67 Photochromic 1.67 High Index Plastic Transitions Signature / XTRActive: Progressive O—Plastic High Index Plastic 1.66/1.67 Photochromic 1.67 High Index Plastic Polarized: Progressive O—Plastic High Index Plastic 1.66/1.67 Polarized	OH PP OA OH PP
	High Index Plastic 1.66/1.67 Photochromic 1.67 High Index Plastic Transitions Signature / XTRActive: Progressive O—Plastic High Index Plastic 1.66/1.67 Photochromic 1.67 High Index Plastic Polarized: Progressive O—Plastic High Index Plastic 1.66/1.67 Polarized 1.74 High Index Plastic w/HMCX: Progressive O—Plastic	OH PP OA OH PP OA OH OP
	High Index Plastic 1.66/1.67 Photochromic 1.67 High Index Plastic Transitions Signature / XTRActive: Progressive O—Plastic High Index Plastic 1.66/1.67 Photochromic 1.67 High Index Plastic Polarized: Progressive O—Plastic High Index Plastic 1.66/1.67 Polarized 1.74 High Index Plastic w/HMCX: Progressive O—Plastic High Index Plastic 1.70 & Above	OH PP OA OH PP OA OH OP OA
	High Index Plastic 1.66/1.67 Photochromic 1.67 High Index Plastic Transitions Signature / XTRActive: Progressive O—Plastic High Index Plastic 1.66/1.67 Photochromic 1.67 High Index Plastic Polarized: Progressive O—Plastic High Index Plastic 1.66/1.67 Polarized 1.74 High Index Plastic w/HMCX: Progressive O—Plastic	OH PP OA OH PP OA OH OP
Т	High Index Plastic 1.66/1.67 Photochromic 1.67 High Index Plastic Transitions Signature / XTRActive: Progressive O—Plastic High Index Plastic 1.66/1.67 Photochromic 1.67 High Index Plastic Polarized: Progressive O—Plastic High Index Plastic 1.66/1.67 Polarized 1.74 High Index Plastic w/HMCX: Progressive O—Plastic High Index Plastic 1.70 & Above	OH PP OA OH PP OA OH OP OA
Т	High Index Plastic 1.66/1.67 Photochromic 1.67 High Index Plastic Transitions Signature / XTRActive: Progressive O—Plastic High Index Plastic 1.66/1.67 Photochromic 1.67 High Index Plastic Polarized: Progressive O—Plastic High Index Plastic 1.66/1.67 Polarized 1.74 High Index Plastic w/HMCX: Progressive O—Plastic High Index Plastic 1.70 & Above	OH PP OA OH PP OA OH OP OA
T	High Index Plastic 1.66/1.67 Photochromic 1.67 High Index Plastic Transitions Signature / XTRActive: Progressive O—Plastic High Index Plastic 1.66/1.67 Photochromic 1.67 High Index Plastic Polarized: Progressive O—Plastic High Index Plastic 1.66/1.67 Polarized 1.74 High Index Plastic w/HMCX: Progressive O—Plastic High Index Plastic 1.70 & Above Anti-Reflective Coating D	OH PP OA OH PP OA OH OP OA

TACT DKS 40/60	1.50 Plastic Transitions Signature GEN 8:		
TACT BKS 40/60	Near Variable Focus - Plastic	IA	
(Hoya)	Photochromic	PP	
	1.50 Plastic Sensity:		
	Near Variable Focus - Plastic	IA	
	Photochromic	PP	
	1.56 BluTech Indoor:		
	Near Variable Focus - Plastic	IA	
	NVF - High Index Plastic 1.53-1.60/Trivex	ΙΒ	
	Plastic Dyes - Solid Color (Except Pink I & II)	MN	
	1.60 High Index Plastic:		
	Near Variable Focus - Plastic	IA	
	NVF - High Index Plastic 1.53-1.60/Trivex	IB	
	1.60 High Index Plastic Sensity:		
	Near Variable Focus - Plastic	IA	
	NVF - High Index Plastic 1.53-1.60/Trivex	ΙΒ	
	Photochromic – Plastic B	PP	
	1.67 High Index Plastic Transitions		
	Signature GEN 8:		
	Near Variable Focus - Plastic	IA	
	NVF - High Index Plastic 1.66/1.67	II	
	Photochromic	PP	
	1.67 High Index Plastic Sensity:		
	Near Variable Focus - Plastic	IA	
	NVF - High Index Plastic 1.66/1.67	II	
	Photochromic	PP	
	Polycarbonate:		
	Near Variable Focus - Plastic	IA	
	NVF - Polycarbonate	ID	
	Polycarbonate Transitions Signature GEN 8:		
	Near Variable Focus - Plastic	IA	
	NVF - Polycarbonate	ID	
	Photochromic – Plastic B	PP	
	Polycarbonate Sensity:		
	Near Variable Focus - Plastic	IA	
	NVF - Polycarbonate	ID	
	Photochromic – Plastic B	PP	
	Trivex:		
	Near Variable Focus - Plastic	IA	
	NVF - High Index Plastic 1.53-1.60/Trivex	IB	
	Trivex Sensity Dark:	IA	
	Near Variable Focus - Plastic	IA IB	
	NVF - High Index Plastic 1.53-1.60/Trivex Photochromic – Plastic B	IB PP	
TD2 (Faciles)			1.0
TD2 (Essilor)	Scratch Resistant Coating B+	QS	LC
TechShield (VSP)	Anti-Reflective Coating B	QN	
TechShield UVR	Anti-Reflective Coating B	QN	
(VSP)	UV Protection - Backside	BV	
	•		

TechShield Blue UVR (VSP)	Anti-Reflective Coating D UV Protection - Backside	QV BV	
TechShield Elite (VSP)	Anti-Reflective Coating D	QV	
TechShield Elite UVR (VSP)	Anti-Reflective Coating D UV Protection - Backside	QV BV	
TechShield Plus (VSP)	Anti-Reflective Coating C	QT	
TechShield Plus UVR (VSP)	Anti-Reflective Coating C UV Protection - Backside	QT BV	
Tegra (Vision-Ease)	Aspheric Polycarbonate: Polycarbonate	AD	LC
Therminon (Blue Tint)	Glass Tints Solid	MR	LC
Thin & Dark (Vision- Ease)	Photochromic—Glass	PM	
Thindex (Vision-Ease)	1.70 High Index Plastic Aspheric: High Index Plastic 1.70 & Above	AJ	LC
Thin-N-Lite Lenses (Essilor)	1.60 High Index Plastic Spherical: High Index Plastic 1.53-1.60/Trivex	AB	LC
	1.60 High Index Plastic Aspheric: High Index Plastic 1.53-1.60/Trivex	AB	LC
	1.67 High Index Plastic Spherical: High Index Plastic 1.66/1.67	АН	LC
	1.67 High Index Plastic Aspheric: High Index Plastic 1.66/1.67	АН	LC
	1.74 High Index Plastic Aspheric w/applicable AR:		LC
	High Index Plastic 1.70 & Above	AJ	
	Crizal Alize UV or Crizal Avance UV		
Transdura (Select Optical)	Anti-Reflective Coating C	QT	LC
Trilogy (Younger)	Aspheric/Spherical Single Vision Trivex: High Index Plastic 1.53-1.60/Trivex	AB	LC
	FT28 Trivex Spherical: High Index Plastic 1.53-1.60/Trivex	AB	LC
	FT28 Trivex Spherical Transitions Signature: High Index Plastic 1.53-1.60/Trivex Photochromic	AB PP	LC
Transitions Signature	Photochromic	PP	
Photochromic (Transitions)	Note: Transitions is available in many lens styles. to the specific lens brand name for the appropriate enhancement code(s).		
	Photochromic Polarized - Plastic A	PP DA	

Transitions Vantage Photochromic (Transitions)	Note: Transitions is available in many lens styl to the specific lens brand name for the appropre enhancement code(s). When available on progressive code, deprogressive category, should be used in place	riate lens gressive lenses, pendent on	
Transitions	XTRActive Photochromic:		
XTRActive	Photochromic	PP	
Photochromic	XTRActive Photochromic w/ Mirror*:		LC
(Transitions)	Photochromic Ski Type Coating	PP QR	
	Or		
	Mirror Coating	QP	
	*Mirrors are not branded for VSP orders and a an unbranded or lab choice selection. The doc request a specific brand or product for these o	tor should not	
TruClear/TruClear HD (Essilor)	Unavailable*		
U	<u></u>		
Ultimate B 14, 15, 16,	1.50 Plastic:	1.4.4	CM
17, 18, 19, 20	Progressive K—Plastic	KA	
(IOT)	1.50 Plastic sunsync:		CM
	Progressive K—Plastic Photochromic	KA PP	
	1.50 Plastic Polarized:		CM
	Progressive K—Plastic	KA	
	Polarized	KP	
	1.50 Plastic Transitions Signature GEN XTRActive:		СМ
	Progressive K—Plastic	KA	
	Photochromic	PP	
	1.50 Plastic Transitions DriveWear / Vantage:		СМ
	Progressive K—Plastic	KA	
	Polarized	KP	
	Photochromic	PP	
	1.56 Mid Index Plastic:		CM
	Progressive K—Plastic	KA	
	High Index Plastic 1.53-1.60/Trivex	KB	
	1.56 Mid Index Plastic Polarized:	17.4	CM
	Progressive K—Plastic	KA KB	
	High Index Plastic 1.53-1.60/Trivex Polarized	KP	
	1.56 Mid Index Plastic Transitions		CM
	Signature:		Olvi
	Progressive K—Plastic	KA	
	High Index Plastic 1.53-1.60/Trivex	KB	
	Photochromic	PP	

1.56 BluTech Indoor:		CM
Progressive K—Plastic	KA	• • • • • • • • • • • • • • • • • • • •
High Index Plastic 1.53-1.60/Trivex	KB	
Plastic Dyes - Solid Color (Except Pink I & II)	MN	
		CM
1.56 BluTech Outoor:	KA	CIVI
Progressive K—Plastic		
High Index Plastic 1.53-1.60/Trivex	KB	
Polarized	KP	
Plastic Dyes - Solid Color (Except Pink I & II)	MN	
1.60 High Index Plastic:		CM
Progressive K—Plastic	KA	
High Index Plastic 1.53-1.60/Trivex	KB	
1.60 High Index Plastic Polarized:		CM
Progressive K—Plastic	KA	
High Index Plastic 1.53-1.60/Trivex	KB	
Polarized	KP	
1.60 High Index Plastic sunsync:		СМ
Progressive K—Plastic	KA	Civi
	KB	
High Index Plastic 1.53-1.60/Trivex Photochromic	PP	
1.60 High Index Plastic Transitions	17.0	СМ
Signature:	KA	
Progressive K—Plastic	KB	
High Index Plastic 1.53-1.60/Trivex	PP	
Photochromic		
1.67 High Index Plastic:		СМ
Progressive K—Plastic	KA	
High Index Plastic 1.66/1.67	KH	
1.67 High Index Plastic Polarized:		СМ
Progressive K—Plastic	KA	
High Index Plastic 1.66/1.67	KH	
Polarized	KP	
		CM
1.67 High Index Plastic Transitions		CIVI
Signature GEN 8 / XTRActive:	KA	
Progressive K—Plastic	KH	
High Index Plastic 1.66/1.67		
Photochromic	PP	
1.70 High Index Plastic:		СМ
Progressive K—Plastic	KA	
High Index Plastic 1.70 & Above	KJ	
3		СМ
1 70 High Index Plastic Transitions		0
1.70 High Index Plastic Transitions		
Signature:	KA	
Signature: Progressive K—Plastic	KA KJ	
Signature: Progressive K—Plastic High Index Plastic 1.70 & Above	KJ	
Signature: Progressive K—Plastic High Index Plastic 1.70 & Above Photochromic		
Signature: Progressive K—Plastic High Index Plastic 1.70 & Above Photochromic 1.74 High Index Plastic:	KJ PP	СМ
Signature: Progressive K—Plastic High Index Plastic 1.70 & Above Photochromic	KJ	СМ

1.74 High Index Plastic Transitions		СМ
Signature:		
Progressive K—Plastic	KA	
High Index Plastic 1.70 & Above	KJ	
Photochromic	PP	
Polycarbonate:		СМ
Progressive K—Plastic	KA	
Polycarbonate	KD	
Polycarbonate Polarized:		СМ
Progressive K—Plastic	KA	
Polycarbonate	KD	
Polarized	KP	
Polycarbonate sunsync:		СМ
Progressive K—Plastic	KA	
Polycarbonate	KD	
Photochromic	PP	
Polycarbonate Transitions Signature GEN		СМ
8 / XTRActive:		····
Progressive K—Plastic	KA	
Polycarbonate	KD	
Photochromic	PP	
Polycarbonate Transitions DriveWear /		СМ
Vantage:		OIVI
Progressive K—Plastic	KA	
Polycarbonate	KD	
Polarized	KP	
Photochromic	PP	
Polycarbonate BluTech Indoor w/Lab Choice		СМ
AR Category D:		J
Progressive K—Plastic	KA	
Polycarbonate	KD	
Plastic Dyes - Solid Color (Except Pink I & II)	MN	
Anti-Reflective Coating D	QV	
Polycarbonate BluTech Outdoor w/Lab Choice		СМ
AR Category D:		
Progressive K—Plastic	KA	
Polycarbonate	KD	
Polarized	KP	
Plastic Dyes - Solid Color (Except Pink I & II)	MN	
Anti-Reflective Coating D	QV	
Trivex:		СМ
Progressive K—Plastic	KA	
High Index Plastic 1.53-1.60/Trivex	KB	
Trivex Polarized:		СМ
Progressive K—Plastic	KA	-···
High Index Plastic 1.53-1.60/Trivex	KB	
Polarized	KP	
		СМ
Trivex sunsync:	KA	Civi
Progressive K—Plastic	KA KB	
High Index Plastic 1.53-1.60/Trivex	PP	
Photochromic	1.1	

	Trivey Transitions Cimptum / VTD Active		CM
	Trivex Transitions Signature / XTRActive:	KA	CIVI
	Progressive K—Plastic	KB	
	High Index Plastic 1.53-1.60/Trivex	PP	
	Photochromic	PP .	
	Trivex Transitions Vantage:		CM
	Progressive K—Plastic	KA	
	High Index Plastic 1.53-1.60/Trivex	KB	
	Polarized	KP	
	Photochromic	PP	
Ultra (Walman Optical)	Anti-Reflective Coating C	QT	LC
Ultrathin 1.66 AR	1.67 High Index Plastic Aspheric:		LC
(Pentax)	High Index Plastic 1.66/1.67	AH	20
(Ferilax)	Anti-Reflective Coating A	QM	
Ultra Polylite	Polycarbonate	AD	LC
(Columbian Bifocal)	High Luster Edge Polish	SP	
Ultra Ray Coating	Ski Type Coating	QR	LC
(North American Coating	,,,		
Co.)			
· · · · · · · · · · · · · · · · · · ·	0 11 5 11 10 11 5		
UNITY HC (VSP)	Scratch Resistant Coating B	QS	
UNITY PLx	1.50 Plastic:		
		FA	
13/15/17/19	Progressive F—Plastic	ГА	
(VSP)	1.50 Plastic sunsync / sunsync Drive XT /		
	sunsync Elite / sunsync Elite XT:		
	Progressive F—Plastic	FA	
	Photochromic	PP	
	1.50 Plastic PhotoFusion:	Ε.	
	Progressive F—Plastic	FA	
	Photochromic	PP	
	1.50 Plastic Polarized:	·	
	Progressive F—Plastic	FA	
	Polarized	FP	
	1.50 Plastic Transitions Signature GEN 8 /		
	XTRActive:	ΕΛ	
	Progressive F—Plastic	FA	
	Photochromic	PP	
	1.50 Plastic Transitions DriveWear /		
	Vantage:		
	Progressive F—Plastic	FA	
	Polarized	FP	
	Photochromic	PP	
		• •	
	1.50 Plastic Sensity:		
	Progressive F—Plastic	FA	
	Photochromic	PP	
	1.56 BluTech Indoor:		
	Progressive F—Plastic	FA	
	High Index Plastic 1.53-1.60/Trivex	FB	
	Plastic Dyes - Solid Color (Except Pink I & II)	MN	
	· · · · · · · · · · · · · · · · · · ·		

4 FO Districts Out a sec	
1.56 BluTech Outoor:	
Progressive F—Plastic	FA
High Index Plastic 1.53-1.60/Trivex	FB
Polarized	FP
	MN
Plastic Dyes - Solid Color (Except Pink I & II)	IVIIN
1.60 High Index Plastic:	
Progressive F—Plastic	FA
High Index Plastic 1.53-1.60/Trivex	FB
Trigit fridex Flastic 1.55-1.00/Trivex	1 0
1.60 High Index Plastic Polarized:	
Progressive F—Plastic	FA
High Index Plastic 1.53-1.60/Trivex	FB
•	FP
Polarized	ГГ
1.60 High Index Plastic Transitions	
Signature:	
	FA
Progressive F—Plastic	
High Index Plastic 1.53-1.60/Trivex	FB
Photochromic	PP
1 67 High Index Diactics	
1.67 High Index Plastic:	E 4
Progressive F—Plastic	FA
High Index Plastic 1.66/1.67	FH
1.67 High Index Plastic PhotoFusion:	
Progressive F—Plastic	FA
High Index Plastic 1.66/1.67	FH
Photochromic	PP
1.67 High Index Plastic Polarized:	
Progressive F—Plastic	FA
High Index Plastic 1.66/1.67	FH
Polarized	FP
1.67 High Index Plastic sunsync / sunsync	
Drive XT / sunsync Elite / sunsync Elite	
XT:	
	FA
Progressive F—Plastic	FH
High Index Plastic 1.66/1.67	
Photochromic	PP
1 67 High Index Plactic Transitions	
1.67 High Index Plastic Transitions	
Signature GEN 8 / XTRActive:	
Progressive F—Plastic	FA
High Index Plastic 1.66/1.67	FH
Photochromic	PP
	•
1.67 High Index Plastic Sensity:	
Progressive F—Plastic	FA
High Index Plastic 1.66/1.67	FH
	PP
Photochromic	
1.74 High Index Plastic:	
	FA
Progressive F—Plastic	
High Index Plastic 1.70 & Above	FJ
Polycarbonate:	
Progressive F—Plastic	FA
Polycarbonate	FD
î .	

I =	
Polycarbonate PhotoFusion:	
Progressive F—Plastic	FA
Polycarbonate	FD
Photochromic	PP
Polycarbonate Polarized:	
Progressive F—Plastic	FA
Polycarbonate	FD
Polarized	FP
	• •
Polycarbonate sunsync / sunsync Drive	
XT / sunsync Elite / sunsync Elite XT:	
Progressive F—Plastic	FA
	FD
Polycarbonate	PP
Photochromic	FF
Polycarbonate Transitions Signature GEN 8	
/XTRActive:	
Progressive F—Plastic	FA
Polycarbonate	FD
Photochromic	PP
Polycarbonate Transitions DriveWear /	
Vantage:	
Progressive F—Plastic	FA
Polycarbonate	FD
	FP
Polarized	PP
Photochromic	ГГ
Polycarbonate Sensity:	
Progressive F—Plastic	FA
	FD
Polycarbonate	
Photochromic	PP
Trivex:	
	FA
Progressive F—Plastic	
High Index Plastic 1.53-1.60/Trivex	FB
Trivex Polarized:	
Progressive F—Plastic	
I FIUUIESSIVE F—FIBSIIC	FΔ
	FA
High Index Plastic 1.53-1.60/Trivex	FB
High Index Plastic 1.53-1.60/Trivex Polarized	FB
High Index Plastic 1.53-1.60/Trivex Polarized Trivex sunsync / sunsync Drive XT:	FB FP
High Index Plastic 1.53-1.60/Trivex Polarized Trivex sunsync / sunsync Drive XT: Progressive F—Plastic	FB FP FA
High Index Plastic 1.53-1.60/Trivex Polarized Trivex sunsync / sunsync Drive XT: Progressive F—Plastic High Index Plastic 1.53-1.60/Trivex	FB FP FA FB
High Index Plastic 1.53-1.60/Trivex Polarized Trivex sunsync / sunsync Drive XT: Progressive F—Plastic	FB FP FA
High Index Plastic 1.53-1.60/Trivex Polarized Trivex sunsync / sunsync Drive XT: Progressive F—Plastic High Index Plastic 1.53-1.60/Trivex Photochromic	FB FP FA FB
High Index Plastic 1.53-1.60/Trivex Polarized Trivex sunsync / sunsync Drive XT: Progressive F—Plastic High Index Plastic 1.53-1.60/Trivex Photochromic Trivex Transitions Signature / XTRActive:	FB FP FA FB PP
High Index Plastic 1.53-1.60/Trivex Polarized Trivex sunsync / sunsync Drive XT: Progressive F—Plastic High Index Plastic 1.53-1.60/Trivex Photochromic Trivex Transitions Signature / XTRActive: Progressive F—Plastic	FB FP FA FB PP
High Index Plastic 1.53-1.60/Trivex Polarized Trivex sunsync / sunsync Drive XT: Progressive F—Plastic High Index Plastic 1.53-1.60/Trivex Photochromic Trivex Transitions Signature / XTRActive: Progressive F—Plastic High Index Plastic 1.53-1.60/Trivex	FA FB PP FA FB
High Index Plastic 1.53-1.60/Trivex Polarized Trivex sunsync / sunsync Drive XT: Progressive F—Plastic High Index Plastic 1.53-1.60/Trivex Photochromic Trivex Transitions Signature / XTRActive: Progressive F—Plastic	FB FP FA FB PP
High Index Plastic 1.53-1.60/Trivex Polarized Trivex sunsync / sunsync Drive XT: Progressive F—Plastic High Index Plastic 1.53-1.60/Trivex Photochromic Trivex Transitions Signature / XTRActive: Progressive F—Plastic High Index Plastic 1.53-1.60/Trivex Photochromic	FA FB PP FA FB
High Index Plastic 1.53-1.60/Trivex Polarized Trivex sunsync / sunsync Drive XT: Progressive F—Plastic High Index Plastic 1.53-1.60/Trivex Photochromic Trivex Transitions Signature / XTRActive: Progressive F—Plastic High Index Plastic 1.53-1.60/Trivex Photochromic Trivex Transitions Vantage:	FB FP FA FB PP FA FB PP
High Index Plastic 1.53-1.60/Trivex Polarized Trivex sunsync / sunsync Drive XT: Progressive F—Plastic High Index Plastic 1.53-1.60/Trivex Photochromic Trivex Transitions Signature / XTRActive: Progressive F—Plastic High Index Plastic 1.53-1.60/Trivex Photochromic Trivex Transitions Vantage: Progressive F—Plastic	FB FP FA FB PP FA FB PP
High Index Plastic 1.53-1.60/Trivex Polarized Trivex sunsync / sunsync Drive XT: Progressive F—Plastic High Index Plastic 1.53-1.60/Trivex Photochromic Trivex Transitions Signature / XTRActive: Progressive F—Plastic High Index Plastic 1.53-1.60/Trivex Photochromic Trivex Transitions Vantage: Progressive F—Plastic	FB FP FA FB PP FA FB PP
High Index Plastic 1.53-1.60/Trivex Polarized Trivex sunsync / sunsync Drive XT: Progressive F—Plastic High Index Plastic 1.53-1.60/Trivex Photochromic Trivex Transitions Signature / XTRActive: Progressive F—Plastic High Index Plastic 1.53-1.60/Trivex Photochromic Trivex Transitions Vantage: Progressive F—Plastic High Index Plastic 1.53-1.60/Trivex	FB FP FA FB PP FA FB PP
High Index Plastic 1.53-1.60/Trivex Polarized Trivex sunsync / sunsync Drive XT: Progressive F—Plastic High Index Plastic 1.53-1.60/Trivex Photochromic Trivex Transitions Signature / XTRActive: Progressive F—Plastic High Index Plastic 1.53-1.60/Trivex Photochromic Trivex Transitions Vantage: Progressive F—Plastic High Index Plastic 1.53-1.60/Trivex Polarized	FA FB PP FA FB PP FA FB PP
High Index Plastic 1.53-1.60/Trivex Polarized Trivex sunsync / sunsync Drive XT: Progressive F—Plastic High Index Plastic 1.53-1.60/Trivex Photochromic Trivex Transitions Signature / XTRActive: Progressive F—Plastic High Index Plastic 1.53-1.60/Trivex Photochromic Trivex Transitions Vantage: Progressive F—Plastic High Index Plastic 1.53-1.60/Trivex	FA FB PP FA FB PP
High Index Plastic 1.53-1.60/Trivex Polarized Trivex sunsync / sunsync Drive XT: Progressive F—Plastic High Index Plastic 1.53-1.60/Trivex Photochromic Trivex Transitions Signature / XTRActive: Progressive F—Plastic High Index Plastic 1.53-1.60/Trivex Photochromic Trivex Transitions Vantage: Progressive F—Plastic High Index Plastic 1.53-1.60/Trivex Polarized Photochromic	FA FB PP FA FB PP FA FB FP
High Index Plastic 1.53-1.60/Trivex Polarized Trivex sunsync / sunsync Drive XT: Progressive F—Plastic High Index Plastic 1.53-1.60/Trivex Photochromic Trivex Transitions Signature / XTRActive: Progressive F—Plastic High Index Plastic 1.53-1.60/Trivex Photochromic Trivex Transitions Vantage: Progressive F—Plastic High Index Plastic 1.53-1.60/Trivex Polarized Photochromic Trivex Sensity:	FA FB PP FA FB PP FA FB FP
High Index Plastic 1.53-1.60/Trivex Polarized Trivex sunsync / sunsync Drive XT: Progressive F—Plastic High Index Plastic 1.53-1.60/Trivex Photochromic Trivex Transitions Signature / XTRActive: Progressive F—Plastic High Index Plastic 1.53-1.60/Trivex Photochromic Trivex Transitions Vantage: Progressive F—Plastic High Index Plastic 1.53-1.60/Trivex Polarized Photochromic Trivex Sensity: Progressive F—Plastic	FA FB PP FA FB PP FA FB FP PP
High Index Plastic 1.53-1.60/Trivex Polarized Trivex sunsync / sunsync Drive XT: Progressive F—Plastic High Index Plastic 1.53-1.60/Trivex Photochromic Trivex Transitions Signature / XTRActive: Progressive F—Plastic High Index Plastic 1.53-1.60/Trivex Photochromic Trivex Transitions Vantage: Progressive F—Plastic High Index Plastic 1.53-1.60/Trivex Polarized Photochromic Trivex Sensity:	FA FB PP FA FB PP FA FB FP PP

UNITY PLxtra 12/14/16/18/20	1.50 Plastic: Progressive O—Plastic	OA	СМ
(VSP)			CNA
(VOI)	1.50 Plastic Polarized:	0.4	CM
	Progressive O—Plastic	OA	
	Polarized	OP	
	1.50 Plastic sunsync / sunsync Drive XT /		CM
	sunsync Elite / sunsync Elite XT:	0.4	
	Progressive O—Plastic	OA	
	Photochromic	PP	
	1.50 Plastic Transitions Signature GEN 8	1	СМ
	XTRActive:	OA	
	Progressive O—Plastic		
	Photochromic	PP	
	1.50 Plastic Transitions DriveWear /		CM
		OA	· · · · ·
	Vantage:	OP	
	Progressive O—Plastic		
	Polarized	PP	
	Photochromic		
	1.50 Plastic Sensity:		CM
	Progressive O—Plastic	OA	0
	Photochromic	PP	
		ГГ	
	1.56 BluTech Indoor:		CM
	Progressive O—Plastic	OA	
	High Index Plastic 1.53-1.60/Trivex	OB	
	Plastic Dyes - Solid Color (Except Pink I & II)	MN	
	· · · · · · · · · · · · · · · · · · ·		014
	1.56 BluTech Outoor:	0.4	CM
	Progressive O—Plastic	OA	
	High Index Plastic 1.53-1.60/Trivex	OB	
	Polarized	OP	
	Plastic Dyes - Solid Color (Except Pink I & II)	MN	
			СМ
	1.60 High Index Plastic:	0.4	Civi
	Progressive O—Plastic	OA	
	High Index Plastic 1.53-1.60/Trivex	ОВ	
	1.60 High Index Plastic Polarized:		CM
	Progressive O—Plastic	OA	
		OB	
	High Index Plastic 1.53-1.60/Trivex	OP	
	Polarized	Or .	
	1.60 High Index Plastic Transitions Signature:		CM
		OA	
	Progressive O—Plastic	OB	
	High Index Plastic 1.53-1.60/Trivex		
	Photochromic	PP	
	1.67 High Index Plastic:		СМ
	Progressive O—Plastic	OA	
		OH	
	High Index Plastic 1.66/1.67	011	
	1.67 High Index Plastic Polarized:		CM
	Progressive O—Plastic	OA	
	· · · · · · · · · · · · · · · · · · ·		
	High Index Plastic 1.66/1.67	ОН	

[I.67 High Index Plastic sunsync / sunsync Drive XT / sunsync Elite / sunsync Elite KT:		СМ
F H	Progressive O—Plastic High Index Plastic 1.66/1.67 Photochromic	OA OH PP	
F F	I.67 High Index Plastic Transitions Signature GEN 8 / XTRActive: Progressive O—Plastic High Index Plastic 1.66/1.67 Photochromic	OA OH PP	СМ
F H	I.67 High Index Plastic Sensity: Progressive O—Plastic High Index Plastic 1.66/1.67 Photochromic	OA OH PP	СМ
F	I.74 High Index Plastic: Progressive O—Plastic High Index Plastic 1.70 & Above	OA OJ	СМ
F	Polycarbonate: Progressive O—Plastic Polycarbonate	OA OD	СМ
F F	Polycarbonate Polarized: Progressive O—Plastic Polycarbonate Polarized	OA OD OP	СМ
F F	Polycarbonate sunsync / sunsync Drive KT / sunsync Elite / sunsync Elite XT: Progressive O—Plastic Polycarbonate Photochromic	OA OD PP	СМ
	Polycarbonate Transitions Signature GEN 8 XTRActive: Progressive O—Plastic Polycarbonate Photochromic	OA OD PP	СМ
\	Polycarbonate Transitions DriveWear / /antage: Progressive O—Plastic Polycarbonate Polarized Photochromic	OA OD OP PP	СМ
F F	Polycarbonate Sensity: Progressive O—Plastic Polycarbonate Photochromic	OA OD PP	СМ
F	Frivex: Progressive O—Plastic High Index Plastic 1.53-1.60/Trivex	OA OB	СМ
F H	Trivex Polarized: Progressive O—Plastic High Index Plastic 1.53-1.60/Trivex Polarized	OA OB OP	СМ

	Trivey cureyne / cureyne Drive VT		CM
	Trivex sunsync / sunsync Drive XT:	0.4	CIVI
	Progressive O—Plastic	OA	
	High Index Plastic 1.53-1.60/Trivex	ОВ	
	Photochromic	PP	
	Trivex Transitions Signature / XTRActive:		CM
	Progressive O—Plastic	OA	
	High Index Plastic 1.53-1.60/Trivex	ОВ	
	Photochromic	PP	
	Photochiomic	ГГ	
	Trivex Transitions Vantage:		CM
	Progressive O—Plastic	OA	
	High Index Plastic 1.53-1.60/Trivex	OB	
	Polarized	OP	
	Photochromic	PP	
	Filotociilottiic	- ' '	
	Trivex Sensity:		CM
	Progressive O—Plastic	OA	
	High Index Plastic 1.53-1.60/Trivex	OB	
	Photochromic	PP	
HAUTY DI setma see -			CNA
UNITY PLxtreme	1.50 Plastic:	0.4	CM
15/18	Progressive O—Plastic	OA	
(VSP)	1.50 Plastic Polarized:		CM
	Progressive O—Plastic	OA	
	Polarized	OP	
		<u> </u>	
	1.50 Plastic sunsync / sunsync Drive XT /		CM
	sunsync Elite / sunsync Elite XT:		
	Progressive O—Plastic	OA	
	Photochromic	PP	
	1.50 Plastic Transitions Signature GEN 8 /		CM
	XTRActive:		O
		OA	
	Progressive O—Plastic	PP	
	Photochromic	FF	
	1.50 Plastic Transitions DriveWear /		CM
	Vantage:		
	Progressive O—Plastic	OA	
	Polarized	OP	
		PP	
	Photochromic		
	1.50 Plastic Sensity:		CM
	Progressive O—Plastic	OA	
	Photochromic	PP	
			СМ
	1.56 BluTech Indoor:	04	CIVI
	Progressive O—Plastic	OA OB	
	L HIGH INDOX DIRECTO 1 62 1 60/1 rwov	UH	
	High Index Plastic 1.53-1.60/Trivex		
	Plastic Dyes - Solid Color (Except Pink I & II)	MN	
	Plastic Dyes - Solid Color (Except Pink I & II)		CM
	Plastic Dyes - Solid Color (Except Pink I & II) 1.56 BluTech Outoor:	MN	СМ
	Plastic Dyes - Solid Color (Except Pink I & II) 1.56 BluTech Outoor: Progressive O—Plastic	MN OA	СМ
	Plastic Dyes - Solid Color (Except Pink I & II) 1.56 BluTech Outoor: Progressive O—Plastic High Index Plastic 1.53-1.60/Trivex	OA OB	СМ
	Plastic Dyes - Solid Color (Except Pink I & II) 1.56 BluTech Outoor: Progressive O—Plastic High Index Plastic 1.53-1.60/Trivex Polarized	OA OB OP	СМ
	Plastic Dyes - Solid Color (Except Pink I & II) 1.56 BluTech Outoor: Progressive O—Plastic High Index Plastic 1.53-1.60/Trivex Polarized Plastic Dyes - Solid Color (Except Pink I & II)	OA OB	
	Plastic Dyes - Solid Color (Except Pink I & II) 1.56 BluTech Outoor: Progressive O—Plastic High Index Plastic 1.53-1.60/Trivex Polarized Plastic Dyes - Solid Color (Except Pink I & II)	OA OB OP	CM
	Plastic Dyes - Solid Color (Except Pink I & II) 1.56 BluTech Outoor: Progressive O—Plastic High Index Plastic 1.53-1.60/Trivex Polarized Plastic Dyes - Solid Color (Except Pink I & II) 1.60 High Index Plastic:	OA OB OP	
	Plastic Dyes - Solid Color (Except Pink I & II) 1.56 BluTech Outoor: Progressive O—Plastic High Index Plastic 1.53-1.60/Trivex Polarized Plastic Dyes - Solid Color (Except Pink I & II)	OA OB OP MN	

1.60 High Index Plastic Polarized:		
		CM
Progressive O—Plastic	OA	
High Index Plastic 1.53-1.60/Trivex	ОВ	
Polarized	OP	
1 60 High Index Plactic Transitions		CM
1.60 High Index Plastic Transitions		CIVI
Signature:	0.4	
Progressive O—Plastic	OA	
High Index Plastic 1.53-1.60/Trivex	ОВ	
Photochromic	PP	
1.67 High Index Plastic:		СМ
Progressive O—Plastic	OA	0
•	OH	
High Index Plastic 1.66/1.67	011	
1.67 High Index Plastic Polarized:		CM
Progressive O—Plastic	OA	
High Index Plastic 1.66/1.67	OH	
Polarized	OP	
		CM
1.67 High Index Plastic sunsync / suns		СМ
Drive XT / sunsync Elite / sunsync Elit	е	
XT:	•	
Progressive O—Plastic	OA	
High Index Plastic 1.66/1.67	ОН	
Photochromic	PP	
		CM
1.67 High Index Plastic Transitions		CIVI
Signature (FEN X / X I R Active:		
Signature GEN 8 / XTRActive:	O 4	
Progressive O—Plastic	OA	
	ОН	
Progressive O—Plastic		
Progressive O—Plastic High Index Plastic 1.66/1.67 Photochromic	ОН	СМ
Progressive O—Plastic High Index Plastic 1.66/1.67 Photochromic 1.67 High Index Plastic Sensity:	OH PP	СМ
Progressive O—Plastic High Index Plastic 1.66/1.67 Photochromic 1.67 High Index Plastic Sensity: Progressive O—Plastic	OH PP OA	СМ
Progressive O—Plastic High Index Plastic 1.66/1.67 Photochromic 1.67 High Index Plastic Sensity: Progressive O—Plastic High Index Plastic 1.66/1.67	OH PP OA OH	СМ
Progressive O—Plastic High Index Plastic 1.66/1.67 Photochromic 1.67 High Index Plastic Sensity: Progressive O—Plastic	OH PP OA	
Progressive O—Plastic High Index Plastic 1.66/1.67 Photochromic 1.67 High Index Plastic Sensity: Progressive O—Plastic High Index Plastic 1.66/1.67	OH PP OA OH PP	СМ
Progressive O—Plastic High Index Plastic 1.66/1.67 Photochromic 1.67 High Index Plastic Sensity: Progressive O—Plastic High Index Plastic 1.66/1.67 Photochromic	OH PP OA OH PP	
Progressive O—Plastic High Index Plastic 1.66/1.67 Photochromic 1.67 High Index Plastic Sensity: Progressive O—Plastic High Index Plastic 1.66/1.67 Photochromic Polycarbonate: Progressive O—Plastic	OH PP OA OH PP	
Progressive O—Plastic High Index Plastic 1.66/1.67 Photochromic 1.67 High Index Plastic Sensity: Progressive O—Plastic High Index Plastic 1.66/1.67 Photochromic Polycarbonate: Progressive O—Plastic Polycarbonate	OH PP OA OH PP	СМ
Progressive O—Plastic High Index Plastic 1.66/1.67 Photochromic 1.67 High Index Plastic Sensity: Progressive O—Plastic High Index Plastic 1.66/1.67 Photochromic Polycarbonate: Progressive O—Plastic Polycarbonate Polycarbonate Polarized:	OH PP OA OH PP OA OD	
Progressive O—Plastic High Index Plastic 1.66/1.67 Photochromic 1.67 High Index Plastic Sensity: Progressive O—Plastic High Index Plastic 1.66/1.67 Photochromic Polycarbonate: Progressive O—Plastic Polycarbonate Polarized: Progressive O—Plastic	OH PP OA OH PP OA OD	СМ
Progressive O—Plastic High Index Plastic 1.66/1.67 Photochromic 1.67 High Index Plastic Sensity: Progressive O—Plastic High Index Plastic 1.66/1.67 Photochromic Polycarbonate: Progressive O—Plastic Polycarbonate Polarized: Progressive O—Plastic Polycarbonate Polarized: Progressive O—Plastic Polycarbonate	OH PP OA OH PP OA OD	СМ
Progressive O—Plastic High Index Plastic 1.66/1.67 Photochromic 1.67 High Index Plastic Sensity: Progressive O—Plastic High Index Plastic 1.66/1.67 Photochromic Polycarbonate: Progressive O—Plastic Polycarbonate Polarized: Progressive O—Plastic	OH PP OA OH PP OA OD	СМ
Progressive O—Plastic High Index Plastic 1.66/1.67 Photochromic 1.67 High Index Plastic Sensity: Progressive O—Plastic High Index Plastic 1.66/1.67 Photochromic Polycarbonate: Progressive O—Plastic Polycarbonate Polarized: Progressive O—Plastic Polycarbonate Polarized: Progressive O—Plastic Polycarbonate Polarized: Polycarbonate Polarized: Polycarbonate	OH PP OA OH PP OA OD	СМ
Progressive O—Plastic High Index Plastic 1.66/1.67 Photochromic 1.67 High Index Plastic Sensity: Progressive O—Plastic High Index Plastic 1.66/1.67 Photochromic Polycarbonate: Progressive O—Plastic Polycarbonate Polycarbonate Polarized: Progressive O—Plastic Polycarbonate Polarized: Progressive O—Plastic Polycarbonate Polarized: Polycarbonate Polarized: Polycarbonate Polarized	OH PP OA OH PP OA OD	СМ
Progressive O—Plastic High Index Plastic 1.66/1.67 Photochromic 1.67 High Index Plastic Sensity: Progressive O—Plastic High Index Plastic 1.66/1.67 Photochromic Polycarbonate: Progressive O—Plastic Polycarbonate Polycarbonate Polarized: Progressive O—Plastic Polycarbonate Polarized: Progressive O—Plastic Polycarbonate Polarized: Polycarbonate Polarized: Polycarbonate Sunsync / sunsync Drive XT / synsync Elite / sunsync Elite XT:	OH PP OA OH PP OA OD OP	СМ
Progressive O—Plastic High Index Plastic 1.66/1.67 Photochromic 1.67 High Index Plastic Sensity: Progressive O—Plastic High Index Plastic 1.66/1.67 Photochromic Polycarbonate: Progressive O—Plastic Polycarbonate Polarized: Progressive O—Plastic Polycarbonate Polarized: Progressive O—Plastic Polycarbonate Polycarbonate Polycarbonate Sunsync / sunsync Drive XT / synsync Elite / sunsync Elite XT: Progressive O—Plastic	OH PP OA OH PP OA OD OP	СМ
Progressive O—Plastic High Index Plastic 1.66/1.67 Photochromic 1.67 High Index Plastic Sensity: Progressive O—Plastic High Index Plastic 1.66/1.67 Photochromic Polycarbonate: Progressive O—Plastic Polycarbonate Polarized: Progressive O—Plastic Polycarbonate Polarized: Progressive O—Plastic Polycarbonate Polarized Polycarbonate sunsync / sunsync Drive XT / synsync Elite / sunsync Elite XT: Progressive O—Plastic Polycarbonate	OH PP OA OH PP OA OD OP OA OD	СМ
Progressive O—Plastic High Index Plastic 1.66/1.67 Photochromic 1.67 High Index Plastic Sensity: Progressive O—Plastic High Index Plastic 1.66/1.67 Photochromic Polycarbonate: Progressive O—Plastic Polycarbonate Polarized: Progressive O—Plastic Polycarbonate Polarized: Progressive O—Plastic Polycarbonate Polycarbonate Polycarbonate Sunsync / sunsync Drive XT / synsync Elite / sunsync Elite XT: Progressive O—Plastic	OH PP OA OH PP OA OD OP	СМ
Progressive O—Plastic High Index Plastic 1.66/1.67 Photochromic 1.67 High Index Plastic Sensity: Progressive O—Plastic High Index Plastic 1.66/1.67 Photochromic Polycarbonate: Progressive O—Plastic Polycarbonate Polarized: Progressive O—Plastic Polycarbonate Polarized: Progressive O—Plastic Polycarbonate Polarized: Polycarbonate Sunsync / sunsync Drive XT / synsync Elite / sunsync Elite XT: Progressive O—Plastic Polycarbonate Photochromic Polycarbonate Transitions Signature Glive Polycarbonate Transitions Signature Glive	OH PP OA OH PP OA OD OP OA OD OP	СМ
Progressive O—Plastic High Index Plastic 1.66/1.67 Photochromic 1.67 High Index Plastic Sensity: Progressive O—Plastic High Index Plastic 1.66/1.67 Photochromic Polycarbonate: Progressive O—Plastic Polycarbonate Polarized: Progressive O—Plastic Polycarbonate Polarized: Progressive O—Plastic Polycarbonate Polarized Polycarbonate sunsync / sunsync Drive XT / synsync Elite / sunsync Elite XT: Progressive O—Plastic Polycarbonate Photochromic	OH PP OA OH PP OA OD OP OP OA OD PP	CM CM
Progressive O—Plastic High Index Plastic 1.66/1.67 Photochromic 1.67 High Index Plastic Sensity: Progressive O—Plastic High Index Plastic 1.66/1.67 Photochromic Polycarbonate: Progressive O—Plastic Polycarbonate Polarized: Progressive O—Plastic Polycarbonate Polarized: Progressive O—Plastic Polycarbonate Polarized: Polycarbonate Sunsync / sunsync Drive XT / synsync Elite / sunsync Elite XT: Progressive O—Plastic Polycarbonate Photochromic Polycarbonate Transitions Signature Glive Polycarbonate Transitions Signature Glive	OH PP OA OH PP OA OD OP OP OA OD PP	CM CM
Progressive O—Plastic High Index Plastic 1.66/1.67 Photochromic 1.67 High Index Plastic Sensity: Progressive O—Plastic High Index Plastic 1.66/1.67 Photochromic Polycarbonate: Progressive O—Plastic Polycarbonate Polarized: Progressive O—Plastic Polycarbonate Polarized: Progressive O—Plastic Polycarbonate Polarized Polycarbonate sunsync / sunsync Drive XT / synsync Elite / sunsync Elite XT: Progressive O—Plastic Polycarbonate Photochromic Polycarbonate Transitions Signature Gl / XTRActive:	OH PP OA OH PP OA OD OP OP OA OD PP	CM CM

	Polycarbonate Transitions DriveWear /		CM
	Vantage:		
	Progressive O—Plastic Polycarbonate Polarized Photochromic	OA OD OP PP	
	Polycarbonate Sensity: Progressive O—Plastic Polycarbonate Photochromic	OA OD PP	СМ
	Trivex: Progressive O—Plastic High Index Plastic 1.53-1.60/Trivex	OA OB	СМ
	Trivex Polarized: Progressive O—Plastic High Index Plastic 1.53-1.60/Trivex Polarized	OA OB OP	СМ
	Trivex sunsync / sunsync Drive XT: Progressive O—Plastic High Index Plastic 1.53-1.60/Trivex Photochromic	OA OB PP	СМ
	Trivex Transitions Signature / XTRActive: Progressive O—Plastic High Index Plastic 1.53-1.60/Trivex Photochromic	OA OB PP	СМ
	Trivex Transitions Vantage: Progressive O—Plastic High Index Plastic 1.53-1.60/Trivex Polarized Photochromic	OA OB OP PP	СМ
	Trivex Sensity: Progressive O—Plastic High Index Plastic 1.53-1.60/Trivex Photochromic	OA OB PP	СМ
Unity Relieve 50/70 (VSP)	Digital 1.50 Plastic w/TechShield Blue UVR: Digial Aspheric - Plastic Anti-Reflective Coating D UV Protection – Backside Technical Add-On A	BA QV BV TA	
	Digital 1.50 Plastic Polarized: Digial Aspheric - Plastic Polarized - Plastic A Technical Add-On A	BA DA TA	
	Digital 1.50 Plastic sunsync/ sunsync Drive XT /sunsync Elite / sunsync Elite XT: Digial Aspheric - Plastic Photochromic Technical Add-On A	BA PP TA	

Digital 1.60 High Index Plastic	
w/TechShield Blue UVR:	
Digial Aspheric - Plastic	BA
High Index Plastic 1.53-1.60/Trivex	BB
Anti-Reflective Coating D	QV
UV Protection – Backside	BV
Technical Add-On A	TA
	.,,
Digital 1.60 High Index Plastic Polarized:	
Digial Aspheric - Plastic	BA
Polarized - Plastic A	DA
	DB
High Index Plastic 1.53-1.60/Trivex	TA
Technical Add-On A	17
Digital 1.67 High Index Plastic	
w/TechShield Blue UVR:	D.4
Digial Aspheric - Plastic	BA
High Index Plastic 1.66/1.67	BH
Anti-Reflective Coating D	QV
UV Protection – Backside	BV
	TA
Technical Add-On A	IA
Digital 1.67 High Index Plastic Polarized:	
Digial Aspheric - Plastic	BA
	DA
Polarized - Plastic A	
Polarized - High Index Plastic 1.66/1.67	DH
Technical Add-On A	TA
Digital 1 67 High Index Plactic supsyme /	
Digital 1.67 High Index Plastic sunsync /	
sunsync Drive XT / sunsync Elite /	
sunsync Elite XT:	
Digial Aspheric - Plastic	BA
•	BH
High Index Plastic 1.66/1.67	PP
Photochromic	TA
Technical Add-On A	IA
Digital 1 74 High Index Plastic	
Digital 1.74 High Index Plastic	
w/TechShield Blue UVR:	D.A.
	BA
w/TechShield Blue UVR: Digial Aspheric - Plastic	BA BJ
w/TechShield Blue UVR: Digial Aspheric - Plastic High Index Plastic 1.70 & Above	BJ
w/TechShield Blue UVR: Digial Aspheric - Plastic High Index Plastic 1.70 & Above Anti-Reflective Coating D	BJ QV
w/TechShield Blue UVR: Digial Aspheric - Plastic High Index Plastic 1.70 & Above Anti-Reflective Coating D UV Protection – Backside	BJ QV BV
w/TechShield Blue UVR: Digial Aspheric - Plastic High Index Plastic 1.70 & Above Anti-Reflective Coating D UV Protection – Backside Technical Add-On A	BJ QV
w/TechShield Blue UVR: Digial Aspheric - Plastic High Index Plastic 1.70 & Above Anti-Reflective Coating D UV Protection – Backside	BJ QV BV
w/TechShield Blue UVR: Digial Aspheric - Plastic High Index Plastic 1.70 & Above Anti-Reflective Coating D UV Protection – Backside Technical Add-On A	BJ QV BV
w/TechShield Blue UVR: Digial Aspheric - Plastic High Index Plastic 1.70 & Above Anti-Reflective Coating D UV Protection – Backside Technical Add-On A Digital Polycarbonate w/TechShield Blue UVR:	BJ QV BV TA
w/TechShield Blue UVR: Digial Aspheric - Plastic High Index Plastic 1.70 & Above Anti-Reflective Coating D UV Protection – Backside Technical Add-On A Digital Polycarbonate w/TechShield Blue UVR: Digial Aspheric - Polycarbonate	BJ QV BV TA
w/TechShield Blue UVR: Digial Aspheric - Plastic High Index Plastic 1.70 & Above Anti-Reflective Coating D UV Protection – Backside Technical Add-On A Digital Polycarbonate w/TechShield Blue UVR: Digial Aspheric - Polycarbonate Anti-Reflective Coating D	BJ QV BV TA BD QV
w/TechShield Blue UVR: Digial Aspheric - Plastic High Index Plastic 1.70 & Above Anti-Reflective Coating D UV Protection – Backside Technical Add-On A Digital Polycarbonate w/TechShield Blue UVR: Digial Aspheric - Polycarbonate Anti-Reflective Coating D UV Protection – Backside	BJ QV BV TA BD QV BV
w/TechShield Blue UVR: Digial Aspheric - Plastic High Index Plastic 1.70 & Above Anti-Reflective Coating D UV Protection – Backside Technical Add-On A Digital Polycarbonate w/TechShield Blue UVR: Digial Aspheric - Polycarbonate Anti-Reflective Coating D	BJ QV BV TA BD QV
w/TechShield Blue UVR: Digial Aspheric - Plastic High Index Plastic 1.70 & Above Anti-Reflective Coating D UV Protection – Backside Technical Add-On A Digital Polycarbonate w/TechShield Blue UVR: Digial Aspheric - Polycarbonate Anti-Reflective Coating D UV Protection – Backside Technical Add-On A	BJ QV BV TA BD QV BV
w/TechShield Blue UVR: Digial Aspheric - Plastic High Index Plastic 1.70 & Above Anti-Reflective Coating D UV Protection – Backside Technical Add-On A Digital Polycarbonate w/TechShield Blue UVR: Digial Aspheric - Polycarbonate Anti-Reflective Coating D UV Protection – Backside Technical Add-On A Digital Polycarbonate Polarized:	BJ QV BV TA BD QV BV TA
w/TechShield Blue UVR: Digial Aspheric - Plastic High Index Plastic 1.70 & Above Anti-Reflective Coating D UV Protection – Backside Technical Add-On A Digital Polycarbonate w/TechShield Blue UVR: Digial Aspheric - Polycarbonate Anti-Reflective Coating D UV Protection – Backside Technical Add-On A Digital Polycarbonate Polarized: Digial Aspheric - Polycarbonate	BJ QV BV TA BD QV BV TA
w/TechShield Blue UVR: Digial Aspheric - Plastic High Index Plastic 1.70 & Above Anti-Reflective Coating D UV Protection – Backside Technical Add-On A Digital Polycarbonate w/TechShield Blue UVR: Digial Aspheric - Polycarbonate Anti-Reflective Coating D UV Protection – Backside Technical Add-On A Digital Polycarbonate Polarized: Digial Aspheric - Polycarbonate Polarized - Plastic A	BJ QV BV TA BD QV BV TA BD DA
w/TechShield Blue UVR: Digial Aspheric - Plastic High Index Plastic 1.70 & Above Anti-Reflective Coating D UV Protection – Backside Technical Add-On A Digital Polycarbonate w/TechShield Blue UVR: Digial Aspheric - Polycarbonate Anti-Reflective Coating D UV Protection – Backside Technical Add-On A Digital Polycarbonate Polarized: Digial Aspheric - Polycarbonate	BJ QV BV TA BD QV BV TA
w/TechShield Blue UVR: Digial Aspheric - Plastic High Index Plastic 1.70 & Above Anti-Reflective Coating D UV Protection – Backside Technical Add-On A Digital Polycarbonate w/TechShield Blue UVR: Digial Aspheric - Polycarbonate Anti-Reflective Coating D UV Protection – Backside Technical Add-On A Digital Polycarbonate Polarized: Digial Aspheric - Polycarbonate Polarized - Plastic A Technical Add-On A	BJ QV BV TA BD QV BV TA BD DA
w/TechShield Blue UVR: Digial Aspheric - Plastic High Index Plastic 1.70 & Above Anti-Reflective Coating D UV Protection – Backside Technical Add-On A Digital Polycarbonate w/TechShield Blue UVR: Digial Aspheric - Polycarbonate Anti-Reflective Coating D UV Protection – Backside Technical Add-On A Digital Polycarbonate Polarized: Digial Aspheric - Polycarbonate Polarized - Plastic A Technical Add-On A Digital Polycarbonate sunsync / sunsync	BJ QV BV TA BD QV BV TA BD DA
w/TechShield Blue UVR: Digial Aspheric - Plastic High Index Plastic 1.70 & Above Anti-Reflective Coating D UV Protection – Backside Technical Add-On A Digital Polycarbonate w/TechShield Blue UVR: Digial Aspheric - Polycarbonate Anti-Reflective Coating D UV Protection – Backside Technical Add-On A Digital Polycarbonate Polarized: Digial Aspheric - Polycarbonate Polarized - Plastic A Technical Add-On A Digital Polycarbonate sunsync / sunsync Drive XT / sunsync Elite / sunsync Elite	BJ QV BV TA BD QV BV TA BD DA
w/TechShield Blue UVR: Digial Aspheric - Plastic High Index Plastic 1.70 & Above Anti-Reflective Coating D UV Protection – Backside Technical Add-On A Digital Polycarbonate w/TechShield Blue UVR: Digial Aspheric - Polycarbonate Anti-Reflective Coating D UV Protection – Backside Technical Add-On A Digital Polycarbonate Polarized: Digial Aspheric - Polycarbonate Polarized - Plastic A Technical Add-On A Digital Polycarbonate sunsync / sunsync	BJ QV BV TA BD QV BV TA BD DA TA
w/TechShield Blue UVR: Digial Aspheric - Plastic High Index Plastic 1.70 & Above Anti-Reflective Coating D UV Protection – Backside Technical Add-On A Digital Polycarbonate w/TechShield Blue UVR: Digial Aspheric - Polycarbonate Anti-Reflective Coating D UV Protection – Backside Technical Add-On A Digital Polycarbonate Polarized: Digial Aspheric - Polycarbonate Polarized - Plastic A Technical Add-On A Digital Polycarbonate sunsync / sunsync Drive XT / sunsync Elite / sunsync Elite XT:	BJ QV BV TA BD QV BV TA BD DA TA BD DA TA
w/TechShield Blue UVR: Digial Aspheric - Plastic High Index Plastic 1.70 & Above Anti-Reflective Coating D UV Protection – Backside Technical Add-On A Digital Polycarbonate w/TechShield Blue UVR: Digial Aspheric - Polycarbonate Anti-Reflective Coating D UV Protection – Backside Technical Add-On A Digital Polycarbonate Polarized: Digial Aspheric - Polycarbonate Polarized - Plastic A Technical Add-On A Digital Polycarbonate sunsync / sunsync Drive XT / sunsync Elite / sunsync Elite XT: Digial Aspheric - Polycarbonate	BJ QV BV TA BD QV BV TA BD DA TA
w/TechShield Blue UVR: Digial Aspheric - Plastic High Index Plastic 1.70 & Above Anti-Reflective Coating D UV Protection – Backside Technical Add-On A Digital Polycarbonate w/TechShield Blue UVR: Digial Aspheric - Polycarbonate Anti-Reflective Coating D UV Protection – Backside Technical Add-On A Digital Polycarbonate Polarized: Digial Aspheric - Polycarbonate Polarized - Plastic A Technical Add-On A Digital Polycarbonate sunsync / sunsync Drive XT / sunsync Elite / sunsync Elite XT:	BJ QV BV TA BD QV BV TA BD DA TA BD DA TA

Γ	D'a'r LTa'r ann Tarl Ol'all Dian 1970	
	Digital Trivex w/TechShield Blue UVR:	
	Digial Aspheric - Plastic	BA
	High Index Plastic 1.53-1.60/Trivex	BB
	Anti-Reflective Coating D	QV
	UV Protection – Backside	BV
	Technical Add-On A	TA
	Digital Trivex:	
	Digial Aspheric - Plastic	ВА
	· ·	
	Polarized - Plastic A	DA
	High Index Plastic 1.53-1.60/Trivex	DB
	Technical Add-On A	TA
	Digital Trivex sunsync / sunsync Drive XT:	
		DΛ
	Digial Aspheric - Plastic	BA
	High Index Plastic 1.53-1.60/Trivex	BB
	Photochromic	PP
	Technical Add-On A	TA
UNITY SVx	Digital 1.50 Plastic:	
(VSP)	Digial Aspheric - Plastic	BA
,	Digital 1.50 Plastic Polarized:	
		DA
	Digial Aspheric - Plastic	BA
	Polarized - Plastic A	DA
	Digital 1.50 Plastic sunsync /sunsync Drive	
	XT /sunsync Elite / sunsync Elite XT:	D.4
	Digial Aspheric - Plastic	BA
	Photochromic	PP
	Divital 4 50 Blootic Transitions Circustum OFN	
	Digital 1.50 Plastic Transitions Signature GEN	
	8 / XTRActive:	
	Digial Aspheric - Plastic	BA
	Photochromic	PP
	Digital 1.50 Plastic Transitions DriveWear /	
	Vantage:	
	Digial Aspheric - Plastic	BA
	Polarized - Plastic A	DA
	Photochromic	PP
	Digital 1.50 Plastic Sensity:	
	Digial Aspheric - Plastic	ВА
	Photochromic	PP
		1.1
	Digital 1.56 BluTech Indoor:	
	Digial Aspheric - Plastic	BA
	High Index Plastic 1.53-1.60/Trivex	BB
	Plastic Dyes - Solid Color (Except Pink I & II)	MN
	Digital 1.56 BluTech Outdoor:	
	Digial Aspheric - Plastic	ВА
		DA
	Polarized - Plastic A	
	High Index Plastic 1.53-1.60/Trivex	DB
	Plastic Dyes - Solid Color (Except Pink I & II)	MN
	Digital 1.60 High Index Plastic:	
		D.4
	Digial Aspheric - Plastic	BA
	High Index Plastic 1.53-1.60/Trivex	BB
	Digital 1 60 High Inday Blackia Balariand	
	Digital 1.60 High Index Plastic Polarized:	DΛ
	Digial Aspheric - Plastic	BA
	Digial Aspheric - Plastic Polarized - Plastic A	DA
	Digial Aspheric - Plastic	

Digital 1.60 High Index Plastic Transitions	
Signature:	
Digial Aspheric - Plastic	BA
High Index Plastic 1.53-1.60/Trivex	BB
Photochromic	PP
Digital 4 C7 High Index Blockies	
Digital 1.67 High Index Plastic:	BA
Digial Aspheric - Plastic	
High Index Plastic 1.66/1.67	BH
Digital 1.67 High Index Plastic Polarized:	
Digial Aspheric - Plastic	BA
Polarized - Plastic A	DA
Polarized - High Index Plastic 1.66/1.67	DH
	5
Digital 1.67 High Index Plastic sunsync /	
sunsync Drive XT / sunsync Elite /	
sunsync Elite XT:	
Digial Aspheric - Plastic	BA
High Index Plastic 1.66/1.67	BH
Photochromic	PP
Digital 1.67 High Index Plastic Transitions	
Signature GEN 8 / XTRActive:	
Digial Aspheric - Plastic	BA
High Index Plastic 1.66/1.67	ВН
Photochromic	PP
Digital 1.67 High Index Plastic Sensity:	D.4
Digial Aspheric - Plastic	BA
High Index Plastic 1.66/1.67	BH
Photochromic	PP
Digital 1.74 High Index Plastic:	
Digial Aspheric - Plastic	BA
,	BJ
High Index Plastic 1.70 & Above	D3
Digital Polycarbonate:	
Digial Aspheric - Polycarbonate	BD
Digital Polycarbonate Polarized:	
Digial Aspheric - Polycarbonate	BD
Polarized - Plastic A	DA
	DA
Digital Polycarbonate sunsync / sunsync	
Drive XT / sunsync Elite / sunsync Elite	
XT:	
Digial Aspheric - Polycarbonate	BD
Photochromic	PP
Digital Polycarbonate Transitions Signature	
GEN 8 / XTRActive:	
Digial Aspheric - Polycarbonate	BD
Photochromic	PP
Digital Polycarbonate Transitions	
DriveWear / Vantage:	DD.
Digial Aspheric - Polycarbonate	BD
Polarized - Plastic A	DA
Photochromic	PP
Digital Polycarbonate Sensity:	
Digial Aspheric - Polycarbonate	BD
Photochromic	PP

	Digital Trivex: Digial Aspheric - Plastic High Index Plastic 1.53-1.60/Trivex	BA BB
	Digital Trivex sunsync / sunsync Drive XT: Digial Aspheric - Plastic High Index Plastic 1.53-1.60/Trivex Photochromic	BA BB PP
	Digital Trivex Transitions Signature /	
	XTRActive: Digial Aspheric - Plastic High Index Plastic 1.53-1.60/Trivex Photochromic	BA BB PP
	Digital Trivex Transitions Vantage: Digial Aspheric - Plastic Polarized - Plastic A High Index Plastic 1.53-1.60/Trivex Photochromic	BA DA DB PP
	Digital Trivex Sensity: Digial Aspheric - Plastic High Index Plastic 1.53-1.60/Trivex Photochromic	BA BB PP
UNITY SVxtra (VSP)	Digital 1.50 Plastic: Digial Aspheric - Plastic	ВА
	Digital 1.50 Plastic Polarized: Digial Aspheric - Plastic Polarized - Plastic A	BA DA
	Digital 1.50 Plastic sunsync/ sunsync Drive XT /sunsync Elite / sunsync Elite XT: Digial Aspheric - Plastic Photochromic	BA PP
	Digital 1.50 Plastic Transitions Signature GEN 8 / XTRActive: Digial Aspheric - Plastic Photochromic	BA PP
	Digital 1.50 Plastic Transitions DriveWear / Vantage: Digial Aspheric - Plastic Polarized - Plastic A Photochromic	BA DA PP
	Digital 1.50 Plastic Sensity: Digial Aspheric - Plastic Photochromic	BA PP
	Digital 1.56 BluTech Indoor: Digial Aspheric - Plastic High Index Plastic 1.53-1.60/Trivex Plastic Dyes - Solid Color (Except Pink I & II)	BA BB MN
	Digital 1.56 BluTech Outdoor: Digial Aspheric - Plastic Polarized - Plastic A High Index Plastic 1.53-1.60/Trivex Plastic Dyes - Solid Color (Except Pink I & II)	BA DA DB MN

Digital 4 60 High Inday Plantia	
Digital 1.60 High Index Plastic:	D.A
Digial Aspheric - Plastic	BA
High Index Plastic 1.53-1.60/Trivex	BB
Digital 1.60 High Index Plastic Polarized:	
Digial Aspheric - Plastic	BA
Polarized - Plastic A	DA
High Index Plastic 1.53-1.60/Trivex	DB
Digital 1.60 High Index Plastic Transitions	
Signature:	
Digial Aspheric - Plastic	ВА
-	BB
High Index Plastic 1.53-1.60/Trivex	
Photochromic	PP
Digital 1.67 High Index Plastic:	
Digial Aspheric - Plastic	ВА
	BH
High Index Plastic 1.66/1.67	DII
Digital 1.67 High Index Plastic Polarized:	
Digial Aspheric - Plastic	BA
Polarized - Plastic A	DA
	DH
Polarized - High Index Plastic 1.66/1.67	חח
Digital 1.67 High Index Plastic sunsync /	
sunsync Drive XT / sunsync Elite /	
· · · · · · · · · · · · · · · · · · ·	
sunsync Elite XT:	BA
Digial Aspheric - Plastic	
High Index Plastic 1.66/1.67	BH
Photochromic	PP
Digital 4 67 High Index Plantic Transitions	
Digital 1.67 High Index Plastic Transitions	
Signature GEN 8 / XTRActive:	
Digial Aspheric - Plastic	BA
High Index Plastic 1.66/1.67	BH
Photochromic	PP
Digital 1.67 High Index Plastic Sensity:	
Digial Aspheric - Plastic	BA
High Index Plastic 1.66/1.67	BH
Photochromic	PP
Digital 1.74 High Index Plastic:	
Digial Aspheric - Plastic	BA
High Index Plastic 1.70 & Above	BJ
Digital Polycarbonate:	
	BU
Digial Aspheric - Polycarbonate	BD
Digital Polycarbonate Polarized:	
Digial Aspheric - Polycarbonate	BD
Polarized - Plastic A	DA
	2,1
Digital Polycarbonate sunsync / sunsync	
Drive XT / sunsync Elite / sunsync Elite	
XT:	
	BD
Digial Aspheric - Polycarbonate	PP
Photochromic	1 1
Digital Polycarbonate Transitions Signature	
GEN 8 / XTRActive:	
	BD
Digial Aspheric - Polycarbonate	
Photochromic	PP

	Digital Polycarbonate Transitions DriveWear /	
	Vantage:	
	Digial Aspheric - Polycarbonate	BD
	Polarized - Plastic A	DA
	Photochromic	PP
	Digital Polycarbonate Sensity:	
	Digial Aspheric - Polycarbonate	BD
	Photochromic	PP
	Digital Trivex:	
	Digial Aspheric - Plastic	BA
	High Index Plastic 1.53-1.60/Trivex	BB
	Digital Trivex sunsync / sunsync Drive XT:	
	Digial Aspheric - Plastic	BA
	High Index Plastic 1.53-1.60/Trivex	BB
	Photochromic	PP
	Digital Trivex Transitions Signature / XTRActive:	
	Digial Aspheric - Plastic	BA
	High Index Plastic 1.53-1.60/Trivex	BB
	Photochromic	PP
	Digital Trivex Transitions Vantage:	
	Digial Aspheric - Plastic	BA
	Polarized - Plastic A	DA
	High Index Plastic 1.53-1.60/Trivex	DB
	Photochromic	PP
	Digital Trivex Sensity:	
	Digial Aspheric - Plastic	BA
	High Index Plastic 1.53-1.60/Trivex	BB
	Photochromic	PP
UNITY SVxtreme	Digital 1.50 Plastic:	DΛ
(VSP)	Digial Aspheric - Plastic	BA
	Digital 1.50 Plastic Polarized:	
	Digial Aspheric - Plastic	BA
	Polarized - Plastic A	DA
	Digital 1.50 Plastic sunsync/ sunsync	
	Drive XT/ sunsync Elite / sunsync Elite XT:	
	Digial Aspheric - Plastic	BA
	Photochromic	PP
	Digital 1.50 Plastic Transitions Signature	
	GEN 8 / XTRActive:	
	Digial Aspheric - Plastic	BA
	Photochromic	PP
	Digital 1.50 Plastic Transitions DriveWear /	
	Vantage:	ВА
	Digial Aspheric - Plastic	DA DA
	Polarized - Plastic A Photochromic	PP
	Digital 1.50 Plastic Sensity:	
	Digial Aspheric - Plastic	BA
	Photochromic	PP

	Digital 1.56 BluTech Indoor:	
	Digial Aspheric - Plastic	BA
	High Index Plastic 1.53-1.60/Trivex	BB
	Plastic Dyes - Solid Color (Except Pink I & II)	MN
	· · · · · · · · · · · · · · · · · · ·	
	Digital 1.56 BluTech Outdoor:	
	Digial Aspheric - Plastic	BA
	Polarized - Plastic A	DA
	High Index Plastic 1.53-1.60/Trivex	DB
	Plastic Dyes - Solid Color (Except Pink I & II)	MN
	````	
	Digital 1.60 High Index Plastic:	
	Digial Aspheric - Plastic	BA
	High Index Plastic 1.53-1.60/Trivex	BB
	Digital 1.60 High Index Plastic Polarized:	D.4
	Digial Aspheric - Plastic	BA
	Polarized - Plastic A	DA
	High Index Plastic 1.53-1.60/Trivex	DB
	Digital 1.60 High Index Plastic Transitions	
	Signature:	<b>5.</b>
	Digial Aspheric - Plastic	BA
	High Index Plastic 1.53-1.60/Trivex	BB
	Photochromic	PP
	Di ti la optiti i i i i i i i i i i i i i i i i i	
	Digital 1.67 High Index Plastic:	5.4
	Digial Aspheric - Plastic	BA
	High Index Plastic 1.66/1.67	ВН
	Digital 1.67 High Index Plastic Polarized:	_
	Digial Aspheric - Plastic	ВА
	Polarized - Plastic A	DA
	Polarized - High Index Plastic 1.66/1.67	DH
	Digital 1.67 High Index Plastic sunsync /	
	sunsync Drive XT / sunsync Elite /	
	sunsync Elite XT:	DΛ
	Digial Aspheric - Plastic	BA
	High Index Plastic 1.66/1.67	BH
	Photochromic	PP
	Digital 4 C7 High Indon Blastic Canalter	
	Digital 1.67 High Index Plastic Sensity:	D.A.
	Digial Aspheric - Plastic	BA
	High Index Plastic 1.66/1.67	BH
	Photochromic	PP
	Digital 1.67 High Index Plastic Transitions	
	Signature GEN 8 / XTRActive:	DA
	Digial Aspheric - Plastic	BA
	High Index Plastic 1.66/1.67	BH
	Photochromic	PP
	Digital Polycarbonate:	
		BD
	Digial Aspheric - Polycarbonate	טט
	Digital Polycarbonate Polarized:	
	Digial Aspheric - Polycarbonate	BD
	Polarized - Plastic A	DA
1	·	<del></del>

	Digital Polycarbonate sunsync / sunsync Drive XT / sunsync Elite / sunsync Elite XT:	
	Digial Aspheric - Polycarbonate Photochromic	BD PP
	Digital Polycarbonate Transitions Signature GEN 8 / XTRActive:	
	Digial Aspheric - Polycarbonate Photochromic	BD PP
	Digital Polycarbonate Sensity: Digial Aspheric - Polycarbonate Photochromic	BD PP
	Digital Polycarbonate Transitions DriveWear / Vantage:	
	Digial Aspheric - Polycarbonate Polarized - Plastic A Photochromic	BD DA PP
	Digital Trivex: Digial Aspheric - Plastic High Index Plastic 1.53-1.60/Trivex	BA BB
	Digital Trivex sunsync / sunsync Drive X Digial Aspheric - Plastic High Index Plastic 1.53-1.60/Trivex	T: BA BB
	Photochromic	PP
	Digital Trivex Transitions Signature / XTRActive:	BA
	Digial Aspheric - Plastic High Index Plastic 1.53-1.60/Trivex Photochromic	BB PP
	Digital Trivex Transitions Vantage: Digial Aspheric - Plastic Polarized - Plastic A	BA DA
	High Index Plastic 1.53-1.60/Trivex Photochromic	DB PP
	Digital Trivex Sensity: Digial Aspheric - Plastic High Index Plastic 1.53-1.60/Trivex Photochromic	BA BB PP
UNITY Via (VSP)	1.50 Plastic: Progressive F—Plastic	FA
	1.50 Plastic sunsync/ sunsync Drive XT sunsync Elite / sunsync Elite XT: Progressive F—Plastic	FA
	Photochromic  1.50 Plastic PhotoFusion:	PP
	Progressive F—Plastic Photochromic	FA PP
	1.50 Plastic Polarized: Progressive F—Plastic Polarized	FA FP

4 = 4 + 11 + 1 + 1 + 1 + 1 + 1 + 1 + 1 + 1	
1.74 High Index Plastic:	
Progressive F—Plastic	FA
High Index Plastic 1.70 & Above	FJ
	. 0
Polycarbonate:	
Progressive F—Plastic	FA
Polycarbonate	FD
Folycarbonate	1 0
Polycarbonate PhotoFusion:	
Progressive F—Plastic	FA
	FD
Polycarbonate	
Photochromic	PP
Polycarbonate Polarized:	
	FA
Progressive F—Plastic	
Polycarbonate	FD
Polarized	FP
D. I. V.T.	
Polycarbonate sunsync / sunsync Drive XT /	
sunsync Elite / sunsync Elite XT:	
Progressive F—Plastic	FA
	FD
Polycarbonate	PP
Photochromic	FF
Polycarbonate Transitions Signature GEN 8	
1 -	
/ XTRActive:	
Progressive F—Plastic	FA
Polycarbonate	FD
Photochromic	PP
	• •
Polycarbonate Transitions DriveWear /	
Vantage:	
	FA
Progressive F—Plastic	
Polycarbonate	FD
Polarized	FP
Polarized	
Polarized Photochromic	FP PP
Photochromic	
Photochromic Polycarbonate Sensity:	PP
Photochromic  Polycarbonate Sensity: Progressive F—Plastic	PP FA
Photochromic  Polycarbonate Sensity:  Progressive F—Plastic  Polycarbonate	FA FD
Photochromic  Polycarbonate Sensity: Progressive F—Plastic	PP FA
Photochromic  Polycarbonate Sensity: Progressive F—Plastic Polycarbonate Photochromic	FA FD
Photochromic  Polycarbonate Sensity: Progressive F—Plastic Polycarbonate Photochromic  Trivex:	FA FD PP
Photochromic  Polycarbonate Sensity: Progressive F—Plastic Polycarbonate Photochromic  Trivex: Progressive F—Plastic	FA FD PP
Photochromic  Polycarbonate Sensity: Progressive F—Plastic Polycarbonate Photochromic  Trivex:	FA FD PP
Photochromic  Polycarbonate Sensity: Progressive F—Plastic Polycarbonate Photochromic  Trivex: Progressive F—Plastic High Index Plastic 1.53-1.60/Trivex	FA FD PP
Photochromic  Polycarbonate Sensity: Progressive F—Plastic Polycarbonate Photochromic  Trivex: Progressive F—Plastic High Index Plastic 1.53-1.60/Trivex  Trivex Polarized:	FA FD PP FA FB
Photochromic  Polycarbonate Sensity: Progressive F—Plastic Polycarbonate Photochromic  Trivex: Progressive F—Plastic High Index Plastic 1.53-1.60/Trivex	FA FD PP FA FB
Photochromic  Polycarbonate Sensity: Progressive F—Plastic Polycarbonate Photochromic  Trivex: Progressive F—Plastic High Index Plastic 1.53-1.60/Trivex  Trivex Polarized: Progressive F—Plastic	FA FD PP FA FB
Photochromic  Polycarbonate Sensity: Progressive F—Plastic Polycarbonate Photochromic  Trivex: Progressive F—Plastic High Index Plastic 1.53-1.60/Trivex  Trivex Polarized: Progressive F—Plastic High Index Plastic 1.53-1.60/Trivex	FA FD PP FA FB
Photochromic  Polycarbonate Sensity: Progressive F—Plastic Polycarbonate Photochromic  Trivex: Progressive F—Plastic High Index Plastic 1.53-1.60/Trivex  Trivex Polarized: Progressive F—Plastic High Index Plastic 1.53-1.60/Trivex Polarized:	FA FD PP FA FB
Photochromic  Polycarbonate Sensity: Progressive F—Plastic Polycarbonate Photochromic  Trivex: Progressive F—Plastic High Index Plastic 1.53-1.60/Trivex  Trivex Polarized: Progressive F—Plastic High Index Plastic 1.53-1.60/Trivex	FA FD PP FA FB
Photochromic  Polycarbonate Sensity: Progressive F—Plastic Polycarbonate Photochromic  Trivex: Progressive F—Plastic High Index Plastic 1.53-1.60/Trivex  Trivex Polarized: Progressive F—Plastic High Index Plastic 1.53-1.60/Trivex Polarized Trivex sunsync / sunsync Drive XT:	FA FD PP FA FB
Photochromic  Polycarbonate Sensity: Progressive F—Plastic Polycarbonate Photochromic  Trivex: Progressive F—Plastic High Index Plastic 1.53-1.60/Trivex  Trivex Polarized: Progressive F—Plastic High Index Plastic 1.53-1.60/Trivex Polarized Trivex sunsync / sunsync Drive XT: Progressive F—Plastic	FA FB FA FB FA FB FA FB FA
Photochromic  Polycarbonate Sensity: Progressive F—Plastic Polycarbonate Photochromic  Trivex: Progressive F—Plastic High Index Plastic 1.53-1.60/Trivex  Trivex Polarized: Progressive F—Plastic High Index Plastic 1.53-1.60/Trivex Polarized  Trivex sunsync / sunsync Drive XT: Progressive F—Plastic High Index Plastic 1.53-1.60/Trivex	FA FB FA FB FA FB
Photochromic  Polycarbonate Sensity: Progressive F—Plastic Polycarbonate Photochromic  Trivex: Progressive F—Plastic High Index Plastic 1.53-1.60/Trivex  Trivex Polarized: Progressive F—Plastic High Index Plastic 1.53-1.60/Trivex Polarized Trivex sunsync / sunsync Drive XT: Progressive F—Plastic	FA FB FA FB FA FB FA FB FA
Photochromic  Polycarbonate Sensity: Progressive F—Plastic Polycarbonate Photochromic  Trivex: Progressive F—Plastic High Index Plastic 1.53-1.60/Trivex  Trivex Polarized: Progressive F—Plastic High Index Plastic 1.53-1.60/Trivex Polarized  Trivex sunsync / sunsync Drive XT: Progressive F—Plastic High Index Plastic 1.53-1.60/Trivex Photochromic	FA FB FA FB FA FB
Polycarbonate Sensity: Progressive F—Plastic Polycarbonate Photochromic  Trivex: Progressive F—Plastic High Index Plastic 1.53-1.60/Trivex  Trivex Polarized: Progressive F—Plastic High Index Plastic 1.53-1.60/Trivex Polarized  Trivex sunsync / sunsync Drive XT: Progressive F—Plastic High Index Plastic 1.53-1.60/Trivex Polarized  Trivex sunsync / sunsync Drive XT: Progressive F—Plastic High Index Plastic 1.53-1.60/Trivex Photochromic  Trivex Transitions Signature / XTRActive:	FA FB FA FB FA FB FA FB FP
Photochromic  Polycarbonate Sensity: Progressive F—Plastic Polycarbonate Photochromic  Trivex: Progressive F—Plastic High Index Plastic 1.53-1.60/Trivex  Trivex Polarized: Progressive F—Plastic High Index Plastic 1.53-1.60/Trivex Polarized  Trivex sunsync / sunsync Drive XT: Progressive F—Plastic High Index Plastic 1.53-1.60/Trivex Photochromic  Trivex Transitions Signature / XTRActive: Progressive F—Plastic	FA FB FA FB FA FB FA FB FP FA FB FA FB FP
Polycarbonate Sensity: Progressive F—Plastic Polycarbonate Photochromic  Trivex: Progressive F—Plastic High Index Plastic 1.53-1.60/Trivex  Trivex Polarized: Progressive F—Plastic High Index Plastic 1.53-1.60/Trivex Polarized  Trivex sunsync / sunsync Drive XT: Progressive F—Plastic High Index Plastic 1.53-1.60/Trivex Polarized  Trivex sunsync / sunsync Drive XT: Progressive F—Plastic High Index Plastic 1.53-1.60/Trivex Photochromic  Trivex Transitions Signature / XTRActive:	FA FB FA FB PP FA FB FB FB FB FB FB FB FB FB FB FB FB FB
Photochromic  Polycarbonate Sensity: Progressive F—Plastic Polycarbonate Photochromic  Trivex: Progressive F—Plastic High Index Plastic 1.53-1.60/Trivex  Trivex Polarized: Progressive F—Plastic High Index Plastic 1.53-1.60/Trivex Polarized  Trivex sunsync / sunsync Drive XT: Progressive F—Plastic High Index Plastic 1.53-1.60/Trivex Photochromic  Trivex Transitions Signature / XTRActive: Progressive F—Plastic	FA FB FA FB FA FB FA FB FP FA FB FA FB FP

	Trivey Transitions Vantage		
	Trivex Transitions Vantage:	<b>-</b> 4	
	Progressive F—Plastic	FA	
	High Index Plastic 1.53-1.60/Trivex	FB	
	Polarized	FP	
	Photochromic	PP	
	Trivex Sensity:		
		ΕΛ	
	Progressive F—Plastic	FA	
	High Index Plastic 1.53-1.60/Trivex	FB	
	Photochromic	PP	
UNITY Via Elite	1.50 Plastic:		CM
(VSP)	Progressive N—Plastic	NA	
(431)	<u> </u>		
	1.50 Plastic sunsync/ sunsync Drive XT/		CM
	sunsync Elite / sunsync Elite XT:		
	Progressive N—Plastic	NA	
	Photochromic	PP	
			CM
	1.50 Plastic PhotoFusion:	NIA	CM
	Progressive N—Plastic	NA	
	Photochromic	PP	
	1.50 Plastic Polarized:		CM
	Progressive N—Plastic	NA	<b>U</b>
		NP	
	Polarized	INF	
	1.50 Plastic Transitions Signature GEN 8 / XTRActive:		СМ
	Progressive N—Plastic	NA	
	Photochromic	PP	
	1.50 Plastic Transitions DriveWear /		CM
	Vantage:		
	Progressive N—Plastic	NA	
	Polarized	NP	
	Photochromic	PP	
			014
	1.50 Plastic Sensity:		CM
	Progressive N—Plastic	NA	
	Progressive N—Plastic Photochromic	NA PP	
	Photochromic		CM
	Photochromic  1.60 High Index Plastic:	PP	СМ
	Photochromic  1.60 High Index Plastic: Progressive N—Plastic	PP NA	СМ
	Photochromic  1.60 High Index Plastic: Progressive N—Plastic High Index Plastic 1.53-1.60/Trivex	PP	
	Photochromic  1.60 High Index Plastic: Progressive N—Plastic	PP NA	CM
	Photochromic  1.60 High Index Plastic: Progressive N—Plastic High Index Plastic 1.53-1.60/Trivex	PP NA	
	Photochromic  1.60 High Index Plastic: Progressive N—Plastic High Index Plastic 1.53-1.60/Trivex  1.60 High Index Plastic Polarized: Progressive N—Plastic	PP NA NB	
	Photochromic  1.60 High Index Plastic: Progressive N—Plastic High Index Plastic 1.53-1.60/Trivex  1.60 High Index Plastic Polarized: Progressive N—Plastic High Index Plastic 1.53-1.60/Trivex	NA NB NA NB	
	Photochromic  1.60 High Index Plastic: Progressive N—Plastic High Index Plastic 1.53-1.60/Trivex  1.60 High Index Plastic Polarized: Progressive N—Plastic High Index Plastic 1.53-1.60/Trivex Polarized	NA NB NA	СМ
	Photochromic  1.60 High Index Plastic: Progressive N—Plastic High Index Plastic 1.53-1.60/Trivex  1.60 High Index Plastic Polarized: Progressive N—Plastic High Index Plastic 1.53-1.60/Trivex Polarized  1.60 High Index Plastic Transitions	NA NB NA NB	
	Photochromic  1.60 High Index Plastic: Progressive N—Plastic High Index Plastic 1.53-1.60/Trivex  1.60 High Index Plastic Polarized: Progressive N—Plastic High Index Plastic 1.53-1.60/Trivex Polarized  1.60 High Index Plastic Transitions Signature:	NA NB NA NB NB NP	СМ
	Photochromic  1.60 High Index Plastic: Progressive N—Plastic High Index Plastic 1.53-1.60/Trivex  1.60 High Index Plastic Polarized: Progressive N—Plastic High Index Plastic 1.53-1.60/Trivex Polarized  1.60 High Index Plastic Transitions Signature: Progressive N—Plastic	NA NB NA NB NP	СМ
	Photochromic  1.60 High Index Plastic: Progressive N—Plastic High Index Plastic 1.53-1.60/Trivex  1.60 High Index Plastic Polarized: Progressive N—Plastic High Index Plastic 1.53-1.60/Trivex Polarized  1.60 High Index Plastic Transitions Signature:	NA NB NA NB NP	СМ
	Photochromic  1.60 High Index Plastic: Progressive N—Plastic High Index Plastic 1.53-1.60/Trivex  1.60 High Index Plastic Polarized: Progressive N—Plastic High Index Plastic 1.53-1.60/Trivex Polarized  1.60 High Index Plastic Transitions Signature: Progressive N—Plastic	NA NB NA NB NP	СМ
	Photochromic  1.60 High Index Plastic: Progressive N—Plastic High Index Plastic 1.53-1.60/Trivex  1.60 High Index Plastic Polarized: Progressive N—Plastic High Index Plastic 1.53-1.60/Trivex Polarized  1.60 High Index Plastic Transitions Signature: Progressive N—Plastic High Index Plastic 1.53-1.60/Trivex Photochromic	NA NB NA NB NP	СМ
	Photochromic  1.60 High Index Plastic: Progressive N—Plastic High Index Plastic 1.53-1.60/Trivex  1.60 High Index Plastic Polarized: Progressive N—Plastic High Index Plastic 1.53-1.60/Trivex Polarized  1.60 High Index Plastic Transitions Signature: Progressive N—Plastic High Index Plastic 1.53-1.60/Trivex Photochromic  1.67 High Index Plastic:	NA NB NA NB NP NA NB NP	СМ
	Photochromic  1.60 High Index Plastic: Progressive N—Plastic High Index Plastic 1.53-1.60/Trivex  1.60 High Index Plastic Polarized: Progressive N—Plastic High Index Plastic 1.53-1.60/Trivex Polarized  1.60 High Index Plastic Transitions Signature: Progressive N—Plastic High Index Plastic 1.53-1.60/Trivex Photochromic  1.67 High Index Plastic: Progressive N—Plastic	NA NB NA NB NP NA NB PP	СМ
	Photochromic  1.60 High Index Plastic: Progressive N—Plastic High Index Plastic 1.53-1.60/Trivex  1.60 High Index Plastic Polarized: Progressive N—Plastic High Index Plastic 1.53-1.60/Trivex Polarized  1.60 High Index Plastic Transitions Signature: Progressive N—Plastic High Index Plastic 1.53-1.60/Trivex Photochromic  1.67 High Index Plastic:	NA NB NA NB NP NA NB NP	СМ
	Photochromic  1.60 High Index Plastic: Progressive N—Plastic High Index Plastic 1.53-1.60/Trivex  1.60 High Index Plastic Polarized: Progressive N—Plastic High Index Plastic 1.53-1.60/Trivex Polarized  1.60 High Index Plastic Transitions Signature: Progressive N—Plastic High Index Plastic 1.53-1.60/Trivex Photochromic  1.67 High Index Plastic: Progressive N—Plastic High Index Plastic High Index Plastic 1.66/1.67	NA NB NA NB NP NA NB PP	CM
	Photochromic  1.60 High Index Plastic: Progressive N—Plastic High Index Plastic 1.53-1.60/Trivex  1.60 High Index Plastic Polarized: Progressive N—Plastic High Index Plastic 1.53-1.60/Trivex Polarized  1.60 High Index Plastic Transitions Signature: Progressive N—Plastic High Index Plastic 1.53-1.60/Trivex Photochromic  1.67 High Index Plastic: Progressive N—Plastic High Index Plastic High Index Plastic 1.66/1.67  1.67 High Index Plastic PhotoFusion:	NA NB NA NB NP NA NB PP NA NH	СМ
	Photochromic  1.60 High Index Plastic: Progressive N—Plastic High Index Plastic 1.53-1.60/Trivex  1.60 High Index Plastic Polarized: Progressive N—Plastic High Index Plastic 1.53-1.60/Trivex Polarized  1.60 High Index Plastic Transitions Signature: Progressive N—Plastic High Index Plastic 1.53-1.60/Trivex Photochromic  1.67 High Index Plastic: Progressive N—Plastic High Index Plastic High Index Plastic 1.66/1.67  1.67 High Index Plastic PhotoFusion: Progressive N—Plastic	NA NB NP NA NB PP NA NH NA	CM
	Photochromic  1.60 High Index Plastic: Progressive N—Plastic High Index Plastic 1.53-1.60/Trivex  1.60 High Index Plastic Polarized: Progressive N—Plastic High Index Plastic 1.53-1.60/Trivex Polarized  1.60 High Index Plastic Transitions Signature: Progressive N—Plastic High Index Plastic 1.53-1.60/Trivex Photochromic  1.67 High Index Plastic: Progressive N—Plastic High Index Plastic High Index Plastic 1.66/1.67  1.67 High Index Plastic PhotoFusion:	NA NB NA NB NP NA NB PP NA NH	CM

1.67 High			
	Index Plastic Polarized:		CM
Progressive	N—Plastic	NA	
High Index	Plastic 1.66/1.67	NH	
Polarized		NP	
1 67 High	Index Plastic sunsync / sunsy	nc	CM
_	-	10	CIVI
	sunsync Elite / sunsync Elite		
XT:		NA	
Progressive			
	Plastic 1.66/1.67	NH	
Photochron	ic	PP	
1 67 High	Index Plastic Transitions		CM
	GEN 8 / XTRActive:		<b>U</b>
		NA	
Progressive		NH	
	Plastic 1.66/1.67	PP	
Photochron	IIC	ГГ	
1.67 Hiah	Index Plastic Sensity:		СМ
Progressive	•	NA	
	Plastic 1.66/1.67	NH	
Photochrom		PP	
		- •	014
	Index Plastic:	<b>.</b>	CM
Progressive	N—Plastic	NA	
High Index	Plastic 1.70 & Above	NJ	
Polycarbor	ate:		СМ
Progressive		NA	· · · ·
Polycarbon		ND	
-		115	
	nate PhotoFusion:		CM
Progressive	N—Plastic	NA	
Polycarbona	ate	ND	
Photochrom	ic	PP	
Polycarbor	ate Polarized:		СМ
Progressive		NA	Olvi
		ND	
Polycarbon	ate		
Polarized		NP	
B.L. I	ate sunsync /		CM
Polycarbor			
	INVE AT / Sunsync Ente /		
sunsync [	Orive XT / sunsync Elite /		
sunsync I sunsync I	Elite XT:	NA	
sunsync I sunsync E Progressive	ilite XT: N—Plastic		
sunsync I sunsync I Progressive Polycarbon	Elite XT: N—Plastic ate	ND	
sunsync I sunsync I Progressive Polycarbon Photochrom	Elite XT: N—Plastic ate ic	ND PP	
sunsync I sunsync I Progressive Polycarbona Photochrom	Elite XT: N—Plastic ate	ND PP	СМ
sunsync I sunsync I Progressive Polycarbona Photochrom	Elite XT:  N—Plastic ate aic ate Transitions Signature GEN	ND PP	СМ
sunsync I sunsync I Progressive Polycarbon Photochrom	Elite XT:  N—Plastic ate ic nate Transitions Signature GEN	ND PP	СМ
sunsync I sunsync I sunsync I Progressive Polycarbon Photochrom  Polycarbor / XTRActive Progressive	Elite XT: N—Plastic ate ic nate Transitions Signature GEN ve: N—Plastic	ND PP	СМ
sunsync I sunsync I sunsync I Progressive Polycarbon Photochrom  Polycarbon / XTRActiv Progressive Polycarbons	Elite XT: N—Plastic ate ic sate Transitions Signature GEN ve: N—Plastic ate	ND PP	СМ
sunsync I sunsync I sunsync I Progressive Polycarbona Photochrom Polycarbon / XTRActiv Progressive Polycarbona Photochrom Photochrom	Elite XT:  N—Plastic hate hic hate Transitions Signature GEN re: N—Plastic hate hate	ND PP	
sunsync I sunsync I sunsync I Progressive Polycarbon Photochrom  Polycarbon / XTRActiv Progressive Polycarbon Photochrom  Polycarbon Photochrom	Elite XT: N—Plastic ate ic sate Transitions Signature GEN ve: N—Plastic ate	ND PP 18 NA ND PP	CM
sunsync I sunsync I sunsync I Progressive Polycarbona Photochrom Polycarbon / XTRActiv Progressive Polycarbona Photochrom Photochrom	Elite XT:  N—Plastic hate hic hate Transitions Signature GEN re: N—Plastic hate hate	ND PP	
sunsync I sunsync I sunsync I Progressive Polycarbon Photochrom  Polycarbon / XTRActiv Progressive Polycarbon Photochrom  Polycarbon Photochrom  Polycarbon Vantage:	Elite XT: N—Plastic ate ic nate Transitions Signature GEN re: N—Plastic ate ic nate Transitions DriveWear /	ND PP 18 NA ND PP	
sunsync I sunsync I sunsync I Progressive Polycarbon Photochrom  Polycarbon / XTRActiv Progressive Polycarbon Photochrom  Polycarbon Photochrom  Polycarbor Vantage: Progressive	Elite XT: N—Plastic ate ic late Transitions Signature GEN Ve: N—Plastic ate ic late late late late late late late late	ND PP	
sunsync I sunsync I sunsync I Progressive Polycarbon Photochrom  Polycarbon / XTRActiv Progressive Polycarbon Photochrom  Polycarbon Vantage: Progressive Polycarbon Vantage:	Elite XT: N—Plastic ate ic late Transitions Signature GEN Ve: N—Plastic ate ic late late late late late late late late	ND PP 18 NA ND PP	
sunsync I sunsync I sunsync I Progressive Polycarbona Photochrom  Polycarbona / XTRActive Progressive Polycarbona Photochrom  Polycarbona Photochrom  Polycarbona Photochrom  Polycarbona Progressive Polycarbona Photochrom	Elite XT: N—Plastic ate ic nate Transitions Signature GEN re: N—Plastic ate ic nate Transitions DriveWear / N—Plastic ate ate ic	ND PP 18 NA ND PP NA ND NP	

	Polycarbonate Sensity:		CM
	Progressive N—Plastic	NA	OW
	Polycarbonate	ND	
	Photochromic	PP	
		ГГ	
	Trivex:		CM
	Progressive N—Plastic	NA	
	High Index Plastic 1.53-1.60/Trivex	NB	
	Trivex Polarized:		CM
	Progressive N—Plastic	NA	<b>U</b>
	High Index Plastic 1.53-1.60/Trivex	NB	
	Polarized	NP	
			014
	Trivex sunsync / sunsync Drive XT:	NIA	CM
	Progressive N—Plastic	NA	
	High Index Plastic 1.53-1.60/Trivex	NB	
	Photochromic	PP	
	Trivex Transitions Signature / XTRActive:		CM
	Progressive N—Plastic	NA	
	High Index Plastic 1.53-1.60/Trivex	NB	
	Photochromic	PP	
	Trivex Transitions Vantage:		CM
		NA	Olvi
	Progressive N—Plastic	NA NB	
	High Index Plastic 1.53-1.60/Trivex	NP	
	Polarized	PP	
	Photochromic	PF	
	Trivex Sensity:		CM
	Progressive N—Plastic	NA	
	High Index Plastic 1.53-1.60/Trivex	NB	
	Photochromic	PP	
UNITY Via	1.50 Plastic:		CM
Plus/Mobile/Wrap	Progressive O—Plastic	OA	
(VSP)	1.50 Plastic sunsync /sunsync Drive XT		CM
(101)	The state of the state of the state of the state of the state of the state of the state of the state of the state of the state of the state of the state of the state of the state of the state of the state of the state of the state of the state of the state of the state of the state of the state of the state of the state of the state of the state of the state of the state of the state of the state of the state of the state of the state of the state of the state of the state of the state of the state of the state of the state of the state of the state of the state of the state of the state of the state of the state of the state of the state of the state of the state of the state of the state of the state of the state of the state of the state of the state of the state of the state of the state of the state of the state of the state of the state of the state of the state of the state of the state of the state of the state of the state of the state of the state of the state of the state of the state of the state of the state of the state of the state of the state of the state of the state of the state of the state of the state of the state of the state of the state of the state of the state of the state of the state of the state of the state of the state of the state of the state of the state of the state of the state of the state of the state of the state of the state of the state of the state of the state of the state of the state of the state of the state of the state of the state of the state of the state of the state of the state of the state of the state of the state of the state of the state of the state of the state of the state of the state of the state of the state of the state of the state of the state of the state of the state of the state of the state of the state of the state of the state of the state of the state of the state of the state of the state of the state of the state of the state of the state of the state of the state of the state of the state of the state of the state of the state of the s		Civi
	/sunsync Elite / sunsync Elite XT:	OA	
	Progressive O—Plastic	PP	
	Photochromic		
	1.50 Plastic PhotoFusion:		CM
	Progressive O—Plastic	OA	
	Photochromic	PP	
	1.50 Plastic Polarized:		CM
	Progressive O—Plastic	OA	
	Polarized	OP	
	1.50 Plastic Transitions Signature GEN 8 /		СМ
	XTRActive:		J.111
	Progressive O—Plastic	OA	
	Photochromic	PP	
			OM
	1.50 Plastic Transitions DriveWear /		СМ
	Vantage:	0.4	
	Progressive O—Plastic	OA	
	Polarized	OP DD	
	Photochromic	PP	
	1.50 Plastic Sensity:		CM
	Progressive O—Plastic	OA	
	Progressive O—Plastic Photochromic	OA PP	

1.60 High Index Plastic:		CM
Progressive O—Plastic	OA	Civi
High Index Plastic 1.53-1.60/Trivex	OB	
		CM
1.60 High Index Plastic Polarized:	OA	CIVI
Progressive O—Plastic	OB	
High Index Plastic 1.53-1.60/Trivex Polarized	OP	
	Oi	
1.60 High Index Plastic Transitions		CM
Signature:	0.4	
Progressive O—Plastic	OA OB	
High Index Plastic 1.53-1.60/Trivex	PP	
Photochromic	ГГ	
1.67 High Index Plastic:		CM
Progressive O—Plastic	OA	
High Index Plastic 1.66/1.67	OH	
1.67 High Index Plastic PhotoFusion:		СМ
Progressive O—Plastic	OA	
High Index Plastic 1.66/1.67	ОН	
Photochromic	PP	
1.67 High Index Plastic Polarized:		CM
Progressive O—Plastic	OA	Civi
High Index Plastic 1.66/1.67	OH	
Polarized	OP	
		014
1.67 High Index Plastic sunsync / sunsync		CM
Drive XT / sunsync Elite / sunsync Elite		
XT:	0.4	
Progressive O—Plastic	OA	
High Index Plastic 1.66/1.67	OH PP	
Photochromic	FF	
1.67 High Index Plastic Transitions		CM
Signature GEN 8 / XTRActive:		
Progressive O—Plastic	OA	
High Index Plastic 1.66/1.67	ОН	
Photochromic	PP	
1.67 High Index Plastic Sensity:		CM
Progressive O—Plastic	OA	O.V.
High Index Plastic 1.66/1.67	OH	
Photochromic	PP	
		CNA
1.74 High Index Plastic:	O4	СМ
<b>1.74 High Index Plastic:</b> Progressive O—Plastic	OA O L	СМ
1.74 High Index Plastic: Progressive O—Plastic High Index Plastic 1.70 & Above	OA OJ	
1.74 High Index Plastic: Progressive O—Plastic High Index Plastic 1.70 & Above Polycarbonate:	OJ	СМ
1.74 High Index Plastic: Progressive O—Plastic High Index Plastic 1.70 & Above  Polycarbonate: Progressive O—Plastic	OJ OA	
1.74 High Index Plastic: Progressive O—Plastic High Index Plastic 1.70 & Above Polycarbonate:	OJ	
1.74 High Index Plastic: Progressive O—Plastic High Index Plastic 1.70 & Above  Polycarbonate: Progressive O—Plastic Polycarbonate	OJ OA	
1.74 High Index Plastic: Progressive O—Plastic High Index Plastic 1.70 & Above  Polycarbonate: Progressive O—Plastic Polycarbonate  Polycarbonate PhotoFusion:	OJ OA	СМ
1.74 High Index Plastic: Progressive O—Plastic High Index Plastic 1.70 & Above  Polycarbonate: Progressive O—Plastic Polycarbonate	OJ OA OD	СМ
1.74 High Index Plastic: Progressive O—Plastic High Index Plastic 1.70 & Above  Polycarbonate: Progressive O—Plastic Polycarbonate PhotoFusion: Progressive O—Plastic	OA OD	СМ
1.74 High Index Plastic: Progressive O—Plastic High Index Plastic 1.70 & Above  Polycarbonate: Progressive O—Plastic Polycarbonate Polycarbonate PhotoFusion: Progressive O—Plastic Polycarbonate Photochromic	OA OD OA OD	СМ
1.74 High Index Plastic: Progressive O—Plastic High Index Plastic 1.70 & Above  Polycarbonate: Progressive O—Plastic Polycarbonate PhotoFusion: Progressive O—Plastic Polycarbonate PhotoFusion: Progressive O—Plastic Polycarbonate Photochromic  Polycarbonate Polarized:	OA OD OA OD PP	СМ
1.74 High Index Plastic: Progressive O—Plastic High Index Plastic 1.70 & Above  Polycarbonate: Progressive O—Plastic Polycarbonate PhotoFusion: Progressive O—Plastic Polycarbonate Photochromic  Polycarbonate Polarized: Progressive O—Plastic	OA OD OA OD PP	СМ
1.74 High Index Plastic: Progressive O—Plastic High Index Plastic 1.70 & Above  Polycarbonate: Progressive O—Plastic Polycarbonate PhotoFusion: Progressive O—Plastic Polycarbonate PhotoFusion: Progressive O—Plastic Polycarbonate Photochromic  Polycarbonate Polarized:	OA OD OA OD PP	СМ

	Polycarbonate sunsync / sunsync Drive XT / sunsync Elite / sunsync Elite XT: Progressive O—Plastic Polycarbonate Photochromic	OA OD PP	СМ
	Polycarbonate Transitions Signature GEN 8 / XTRActive: Progressive O—Plastic Polycarbonate Photochromic	OA OD PP	СМ
	Polycarbonate Transitions DriveWear / Vantage: Progressive O—Plastic Polycarbonate Polarized Photochromic	OA OD OP PP	СМ
	Polycarbonate Sensity: Progressive O—Plastic Polycarbonate Photochromic	OA OD PP	СМ
	<b>Trivex:</b> Progressive O—Plastic High Index Plastic 1.53-1.60/Trivex	OA OB	СМ
	Trivex Polarized: Progressive O—Plastic High Index Plastic 1.53-1.60/Trivex Polarized	OA OB OP	CM
	Trivex sunsync / sunsync Drive XT: Progressive O—Plastic High Index Plastic 1.53-1.60/Trivex Photochromic	OA OB PP	СМ
	Trivex Transitions Signature / XTRActive: Progressive O—Plastic High Index Plastic 1.53-1.60/Trivex Photochromic	OA OB PP	СМ
	Trivex Transitions Vantage: Progressive O—Plastic High Index Plastic 1.53-1.60/Trivex Polarized Photochromic	OA OB OP PP	СМ
	Trivex Sensity: Progressive O—Plastic High Index Plastic 1.53-1.60/Trivex Photochromic	OA OB PP	СМ
UNITY Via OfficePro 5 ft, 10 ft	<b>1.50 Plastic:</b> Near Variable Focus - Plastic	IA	
(VSP)	1.50 Plastic sunsync / sunsync Elite / sunsync Elite XT / sunsync Drive XT: Near Variable Focus - Plastic Photochromic	IA PP	

	1.50 Plastic Polarized:	
	Near Variable Focus - Plastic	IA
	Polarized - Plastic A	DA
	1.60 High Index Plastic:	
	Near Variable Focus - Plastic	IA
	NVF - High Index Plastic 1.53-1.60/Trivex	IB
	1.60 High Index Plastic sunsync:	
	Near Variable Focus - Plastic	IA
	NVF - High Index Plastic 1.53-1.60/Trivex	IB
	Photochromic – Plastic B	PP
		1 1
	1.60 High Index Plastic Polarized:	
	Near Variable Focus - Plastic	IA
	High Index Plastic 1.53-1.60/Trivex	DB
	Polarized - Plastic A	DA
	1.67 High Index Plastic:	
	Near Variable Focus - Plastic	IA
	NVF - High-Index Plastic 1.66/1.67	II
	1.67 High Index Plastic sunsync / sunsync	
	Elite / sunsync Elite XT/ sunsync Drive XT:	
	Near Variable Focus - Plastic	IA
	NVF - High-Index Plastic 1.66/1.67	II
	Photochromic – Plastic B	PP
	Delveenheneter	
	Polycarbonate:	
	Near Variable Focus - Plastic	IA
	NVF - Polycarbonate	ID
	Debased and a superior of the first	
	Polycarbonate sunsync / sunsync Elite /	
	sunsync Elite XT / sunsync Drive XT:	10
	sunsync Elite XT / sunsync Drive XT: Near Variable Focus - Plastic	IA
	sunsync Elite XT / sunsync Drive XT:	ID
	sunsync Elite XT / sunsync Drive XT: Near Variable Focus - Plastic	
	sunsync Elite XT / sunsync Drive XT: Near Variable Focus - Plastic NVF - Polycarbonate Photochromic	ID
	sunsync Elite XT / sunsync Drive XT: Near Variable Focus - Plastic NVF - Polycarbonate Photochromic  Polycarbonate Polarized:	ID PP
	sunsync Elite XT / sunsync Drive XT: Near Variable Focus - Plastic NVF - Polycarbonate Photochromic  Polycarbonate Polarized: Near Variable Focus - Plastic	ID PP
	sunsync Elite XT / sunsync Drive XT: Near Variable Focus - Plastic NVF - Polycarbonate Photochromic  Polycarbonate Polarized: Near Variable Focus - Plastic Polarized Polycarbonate	ID PP IA DD
	sunsync Elite XT / sunsync Drive XT: Near Variable Focus - Plastic NVF - Polycarbonate Photochromic  Polycarbonate Polarized: Near Variable Focus - Plastic	ID PP
	sunsync Elite XT / sunsync Drive XT: Near Variable Focus - Plastic NVF - Polycarbonate Photochromic  Polycarbonate Polarized: Near Variable Focus - Plastic Polarized Polycarbonate Polarized - Plastic A	ID PP IA DD
	sunsync Elite XT / sunsync Drive XT: Near Variable Focus - Plastic NVF - Polycarbonate Photochromic  Polycarbonate Polarized: Near Variable Focus - Plastic Polarized Polycarbonate Polarized - Plastic A  Trivex:	ID PP IA DD DA
	sunsync Elite XT / sunsync Drive XT: Near Variable Focus - Plastic NVF - Polycarbonate Photochromic  Polycarbonate Polarized: Near Variable Focus - Plastic Polarized Polycarbonate Polarized - Plastic A  Trivex: Near Variable Focus - Plastic	ID PP IA DD DA IA
	sunsync Elite XT / sunsync Drive XT: Near Variable Focus - Plastic NVF - Polycarbonate Photochromic  Polycarbonate Polarized: Near Variable Focus - Plastic Polarized Polycarbonate Polarized - Plastic A  Trivex:	ID PP IA DD DA
	sunsync Elite XT / sunsync Drive XT: Near Variable Focus - Plastic NVF - Polycarbonate Photochromic  Polycarbonate Polarized: Near Variable Focus - Plastic Polarized Polycarbonate Polarized - Plastic A  Trivex: Near Variable Focus - Plastic NVF - High Index Plastic 1.53-1.60/Trivex	ID PP IA DD DA IA
	sunsync Elite XT / sunsync Drive XT: Near Variable Focus - Plastic NVF - Polycarbonate Photochromic  Polycarbonate Polarized: Near Variable Focus - Plastic Polarized Polycarbonate Polarized - Plastic A  Trivex: Near Variable Focus - Plastic NVF - High Index Plastic 1.53-1.60/Trivex  Trivex sunsync / sunsync Drive XT:	ID PP IA DD DA IA IB
	sunsync Elite XT / sunsync Drive XT: Near Variable Focus - Plastic NVF - Polycarbonate Photochromic  Polycarbonate Polarized: Near Variable Focus - Plastic Polarized Polycarbonate Polarized - Plastic A  Trivex: Near Variable Focus - Plastic NVF - High Index Plastic 1.53-1.60/Trivex  Trivex sunsync / sunsync Drive XT: Near Variable Focus - Plastic	ID PP IA DD DA IA IB
	sunsync Elite XT / sunsync Drive XT: Near Variable Focus - Plastic NVF - Polycarbonate Photochromic  Polycarbonate Polarized: Near Variable Focus - Plastic Polarized Polycarbonate Polarized - Plastic A  Trivex: Near Variable Focus - Plastic NVF - High Index Plastic 1.53-1.60/Trivex  Trivex sunsync / sunsync Drive XT: Near Variable Focus - Plastic NVF - High Index Plastic 1.53-1.60/Trivex	ID PP IA DD DA IA IB
	sunsync Elite XT / sunsync Drive XT: Near Variable Focus - Plastic NVF - Polycarbonate Photochromic  Polycarbonate Polarized: Near Variable Focus - Plastic Polarized Polycarbonate Polarized - Plastic A  Trivex: Near Variable Focus - Plastic NVF - High Index Plastic 1.53-1.60/Trivex  Trivex sunsync / sunsync Drive XT: Near Variable Focus - Plastic	ID PP IA DD DA IA IB
	sunsync Elite XT / sunsync Drive XT: Near Variable Focus - Plastic NVF - Polycarbonate Photochromic  Polycarbonate Polarized: Near Variable Focus - Plastic Polarized Polycarbonate Polarized - Plastic A  Trivex: Near Variable Focus - Plastic NVF - High Index Plastic 1.53-1.60/Trivex  Trivex sunsync / sunsync Drive XT: Near Variable Focus - Plastic NVF - High Index Plastic 1.53-1.60/Trivex	ID PP IA DD DA IA IB
	sunsync Elite XT / sunsync Drive XT: Near Variable Focus - Plastic NVF - Polycarbonate Photochromic  Polycarbonate Polarized: Near Variable Focus - Plastic Polarized Polycarbonate Polarized - Plastic A  Trivex: Near Variable Focus - Plastic NVF - High Index Plastic 1.53-1.60/Trivex  Trivex sunsync / sunsync Drive XT: Near Variable Focus - Plastic NVF - High Index Plastic 1.53-1.60/Trivex Photochromic  Trivex Polarized:	ID PP IA DD DA IA IB
	sunsync Elite XT / sunsync Drive XT: Near Variable Focus - Plastic NVF - Polycarbonate Photochromic  Polycarbonate Polarized: Near Variable Focus - Plastic Polarized Polycarbonate Polarized - Plastic A  Trivex: Near Variable Focus - Plastic NVF - High Index Plastic 1.53-1.60/Trivex  Trivex sunsync / sunsync Drive XT: Near Variable Focus - Plastic NVF - High Index Plastic 1.53-1.60/Trivex Photochromic  Trivex Polarized: Near Variable Focus - Plastic	ID PP  IA DD DA  IA IB  IA IB PP
	sunsync Elite XT / sunsync Drive XT: Near Variable Focus - Plastic NVF - Polycarbonate Photochromic  Polycarbonate Polarized: Near Variable Focus - Plastic Polarized Polycarbonate Polarized - Plastic A  Trivex: Near Variable Focus - Plastic NVF - High Index Plastic 1.53-1.60/Trivex  Trivex sunsync / sunsync Drive XT: Near Variable Focus - Plastic NVF - High Index Plastic 1.53-1.60/Trivex Photochromic  Trivex Polarized: Near Variable Focus - Plastic High Index Plastic 1.53-1.60/Trivex	ID PP  IA DD DA  IA IB  IA IB PP  IA DB
	sunsync Elite XT / sunsync Drive XT: Near Variable Focus - Plastic NVF - Polycarbonate Photochromic  Polycarbonate Polarized: Near Variable Focus - Plastic Polarized Polycarbonate Polarized - Plastic A  Trivex: Near Variable Focus - Plastic NVF - High Index Plastic 1.53-1.60/Trivex  Trivex sunsync / sunsync Drive XT: Near Variable Focus - Plastic NVF - High Index Plastic 1.53-1.60/Trivex Photochromic  Trivex Polarized: Near Variable Focus - Plastic	ID PP  IA DD DA  IA IB  IA IB PP
Universal B	sunsync Elite XT / sunsync Drive XT: Near Variable Focus - Plastic NVF - Polycarbonate Photochromic  Polycarbonate Polarized: Near Variable Focus - Plastic Polarized Polycarbonate Polarized - Plastic A  Trivex: Near Variable Focus - Plastic NVF - High Index Plastic 1.53-1.60/Trivex  Trivex sunsync / sunsync Drive XT: Near Variable Focus - Plastic NVF - High Index Plastic 1.53-1.60/Trivex Photochromic  Trivex Polarized: Near Variable Focus - Plastic High Index Plastic 1.53-1.60/Trivex	ID PP  IA DD DA  IA IB  IA IB PP  IA DB
	sunsync Elite XT / sunsync Drive XT: Near Variable Focus - Plastic NVF - Polycarbonate Photochromic  Polycarbonate Polarized: Near Variable Focus - Plastic Polarized Polycarbonate Polarized - Plastic A  Trivex: Near Variable Focus - Plastic NVF - High Index Plastic 1.53-1.60/Trivex  Trivex sunsync / sunsync Drive XT: Near Variable Focus - Plastic NVF - High Index Plastic 1.53-1.60/Trivex Photochromic  Trivex Polarized: Near Variable Focus - Plastic High Index Plastic 1.53-1.60/Trivex Polarized - Plastic A  1.50 Plastic:	ID PP  IA DD DA  IA IB  IA IB PP  IA DB
Universal B (IOT)	sunsync Elite XT / sunsync Drive XT: Near Variable Focus - Plastic NVF - Polycarbonate Photochromic  Polycarbonate Polarized: Near Variable Focus - Plastic Polarized Polycarbonate Polarized - Plastic A  Trivex: Near Variable Focus - Plastic NVF - High Index Plastic 1.53-1.60/Trivex  Trivex sunsync / sunsync Drive XT: Near Variable Focus - Plastic NVF - High Index Plastic 1.53-1.60/Trivex Photochromic  Trivex Polarized: Near Variable Focus - Plastic High Index Plastic 1.53-1.60/Trivex Polarized - Plastic A  1.50 Plastic: Progressive K—Plastic	ID PP  IA DD DA  IA IB  IA IB PP  IA DB DA
	sunsync Elite XT / sunsync Drive XT: Near Variable Focus - Plastic NVF - Polycarbonate Photochromic  Polycarbonate Polarized: Near Variable Focus - Plastic Polarized Polycarbonate Polarized - Plastic A  Trivex: Near Variable Focus - Plastic NVF - High Index Plastic 1.53-1.60/Trivex  Trivex sunsync / sunsync Drive XT: Near Variable Focus - Plastic NVF - High Index Plastic 1.53-1.60/Trivex Photochromic  Trivex Polarized: Near Variable Focus - Plastic High Index Plastic 1.53-1.60/Trivex Polarized - Plastic A  1.50 Plastic: Progressive K—Plastic  1.50 Plastic sunsync:	ID PP  IA DD DA  IA IB  IA DB DA  KA
	sunsync Elite XT / sunsync Drive XT: Near Variable Focus - Plastic NVF - Polycarbonate Photochromic  Polycarbonate Polarized: Near Variable Focus - Plastic Polarized Polycarbonate Polarized - Plastic A  Trivex: Near Variable Focus - Plastic NVF - High Index Plastic 1.53-1.60/Trivex  Trivex sunsync / sunsync Drive XT: Near Variable Focus - Plastic NVF - High Index Plastic 1.53-1.60/Trivex Photochromic  Trivex Polarized: Near Variable Focus - Plastic High Index Plastic 1.53-1.60/Trivex Polarized - Plastic A  1.50 Plastic: Progressive K—Plastic Progressive K—Plastic	ID PP  IA DD DA  IA IB  IA OB DA  KA  KA
	sunsync Elite XT / sunsync Drive XT: Near Variable Focus - Plastic NVF - Polycarbonate Photochromic  Polycarbonate Polarized: Near Variable Focus - Plastic Polarized Polycarbonate Polarized - Plastic A  Trivex: Near Variable Focus - Plastic NVF - High Index Plastic 1.53-1.60/Trivex  Trivex sunsync / sunsync Drive XT: Near Variable Focus - Plastic NVF - High Index Plastic 1.53-1.60/Trivex Photochromic  Trivex Polarized: Near Variable Focus - Plastic High Index Plastic 1.53-1.60/Trivex Polarized - Plastic A  1.50 Plastic: Progressive K—Plastic  1.50 Plastic sunsync:	IA DD DA  IA IB  IA DB DA  KA

	4 FO Disatis Disata Francisco	
	1.50 Plastic PhotoFusion:	144
	Progressive K—Plastic	KA
	Photochromic	PP
	1.50 Plastic Photochromic / Transitions	
	Signature GEN 8 / XTRActive:	
		KA
	Progressive K—Plastic	PP
	Photochromic	1 1
	1.50 Plastic Polarized:	
	Progressive K—Plastic	KA
	Polarized	KP
	1.50 Plastic Transitions DriveWear /	
	Vantage:	14.4
	Progressive K—Plastic	KA
	Polarized	KP
	Photochromic	PP
	1.60 High Index Plastic:	
	_	KA
	Progressive K—Plastic	
	High Index Plastic 1.53-1.60/Trivex	KB
	1.60 High Index Plastic sunsync:	
	Progressive K—Plastic	KA
	High Index Plastic 1.53-1.60/Trivex	KB
	Photochromic	PP
		* 1
	1.60 High Index Plastic Photochromic /	
	Transitions Signature:	
	Progressive K—Plastic	KA
	High Index Plastic 1.53-1.60/Trivex	KB
	Photochromic	PP
	1.60 High Index Plastic Polarized:	144
	Progressive K—Plastic	KA
	High Index Plastic 1.53-1.60/Trivex	KB
	Polarized	KP
	1.67 High Index Plastic:	
1		
	Progressive K Plastic	KΔ
	Progressive K—Plastic	KA
	High Index Plastic 1.66/1.67	KA KH
		KH
	High Index Plastic 1.66/1.67	
	High Index Plastic 1.66/1.67  1.67 High Index Plastic PhotoFusion: Progressive K—Plastic	KH
	High Index Plastic 1.66/1.67  1.67 High Index Plastic PhotoFusion: Progressive K—Plastic High Index Plastic 1.66/1.67	KH KA
	High Index Plastic 1.66/1.67  1.67 High Index Plastic PhotoFusion: Progressive K—Plastic High Index Plastic 1.66/1.67 Photochromic	KA KH
	High Index Plastic 1.66/1.67  1.67 High Index Plastic PhotoFusion: Progressive K—Plastic High Index Plastic 1.66/1.67 Photochromic  1.67 High Index Plastic Photochromic /	KA KH
	High Index Plastic 1.66/1.67  1.67 High Index Plastic PhotoFusion: Progressive K—Plastic High Index Plastic 1.66/1.67 Photochromic  1.67 High Index Plastic Photochromic / Transitions Signature GEN 8 / XTRActive:	KA KH PP
	High Index Plastic 1.66/1.67  1.67 High Index Plastic PhotoFusion: Progressive K—Plastic High Index Plastic 1.66/1.67 Photochromic  1.67 High Index Plastic Photochromic /	KA KH PP
	High Index Plastic 1.66/1.67  1.67 High Index Plastic PhotoFusion: Progressive K—Plastic High Index Plastic 1.66/1.67 Photochromic  1.67 High Index Plastic Photochromic / Transitions Signature GEN 8 / XTRActive:	KA KH PP KA KH
	High Index Plastic 1.66/1.67  1.67 High Index Plastic PhotoFusion: Progressive K—Plastic High Index Plastic 1.66/1.67 Photochromic  1.67 High Index Plastic Photochromic / Transitions Signature GEN 8 / XTRActive: Progressive K—Plastic	KA KH PP
	High Index Plastic 1.66/1.67  1.67 High Index Plastic PhotoFusion: Progressive K—Plastic High Index Plastic 1.66/1.67 Photochromic  1.67 High Index Plastic Photochromic / Transitions Signature GEN 8 / XTRActive: Progressive K—Plastic High Index Plastic 1.66/1.67 Photochromic	KA KH PP KA KH
	High Index Plastic 1.66/1.67  1.67 High Index Plastic PhotoFusion: Progressive K—Plastic High Index Plastic 1.66/1.67 Photochromic  1.67 High Index Plastic Photochromic / Transitions Signature GEN 8 / XTRActive: Progressive K—Plastic High Index Plastic 1.66/1.67 Photochromic  1.67 High Index Plastic Polarized:	KA KH PP KA KH PP
	High Index Plastic 1.66/1.67  1.67 High Index Plastic PhotoFusion: Progressive K—Plastic High Index Plastic 1.66/1.67 Photochromic  1.67 High Index Plastic Photochromic / Transitions Signature GEN 8 / XTRActive: Progressive K—Plastic High Index Plastic 1.66/1.67 Photochromic  1.67 High Index Plastic Polarized: Progressive K—Plastic	KA KH PP KA KH PP
	High Index Plastic 1.66/1.67  1.67 High Index Plastic PhotoFusion: Progressive K—Plastic High Index Plastic 1.66/1.67 Photochromic  1.67 High Index Plastic Photochromic / Transitions Signature GEN 8 / XTRActive: Progressive K—Plastic High Index Plastic 1.66/1.67 Photochromic  1.67 High Index Plastic Polarized: Progressive K—Plastic High Index Plastic 1.66/1.67	KA KH PP  KA KH PP  KA KH KH
	High Index Plastic 1.66/1.67  1.67 High Index Plastic PhotoFusion: Progressive K—Plastic High Index Plastic 1.66/1.67 Photochromic  1.67 High Index Plastic Photochromic / Transitions Signature GEN 8 / XTRActive: Progressive K—Plastic High Index Plastic 1.66/1.67 Photochromic  1.67 High Index Plastic Polarized: Progressive K—Plastic	KA KH PP  KA KH PP
	High Index Plastic 1.66/1.67  1.67 High Index Plastic PhotoFusion: Progressive K—Plastic High Index Plastic 1.66/1.67 Photochromic  1.67 High Index Plastic Photochromic / Transitions Signature GEN 8 / XTRActive: Progressive K—Plastic High Index Plastic 1.66/1.67 Photochromic  1.67 High Index Plastic Polarized: Progressive K—Plastic High Index Plastic High Index Plastic High Index Plastic Plastic High Index Plastic 1.66/1.67 Polarized	KA KH PP  KA KH PP  KA KH PP
	1.67 High Index Plastic PhotoFusion: Progressive K—Plastic High Index Plastic 1.66/1.67 Photochromic  1.67 High Index Plastic Photochromic / Transitions Signature GEN 8 / XTRActive: Progressive K—Plastic High Index Plastic 1.66/1.67 Photochromic  1.67 High Index Plastic Polarized: Progressive K—Plastic High Index Plastic Polarized: Progressive K—Plastic High Index Plastic 1.66/1.67 Polarized  1.74 High Index Plastic:	KA KH PP  KA KH PP  KA KH PP
	High Index Plastic 1.66/1.67  1.67 High Index Plastic PhotoFusion: Progressive K—Plastic High Index Plastic 1.66/1.67 Photochromic  1.67 High Index Plastic Photochromic / Transitions Signature GEN 8 / XTRActive: Progressive K—Plastic High Index Plastic 1.66/1.67 Photochromic  1.67 High Index Plastic Polarized: Progressive K—Plastic High Index Plastic High Index Plastic High Index Plastic Plastic High Index Plastic 1.66/1.67 Polarized	KA KH PP  KA KH PP  KA KH PP

	Deliveral control		
	Polycarbonate:	1.6.0	
	Progressive K—Plastic	KA	
	Polycarbonate	KD	
	Polycarbonate sunsync:		
	Progressive K—Plastic	KA	
		KD	
	Polycarbonate		
	Photochromic	PP	
	Polycarbonate PhotoFusion:		
	Progressive K—Plastic	KA	
	Polycarbonate	KD	
	Photochromic	PP	
	Polycarbonate Photochromic / Transitions	<b>3</b>	
	Signature GEN 8 / XTRActive:		
	Progressive K—Plastic	KA	
	Polycarbonate	KD	
	Photochromic	PP	
	Polycarbonate Polarized:	163	
	Progressive K—Plastic	KA	
	Polycarbonate	KD	
	Polarized	KP	
	Debreeshanete Transitions DriveWeer		
	Polycarbonate Transitions DriveWear		
	/Vantage:	1.7.4	
	Progressive K—Plastic	KA	
	Polycarbonate	KD	
	Polarized	KP	
	Photochromic	PP	
	Trivex:	1.6.0	
	Progressive K—Plastic	KA	
	High Index Plastic 1.53-1.60/Trivex	KB	
	Trivex sunsync:		
	Progressive K—Plastic	KA	
	High Index Plastic 1.53-1.60/Trivex	KB	
		PP	
	Photochromic	PP	
	Trivex Photochromic / Transitions		
	Signature / XTRActive:		
	Progressive K—Plastic	KA	
		KB	
	High Index Plastic 1.53-1.60/Trivex	PP	
	Photochromic		
	Trivex Transitions Vantage:		
	Progressive K—Plastic	KA	
	High Index Plastic 1.53-1.60/Trivex	KB	
	Polarized	KP	
	Photochromic	PP	
		1 1	
	Trivex Polarized:		
	Progressive K—Plastic	KA	
	High Index Plastic 1.53-1.60/Trivex	KB	
	Polarized	FP	
LITHOCON			1.0
UTMC Coating (SOLA)	Anti-Reflective Coating B	QN	LC
V	1		
	4.60 High Index Class		
Varilux Comfort	1.60 High Index Clear Glass:	ır	
(Essilor)	Progressive J—Glass/High Index Glass	JE	

	1.60 High Index Glass Photochromic:	
	Progressive J—Glass/High Index Glass	JE
	Photochromic—Glass	PM
		1 101
Varilux Comfort 2	1.50 Plastic:	
(Essilor)	Progressive J—Plastic	JA
	1.50 Plastic Transitions Signature GEN 8 /	
	XTRActive:	
		JA
	Progressive J—Plastic Photochromic	PP
	1.60 High Index Plastic:	
	Progressive J—Plastic	JA
	High Index Plastic 1.53-1.60/Trivex	JB
	1.60 High Index Plastic Transitions	
	_	
	Signature GEN 8:	JA
	Progressive J—Plastic	JB
	High Index Plastic 1.53-1.60/Trivex	PP
	Photochromic	
	1.67 High Index Plastic:	
	Progressive J—Plastic	JA
	High Index Plastic 1.66/1.67	JH
	1.67 High Index Plastic Transitions	
	Signature GEN 8 / XTRActive:	1.0
	Progressive J—Plastic	JA
	High Index Plastic 1.66/1.67	JH
	Photochromic	PP
	Polycarbonate Transitions Signature GEN 8:	
		FA
	Progressive F—Plastic	FD
	Polycarbonate	PP
	Photochromic	PF
	Airwear:	
	Progressive J—Plastic	JA
	Polycarbonate	JD
	Airwear Polarized:	IΛ
	Progressive J—Plastic	JA
	Polycarbonate	JD
	Polarized	JP
	Airwear Transitions Signature /	
	XTRActive:	1.0
	Progressive J—Plastic	JA
	Polycarbonate	JD
	Photochromic	PP
Varilux Comfort W2+	1.50 Plastic:	
(Essilor)	Progressive F—Plastic	FA
(,	6	
	1.50 Plastic Transitions Signature GEN 8 /	
	XTRActive:	ΕΔ.
I .	Progressive F—Plastic	FA
		DD
	Photochromic	PP
	Photochromic	PP
	Photochromic  1.50 Plastic Polarized:	
	Photochromic	FA FP

	1.60 High Index Plastic:	ГΛ	
	Progressive F—Plastic High Index Plastic 1.53-1.60/Trivex	FA FB	
	1.60 High Index Plastic Transitions		
	Signature GEN 8:		
	Progressive F—Plastic	FA	
	High Index Plastic 1.53-1.60/Trivex	FB PP	
	Photochromic		
	1.67 High Index Plastic:	FA	
	Progressive F—Plastic High Index Plastic 1.66/1.67	FH	
	1.67 High Index Plastic Transitions		
	Signature GEN 8 / XTRActive:	FA	
	Progressive F—Plastic High Index Plastic 1.66/1.67	FH	
	Photochromic	PP	
	1.67 High Index Plastic Polarized:		
	Progressive F—Plastic	FA	
	High Index Plastic 1.66/1.67	FH	
	Polarized	FP	
	Polycarbonate:	Ε.Δ	
	Progressive F—Plastic Polycarbonate	FA FD	
	Polycarbonate Polarized: Progressive F—Plastic	FA	
	Polycarbonate	FD	
	Polarized	FP	
	Polycarbonate Transitions Signature GEN 8		
	/XTRActive:	Ε.Δ	
	Progressive F—Plastic	FA FD	
	Polycarbonate Photochromic	PP	
	Trivex:		
	Progressive F—Plastic	FA	
	High Index Plastic 1.53-1.60/Trivex	FB	
	Trivex Transitions Signature GEN 8:		
	Progressive F—Plastic	FA	
	High Index Plastic 1.53-1.60/Trivex Photochromic	FB PP	
Varilux Comfort W2+	1.50 Plastic:		СМ
FIT (Essilor)	Progressive O—Plastic	OA	Civi
,	1.50 Plastic Transitions Signature GEN 8 /		СМ
	XTRActive:		
	Progressive O—Plastic	OA	
	Photochromic	PP	
	1.50 Plastic Polaized	0.4	СМ
	Progressive O—Plastic Polarized	OA OP	
		<u> </u>	CM
	<b>1.60 High Index Plastic:</b> Progressive O—Plastic	OA	СМ
	High Index Plastic 1.53-1.60/Trivex	OB	
	<u> </u>		

	1 60 High Index Plactic Transitions		CM
	1.60 High Index Plastic Transitions		Civi
	Signature GEN 8:	OA	
	Progressive O—Plastic	OB	
	High Index Plastic 1.53-1.60/Trivex	PP	
	Photochromic		
	1.67 High Index Plastic:		CM
	Progressive O—Plastic	OA	
	High Index Plastic 1.66/1.67	ОН	
	1.67 High Index Plastic Transitions		СМ
	Signature GEN 8 / XTRActive:		• • • • • • • • • • • • • • • • • • • •
	Progressive O—Plastic	OA	
	High Index Plastic 1.66/1.67	OH	
	Photochromic	PP	
	1.67 High Index Plastic Polarized:	0.4	СМ
	Progressive O—Plastic	OA	
	High Index Plastic 1.66/1.67	OH	
	Polarized	OP	
	Polycarbonate:		CM
	Progressive O—Plastic	OA	
	Polycarbonate	OD	
	Polycarbonate Polarized:		CM
	Progressive O—Plastic	OA	Olvi
	Polycarbonate	OD	
	Polarized	OP	
			014
	Polycarbonate Transitions Signature GEN 8		CM
	/XTRActive:	0.4	
	Progressive O—Plastic	OA	
	Polycarbonate	OD	
	Photochromic	PP	
	Trivex:		CM
	Progressive O—Plastic	OA	
	High Index Plastic 1.53-1.60/Trivex	ОВ	
	Trivex Transitions Signature GEN 8 /		CM
	XTRActive:		Civi
		OA	
	Progressive O—Plastic	OB	
	High Index Plastic 1.53-1.60/Trivex	PP	
14 11 4 4	Photochromic		
Varilux Comfort 2	1.50 Plastic:	E 4	
DRx/Short	Progressive F—Plastic	FA	
(Essilor)	1.50 Plastic Polarized:		
	Progressive F—Plastic	FA	
	Polarized	FP	
	1.50 Plastic Transitions Signature GEN 8 /		
	XTRActive:		
	Progressive F—Plastic	FA	
	Photochromic	PP	
	1.60 High Index Plastic:	ΕΛ	
	Progressive F—Plastic High Index Plastic 1.53-1.60/Trivex	FA FB	

1.60 High Index Plastic Transitions	
Signature GEN 8:	
Progressive F—Plastic	FA
High Index Plastic 1.53-1.60/Trivex	FB
Photochromic	PP
Photochioniic	• •
1.67 High Index Plastic:	
Progressive F—Plastic	FA
High Index Plastic 1.66/1.67	FH
1.67 High Index Plastic Polarized:	
Progressive F—Plastic	FA
High Index Plastic 1.66/1.67	FH
Polarized	FP
1.67 High Index Plastic Transitions	
Signature GEN 8 / XTRActive:	
Progressive F—Plastic	FA
High Index Plastic 1.66/1.67	FH
Photochromic	PP
	· -
1.74 High Index Plastic:	
Progressive F—Plastic	FA
High Index Plastic 1. 70 & Above	FJ
	-
1.74 High Index Plastic w/ applicable AR:	
Progressive F—Plastic	FA
High Index Plastic 1.70 & Above	FJ
Anti Reflective Coating D	QV
UV Protection - Backside	BV
OVITOLECTION - Backside	51
Crizal Avance UV, Crizal Prevencia and Crizal	
Crizal Avance UV, Crizal Prevencia and Crizal Sapphire 360 UV	
Sapphire 360 UV	
Sapphire 360 UV  1.74 High Index Plastic Transitions	
Sapphire 360 UV  1.74 High Index Plastic Transitions Signature:	ΕΛ
Sapphire 360 UV  1.74 High Index Plastic Transitions Signature: Progressive F—Plastic	FA
Sapphire 360 UV  1.74 High Index Plastic Transitions Signature: Progressive F—Plastic High Index Plastic 1. 70 & Above	FJ
Sapphire 360 UV  1.74 High Index Plastic Transitions Signature: Progressive F—Plastic	
Sapphire 360 UV  1.74 High Index Plastic Transitions Signature: Progressive F—Plastic High Index Plastic 1. 70 & Above Photochromic	FJ
Sapphire 360 UV  1.74 High Index Plastic Transitions Signature: Progressive F—Plastic High Index Plastic 1. 70 & Above Photochromic  Polycarbonate Transitions Signature	FJ
Sapphire 360 UV  1.74 High Index Plastic Transitions Signature: Progressive F—Plastic High Index Plastic 1. 70 & Above Photochromic  Polycarbonate Transitions Signature GEN 8:	FJ PP
Sapphire 360 UV  1.74 High Index Plastic Transitions Signature: Progressive F—Plastic High Index Plastic 1. 70 & Above Photochromic  Polycarbonate Transitions Signature GEN 8: Progressive F—Plastic	FJ PP FA
Sapphire 360 UV  1.74 High Index Plastic Transitions Signature: Progressive F—Plastic High Index Plastic 1. 70 & Above Photochromic  Polycarbonate Transitions Signature GEN 8:	FJ PP FA FD
Sapphire 360 UV  1.74 High Index Plastic Transitions Signature: Progressive F—Plastic High Index Plastic 1. 70 & Above Photochromic  Polycarbonate Transitions Signature GEN 8: Progressive F—Plastic	FJ PP FA
Sapphire 360 UV  1.74 High Index Plastic Transitions Signature: Progressive F—Plastic High Index Plastic 1. 70 & Above Photochromic  Polycarbonate Transitions Signature GEN 8: Progressive F—Plastic Polycarbonate Photochromic	FJ PP FA FD
Sapphire 360 UV  1.74 High Index Plastic Transitions Signature: Progressive F—Plastic High Index Plastic 1. 70 & Above Photochromic  Polycarbonate Transitions Signature GEN 8: Progressive F—Plastic Polycarbonate Photochromic  Airwear:	FJ PP FA FD PP
Sapphire 360 UV  1.74 High Index Plastic Transitions Signature: Progressive F—Plastic High Index Plastic 1. 70 & Above Photochromic  Polycarbonate Transitions Signature GEN 8: Progressive F—Plastic Polycarbonate Photochromic  Airwear: Progressive F—Plastic	FJ PP FA FD PP
Sapphire 360 UV  1.74 High Index Plastic Transitions Signature: Progressive F—Plastic High Index Plastic 1. 70 & Above Photochromic  Polycarbonate Transitions Signature GEN 8: Progressive F—Plastic Polycarbonate Photochromic  Airwear:	FJ PP FA FD PP
Sapphire 360 UV  1.74 High Index Plastic Transitions Signature: Progressive F—Plastic High Index Plastic 1. 70 & Above Photochromic  Polycarbonate Transitions Signature GEN 8: Progressive F—Plastic Polycarbonate Photochromic  Airwear: Progressive F—Plastic Polycarbonate	FJ PP FA FD PP
Sapphire 360 UV  1.74 High Index Plastic Transitions Signature: Progressive F—Plastic High Index Plastic 1. 70 & Above Photochromic  Polycarbonate Transitions Signature GEN 8: Progressive F—Plastic Polycarbonate Photochromic  Airwear: Progressive F—Plastic Polycarbonate Plastic Polycarbonate Airwear: Progressive F—Plastic Polycarbonate Airwear Polarized:	FJ PP FA FD PP FA FD
Sapphire 360 UV  1.74 High Index Plastic Transitions Signature: Progressive F—Plastic High Index Plastic 1. 70 & Above Photochromic  Polycarbonate Transitions Signature GEN 8: Progressive F—Plastic Polycarbonate Photochromic  Airwear: Progressive F—Plastic Polycarbonate Airwear Polarized: Progressive F—Plastic	FJ PP FA FD FA FD
Sapphire 360 UV  1.74 High Index Plastic Transitions Signature: Progressive F—Plastic High Index Plastic 1. 70 & Above Photochromic  Polycarbonate Transitions Signature GEN 8: Progressive F—Plastic Polycarbonate Photochromic  Airwear: Progressive F—Plastic Polycarbonate  Airwear Polarized: Progressive F—Plastic Polycarbonate	FA FD PP FA FD
Sapphire 360 UV  1.74 High Index Plastic Transitions Signature: Progressive F—Plastic High Index Plastic 1. 70 & Above Photochromic  Polycarbonate Transitions Signature GEN 8: Progressive F—Plastic Polycarbonate Photochromic  Airwear: Progressive F—Plastic Polycarbonate Airwear Polarized: Progressive F—Plastic	FJ PP FA FD FA FD
Sapphire 360 UV  1.74 High Index Plastic Transitions Signature: Progressive F—Plastic High Index Plastic 1. 70 & Above Photochromic  Polycarbonate Transitions Signature GEN 8: Progressive F—Plastic Polycarbonate Photochromic  Airwear: Progressive F—Plastic Polycarbonate  Airwear Polarized: Progressive F—Plastic Polycarbonate Polarized: Progressive F—Plastic Polycarbonate Polarized	FA FD PP FA FD
Sapphire 360 UV  1.74 High Index Plastic Transitions Signature: Progressive F—Plastic High Index Plastic 1. 70 & Above Photochromic  Polycarbonate Transitions Signature GEN 8: Progressive F—Plastic Polycarbonate Photochromic  Airwear: Progressive F—Plastic Polycarbonate  Airwear Polarized: Progressive F—Plastic Polycarbonate Polarized Airwear Transitions Signature /	FA FD PP FA FD
Sapphire 360 UV  1.74 High Index Plastic Transitions Signature: Progressive F—Plastic High Index Plastic 1. 70 & Above Photochromic  Polycarbonate Transitions Signature GEN 8: Progressive F—Plastic Polycarbonate Photochromic  Airwear: Progressive F—Plastic Polycarbonate Airwear Polarized: Progressive F—Plastic Polycarbonate Airwear Transitions Signature / XTRActive:	FJ PP FA FD FA FD FP
Sapphire 360 UV  1.74 High Index Plastic Transitions Signature: Progressive F—Plastic High Index Plastic 1. 70 & Above Photochromic  Polycarbonate Transitions Signature GEN 8: Progressive F—Plastic Polycarbonate Photochromic  Airwear: Progressive F—Plastic Polycarbonate  Airwear Polarized: Progressive F—Plastic Polycarbonate Polarized Airwear Transitions Signature /	FA FD PP FA FD FA FD FP
Sapphire 360 UV  1.74 High Index Plastic Transitions Signature: Progressive F—Plastic High Index Plastic 1. 70 & Above Photochromic  Polycarbonate Transitions Signature GEN 8: Progressive F—Plastic Polycarbonate Photochromic  Airwear: Progressive F—Plastic Polycarbonate  Airwear Polarized: Progressive F—Plastic Polycarbonate  Airwear Transitions Signature / XTRActive: Progressive F—Plastic	FA FD PP FA FD FA FD FP
Sapphire 360 UV  1.74 High Index Plastic Transitions Signature: Progressive F—Plastic High Index Plastic 1. 70 & Above Photochromic  Polycarbonate Transitions Signature GEN 8: Progressive F—Plastic Polycarbonate Photochromic  Airwear: Progressive F—Plastic Polycarbonate Airwear Polarized: Progressive F—Plastic Polycarbonate Airwear Transitions Signature / XTRActive:	FA FD PP FA FD FA FD FP

	T <b></b>	
	Trivex:	Γ.Δ
	Progressive F—Plastic	FA FB
	High Index Plastic 1.53-1.60/Trivex	ГВ
	Trivex Transitions Signature GEN 8 /	
	XTRActive:	_ :
	Progressive F—Plastic	FA
	High Index Plastic 1.53-1.60/Trivex	FB
	Photochromic	PP
Varilux Comfort 2	1.50 Plastic:	
Enhanced	Progressive F—Plastic	FA
(Essilor)		
(233101)	1.50 Plastic Transitions Signature GEN 8 /	
	XTRActive:	ГΛ
	Progressive F—Plastic	FA
	Photochromic	PP
	1.60 High Index Plastic:	
	Progressive F—Plastic	FA
	High Index Plastic 1.53-1.60/Trivex	FB
	1.60 High Index Plastic Transitions	
	Signature:	EΛ
	Progressive F—Plastic	FA EB
	High Index Plastic 1.53-1.60/Trivex	FB PP
	Photochromic	PP
	1.67 High Index Plastic:	
	Progressive F—Plastic	FA
	High Index Plastic 1.66/1.67	FH
	1.67 High Index Plastic Transitions	
	Signature GEN 8:	
		FA
	Progressive F—Plastic	FH
	High Index Plastic 1.66/1.67	PP
	Photochromic	
	Polycarbonate Transitions Signature	
	GEN 8:	
	Progressive F—Plastic	FA 
	Polycarbonate	FD
	Photochromic	PP
	Airwear:	
	Progressive F—Plastic	FA
	Polycarbonate	FD
		- <del>-</del>
	Airwear Polarized:	Ε.Δ.
	Progressive F—Plastic	FA
	Polycarbonate	FD
	Polarized	FP
	Airwear Transitions Signature /	
	XTRActive:	
	Progressive F—Plastic	FA
	Polycarbonate	FD
	Photochromic	PP
	1.50 Plastic:	JA
	Progressive J—Plastic	JA

Varilux Comfort 2	1.50 Plastic Transitions Signature GEN 8 /	
Short	XTRActive:	
(Essilor)	Progressive J—Plastic	JA
	Photochromic	PP
	1.60 High Index Plastic:	
	Progressive J—Plastic	JA
	High Index Plastic 1.53-1.60/Trivex	JB
		-
	1.60 High Index Plastic Transitions	
	Signature GEN 8:	JA
	Progressive J—Plastic	JB
	High Index Plastic 1.53-1.60/Trivex	PP
	Photochromic	1 1
	1.67 High Index Plastic:	
	Progressive J—Plastic	JA
	High Index Plastic 1.66/1.67	JH
	1.67 High Index Plastic Transitions	
	Signature GEN 8:	
	Progressive J—Plastic	JA
	High Index Plastic 1.66/1.67	JH
	Photochromic	PP
	Polycarbonate:	
	Progressive J—Plastic	JA
	Polycarbonate	JD
		-
	Polycarbonate Polarized:	JA
	Progressive J—Plastic	JD
	Polycarbonate Polarized	JP
	Polycarbonate Transitions Signature GEN	
	8 / XTRActive:	JA
	Progressive J—Plastic	JD
	Polycarbonate	PP
	Photochromic	• •
Varilux Comfort 2	1.50 Plastic:	
Short DRx	Progressive F—Plastic	FA
(Essilor)	1.50 Plastic Transitions Signature GEN 8 /	
	XTRActive:	
	Progressive F—Plastic	FA
	Photochromic	PP
	1.60 High Index Plastic:	
	Progressive F—Plastic	FA
	High Index Plastic 1.53-1.60/Trivex	FB
	1.60 High Index Plastic Transitions	
	Signature:	
	Progressive F—Plastic	FA
	High Index Plastic 1.53-1.60/Trivex	FB
	Photochromic	PP
	1.67 High Index Plastic:	FA
	Progressive F—Plastic High Index Plastic 1.66/1.67	FH
	1 11911 11106X 1 103110 1.00/1.01	• • • •

1.67 High Index Plastic Transitions   Signature GEN 8 / XTRActive:   Progressive F—Plastic   FA   High Index Plastic 1.66/1.67   FH   Photochromic   PP		4 OT II' I I I DI C' T	
Progressive F—Plastic		1.67 High Index Plastic Transitions	
Progressive F—Plastic		Signature GEN 8 / XTRActive:	
High Index Plastic 1-66/1-67   FH   Photochromic   PP			FA
Priotechromic			FH
1.74 High Index Plastic Transitions   Signature:			PP
Signature:			
Progressive F—Plastic		1.74 High Index Plastic Transitions	
Progressive F—Plastic		Signature:	
High Index Plastic 1.66/1.67   FH Photochromic   PP			FA
Photochromic			FH
Airwear:			
Progressive F—Plastic FA Polycarbonate FD		PHOLOCITOTHIC	
Polycarbonate		Airwear:	
Polycarbonate		Progressive F—Plastic	FA
Airwear Transitions Signature GEN 8 / XTR Active:   Progressive F—Plastic   PA   Polycarbonate   PD   PP   PP   PP   PP   PP   PP   P			FD
XTRActive:			
Progressive F—Plastic			
Polycarbonate			
Photochromic		Progressive F—Plastic	
Photochromic		Polycarbonate	
Trivex:   Progressive F—Plastic			PP
Progressive F—Plastic			
High Index Plastic 1.53-1.60/Trivex			ΓΛ.
Trivex Transitions Signature / XTRActive:   Progressive F—Plastic   FA     High Index Plastic 1.53-1.60/Trivex   FB     Photochromic   PP			
Progressive F—Plastic		High Index Plastic 1.53-1.60/Trivex	FB
Progressive F—Plastic		Trivex Transitions Signature / XTR Active	
High Index Plastic 1.53-1.60/Trivex   PP			
Photochromic   PP			
Varilux Ellipse (Essilor)			
Progressive J—Plastic JA		Photochromic	FF
1.60Thin & Lite:   Progressive J—Plastic   JA     High Index Plastic 1.53-1.60/Trivex   JB     1.67 Thin & Lite:   Progressive J—Plastic   JA     High Index Plastic 1.66/1.67   JH     Airwear:   Progressive J—Plastic   JA     Polycarbonate   JD     Airwear Polarized:   Progressive J—Plastic   JA     Polycarbonate   JD     Polycarbonate   JD     Polycarbonate   JD     Polarized   JP     Varilux Physio   1.50 Plastic:     Progressive F—Plastic   FA     1.50 Plastic Polarized:     Progressive F—Plastic   FA     Polarized   FP     1.60 High Index Plastic:     Progressive F—Plastic   FA     Progressive F—Plastic   F	Varilux Ellipse	1.50 Plastic:	
Progressive J—Plastic	(Essilor)	Progressive J—Plastic	JA
Progressive J—Plastic		1 60Thin & Lite:	
High Index Plastic 1.53-1.60/Trivex			10
1.67 Thin & Lite:   Progressive J—Plastic   JA     High Index Plastic 1.66/1.67   JH     Airwear:   Progressive J—Plastic   JA     Polycarbonate   JD     Airwear Polarized:   Progressive J—Plastic   JA     Polycarbonate   JD     Polycarbonate   JD     Polycarbonate   JD     Polarized   JP     Varilux Physio (Essilor)   The polarized:   Progressive F—Plastic   FA     1.50 Plastic Polarized:   Progressive F—Plastic   FA     Polarized   FP     1.60 High Index Plastic:   Progressive F—Plastic   FA     Progressive F—Plastic			
Progressive J—Plastic		High Index Plastic 1.53-1.60/Trivex	JB
Progressive J—Plastic		1.67 Thin & Lite:	
High Index Plastic 1.66/1.67		Progressive J—Plastic	JA
Airwear:   Progressive J—Plastic   JA   DD			
Progressive J—Plastic			-
Polycarbonate			
Airwear Polarized:   Progressive J—Plastic   JA     Polycarbonate   JD     Polarized   JP     Varilux Physio (Essilor)   1.50 Plastic:   Progressive F—Plastic   FA     Progressive F—Plastic   FA     Progressive F—Plastic   FA     Polarized   FP     1.60 High Index Plastic:   Progressive F—Plastic   FA     P			
Progressive J—Plastic		Polycarbonate	JD
Progressive J—Plastic		Airwear Polarized	
Polycarbonate			IΔ
Polarized JP			
Varilux Physio (Essilor)         1.50 Plastic: Progressive F—Plastic         FA           1.50 Plastic Polarized: Progressive F—Plastic Polarized         FA           Progressive F—Plastic Polarized         FA           Progressive F—Plastic: Progressive F—Plastic         FA			
Progressive F—Plastic			JP
Progressive F—Plastic	Varilux Physio	1.50 Plastic:	
1.50 Plastic Polarized: Progressive F—Plastic FA Polarized FP  1.60 High Index Plastic: Progressive F—Plastic FA	_		FA
Progressive F—Plastic FA Polarized FP  1.60 High Index Plastic: Progressive F—Plastic FA	(233,131)		
Polarized FP  1.60 High Index Plastic: Progressive F—Plastic FA			E.A.
1.60 High Index Plastic: Progressive F—Plastic FA			
Progressive F—Plastic FA		Polarized	FP
Progressive F—Plastic FA		1.60 High Index Plastic	
1 10910001101 1 14010			FΔ
Tight fluex Plastic 1.55-1.60/Trivex			
		Trigit fridex Flastic 1.55-1.60/Trivex	1 0

	4 CO High Index Digetic Transitions	
	1.60 High Index Plastic Transitions	
	Signature:	
	Progressive F—Plastic	FA
	High Index Plastic 1.53-1.60/Trivex	FB
	Photochromic	PP
		• •
	1.67 Thin & Lite:	
	Progressive F—Plastic	FA
	High Index Plastic 1.66/1.67	FH
	1.74 High Index Plastic w/ applicable AR:	
	Progressive F—Plastic	FA
	High Index Plastic 1.70 & Above	FJ
	Anti-Reflective Coating C	QT
		BV
	Crizal Alize UV	DV
	1.74 High Index Plastic w/ applicable AR:	
	Progressive F—Plastic	FA
		FJ
	High Index Plastic 1.70 & Above	
	Anti-Reflective Coating D	QV
	UV Protection—Backside	BV
	Crizal Avance UV, Crizal Prevencia and Crizal Sapphire 360 UV	
	Airwear:	
		Ε.Δ.
	Progressive F—Plastic	FA
	Polycarbonate	FD
	Airwear Transitions XTRActive:	
		ΕΛ.
	Progressive F—Plastic	FA
	Polycarbonate	FD
	Photochromic	PP
	Airwear Polarized:	
		ΕΛ.
	Progressive F—Plastic	FA
	Polycarbonate	FD
	Polarized	FP
	Trivex:	
	Progressive F—Plastic	FA
	High Index Plastic 1.53-1.60/Trivex	FB
	Trivex Transitions Signature / XTRActive:	
	Progressive F—Plastic	FA
	High Index Plastic 1.53-1.60/Trivex	FB
	Photochromic	PP
	1 11222 2111 21112	
Varilux Physio W3+	1.50 Plastic:	
(Essilor)	Progressive O—Plastic	OA
<u> </u>		
	1.50 Plastic Polarized:	
	Progressive F—Plastic	OA
	Polarized	OP
	1.50 Plactic Transitions Signature CEN 9:	
	1.50 Plastic Transitions Signature GEN 8:	
	Progressive O—Plastic	OA
	Photochromic	PP
	1.60 High Index Plastic:	
		OA
	Progressive O—Plastic	
	High Index Plastic 1.53-1.60/Trivex	OB

1.60 High Index Plastic Transitions	
Signature GEN 8:	
Progressive O—Plastic	OA
High Index Plastic 1.53-1.60/Trivex	OB
Photochromic	PP
1.67 High Index Plastic:	
Progressive O—Plastic	OA
High Index Plastic 1.66/1.67	OH
1.67 High Index Plastic Transitions	
Signature GEN 8 / XTRActive:	04
Progressive O—Plastic	OA
High Index Plastic 1.66/1.67	OH
Photochromic	PP
1.67 High Index Plastic Polarized:	
1	OA
Progressive O—Plastic	OH
High Index Plastic 1.66/1.67	
Polarized	OP
1.74 High Index Plastic:	
Progressive O—Plastic	OA
High Index Plastic 1.70 & Above	OJ
1.74 High Index Plastic Transitions	
Signature:	
Progressive O—Plastic	OA
High Index Plastic 1.70 & Above	OJ
Photochromic	PP
1.74 High Index Plastic w/ applicable AR:	
Progressive OPlastic	
High Index Plastic 1.70 & Above	OA
Anti Reflective Coating D	OJ
UV Protection - Backside	QV
OVI TOLOGICIT BUOKCIGO	BV
Crizal Avance UV, Crizal Prevencia and Crizal	5,
Sapphire 360 UV	
1.74 High Index Plastic Photochromic w/	
applicable AR:	
Progressive OPlastic	OA
High Index Plastic 1.70 & Above	OJ
Photochromic – Plastic B	PP
	QV
Anti Reflective Coating D	BV
UV Protection - Backside	DV
Crizal Avance UV, Crizal Prevencia and Crizal	
Sapphire 360 UV	
Polycarbonate:	
Progressive O—Plastic	OA
Polycarbonate	OD
r diyoarbonate	
Polycarbonate Polarized:	
Progressive O—Plastic	OA
Polycarbonate Polarized	OD OP

Polycarbonate Transitions Signature GEN 8 / XTRActive: Progressive O—Plastic OD Photochromic PP  Trivex: Progressive O—Plastic OA High Index Plastic 1.53-1.60/Trivex Progressive O—Plastic OA High Index Plastic 1.53-1.60/Trivex OB  Trivex Transitions Signature GEN 8 / XTRActive: Progressive O—Plastic OA High Index Plastic 1.53-1.60/Trivex OB Photochromic PP  Arillux Physio W3+ T Ssilor)  1.50 Plastic: Progressive N—Plastic Progressive F—Plastic Progressive F—Plastic Polarized  1.50 Plastic Transitions Signature GEN 8:  CM  Progressive F—Plastic Polarized  CM  Progressive F—Plastic Progressive F—Plastic Progressive F—Plastic Progressive F—Plastic Progressive F—Plastic Progressive F—Plastic Progressive F—Plastic Progressive F—Plastic Progressive F—Plastic Progressive F—Plastic
Progressive O—Plastic
Polycarbonate Photochromic  Trivex: Progressive O—Plastic OA High Index Plastic 1.53-1.60/Trivex OB  Trivex Transitions Signature GEN 8 / XTRActive: Progressive O—Plastic High Index Plastic 1.53-1.60/Trivex OB  Photochromic OA High Index Plastic 1.53-1.60/Trivex OB Photochromic OA High Index Plastic 1.53-1.60/Trivex OB Photochromic OA High Index Plastic 1.53-1.60/Trivex OB Photochromic OA OA OA OA OB OB OB OB OB OB OB OB OB OB OB OB OB
Photochromic PP  Trivex: Progressive O—Plastic OA High Index Plastic 1.53-1.60/Trivex  Progressive O—Plastic OA  Trivex Transitions Signature GEN 8 / XTRActive: Progressive O—Plastic OA High Index Plastic 1.53-1.60/Trivex Photochromic OB Photochromic PP  Trivex Transitions Signature GEN 8 / XTRActive: Progressive O—Plastic OA High Index Plastic 1.53-1.60/Trivex Photochromic PP  T.50 Plastic: Progressive N —Plastic NA  T.50 Plastic Polarized: Progressive F—Plastic NA Polarized NP  T.50 Plastic Transitions Signature GEN 8: CM
Trivex: Progressive O—Plastic OA High Index Plastic 1.53-1.60/Trivex  Trivex Transitions Signature GEN 8 / XTRActive: Progressive O—Plastic OA High Index Plastic 1.53-1.60/Trivex Photochromic OB Photochromic PP  arilux Physio W3+ T ssilor)  1.50 Plastic: Progressive N —Plastic Progressive F—Plastic NA  1.50 Plastic Polarized: Progressive F—Plastic Polarized NA  1.50 Plastic Transitions Signature GEN 8: CM
Progressive O—Plastic OA High Index Plastic 1.53-1.60/Trivex  Trivex Transitions Signature GEN 8 / XTRActive: Progressive O—Plastic OA High Index Plastic 1.53-1.60/Trivex Photochromic PP  Trivex Transitions Signature GEN 8 / Arransitions Signature GEN 8 / Trivex Transitions Signature GEN 8 /  NA  Progressive N—Plastic NA  1.50 Plastic Polarized: Progressive F—Plastic Polarized NA  1.50 Plastic Transitions Signature GEN 8: CM
High Index Plastic 1.53-1.60/Trivex  Trivex Transitions Signature GEN 8 / XTRActive: Progressive O—Plastic OA High Index Plastic 1.53-1.60/Trivex Photochromic  1.50 Plastic: Progressive N —Plastic NA  1.50 Plastic Polarized: Progressive F—Plastic NA  1.50 Plastic Transitions Signature GEN 8:  CM  NA  CM  CM  CM  CM  CM  CM  CM  CM  CM  C
Trivex Transitions Signature GEN 8 / XTRActive: Progressive O—Plastic OA High Index Plastic 1.53-1.60/Trivex Photochromic  1.50 Plastic: Progressive N —Plastic NA  1.50 Plastic Polarized: Progressive F—Plastic NA  1.50 Plastic Transitions Signature GEN 8:  CM  NA  CM  CM  CM  CM  CM  CM  CM  CM  CM  C
XTRActive:   Progressive O—Plastic   OA   High Index Plastic 1.53-1.60/Trivex   OB   Photochromic   PP
XTRActive:   Progressive O—Plastic   OA   High Index Plastic 1.53-1.60/Trivex   OB   Photochromic   PP
Progressive O—Plastic OA OB High Index Plastic 1.53-1.60/Trivex Photochromic PP  1.50 Plastic: CM Progressive N —Plastic NA  1.50 Plastic Polarized: CM Progressive F—Plastic NA  1.50 Plastic Transitions Signature GEN 8: CM
High Index Plastic 1.53-1.60/Trivex Photochromic  1.50 Plastic: CM Progressive N —Plastic NA  1.50 Plastic Polarized: CM Progressive F—Plastic NA  1.50 Plastic Polarized: NA  1.50 Plastic Polarized: CM Progressive F—Plastic NA Polarized NP  1.50 Plastic Transitions Signature GEN 8: CM
Photochromic   PP
1.50 Plastic:
T         Progressive N — Plastic         NA           1.50 Plastic Polarized:
1.50 Plastic Polarized: Progressive F—Plastic Polarized  1.50 Plastic Transitions Signature GEN 8:  CM  CM  CM  CM
Progressive F—Plastic NA Polarized NP  1.50 Plastic Transitions Signature GEN 8: CM
Polarized NP  1.50 Plastic Transitions Signature GEN 8: CM
1.50 Plastic Transitions Signature GEN 8: CM
the state of the state of the state of the state of the state of the state of the state of the state of the state of the state of the state of the state of the state of the state of the state of the state of the state of the state of the state of the state of the state of the state of the state of the state of the state of the state of the state of the state of the state of the state of the state of the state of the state of the state of the state of the state of the state of the state of the state of the state of the state of the state of the state of the state of the state of the state of the state of the state of the state of the state of the state of the state of the state of the state of the state of the state of the state of the state of the state of the state of the state of the state of the state of the state of the state of the state of the state of the state of the state of the state of the state of the state of the state of the state of the state of the state of the state of the state of the state of the state of the state of the state of the state of the state of the state of the state of the state of the state of the state of the state of the state of the state of the state of the state of the state of the state of the state of the state of the state of the state of the state of the state of the state of the state of the state of the state of the state of the state of the state of the state of the state of the state of the state of the state of the state of the state of the state of the state of the state of the state of the state of the state of the state of the state of the state of the state of the state of the state of the state of the state of the state of the state of the state of the state of the state of the state of the state of the state of the state of the state of the state of the state of the state of the state of the state of the state of the state of the state of the state of the state of the state of the state of the state of the state of the state of the state of the state of the s
Progressive N —Plastic NA
Photochromic
1.60 High Index Plastic: CM
Progressive N —Plastic NA
High Index Plastic 1.66/1.67 NB
The state of the state of the state of the state of the state of the state of the state of the state of the state of the state of the state of the state of the state of the state of the state of the state of the state of the state of the state of the state of the state of the state of the state of the state of the state of the state of the state of the state of the state of the state of the state of the state of the state of the state of the state of the state of the state of the state of the state of the state of the state of the state of the state of the state of the state of the state of the state of the state of the state of the state of the state of the state of the state of the state of the state of the state of the state of the state of the state of the state of the state of the state of the state of the state of the state of the state of the state of the state of the state of the state of the state of the state of the state of the state of the state of the state of the state of the state of the state of the state of the state of the state of the state of the state of the state of the state of the state of the state of the state of the state of the state of the state of the state of the state of the state of the state of the state of the state of the state of the state of the state of the state of the state of the state of the state of the state of the state of the state of the state of the state of the state of the state of the state of the state of the state of the state of the state of the state of the state of the state of the state of the state of the state of the state of the state of the state of the state of the state of the state of the state of the state of the state of the state of the state of the state of the state of the state of the state of the state of the state of the state of the state of the state of the state of the state of the state of the state of the state of the state of the state of the state of the state of the state of the state of the state of the state of the state of the s
1.60 High Index Plastic Transitions CM
Signature GEN 8: Progressive N —Plastic NA
1 Togressive IV Tradite
Trigit index 1 lastic 1.00/1.07
T Notes in the last of the last of the last of the last of the last of the last of the last of the last of the last of the last of the last of the last of the last of the last of the last of the last of the last of the last of the last of the last of the last of the last of the last of the last of the last of the last of the last of the last of the last of the last of the last of the last of the last of the last of the last of the last of the last of the last of the last of the last of the last of the last of the last of the last of the last of the last of the last of the last of the last of the last of the last of the last of the last of the last of the last of the last of the last of the last of the last of the last of the last of the last of the last of the last of the last of the last of the last of the last of the last of the last of the last of the last of the last of the last of the last of the last of the last of the last of the last of the last of the last of the last of the last of the last of the last of the last of the last of the last of the last of the last of the last of the last of the last of the last of the last of the last of the last of the last of the last of the last of the last of the last of the last of the last of the last of the last of the last of the last of the last of the last of the last of the last of the last of the last of the last of the last of the last of the last of the last of the last of the last of the last of the last of the last of the last of the last of the last of the last of the last of the last of the last of the last of the last of the last of the last of the last of the last of the last of the last of the last of the last of the last of the last of the last of the last of the last of the last of the last of the last of the last of the last of the last of the last of the last of the last of the last of the last of the last of the last of the last of the last of the last of the last of the last of the last of the last of the last of the last of the last of the las
1.67 High Index Plastic: CM
Progressive N —Plastic NA
High Index Plastic 1.66/1.67 NH
1.67 High Index Plastic Transitions CM
Signature GEN 8 / XTRActive:
Progressive N —Plastic NA
High Index Plastic 1.66/1.67
Photochromic PP
1.67 High Index Plastic Polarized: CM
Progressive N —Plastic NA
High Index Plastic 1.66/1.67 NH
Polarized NP
1.016.125
· · · <b>3</b> · · · · · · · · · · · · · · · · · · ·
1 4 74 Uigh Inday Diagtic Transitions
1.74 High Index Plastic Transitions CM
Signature:
Signature: Progressive N—Plastic NA
Signature:

	4.74 High Index Digetic Transitions		CM
	1.74 High Index Plastic Transitions		CIVI
	Signature w/ applicable AR:	NIA	
	Progressive N—Plastic	NA	
	High Index Plastic 1.70 & Above	NJ	
	Anti Reflective Coating D	QV	
	UV Protection - Backside	BV	
	Crizal Avance UV, Crizal Prevencia and Crizal		
	Sapphire 360 UV		
	1.74 High Index Plastic Photochromic		CM
	Transitions Signature w/ applicable AR:		
	Progressive N—Plastic	NA	
	High Index Plastic 1.70 & Above	NJ	
	Photochromic	PP	
	Anti Reflective Coating D	QV	
	UV Protection - Backside	BV	
	OVITOLECTION - Dackside		
	Crizal Avanca IIV Crizal Provencie and Crizal		
	Crizal Avance UV, Crizal Prevencia and Crizal		
	Sapphire 360 UV		
	Polycarbonate:		CM
	Progressive N —Plastic	NA	
	Polycarbonate	ND	
	-		ON 4
	Polycarbonate Polarized:		CM
	Progressive N—Plastic	NA	
	Polycarbonate	ND	
	Polarized	NP	
	Polycarbonate Transitions Signature GEN 8		CM
	_		OW
	/ XTRActive:	NA	
	Progressive N —Plastic	ND	
	Polycarbonate		
	Photochromic	PP	
	Trivex:		CM
	Progressive N—Plastic	NA	
	High Index Plastic 1.53-1.60/Trivex	NB	
		IND	
	Trivex Transitions Signature GEN 8 /		CM
	XTRActive:		
	Progressive N—Plastic	NA	
	High Index Plastic 1.53-1.60/Trivex	NB	
	Photochromic	PP	
\/. 'I = '			
Varilux Physio	1.50 Plastic:		
DRx/Short	Progressive F—Plastic	FA	
(Essilor)	1.50 Plastic Transitions Signature GEN 8 /		
•	XTRActive:		
		FA	
	Progressive F—Plastic	PP	
	Photochromic	г <b>г</b>	
	1.50 Plastic Polarized:		
	Progressive F—Plastic	FA	
	Polarized	FP	
		• •	
	1.50 Plastic Transitions Vantage:		
	Progressive F—Plastic	FA	
	Polarized	FP	
	Photochromic	PP	

Г	4.00 111 1 1 1 1 1 1 1 1	
	1.60 High Index Plastic:	
	Progressive F—Plastic	FA
	High Index Plastic 1.53-1.60/Trivex	FB
	1.60 High Index Plastic Transitions	
	Signature GEN 8:	
	Progressive F—Plastic	FA
	=	FB
	High Index Plastic 1.53-1.60/Trivex	
	Photochromic	PP
	1.67 High Index Plastic:	
		ГΛ
	Progressive F—Plastic	FA
	High Index Plastic 1.66/1.67	FH
	1.67 High Index Plastic Transitions	
	Signature GEN 8 / XTRActive:	
	Progressive F—Plastic	FA
	High Index Plastic 1.66/1.67	FH
	Photochromic	PP
	1.67 High Index Plastic Polarized:	
	Progressive F—Plastic	FA
	High Index Plastic 1.66/1.67	FH
	=	
	Polarized	FP
	1.74 High Index Plastic w/ applicable AR:	
		FA
	Progressive F—Plastic	
	High Index Plastic 1.70 & Above	FJ
	Anti-Reflective Coating C	QT
	Crizal Alize UV	BV
	1.74 High Index Plastic Transitions	
	Signature w/ applicable AR:	
	Progressive F—Plastic	FA
	=	FJ
	High Index Plastic 1.70 & Above	
	Anti-Reflective Coating C	QT
	Photochromic	PP
	Crizal Alize UV	BV
	1.74 High Index Plastic w/ applicable AR:	
	Progressive F—Plastic	FA
	High Index Plastic 1.70 & Above	FJ
	. ~	
	Anti-Reflective Coating D	QV
	UV Protection—Backside	BV
	Crizal Avance UV, Crizal Prevencia and Crizal	
	Sapphire 360 UV	
	1.74 High Index Plastic w/ applicable AR:	
	Progressive F—Plastic	FA
	High Index Plastic 1.70 & Above	FJ
	Anti-Reflective Coating D	QV
	Photochromic	PP
	UV Protection—Backside	BV
	Crizal Avance UV, Crizal Prevencia and Crizal	
	Sapphire 360 UV	
	Airwear:	
	Progressive F—Plastic	FA
		FD
	Polycarbonate	ΓU

	Airmon Transitions Ciarature CEN 0 /	
	Airwear Transitions Signature GEN 8 /	
	XTRActive:	FA
	Progressive F—Plastic	FD
	Polycarbonate	
	Photochromic	PP
	Airwear Polarized:	
	Progressive F—Plastic	FA
	Polycarbonate	FD
	Polarized	FP
	Airwear Transitions Vantage:	
		FA
	Progressive F—Plastic Polycarbonate	FD
	Polarized	FP
		PP
	Photochromic	ГГ
	Trivex:	
	Progressive F—Plastic	FA
	High Index Plastic 1.53-1.60/Trivex	FB
	Trivex Transitions Signature GEN 8 /	
	XTRActive:	
	Progressive F—Plastic	FA
	High Index Plastic 1.53-1.60/Trivex	FB
	Photochromic	PP
Varilux Physio	1.50 Plastic:	
Enhanced	Progressive O—Plastic	OA
(Essilor)	1.50 Plastic Transitions Signature GEN 8:	
	Progressive O—Plastic	OA
	Photochromic	PP
	1.50 Plastic Polarized:	
	Progressive O—Plastic	OA
	Polarized	OP
		01
	1.60 High Index Plastic:	
	Progressive O—Plastic	OA
	High Index Plastic 1.53-1.60/Trivex	ОВ
	1.60 High Index Plastic Transitions	
	Signature GEN 8:	
	Progressive O—Plastic	OA
	High Index Plastic 1.53-1.60/Trivex	ОВ
	Photochromic	PP
	1.67 Thin & Lite:	
	Progressive O—Plastic	OA
	High Index Plastic 1.66/1.67	OH
		J11
	1.67 Thin & Lite Transitions Signature	
	GEN 8:	
	Progressive O—Plastic	OA
	High Index Plastic 1.66/1.67	OH
	Photochromic	PP
	1.74 High Index Plastic w/ applicable AR:	
	Progressive O—Plastic	OA
	High Index Plastic 1.70 & Above	OJ
	Anti-Reflective Coating C	QT
	Crizal Alize UV	BV
	J	

	1.74 High Index Plastic Photochromic	
	Transitions Signature w/ applicable AR:	
		OA
	Progressive O—Plastic	-
	High Index Plastic 1.70 & Above	OJ
	Anti-Reflective Coating C	QT
	Photochromic	PP
		BV
	Crizal Alize UV	DV
	1.74 High Index Plastic w/ applicable AR:	
		OA
	Progressive O—Plastic	
	High Index Plastic 1.70 & Above	OJ
	Anti-Reflective Coating D	QV
	UV Protection—Backside	BV
	OVITOGORION BUOKSIGE	
	Crizal Avance UV, Crizal Prevencia and Crizal Sapphire 360 UV	
	1.74 High Index Plastic Photochromic w/	
	applicable AR:	0.4
	Progressive O—Plastic	OA
	High Index Plastic 1.70 & Above	OJ
	Anti-Reflective Coating D	QV
	<u> </u>	PP
	Photochromic	
	UV Protection—Backside	BV
	Crizal Avance UV, Crizal Prevencia and Crizal Sapphire 360 UV	
	Airwear:	
		0.4
	Progressive O—Plastic	OA
	Polycarbonate	OD
	Airwear Polarized:	
		O 4
	Progressive O—Plastic	OA
	Polycarbonate	OD
	Polarized	OP
	Airwear Transitions Signature GEN 8 /	
	XTRActive:	
		O 4
	Progressive O—Plastic	OA
	Polycarbonate	OD
	Photochromic	PP
	Trivex:	
		OA
	Progressive O—Plastic	
	High Index Plastic 1.53-1.60/Trivex	ОВ
	Trivex Transitions Signature GEN 8 / XTRActive:	
	Progressive O—Plastic	OA
		OB
	High Index Plastic 1.53-1.60/Trivex	
	Photochromic	PP
Varilux Physio Enhanced Azio (Essilor)	Unavailable*	
Varilux Physio	1.50 Plastic:	CM
Enhanced Fit	Progressive N—Plastic	NA
(Essilor)	1.50 Plastic Transitions Signature GEN 8:	CM
		NA
	Progressive N—Plastic	
	Photochromic	PP

1.50 Plastic Polarized:		СМ
	NIA	Civi
Progressive N—Plastic	NA	
Polarized	NP	
1.60 High Index Plastic:		CM
Progressive N—Plastic	NA	
High Index Plastic 1.53-1.60/Trivex	NB	
1 60 High Index Plactic Transitions		СМ
1.60 High Index Plastic Transitions		Civi
Signature GEN 8:	NA	
Progressive N—Plastic		
High Index Plastic 1.53-1.60/Trivex	NB	
Photochromic	PP	
1.67 Thin & Lite:		CM
Progressive N—Plastic	NA	
High Index Plastic 1.66/1.67	NH	
		014
1.67 Thin & Lite Transitions Signature		CM
GEN 8:		
Progressive N—Plastic	NA	
High Index Plastic 1.66/1.67	NH	
Photochromic	PP	
4.74 High Index Plactic w/ applicable AD:		СМ
1.74 High Index Plastic w/ applicable AR:	NIA	Civi
Progressive N—Plastic	NA	
High Index Plastic 1.70 & Above	NJ	
Anti-Reflective Coating C	QT	
Crizal Alize UV	BV	
1.74 High Index Plastic Photochromic		CM
Transitions Signature w/ applicable AR:		
Progressive N—Plastic	NA	
=	NJ	
High Index Plastic 1.70 & Above	QT	
Anti-Reflective Coating C		
Photochromic	PP	
Crizal Alize UV	BV	
1.74 High Index Plastic w/ applicable AR:		CM
Progressive N—Plastic	NA	
High Index Plastic 1.70 & Above	NJ	
Anti-Reflective Coating D	QV	
l	BV	
UV Protection—Backside	υ ν	
Crizal Avance LIV Crizal Provencie and Crizal		
Crizal Avance UV, Crizal Prevencia and Crizal		
Sapphire 360 UV		
1.74 High Index Plastic Photochromic w/		CM
applicable AR:		
Progressive N—Plastic	NA	
High Index Plastic 1.70 & Above	NJ	
Anti-Reflective Coating D	QV	
Photochromic	PP	
UV Protection—Backside	BV	
O A LIOGEOGOTI—DACKAIGE		
Crizal Avanca IIV Crizal Provencia and Crizal		
Crizal Avance UV, Crizal Prevencia and Crizal		
Sapphire 360 UV		
Airwear:		CM
Progressive N—Plastic	NA	
Polycarbonate	ND	

	Airwear Polarized:		CM
	Progressive N—Plastic	NA	<b>U</b>
	Polycarbonate	ND	
	Polarized	NP	
	Airwear Transitions Signature GEN 8 /		CM
	XTRActive:	NIA	Civi
	Progressive N—Plastic	NA	
	Polycarbonate	ND	
	Photochromic	PP	
	Trivex:		CM
	Progressive N—Plastic	NA	
	High Index Plastic 1.53-1.60/Trivex	NB	
	Trivex Transitions Signature GEN 8 / XTRActive:		СМ
	Progressive N—Plastic	NA	
	High Index Plastic 1.53-1.60/Trivex	NB	
	Photochromic	PP	
.,			
Varilux Physio Enhanced India (Essilor)	Unavailable*		
Varilux Physio Short	1.50 Plastic:		
(Essilor)	Progressive F—Plastic	FA	
	1.60 High Index Plastic:		
	Progressive F—Plastic	FA	
	High Index Plastic 1.53-1.60/Trivex	FB	
	1.60 High Index Plastic Transitions:		
	Progressive F—Plastic	FA	
	High Index Plastic 1.53-1.60/Trivex	FB	
	Photochromic	PP	
	1.67 Thin & Lite:	Ε.Δ	
	Progressive F—Plastic	FA	
	I High Inday Diagtic 4 CC/4 C7		
	High Index Plastic 1.66/1.67	FH	
	Airwear:		
		FA	
	Airwear:		
	Airwear: Progressive F—Plastic	FA	
	Airwear: Progressive F—Plastic Polycarbonate  Trivex:	FA	
	Airwear: Progressive F—Plastic Polycarbonate  Trivex: Progressive F—Plastic	FA FD	
Varilux Physic 260	Airwear: Progressive F—Plastic Polycarbonate  Trivex: Progressive F—Plastic High Index Plastic 1.53-1.60/Trivex	FA FD	
Varilux Physio 360	Airwear: Progressive F—Plastic Polycarbonate  Trivex: Progressive F—Plastic High Index Plastic 1.53-1.60/Trivex  1.50 Plastic:	FA FD FA FB	
Varilux Physio 360 (Essilor)	Airwear: Progressive F—Plastic Polycarbonate  Trivex: Progressive F—Plastic High Index Plastic 1.53-1.60/Trivex	FA FD	
	Airwear: Progressive F—Plastic Polycarbonate  Trivex: Progressive F—Plastic High Index Plastic 1.53-1.60/Trivex  1.50 Plastic:	FA FD FA FB	
	Airwear: Progressive F—Plastic Polycarbonate  Trivex: Progressive F—Plastic High Index Plastic 1.53-1.60/Trivex  1.50 Plastic: Progressive O—Plastic	FA FD FA FB OA	
	Airwear: Progressive F—Plastic Polycarbonate  Trivex: Progressive F—Plastic High Index Plastic 1.53-1.60/Trivex  1.50 Plastic: Progressive O—Plastic  1.50 Plastic Polarized:	FA FD FA FB	
	Airwear: Progressive F—Plastic Polycarbonate  Trivex: Progressive F—Plastic High Index Plastic 1.53-1.60/Trivex  1.50 Plastic: Progressive O—Plastic  1.50 Plastic Polarized: Progressive O—Plastic Progressive O—Plastic	FA FD FA FB OA	
	Airwear: Progressive F—Plastic Polycarbonate  Trivex: Progressive F—Plastic High Index Plastic 1.53-1.60/Trivex  1.50 Plastic: Progressive O—Plastic  1.50 Plastic Polarized: Progressive O—Plastic Polarized  1.60 High Index Plastic:	FA FD FA FB OA OA	
	Airwear: Progressive F—Plastic Polycarbonate  Trivex: Progressive F—Plastic High Index Plastic 1.53-1.60/Trivex  1.50 Plastic: Progressive O—Plastic  1.50 Plastic Polarized: Progressive O—Plastic Progressive O—Plastic Polarized  1.60 High Index Plastic: Progressive O—Plastic	FA FD FA FB OA OA OP	
	Airwear: Progressive F—Plastic Polycarbonate  Trivex: Progressive F—Plastic High Index Plastic 1.53-1.60/Trivex  1.50 Plastic: Progressive O—Plastic  1.50 Plastic Polarized: Progressive O—Plastic Progressive O—Plastic Polarized  1.60 High Index Plastic: Progressive O—Plastic High Index Plastic 1.53-1.60/Trivex	FA FD FA FB OA OA	
	Airwear: Progressive F—Plastic Polycarbonate  Trivex: Progressive F—Plastic High Index Plastic 1.53-1.60/Trivex  1.50 Plastic: Progressive O—Plastic  1.50 Plastic Polarized: Progressive O—Plastic Progressive O—Plastic Polarized  1.60 High Index Plastic: Progressive O—Plastic High Index Plastic High Index Plastic:	FA FD FA FB OA OP OA OB	
	Airwear: Progressive F—Plastic Polycarbonate  Trivex: Progressive F—Plastic High Index Plastic 1.53-1.60/Trivex  1.50 Plastic: Progressive O—Plastic  1.50 Plastic Polarized: Progressive O—Plastic Progressive O—Plastic Polarized  1.60 High Index Plastic: Progressive O—Plastic High Index Plastic 1.53-1.60/Trivex	FA FD FA FB OA OA OP	

	1.74 High Index Plastic w/ applicable AR:	
	Progressive O—Plastic	OA
	High Index Plastic 1.70 & Above	OJ
		QT
	Anti-Reflective Coating C	
	Crizal Alize UV	BV
	1.74 High Index Plastic w/ applicable AR:	
		04
	Progressive O—Plastic	OA
	High Index Plastic 1.70 & Above	OJ
	Anti-Reflective Coating D	QV
	UV Protection—Backside	BV
	STATESTICAL BUSINESS	
	Crizal Avance UV, Crizal Prevencia and Crizal Sapphire 360 UV	
	Polycarbonate:	
	-	OA
	Progressive O—Plastic	
	Polycarbonate	OD
	Polycarbonate Polarized:	
	Progressive O—Plastic	OA
		OD
	Polycarbonate	
	Polarized	OP
Varilux Physio Short	1.67 High Index Plastic:	
_		OA
360	Progressive O—Plastic	
(Essilor)	High Index Plastic 1.66/1.67	ОН
	Polycarbonate:	
		04
	Progressive O—Plastic	OA
	Polycarbonate	OD
Varilux S 4D	Unavailable*	
Varilux S 4D (Essilor)	Unavailable*	
(Essilor)		
(Essilor)  Varilux S	Unavailable*  1.50 Plastic:	
(Essilor)  Varilux S		OA
(Essilor)  Varilux S  DesignTechnology	1.50 Plastic: Progressive O—Plastic	OA
(Essilor)  Varilux S	1.50 Plastic: Progressive O—Plastic  1.50 Plastic Polarized:	
(Essilor)  Varilux S  DesignTechnology	1.50 Plastic: Progressive O—Plastic  1.50 Plastic Polarized: Progressive O—Plastic	OA
(Essilor)  Varilux S  DesignTechnology	1.50 Plastic: Progressive O—Plastic  1.50 Plastic Polarized:	
(Essilor)  Varilux S  DesignTechnology	1.50 Plastic: Progressive O—Plastic  1.50 Plastic Polarized: Progressive O—Plastic Polarized	OA
(Essilor)  Varilux S  DesignTechnology	1.50 Plastic: Progressive O—Plastic  1.50 Plastic Polarized: Progressive O—Plastic Polarized  1.50 Plastic Transitions Signature GEN 8 /	OA
(Essilor)  Varilux S  DesignTechnology	1.50 Plastic: Progressive O—Plastic  1.50 Plastic Polarized: Progressive O—Plastic Polarized  1.50 Plastic Transitions Signature GEN 8 / XTRActive:	OA OP
(Essilor)  Varilux S  DesignTechnology	1.50 Plastic: Progressive O—Plastic  1.50 Plastic Polarized: Progressive O—Plastic Polarized  1.50 Plastic Transitions Signature GEN 8 / XTRActive: Progressive O—Plastic	OA OP
(Essilor)  Varilux S  DesignTechnology	1.50 Plastic: Progressive O—Plastic  1.50 Plastic Polarized: Progressive O—Plastic Polarized  1.50 Plastic Transitions Signature GEN 8 / XTRActive:	OA OP
(Essilor)  Varilux S  DesignTechnology	1.50 Plastic: Progressive O—Plastic  1.50 Plastic Polarized: Progressive O—Plastic Polarized  1.50 Plastic Transitions Signature GEN 8 / XTRActive: Progressive O—Plastic	OA OP
(Essilor)  Varilux S  DesignTechnology	1.50 Plastic: Progressive O—Plastic  1.50 Plastic Polarized: Progressive O—Plastic Polarized  1.50 Plastic Transitions Signature GEN 8 / XTRActive: Progressive O—Plastic	OA OP
(Essilor)  Varilux S  DesignTechnology	1.50 Plastic: Progressive O—Plastic  1.50 Plastic Polarized: Progressive O—Plastic Polarized  1.50 Plastic Transitions Signature GEN 8 / XTRActive: Progressive O—Plastic Photochromic  Crizal Alize UV or Crizal Avance UV	OA OP
(Essilor)  Varilux S  DesignTechnology	1.50 Plastic: Progressive O—Plastic  1.50 Plastic Polarized: Progressive O—Plastic Polarized  1.50 Plastic Transitions Signature GEN 8 / XTRActive: Progressive O—Plastic Photochromic  Crizal Alize UV or Crizal Avance UV  1.67 High Index Plastic:	OA OP OA PP
(Essilor)  Varilux S  DesignTechnology	1.50 Plastic: Progressive O—Plastic  1.50 Plastic Polarized: Progressive O—Plastic Polarized  1.50 Plastic Transitions Signature GEN 8 / XTRActive: Progressive O—Plastic Photochromic  Crizal Alize UV or Crizal Avance UV  1.67 High Index Plastic: Progressive O—Plastic	OA OP OA PP
(Essilor)  Varilux S  DesignTechnology	1.50 Plastic: Progressive O—Plastic  1.50 Plastic Polarized: Progressive O—Plastic Polarized  1.50 Plastic Transitions Signature GEN 8 / XTRActive: Progressive O—Plastic Photochromic  Crizal Alize UV or Crizal Avance UV  1.67 High Index Plastic:	OA OP OA PP
(Essilor)  Varilux S  DesignTechnology	1.50 Plastic: Progressive O—Plastic  1.50 Plastic Polarized: Progressive O—Plastic Polarized  1.50 Plastic Transitions Signature GEN 8 / XTRActive: Progressive O—Plastic Photochromic  Crizal Alize UV or Crizal Avance UV  1.67 High Index Plastic: Progressive O—Plastic High Index Plastic 1.66/1.67	OA OP OA PP
(Essilor)  Varilux S  DesignTechnology	1.50 Plastic: Progressive O—Plastic  1.50 Plastic Polarized: Progressive O—Plastic Polarized  1.50 Plastic Transitions Signature GEN 8 / XTRActive: Progressive O—Plastic Photochromic  Crizal Alize UV or Crizal Avance UV  1.67 High Index Plastic: Progressive O—Plastic High Index Plastic 1.66/1.67  1.67 High Index Plastic Transitions	OA OP OA PP
(Essilor)  Varilux S  DesignTechnology	1.50 Plastic: Progressive O—Plastic  1.50 Plastic Polarized: Progressive O—Plastic Polarized  1.50 Plastic Transitions Signature GEN 8 / XTRActive: Progressive O—Plastic Photochromic  Crizal Alize UV or Crizal Avance UV  1.67 High Index Plastic: Progressive O—Plastic High Index Plastic 1.66/1.67  1.67 High Index Plastic Transitions Signature GEN 8 / XTRActive:	OA OP OA PP
(Essilor)  Varilux S  DesignTechnology	1.50 Plastic: Progressive O—Plastic  1.50 Plastic Polarized: Progressive O—Plastic Polarized  1.50 Plastic Transitions Signature GEN 8 / XTRActive: Progressive O—Plastic Photochromic  Crizal Alize UV or Crizal Avance UV  1.67 High Index Plastic: Progressive O—Plastic High Index Plastic 1.66/1.67  1.67 High Index Plastic Transitions	OA OP OA PP OA OH
(Essilor)  Varilux S  DesignTechnology	1.50 Plastic: Progressive O—Plastic  1.50 Plastic Polarized: Progressive O—Plastic Polarized  1.50 Plastic Transitions Signature GEN 8 / XTRActive: Progressive O—Plastic Photochromic  Crizal Alize UV or Crizal Avance UV  1.67 High Index Plastic: Progressive O—Plastic High Index Plastic Transitions Signature GEN 8 / XTRActive: Progressive O—Plastic	OA OP OA PP OA OH
(Essilor)  Varilux S  DesignTechnology	1.50 Plastic: Progressive O—Plastic  1.50 Plastic Polarized: Progressive O—Plastic Polarized  1.50 Plastic Transitions Signature GEN 8 / XTRActive: Progressive O—Plastic Photochromic  Crizal Alize UV or Crizal Avance UV  1.67 High Index Plastic: Progressive O—Plastic High Index Plastic Transitions Signature GEN 8 / XTRActive: Progressive O—Plastic High Index Plastic Transitions Signature GEN 8 / XTRActive: Progressive O—Plastic High Index Plastic 1.66/1.67	OA OP OA PP OA OH
(Essilor)  Varilux S  DesignTechnology	1.50 Plastic: Progressive O—Plastic  1.50 Plastic Polarized: Progressive O—Plastic Polarized  1.50 Plastic Transitions Signature GEN 8 / XTRActive: Progressive O—Plastic Photochromic  Crizal Alize UV or Crizal Avance UV  1.67 High Index Plastic: Progressive O—Plastic High Index Plastic 1.66/1.67  1.67 High Index Plastic Transitions Signature GEN 8 / XTRActive: Progressive O—Plastic High Index Plastic 1.66/1.67 Photochromic	OA OP OA PP OA OH
(Essilor)  Varilux S  DesignTechnology	1.50 Plastic: Progressive O—Plastic  1.50 Plastic Polarized: Progressive O—Plastic Polarized  1.50 Plastic Transitions Signature GEN 8 / XTRActive: Progressive O—Plastic Photochromic  Crizal Alize UV or Crizal Avance UV  1.67 High Index Plastic: Progressive O—Plastic High Index Plastic Transitions Signature GEN 8 / XTRActive: Progressive O—Plastic High Index Plastic Transitions Signature GEN 8 / XTRActive: Progressive O—Plastic High Index Plastic 1.66/1.67 Photochromic  1.74 High Index Plastic w/ applicable AR:	OA OP OA PP OA OH OA OH PP
(Essilor)  Varilux S  DesignTechnology	1.50 Plastic: Progressive O—Plastic  1.50 Plastic Polarized: Progressive O—Plastic Polarized  1.50 Plastic Transitions Signature GEN 8 / XTRActive: Progressive O—Plastic Photochromic  Crizal Alize UV or Crizal Avance UV  1.67 High Index Plastic: Progressive O—Plastic High Index Plastic 1.66/1.67  1.67 High Index Plastic Transitions Signature GEN 8 / XTRActive: Progressive O—Plastic High Index Plastic 1.66/1.67 Photochromic	OA OP OA PP OA OH
(Essilor)  Varilux S  DesignTechnology	1.50 Plastic: Progressive O—Plastic  1.50 Plastic Polarized: Progressive O—Plastic Polarized  1.50 Plastic Transitions Signature GEN 8 / XTRActive: Progressive O—Plastic Photochromic  Crizal Alize UV or Crizal Avance UV  1.67 High Index Plastic: Progressive O—Plastic High Index Plastic Transitions Signature GEN 8 / XTRActive: Progressive O—Plastic High Index Plastic Transitions Signature GEN 8 / XTRActive: Progressive O—Plastic High Index Plastic 1.66/1.67 Photochromic  1.74 High Index Plastic w/ applicable AR: Progressive O—Plastic	OA OP OA PP OA OH OA OH PP
(Essilor)  Varilux S  DesignTechnology	1.50 Plastic: Progressive O—Plastic  1.50 Plastic Polarized: Progressive O—Plastic Polarized  1.50 Plastic Transitions Signature GEN 8 / XTRActive: Progressive O—Plastic Photochromic  Crizal Alize UV or Crizal Avance UV  1.67 High Index Plastic: Progressive O—Plastic High Index Plastic Transitions Signature GEN 8 / XTRActive: Progressive O—Plastic High Index Plastic 1.66/1.67  Photochromic  1.74 High Index Plastic w/ applicable AR: Progressive O—Plastic High Index Plastic 1.70 & Above	OA OP OA PP OA OH PP
(Essilor)  Varilux S  DesignTechnology	1.50 Plastic: Progressive O—Plastic  1.50 Plastic Polarized: Progressive O—Plastic Polarized  1.50 Plastic Transitions Signature GEN 8 / XTRActive: Progressive O—Plastic Photochromic  Crizal Alize UV or Crizal Avance UV  1.67 High Index Plastic: Progressive O—Plastic High Index Plastic Transitions Signature GEN 8 / XTRActive: Progressive O—Plastic High Index Plastic Transitions Signature GEN 8 / XTRActive: Progressive O—Plastic High Index Plastic 1.66/1.67 Photochromic  1.74 High Index Plastic w/ applicable AR: Progressive O—Plastic	OA OP OA PP OA OH OA OH PP

	1		
	1.74 High Index Plastic Photochromic Transitions Signature w/ applicable AR: Progressive O—Plastic High Index Plastic 1.70 & Above Anti-Reflective Coating C Photochromic	OA OJ QT PP BV	
	Crizal Alize UV	DV	
	1.74 High Index Plastic w/ applicable AR: Progressive O—Plastic High Index Plastic 1.70 & Above Anti-Reflective Coating D UV Protection—Backside	OA OJ QV BV	
	Crizal Avance UV, Crizal Prevencia and Crizal Sapphire 360 UV		
	1.74 High Index Plastic Photochromic w/		
	_		
	applicable AR:	0.4	
	Progressive O—Plastic	OA	
	High Index Plastic 1.70 & Above	OJ	
	Anti-Reflective Coating D	QV	
	Photochromic	PP	
	UV Protection—Backside	BV	
	Crizal Avance UV, Crizal Prevencia and Crizal Sapphire 360 UV		
	Airwear:		
	Progressive O—Plastic	OA	
	Polycarbonate	OD	
	Airwear Polarized:		
	Progressive O—Plastic	OA	
	Polycarbonate	OD	
	Polarized	OP	
		<u> </u>	
	Airwear Transitions Signature GEN 8 /		
	XTRActive:		
	Progressive O—Plastic	OA	
	Polycarbonate	OD	
	Photochromic	PP	
	Trivex:		
	Progressive O—Plastic	OA	
	High Index Plastic 1.53-1.60/Trivex	ОВ	
	Trivex Transitions Signature GEN 8:		
	Progressive O—Plastic	OA	
	High Index Plastic 1.53-1.60/Trivex	ОВ	
	Photochromic	PP	
Varilux S Fit	1.50 Plastic:		CM
Technology (Essilor)	Progressive N —Plastic	NA	
	1.50 Plastic Polarized:		СМ
	Progressive N—Plastic	NA	
	Polarized	NP	
	1.50 Plastic Transitions Signature GEN 8 /		CM
	XTRActive:		
	Progressive N —Plastic	NA	
	Photochromic	PP	

1.67 High Index Plastic:		CM
Progressive N —Plastic	NA	<b>0</b>
High Index Plastic 1.66/1.67	NH	
1.67 High Index Plastic Transitions		СМ
Signature GEN 8 / XTRActive:		• • • • • • • • • • • • • • • • • • • •
Progressive N —Plastic	NA	
High Index Plastic 1.66/1.67	NH	
Photochromic	PP	
1.74 High Index Plastic w/ applicable A	R:	СМ
Progressive N—Plastic	NA	
High Index Plastic 1.70 & Above	NJ	
Anti-Reflective Coating C	QT	
Crizal Alize UV	BV	
1.74 High Index Plastic Photochromic		СМ
Transitions Signature w/ applicable AR	<b>:</b>	
Progressive N—Plastic	NA	
High Index Plastic 1.70 & Above	NJ	
Anti-Reflective Coating C	QT	
Photochromic	PP	
Crizal Alize UV	BV	
1.74 High Index Plastic w/ applicable A	R:	СМ
Progressive N—Plastic	NA	
High Index Plastic 1.70 & Above	NJ	
Anti-Reflective Coating D	QV	
UV Protection—Backside	BV	
Crizal Avance UV, Crizal Prevencia and Criza	ıl	
Sapphire 360 UV		
1.74 High Index Plastic Photochromic	N/	CM
applicable AR:		
Progressive N—Plastic	NA	
High Index Plastic 1.70 & Above	NJ	
Anti-Reflective Coating D	QV	
Photochromic	PP	
UV Protection—Backside	BV	
Crizal Avance UV, Crizal Prevencia and Criza	ı	
Sapphire 360 UV	II .	
		CM
Polycarbonate:	NA	CIVI
Progressive N —Plastic	ND ND	
Polycarbonate	עוו	
Polycarbonate Polarized:		CM
Progressive N—Plastic	NA	
Polycarbonate	ND	
Polarized	NP	
Polycarbonate Transitions Signature G	EN	СМ
8 / XTRActive:		
Progressive N —Plastic	NA	
Polycarbonate	ND	
Photochromic	PP	
Trivex:		СМ
Progressive N—Plastic	NA	
High Index Plastic 1.53-1.60/Trivex	NB	
l l		

	Trivex Transitions Signature GEN 8:		CM
	Progressive N—Plastic	NA	OW
	High Index Plastic 1.53-1.60/Trivex	NB	
	Photochromic	PP	
Varilux Stylistic	1.50 Plastic Polarized:		CM
(Essilor)	Progressive O—Plastic	OA	
	Polarized	OP	
	1.67 High Index Plastic Transitions		CM
	Signature GEN 8:	0.4	
	Progressive O—Plastic	OA OH	
	High Index Plastic 1.66/1.67	PP	
	Photochromic	ГГ	
	Polycarbonate Polarized:	0.4	CM
	Progressive O—Plastic	OA	
	Polycarbonate	OD OP	
	Polarized	UP	
Varilux X Design	1.50 Plastic:	0.4	CM
Technology	Progressive O—Plastic	OA	
(Essilor)	1.50 Plastic Polarized:	OA	CM
	Progressive O—Plastic Polarized	OP OP	
			014
	1.50 Plastic Transitions Signature GEN 8	1	СМ
	XTRActive: Progressive O—Plastic	OA	
	Photochromic	PP	
	Thotosmonio		
	Crizal Alize UV or Crizal Avance UV		
	1.67 High Index Plastic:		CM
	Progressive O—Plastic	OA	
	High Index Plastic 1.66/1.67	ОН	
	1.67 High Index Plastic Transitions		CM
	Signature GEN 8 / XTRActive:	0.4	
	Progressive O—Plastic	OA	
	High Index Plastic 1.66/1.67	OH PP	
	Photochromic		
	1.74 High Index Plastic w/ applicable AR:	O.4	CM
	Progressive OPlastic	OA OJ	
	High Index Plastic 1.70 & Above	QV	
	Anti Reflective Coating D UV Protection - Backside	BV	
	OVI Totestion Baskside		
	Crizal Avance UV, Crizal Prevencia and Crizal		
	Sapphire 360 UV		
	1.74 High Index Plastic Photochromic w/		CM
	applicable AR:		
	Progressive OPlastic	OA	
	High Index Plastic 1.70 & Above	OJ	
	Photochromic – Plastic B	PP OV	
	Anti Reflective Coating D	QV BV	
	UV Protection - Backside	٥٧	
	Crizal Avance UV, Crizal Prevencia and Crizal Sapphire 360 UV		

	Polycarbonate:		CM
	Progressive O—Plastic	OA	· · · ·
	Polycarbonate	OD	
			CM
	Polycarbonate Polarized:	O 4	CM
	Progressive O—Plastic	OA	
	Polycarbonate	OD	
	Polarized	OP	
	Polycarbonate Transitions Signature GEN		CM
	8 / XTRActive:		
	Progressive O—Plastic	OA	
	Polycarbonate	OD	
	Photochromic	PP	
	Trivex:		СМ
		OA	CIVI
	Progressive O—Plastic	OB	
	High Index Plastic 1.53-1.60/Trivex	ОВ	
	Trivex Transitions Signature GEN 8:		CM
	Progressive O—Plastic	OA	
	High Index Plastic 1.53-1.60/Trivex	ОВ	
	Photochromic	PP	
Varilux X Fit	1.50 Plastic:		СМ
Technology (Essilor)	Progressive N—Plastic	NA	Oili
recimology (Essilor)			CM
	1.50 Plastic Polarized:	NIA	CM
	Progressive N—Plastic	NA	
	Polarized	NP	
	1.50 Plastic Transitions Signature GEN 8 /		СМ
	XTRActive:		
	Progressive N—Plastic	NA	
	Photochromic	PP	
	1.67 High Index:		CM
	Progressive N—Plastic	NA	· · · ·
	High Index Plastic 1.66/1.67	NH	
	<u> </u>		014
	1.67 High Index Plastic Transitions		CM
	Signature GEN 8 / XTRActive:	NIA	
	Progressive N—Plastic	NA	
	High Index Plastic 1.66/1.67	NH	
	Photochromic	PP	
	1.74 High Index Plastic:		CM
	Progressive N—Plastic	NA	
	High Index Plastic 1.70 & above	NJ	
	1.74 High Index Plastic Transitions		CM
	1		CIVI
	Signature w/ applicable AR:	NA	
	Progressive N—Plastic	NJ	
	High Index Plastic 1.70 & Above	QV	
	Anti Reflective Coating D	QV BV	
	UV Protection - Backside	υv	
	0:-14		
	Crizal Avance UV, Crizal Prevencia and Crizal		
	Sapphire 360 UV		

	1.74 High Index Plastic Photochromic Transitions Signature w/ applicable AR: Progressive N—Plastic High Index Plastic 1.70 & Above Photochromic Anti Reflective Coating D UV Protection - Backside	NA NJ PP QV BV	СМ
	Crizal Avance UV, Crizal Prevencia and Crizal Sapphire 360 UV		
	Polycarbonate: Progressive N—Plastic Polycarbonate	NA ND	СМ
	Polycarbonate Polarized: Progressive N—Plastic Polycarbonate Polarized	NA ND NP	СМ
	Polycarbonate Transitions Signature GEN 8 / XTRActive: Progressive N—Plastic	NA ND	СМ
	Polycarbonate Photochromic	PP	
	Trivex: Progressive N—Plastic High Index Plastic 1.53-1.60/Trivex	NA NB	СМ
	Trivex Transitions Signature GEN 8: Progressive N—Plastic High Index Plastic 1.53-1.60/Trivex Photochromic	NA NB PP	СМ
VDT	See CRT (VDT) Coating		
VIP (Carl Zeiss Vision)	1.50 Plastic: Progressive K—Plastic	KA	
	<b>1.50 Plastic PhotoFusion:</b> Progressive K—Plastic Photochromic	KA PP	
	<b>1.50 Plastic Transitions Signature:</b> Progressive K—Plastic Photochromic	KA PP	
	Polycarbonate: Progressive K—Plastic Polycarbonate	KA KD	
	Polycarbonate PhotoFusion: Progressive K—Plastic Polycarbonate Photochromic	KA KD PP	
	Polycarbonate Transitions Signature: Progressive K—Plastic Polycarbonate Photochromic	KA KD PP	
	Clear Glass: Progressive K—Glass/High Index Glass	KE	

I	B) ( ) ( )		
	Photochromic Glass:		
	Progressive K—Glass/High Index Glass	KE	
	Photochromic—Glass	PM	
Vision Ease	Photochromic	PP	
Photochromic (Vision	Note: Vision Ease Photochromic is available in		
Ease)	many lens styles. Please refer to the specific lens		
	brand name for the appropriate lens enhancement		
	code(s).		
Vivid AR (Vision-Ease	Anti-Reflective Coating C	QT	LC
Lens)			
•	Asti Deficitive Ocetica D	ON	1.0
Vivix Coating (I-Coat)	Anti-Reflective Coating B	QN	LC
Vivix I C No Fog (I- Coat)	Unavailable*		
Vivix Stainless LUV	Anti-Reflective Coating C	QT	
Coating (I-Coat)	UV Protection - Backside	BV	
ViZio (SOLA)	1.67 High Index Plastic Aspheric with		LC
VIZIO (SOLA)	UTMC:		
	High Index Plastic 1.66/1.67	АН	
	Anti-Reflective Coating B	QN	
	Anti-Nellective Coating B	QIV	
W	<del>,</del>		
Wrap Solutions (KB Co)	Unavailable*		
WrapTech (Seiko)	Unavailable*		
X			
<b>X-Cel 8 x 35</b> (X-Cel)	1.54 Mid Index Plastic Transitions		LC
<b>X-Cel 6 X 33</b> (X-Cel)			
	Signature:	A D	
	High Index Plastic 1.53-1.60/Trivex Photochromic	AB	
		PP	
Xperio SV Lenses	1.50 SV Plastic Spherical:		LC
	Polarized - Plastic A	DA	
	1.60 SV High Index Plastic Spherical:		LC
	Polarized - Plastic A	DA	
	High Index Plastic 1.53-1.60/Trivex	DB	
	1.60 SV High Index Plastic:		LC
	Polarized—Plastic A	DA	
	Polarized - High Index Plastic 1.66/1.67	DH	
			LC
	1.67 SV High Index Plastic Aspheric:	BA	LO
	Digial Aspheric - Plastic Polarized - Plastic A	DA	
	Polarized - Plastic A   Polarized - High Index Plastic 1.66/1.67	DH	
		<i>D</i> 11	1.0
	Polycarbonate SV Aspheric:	DD	LC
	Digial Aspheric - Polycarbonate	BD	
	Polarized - Plastic A	DA	
	Polycarbonate SV Spherical/Aspheric:		LC
	Polarized - Plastic A	DA	
	Polarized - Plastic A Polarized Polycarbonate	DA DD	
Xperio UV (Essilor)			

Υ			
Younger DriveWear (Younger)	Single Vision/FT28 DriveWear: Polarized - Plastic A Photochromic	DA PP	
	Polycarbonate SV DriveWear: Polarized - Plastic A Polarized Polycarbonate Photochromic	DA DD PP	
Younger SV/BF/TF Lenses (Younger)	Spherical SV/FT28/28 Plastic 1.50 Transitions XTRActive: Photochromic	PP	LC
	<b>1.56 SV Spherical Transitions Signature:</b> High Index Plastic 1.53-1.60/Trivex Photochromic	AB PP	LC
	1.67 SV MR10 Spherical Transitions XTRActive: High Index Plastic 1.66/1.67 Photochromic	AH PP	LC
	Polycarbonate FT28 Transitions Signature: Polycarbonate Photochromic	AD PP	LC
Your Eyes (Katz and Klein)	Anti-Reflective Coating B	QN	LC
Z			
<b>ZEISS 3D SV</b> (Carl Zeiss Vision)	Digital 1.50 Plastic: Digial Aspheric - Plastic	ВА	LC
	Digital 1.50 Plastic Photochromic Digial Aspheric - Plastic Photochromic	BA PP	LC
	<b>Digital 1.50 Plastic Polarized:</b> Digial Aspheric - Plastic Polarized - Plastic A	BA DA	LC
	Digital 1.50 Plastic Transitions Signature: Digial Aspheric - Plastic Photochromic	BA PP	LC
	Digital 1.60 High Index Plastic: Digial Aspheric - Plastic High Index Plastic 1.53-1.60/Trivex	BA BB	LC
	Digital 1.60 High Index Plastic Photochromic: Digial Aspheric - Plastic	BA	LC
	High Index Plastic 1.66/1.67 Photochromic	BH PP	
	Digital 1.60 High Index Plastic Transitions Signature:		LC
	Digial Aspheric - Plastic High Index Plastic 1.66/1.67 Photochromic	BA BH PP	

			1.0
	Digital 1.67 High Index Plastic:	DA	LC
	Digial Aspheric - Plastic	BA	
	High Index Plastic 1.66/1.67	BH	
	Digital 1.74 High Index Plastic w/		LC
	PureCoat AR:		
	Digial Aspheric - Plastic	BA	
	High Index Plastic 1.70 & Above	BJ	
		QV	
	Anti-Reflective Coating D	Q V	
	Digital Polycarbonate:		LC
	Digial Aspheric - Polycarbonate	BD	
	Digital Polycarbonate Photochromic:		LC
	Digial Aspheric - Polycarbonate	BD	LO
	Photochromic	PP	
		PP	
	Digital Polycarbonate Polarized:		LC
	Digial Aspheric - Polycarbonate	BD	
	Polarized	DA	
		-	1.0
	Digital Polycarbonate Transitions		LC
	Signature:	<b>D</b> D	
	Digial Aspheric - Polycarbonate	BD	
	Photochromic	PP	
	Digital Trivex:		LC
	Digial Aspheric - Plastic	BA	20
	High Index Plastic 1.53-1.60/Trivex	BB	
	High index Plastic 1.55-1.60/Thvex	00	
	Digital Trivex Transitions Signature:		LC
	Digial Aspheric - Plastic	BA	
	High Index Plastic 1.53-1.60/Trivex	BB	
	Photochromic	PP	
			1.0
	Digital Trivex Photochromic:	Б.	LC
	Digial Aspheric - Plastic	BA	
	High Index Plastic 1.53-1.60/Trivex	BB	
	Photochromic	PP	
	Digital Trivex Polarized:		LC
		BA	
	Digial Aspheric - Plastic		
	Polarized - Plastic A	DA	
	High Index Plastic 1.53-1.60/Trivex	DB	
	Digital Trivex Polarized Photochromic:		LC
	Digial Aspheric - Plastic	BA	
	Polarized - Plastic A	DA	
	High Index Plastic 1.53-1.60/Trivex	DB	
	Photochromic	PP	
ZEISS Choice 13, 15,	1.50 Plastic:		
<b>17, 19</b> (Carl Zeiss	Progressive F—Plastic	FA	
Vision)	1.50 Plastic PhotoFusion:		
,		FA	
	Progressive F—Plastic		
	Photochromic	PP	
	1.50 Plastic Polarized:		
	Progressive F—Plastic	FA	
	Polarized	FP	
	1.50 Plastic Transitions Signature /		
	XTRActive:		
	Progressive F—Plastic	FA	
	Photochromic	PP	
	1 Hotooriioiiiio		

4.66.111.1.1.1.1.1.1.1.1.1.1.1.1.1.1.1.1	
1.60 High Index Plastic:	
Progressive F—Plastic	FA
High Index Plastic 1.53-1.60/Trivex	FB
1.67 High Index Plastic:	
Progressive F—Plastic	FA
High Index Plastic 1.66/1.67	FH
1.67 High Index Plastic PhotoFusion:	
Progressive F—Plastic	FA
High Index Plastic 1.66/1.67	FH
Photochromic	PP
1.67 High Index Plastic Polarized:	
Progressive F—Plastic	FA
High Index Plastic 1.66/1.67	FH
	FP
Polarized	rr
1.67 High Index Plastic Transitions	
_	
Signature:	ΕΛ
Progressive F—Plastic	FA
High Index Plastic 1.66/1.67	FH
Photochromic	PP
Polycarbonate:	
Progressive F—Plastic	FA
	FD
Polycarbonate	1 0
Polycarbonate PhotoFusion:	
Progressive F—Plastic	FA
Polycarbonate	FD
Photochromic	PP
Dalvaarhanata Balarizad:	
Polycarbonate Polarized:	F.A.
Progressive F—Plastic	FA
Progressive F—Plastic	FA FD
Progressive F—Plastic Polycarbonate	
Progressive F—Plastic Polycarbonate Polarized	FD
Progressive F—Plastic Polycarbonate	FD FP
Progressive F—Plastic Polycarbonate Polarized  Polycarbonate Transitions Signature:	FD
Progressive F—Plastic Polycarbonate Polarized  Polycarbonate Transitions Signature: Progressive F—Plastic	FD FP FA
Progressive F—Plastic Polycarbonate Polarized  Polycarbonate Transitions Signature: Progressive F—Plastic Polycarbonate	FD FP FA FD
Progressive F—Plastic Polycarbonate Polarized  Polycarbonate Transitions Signature: Progressive F—Plastic	FD FP FA
Progressive F—Plastic Polycarbonate Polarized  Polycarbonate Transitions Signature: Progressive F—Plastic Polycarbonate	FD FP FA FD
Progressive F—Plastic Polycarbonate Polarized  Polycarbonate Transitions Signature: Progressive F—Plastic Polycarbonate Photochromic  Trivex:	FD FP FA FD PP
Progressive F—Plastic Polycarbonate Polarized  Polycarbonate Transitions Signature: Progressive F—Plastic Polycarbonate Photochromic  Trivex: Progressive F—Plastic	FD FP FA FD PP
Progressive F—Plastic Polycarbonate Polarized  Polycarbonate Transitions Signature: Progressive F—Plastic Polycarbonate Photochromic  Trivex:	FD FP FA FD PP
Progressive F—Plastic Polycarbonate Polarized  Polycarbonate Transitions Signature: Progressive F—Plastic Polycarbonate Photochromic  Trivex: Progressive F—Plastic High Index Plastic 1.53-1.60/Trivex	FD FP FA FD PP
Progressive F—Plastic Polycarbonate Polarized  Polycarbonate Transitions Signature: Progressive F—Plastic Polycarbonate Photochromic  Trivex: Progressive F—Plastic High Index Plastic 1.53-1.60/Trivex  Trivex Transitions Signature:	FD FP FA FD PP FA FB
Progressive F—Plastic Polycarbonate Polarized  Polycarbonate Transitions Signature: Progressive F—Plastic Polycarbonate Photochromic  Trivex: Progressive F—Plastic High Index Plastic 1.53-1.60/Trivex  Trivex Transitions Signature: Progressive F—Plastic	FD FP FA FD PP FA FB
Progressive F—Plastic Polycarbonate Polarized  Polycarbonate Transitions Signature: Progressive F—Plastic Polycarbonate Photochromic  Trivex: Progressive F—Plastic High Index Plastic 1.53-1.60/Trivex  Trivex Transitions Signature: Progressive F—Plastic High Index Plastic 1.53-1.60/Trivex	FD FP FA FD PP FA FB
Progressive F—Plastic Polycarbonate Polarized  Polycarbonate Transitions Signature: Progressive F—Plastic Polycarbonate Photochromic  Trivex: Progressive F—Plastic High Index Plastic 1.53-1.60/Trivex  Trivex Transitions Signature: Progressive F—Plastic	FD FP FA FD PP FA FB
Progressive F—Plastic Polycarbonate Polarized  Polycarbonate Transitions Signature: Progressive F—Plastic Polycarbonate Photochromic  Trivex: Progressive F—Plastic High Index Plastic 1.53-1.60/Trivex  Trivex Transitions Signature: Progressive F—Plastic High Index Plastic 1.53-1.60/Trivex Photochromic	FD FP FA FD PP FA FB
Progressive F—Plastic Polycarbonate Polarized  Polycarbonate Transitions Signature: Progressive F—Plastic Polycarbonate Photochromic  Trivex: Progressive F—Plastic High Index Plastic 1.53-1.60/Trivex  Trivex Transitions Signature: Progressive F—Plastic High Index Plastic 1.53-1.60/Trivex Progressive F—Plastic High Index Plastic 1.53-1.60/Trivex Photochromic  Trivex Polarized:	FD FP FA FD PP FA FB PP
Progressive F—Plastic Polycarbonate Polarized  Polycarbonate Transitions Signature: Progressive F—Plastic Polycarbonate Photochromic  Trivex: Progressive F—Plastic High Index Plastic 1.53-1.60/Trivex  Trivex Transitions Signature: Progressive F—Plastic High Index Plastic 1.53-1.60/Trivex Photochromic	FD FP FA FD PP FA FB PP
Progressive F—Plastic Polycarbonate Polarized  Polycarbonate Transitions Signature: Progressive F—Plastic Polycarbonate Photochromic  Trivex: Progressive F—Plastic High Index Plastic 1.53-1.60/Trivex  Trivex Transitions Signature: Progressive F—Plastic High Index Plastic 1.53-1.60/Trivex Progressive F—Plastic Frogressive F—Plastic Progressive F—Plastic 1.53-1.60/Trivex Photochromic	FD FP FA FD PP FA FB PP
Progressive F—Plastic Polycarbonate Polarized  Polycarbonate Transitions Signature: Progressive F—Plastic Polycarbonate Photochromic  Trivex: Progressive F—Plastic High Index Plastic 1.53-1.60/Trivex  Trivex Transitions Signature: Progressive F—Plastic High Index Plastic 1.53-1.60/Trivex Photochromic  Trivex Polarized: Progressive F—Plastic High Index Plastic 1.53-1.60/Trivex	FD FP FA FD PP FA FB PP
Progressive F—Plastic Polycarbonate Polarized  Polycarbonate Transitions Signature: Progressive F—Plastic Polycarbonate Photochromic  Trivex: Progressive F—Plastic High Index Plastic 1.53-1.60/Trivex  Trivex Transitions Signature: Progressive F—Plastic High Index Plastic 1.53-1.60/Trivex Photochromic  Trivex Polarized: Progressive F—Plastic High Index Plastic 1.53-1.60/Trivex Photochromic  Trivex Polarized: Progressive F—Plastic High Index Plastic 1.53-1.60/Trivex Polarized	FD FP FA FD PP FA FB PP
Progressive F—Plastic Polycarbonate Polarized  Polycarbonate Transitions Signature: Progressive F—Plastic Polycarbonate Photochromic  Trivex: Progressive F—Plastic High Index Plastic 1.53-1.60/Trivex  Trivex Transitions Signature: Progressive F—Plastic High Index Plastic 1.53-1.60/Trivex Photochromic  Trivex Polarized: Progressive F—Plastic High Index Plastic 1.53-1.60/Trivex	FD FP FA FD PP FA FB PP
Progressive F—Plastic Polycarbonate Polarized  Polycarbonate Transitions Signature: Progressive F—Plastic Polycarbonate Photochromic  Trivex: Progressive F—Plastic High Index Plastic 1.53-1.60/Trivex  Trivex Transitions Signature: Progressive F—Plastic High Index Plastic 1.53-1.60/Trivex Photochromic  Trivex Polarized: Progressive F—Plastic High Index Plastic 1.53-1.60/Trivex Photochromic  Trivex Polarized: Progressive F—Plastic High Index Plastic 1.53-1.60/Trivex Polarized  Trivex Polarized Photochromic:	FD FP FA FD PP FA FB PP FA FB PP
Progressive F—Plastic Polycarbonate Polarized  Polycarbonate Transitions Signature: Progressive F—Plastic Polycarbonate Photochromic  Trivex: Progressive F—Plastic High Index Plastic 1.53-1.60/Trivex  Trivex Transitions Signature: Progressive F—Plastic High Index Plastic 1.53-1.60/Trivex Photochromic  Trivex Polarized: Progressive F—Plastic High Index Plastic 1.53-1.60/Trivex Photochromic  Trivex Polarized: Progressive F—Plastic High Index Plastic 1.53-1.60/Trivex Polarized  Trivex Polarized Photochromic: Progressive F—Plastic	FD FP FA FD PP FA FB PP FA FB FP
Progressive F—Plastic Polycarbonate Polarized  Polycarbonate Transitions Signature: Progressive F—Plastic Polycarbonate Photochromic  Trivex: Progressive F—Plastic High Index Plastic 1.53-1.60/Trivex  Trivex Transitions Signature: Progressive F—Plastic High Index Plastic 1.53-1.60/Trivex Photochromic  Trivex Polarized: Progressive F—Plastic High Index Plastic 1.53-1.60/Trivex Polarized  Trivex Polarized Photochromic: Progressive F—Plastic High Index Plastic 1.53-1.60/Trivex	FD FP FA FD PP FA FB PP FA FB FP
Progressive F—Plastic Polycarbonate Polarized  Polycarbonate Transitions Signature: Progressive F—Plastic Polycarbonate Photochromic  Trivex: Progressive F—Plastic High Index Plastic 1.53-1.60/Trivex  Trivex Transitions Signature: Progressive F—Plastic High Index Plastic 1.53-1.60/Trivex Photochromic  Trivex Polarized: Progressive F—Plastic High Index Plastic 1.53-1.60/Trivex Polarized  Trivex Polarized Photochromic: Progressive F—Plastic High Index Plastic 1.53-1.60/Trivex Polarized  Trivex Polarized Photochromic: Progressive F—Plastic High Index Plastic 1.53-1.60/Trivex Polarized	FD FP FA FD PP FA FB PP FA FB FP
Progressive F—Plastic Polycarbonate Polarized  Polycarbonate Transitions Signature: Progressive F—Plastic Polycarbonate Photochromic  Trivex: Progressive F—Plastic High Index Plastic 1.53-1.60/Trivex  Trivex Transitions Signature: Progressive F—Plastic High Index Plastic 1.53-1.60/Trivex Photochromic  Trivex Polarized: Progressive F—Plastic High Index Plastic 1.53-1.60/Trivex Polarized  Trivex Polarized Photochromic: Progressive F—Plastic High Index Plastic 1.53-1.60/Trivex	FD FP FA FD PP FA FB PP FA FB FP
Progressive F—Plastic Polycarbonate Transitions Signature: Progressive F—Plastic Polycarbonate Phastic Polycarbonate Phastic Polycarbonate Photochromic  Trivex: Progressive F—Plastic High Index Plastic 1.53-1.60/Trivex  Trivex Transitions Signature: Progressive F—Plastic High Index Plastic 1.53-1.60/Trivex Photochromic  Trivex Polarized: Progressive F—Plastic High Index Plastic 1.53-1.60/Trivex Polarized  Trivex Polarized Photochromic: Progressive F—Plastic High Index Plastic 1.53-1.60/Trivex Polarized Photochromic	FD FP FA FD PP FA FB PP FA FB FP
Progressive F—Plastic Polycarbonate Transitions Signature: Progressive F—Plastic Polycarbonate Plastic Polycarbonate Plastic Polycarbonate Photochromic  Trivex: Progressive F—Plastic High Index Plastic 1.53-1.60/Trivex  Trivex Transitions Signature: Progressive F—Plastic High Index Plastic 1.53-1.60/Trivex Photochromic  Trivex Polarized: Progressive F—Plastic High Index Plastic 1.53-1.60/Trivex Polarized  Trivex Polarized Photochromic: Progressive F—Plastic High Index Plastic 1.53-1.60/Trivex Polarized Photochromic  1.50 Plastic:	FD FP  FA FB FA FB PP  FA FB FP  FA FB FP
Progressive F—Plastic Polycarbonate Transitions Signature: Progressive F—Plastic Polycarbonate Phastic Polycarbonate Phastic Polycarbonate Photochromic  Trivex: Progressive F—Plastic High Index Plastic 1.53-1.60/Trivex  Trivex Transitions Signature: Progressive F—Plastic High Index Plastic 1.53-1.60/Trivex Photochromic  Trivex Polarized: Progressive F—Plastic High Index Plastic 1.53-1.60/Trivex Polarized  Trivex Polarized Photochromic: Progressive F—Plastic High Index Plastic 1.53-1.60/Trivex Polarized Photochromic	FD FP FA FD PP FA FB PP FA FB FP

	4 EO Diagtic Diagto Francisco	1
	1.50 Plastic PhotoFusion:	04
	Progressive O—Plastic	OA PP
	Photochromic	PP
	1.50 Plastic Polarized:	
	Progressive O—Plastic	OA
	Polarized	OP
	1.50 Plastic Transitions Signature:	0.4
	Progressive O—Plastic	OA PP
	Photochromic	PP
	Polycarbonate:	
	Progressive O—Plastic	OA
	Polycarbonate	OD
	Polycarbonate PhotoFusion:	
		OA
	Progressive O—Plastic	OD
	Polycarbonate	PP
	Photochromic	ГГ
ZEISS Choice Plus	Polycarbonate Polarized:	
Sport (Carl Zeiss Vision)	Progressive O—Plastic	OA
Choir (Odii Zoiss Visioli)	Polycarbonate	OD
	Polarized	OP
	Polycarbonate Transitions Signature:	
	Progressive O—Plastic	OA
	Polycarbonate	OD
	Photochromic	PP
	Trivex:	
	Progressive O—Plastic	OA
	High Index Plastic 1.53-1.60/Trivex	ОВ
	Trivex Polarized:	
	Progressive O—Plastic	OA
	High Index Plastic 1.53-1.60/Trivex	OB
	Polarized	OP
	Trivex Transitions Signature:	
	Progressive O—Plastic	OA
	High Index Plastic 1.53-1.60/Trivex	OB
	Photochromic	PP
ZEISS Choice Plus	1.50 Plastic:	
Wrap / Short (Carl	Progressive O—Plastic	OA
Zeiss Vision)	1.50 Plastic PhotoFusion:	
25.55 (15.511)		04
	Progressive O—Plastic	OA
	Photochromic	PP
	1.50 Plastic Polarized:	
	Progressive O—Plastic	OA
	Polarized	OP
	1.50 Plastic Transitions Signature:	
		OA
	Progressive O—Plastic Photochromic	PP
		1 1
	Polycarbonate:	
	Progressive O—Plastic	OA
	Polycarbonate	OD
	<u> </u>	

	Polycarbonate PhotoFusion: Progressive O—Plastic Polycarbonate Photochromic	OA OD PP
	Polycarbonate Polarized: Progressive O—Plastic Polycarbonate Polarized	OA OD OP
	Polycarbonate Transitions Signature: Progressive O—Plastic Polycarbonate Photochromic	OA OD PP
	Trivex: Progressive O—Plastic High Index Plastic 1.53-1.60/Trivex	OA OB
	Trivex Polarized: Progressive O—Plastic High Index Plastic 1.53-1.60/Trivex Polarized	OA OB OP
	Trivex Transitions Signature: Progressive O—Plastic High Index Plastic 1.53-1.60/Trivex Photochromic	OA OB PP
<b>ZEISS Digital 500, 750, 1000, 1250</b> (Carl Zeiss Vision)	<b>Digital 1.50 Plastic:</b> Digial Aspheric - Plastic Technical Add-On A	BA TA
	Digital 1.50 Plastic Photochromic Digial Aspheric - Plastic Photochromic Technical Add-On A	BA PP TA
	Digital 1.50 Plastic Polarized: Digial Aspheric - Plastic Polarized - Plastic A Technical Add-On A	BA DA TA
	Digital 1.50 Plastic PhotoFusion: Digital Aspheric LensesPlastic Photochromic Technical Add-On A	BA PP TA
	Digital 1.50 Plastic Transitions Signature: Digial Aspheric - Plastic Photochromic Technical Add-On A	BA PP TA
	Digital 1.50 Plastic Transitions Vantage: Digial Aspheric - Plastic Polarized - Plastic A Photochromic Technical Add-On A	BA DA PP TA
	Digital 1.56 Mid Index Plastic: Aspheric Lenses—Plastic High Index Plastic 1.53-1.60/Trivex Technical Add-On A	BA BB TA

	Digital 1.67 Plastic High Index:	
	Digial Aspheric - Plastic	BA
	High Index Plastic 1.66/1.67	BH
	Technical Add-On A	TA
	Digital 1.67 High Index Plastic	
	Photochromic:	
		BA
	Digial Aspheric - Plastic	BH
	High Index Plastic 1.66/1.67	PP
	Photochromic	
	Technical Add-On A	TA
	Digital 1.67 High Index Plastic Polarized:	
	Digial Aspheric - Plastic	BA
	Polarized - Plastic A	DA
	Polarized - High Index Plastic 1.66/1.67	DH
	Technical Add-On A	TA
	Digital 1.67 High Index Plastic	
	PhotoFusion:	D.4
	Digial Aspheric - Plastic	BA
	High Index Plastic 1.66/1.67	BH
	Photochromic	PP
	Technical Add-On A	TA
	Digital 1 67 High Index Plactic Transitions	
	Digital 1.67 High Index Plastic Transitions	
	Signature / XTRActive:	BA
	Digial Aspheric - Plastic	
	High Index Plastic 1.66/1.67	BH
	Photochromic	PP
	Technical Add-On A	TA
	Digital 1.74 High Index Plastic w/	
	DuraVision BlueProtect UV, Platinum	
	t the state of the state of the state of the state of the state of the state of the state of the state of the state of the state of the state of the state of the state of the state of the state of the state of the state of the state of the state of the state of the state of the state of the state of the state of the state of the state of the state of the state of the state of the state of the state of the state of the state of the state of the state of the state of the state of the state of the state of the state of the state of the state of the state of the state of the state of the state of the state of the state of the state of the state of the state of the state of the state of the state of the state of the state of the state of the state of the state of the state of the state of the state of the state of the state of the state of the state of the state of the state of the state of the state of the state of the state of the state of the state of the state of the state of the state of the state of the state of the state of the state of the state of the state of the state of the state of the state of the state of the state of the state of the state of the state of the state of the state of the state of the state of the state of the state of the state of the state of the state of the state of the state of the state of the state of the state of the state of the state of the state of the state of the state of the state of the state of the state of the state of the state of the state of the state of the state of the state of the state of the state of the state of the state of the state of the state of the state of the state of the state of the state of the state of the state of the state of the state of the state of the state of the state of the state of the state of the state of the state of the state of the state of the state of the state of the state of the state of the state of the state of the state of the state of the state of the state of the state of the state of the state of the state of the state of the	
	UV AR:	ВА
	Digial Aspheric - Plastic	BJ
	High Index Plastic 1.70 & Above	QV
	Anti-Reflective Coating D	TA
	Technical Add-On A	IA
	Digital Polycarbonate:	
	Digial Aspheric - Polycarbonate	BD
	Technical Add-On A	TA
	Digital Polycarbonate Photochromic:	DD.
	Digial Aspheric - Polycarbonate	BD
	Photochromic	PP
	Technical Add-On A	TA
	Digital Polycarbonate Polarized:	
	Digial Aspheric - Polycarbonate	BD
	Polarized - Plastic A	DA
	Technical Add-On A	TA
	Digital Polycarbonate PhotoFusion:	BD
	Digital Aspheric LensesPolycarbonate	BD
	Photochromic	PP
	Technical Add-On A	TA

	Digital Polycarbonate <b>Transitions Signature</b> /		
	XTRActive:	55	
	Digial Aspheric - Polycarbonate	BD	
	Photochromic	PP	
	Technical Add-On A	TA	
	Digital Polycarbonate Transitions		
	Vantage:		
	Digial Aspheric - Polycarbonate	BD	
	Polarized - Plastic A	DA	
	Photochromic	PP	
	Technical Add-On A	TA	
	Digital Trivex:		
	Digial Aspheric - Plastic	BA	
	High Index Plastic 1.53-1.60/Trivex	BB	
	Technical Add-On A	TA	
	Digital Trivex Polarized:	.,,	
	Digial Aspheric - Plastic	ВА	
	Polarized - Plastic A	DA	
	High Index Plastic 1.53-1.60/Trivex	DA	
	Technical Add-On A	TA	
		IA	
	Digital Trivex Transitions Signature:	D.4	
	Digial Aspheric - Plastic	BA	
	High Index Plastic 1.53-1.60/Trivex	BB	
	Photochromic	PP	
	Technical Add-On A	TA	
	Digital Trivex Polarized Photochromic:		
	Digital IIII on I Clarizod I II Cloring		
	Digial Aspheric - Plastic	BA	
		BA DA	
	Digial Aspheric - Plastic	DA DB	
	Digial Aspheric - Plastic Polarized - Plastic A	DA	
	Digial Aspheric - Plastic Polarized - Plastic A High Index Plastic 1.53-1.60/Trivex	DA DB	
ZEISS DriveSafe	Digial Aspheric - Plastic Polarized - Plastic A High Index Plastic 1.53-1.60/Trivex Photochromic	DA DB PP	СМ
	Digial Aspheric - Plastic Polarized - Plastic A High Index Plastic 1.53-1.60/Trivex Photochromic Technical Add-On A  1.50 Plastic w/ DuraVision DriveSafe:	DA DB PP	СМ
Individual PAL (Carl	Digial Aspheric - Plastic Polarized - Plastic A High Index Plastic 1.53-1.60/Trivex Photochromic Technical Add-On A  1.50 Plastic w/ DuraVision DriveSafe: Progressive N—Plastic	DA DB PP TA	СМ
	Digial Aspheric - Plastic Polarized - Plastic A High Index Plastic 1.53-1.60/Trivex Photochromic Technical Add-On A  1.50 Plastic w/ DuraVision DriveSafe: Progressive N—Plastic Anti-Reflective Coating D	DA DB PP TA	
Individual PAL (Carl	Digial Aspheric - Plastic Polarized - Plastic A High Index Plastic 1.53-1.60/Trivex Photochromic Technical Add-On A  1.50 Plastic w/ DuraVision DriveSafe: Progressive N—Plastic Anti-Reflective Coating D  1.50 Plastic PhotoFusion w/ DuraVision	DA DB PP TA	<b>CM</b>
Individual PAL (Carl	Digial Aspheric - Plastic Polarized - Plastic A High Index Plastic 1.53-1.60/Trivex Photochromic Technical Add-On A  1.50 Plastic w/ DuraVision DriveSafe: Progressive N—Plastic Anti-Reflective Coating D  1.50 Plastic PhotoFusion w/ DuraVision DriveSafe:	DA DB PP TA NA QV	
Individual PAL (Carl	Digial Aspheric - Plastic Polarized - Plastic A High Index Plastic 1.53-1.60/Trivex Photochromic Technical Add-On A  1.50 Plastic w/ DuraVision DriveSafe: Progressive N—Plastic Anti-Reflective Coating D  1.50 Plastic PhotoFusion w/ DuraVision DriveSafe: Progressive N—Plastic	DA DB PP TA  NA QV  NA	
Individual PAL (Carl	Digial Aspheric - Plastic Polarized - Plastic A High Index Plastic 1.53-1.60/Trivex Photochromic Technical Add-On A  1.50 Plastic w/ DuraVision DriveSafe: Progressive N—Plastic Anti-Reflective Coating D  1.50 Plastic PhotoFusion w/ DuraVision DriveSafe: Progressive N—Plastic Photochromic	DA DB PP TA  NA QV  NA PP	
Individual PAL (Carl	Digial Aspheric - Plastic Polarized - Plastic A High Index Plastic 1.53-1.60/Trivex Photochromic Technical Add-On A  1.50 Plastic w/ DuraVision DriveSafe: Progressive N—Plastic Anti-Reflective Coating D  1.50 Plastic PhotoFusion w/ DuraVision DriveSafe: Progressive N—Plastic Photochromic Anti-Reflective Coating D	DA DB PP TA  NA QV  NA	СМ
Individual PAL (Carl	Digial Aspheric - Plastic Polarized - Plastic A High Index Plastic 1.53-1.60/Trivex Photochromic Technical Add-On A  1.50 Plastic w/ DuraVision DriveSafe: Progressive N—Plastic Anti-Reflective Coating D  1.50 Plastic PhotoFusion w/ DuraVision DriveSafe: Progressive N—Plastic Photochromic Anti-Reflective Coating D  1.50 Plastic Polarized w/ DuraVision Sun	DA DB PP TA  NA QV  NA PP	
Individual PAL (Carl	Digial Aspheric - Plastic Polarized - Plastic A High Index Plastic 1.53-1.60/Trivex Photochromic Technical Add-On A  1.50 Plastic w/ DuraVision DriveSafe: Progressive N—Plastic Anti-Reflective Coating D  1.50 Plastic PhotoFusion w/ DuraVision DriveSafe: Progressive N—Plastic Photochromic Anti-Reflective Coating D  1.50 Plastic Polarized w/ DuraVision Sun UV:	DA DB PP TA  NA QV  NA PP QV	СМ
Individual PAL (Carl	Digial Aspheric - Plastic Polarized - Plastic A High Index Plastic 1.53-1.60/Trivex Photochromic Technical Add-On A  1.50 Plastic w/ DuraVision DriveSafe: Progressive N—Plastic Anti-Reflective Coating D  1.50 Plastic PhotoFusion w/ DuraVision DriveSafe: Progressive N—Plastic Photochromic Anti-Reflective Coating D  1.50 Plastic Polarized w/ DuraVision Sun UV: Progressive N—Plastic	DA DB PP TA  NA QV  NA PP QV  NA	СМ
Individual PAL (Carl	Digial Aspheric - Plastic Polarized - Plastic A High Index Plastic 1.53-1.60/Trivex Photochromic Technical Add-On A  1.50 Plastic w/ DuraVision DriveSafe: Progressive N—Plastic Anti-Reflective Coating D  1.50 Plastic PhotoFusion w/ DuraVision DriveSafe: Progressive N—Plastic Photochromic Anti-Reflective Coating D  1.50 Plastic Polarized w/ DuraVision Sun UV: Progressive N—Plastic Polarized	DA DB PP TA  NA QV  NA PP QV  NA NP	СМ
Individual PAL (Carl	Digial Aspheric - Plastic Polarized - Plastic A High Index Plastic 1.53-1.60/Trivex Photochromic Technical Add-On A  1.50 Plastic w/ DuraVision DriveSafe: Progressive N—Plastic Anti-Reflective Coating D  1.50 Plastic PhotoFusion w/ DuraVision DriveSafe: Progressive N—Plastic Photochromic Anti-Reflective Coating D  1.50 Plastic Polarized w/ DuraVision Sun UV: Progressive N—Plastic	DA DB PP TA  NA QV  NA PP QV  NA	СМ
Individual PAL (Carl	Digial Aspheric - Plastic Polarized - Plastic A High Index Plastic 1.53-1.60/Trivex Photochromic Technical Add-On A  1.50 Plastic w/ DuraVision DriveSafe: Progressive N—Plastic Anti-Reflective Coating D  1.50 Plastic PhotoFusion w/ DuraVision DriveSafe: Progressive N—Plastic Photochromic Anti-Reflective Coating D  1.50 Plastic Polarized w/ DuraVision Sun UV: Progressive N—Plastic Polarized	DA DB PP TA  NA QV  NA PP QV  NA NP	СМ
Individual PAL (Carl	Digial Aspheric - Plastic Polarized - Plastic A High Index Plastic 1.53-1.60/Trivex Photochromic Technical Add-On A  1.50 Plastic w/ DuraVision DriveSafe: Progressive N—Plastic Anti-Reflective Coating D  1.50 Plastic PhotoFusion w/ DuraVision DriveSafe: Progressive N—Plastic Photochromic Anti-Reflective Coating D  1.50 Plastic Polarized w/ DuraVision Sun UV: Progressive N—Plastic Polarized Anti-Reflective Coating D	DA DB PP TA  NA QV  NA PP QV  NA NP QV	СМ
Individual PAL (Carl	Digial Aspheric - Plastic Polarized - Plastic A High Index Plastic 1.53-1.60/Trivex Photochromic Technical Add-On A  1.50 Plastic w/ DuraVision DriveSafe: Progressive N—Plastic Anti-Reflective Coating D  1.50 Plastic PhotoFusion w/ DuraVision DriveSafe: Progressive N—Plastic Photochromic Anti-Reflective Coating D  1.50 Plastic Polarized w/ DuraVision Sun UV: Progressive N—Plastic Polarized Anti-Reflective Coating D  1.50 Plastic Transitions Signature w/	DA DB PP TA  NA QV  NA PP QV  NA NP QV	СМ
Individual PAL (Carl	Digial Aspheric - Plastic Polarized - Plastic A High Index Plastic 1.53-1.60/Trivex Photochromic Technical Add-On A  1.50 Plastic w/ DuraVision DriveSafe: Progressive N—Plastic Anti-Reflective Coating D  1.50 Plastic PhotoFusion w/ DuraVision DriveSafe: Progressive N—Plastic Photochromic Anti-Reflective Coating D  1.50 Plastic Polarized w/ DuraVision Sun UV: Progressive N—Plastic Polarized Anti-Reflective Coating D  1.50 Plastic Transitions Signature w/ DuraVision DriveSafe:	DA DB PP TA  NA QV  NA PP QV  NA NP QV  NA PP	СМ
Individual PAL (Carl	Digial Aspheric - Plastic Polarized - Plastic A High Index Plastic 1.53-1.60/Trivex Photochromic Technical Add-On A  1.50 Plastic w/ DuraVision DriveSafe: Progressive N—Plastic Anti-Reflective Coating D  1.50 Plastic PhotoFusion w/ DuraVision DriveSafe: Progressive N—Plastic Photochromic Anti-Reflective Coating D  1.50 Plastic Polarized w/ DuraVision Sun UV: Progressive N—Plastic Polarized Anti-Reflective Coating D  1.50 Plastic Transitions Signature w/ DuraVision DriveSafe: Progressive N—Plastic	DA DB PP TA  NA QV  NA PP QV  NA NP QV	СМ

1	.60 High Index Plastic w/ DuraVision		СМ
	riveSafe:		<b>J</b>
	rogressive N—Plastic	NA	
	igh Index Plastic 1.53-1.60/Trivex	NB	
	nti-Reflective Coating D	QV	
			CM
	.60 High Index Plastic PhotoFusion w/		СМ
	uraVision DriveSafe:	NA	
	rogressive N—Plastic	NB	
	igh Index Plastic 1.53-1.60/Trivex hotochromic	PP	
	notocrifornic nti-Reflective Coating D	QV	
Δ	Thi-Nellective Coating D	Δ.	
1.	.60 High Index Plastic Transitions		CM
Si	ignature w/ DuraVision DriveSafe:		
Pr	rogressive N—Plastic	NA	
Hi	igh Index Plastic 1.53-1.60/Trivex	NB	
	hotochromic	PP	
Ar	nti-Reflective Coating D	QV	
<u> </u>	67 High Index Plantia w/ DuraVisian		CM
	.67 High Index Plastic w/ DuraVision		СМ
	riveSafe:	NA	
	rogressive N—Plastic	NH	
	igh Index Plastic 1.66/1.67	QV	
	nti-Reflective Coating D	٠. v	
	.67 High Index Plastic PhotoFusion w/		CM
	uraVision DriveSafe:	NIA	
	rogressive N—Plastic	NA	
	igh Index Plastic 1.66/1.67	NH PP	
	hotochromic		
	nti-Reflective Coating D	QV	
	.67 High Index Plastic Polarized w/		CM
	uraVision DriveSafe:		
	rogressive N—Plastic	NA	
	igh Index Plastic 1.66/1.67	NH	
	olarized	NP	
	nti-Reflective Coating D	QV	
1.	.67 High Index Plastic Transitions		СМ
	ignature w/ DuraVision DriveSafe:		
	rogressive N—Plastic	NA	
	igh Index Plastic 1.66/1.67	NH	
Pr	hotochromic	PP	
Ar	nti-Reflective Coating D	QV	
1.	.74 High Index Plastic w/DuraVision		СМ
	riveSafe:		
	rogressive N—Plastic	NA	
	igh Index Plastic 1.70 & above	NJ	
	nti-Reflective Coating D	QV	
	olycarbonate w/ DuraVision DriveSafe:		СМ
	rogressive N—Plastic	NA	OIVI
	olycarbonate	ND	
	nti-Reflective Coating D	QV	
Λι	The restroctive Country D	٠.	

	Polycarbonate PhotoFusion w/ DuraVision		СМ
	DriveSafe:		
	Progressive N—Plastic	NA	
	Polycarbonate	ND	
	Photochromic	PP	
	Anti-Reflective Coating D	QV	
	Polycarbonate Polarized w/ DuraVision		СМ
	DriveSafe:		
	Progressive N—Plastic	NA	
	Polycarbonate	ND	
	Polarized	NP	
	Anti-Reflective Coating D	QV	
	Polycarbonate Transitions Signature w/		CM
	DuraVision DriveSafe:		
	Progressive N—Plastic	NA	
	Polycarbonate	ND	
	Photochromic	PP	
	Anti-Reflective Coating D	QV	
	Trivex w/ DuraVision DriveSafe:		СМ
	Progressive N—Plastic	NA	
	High Index Plastic 1.53-1.60/Trivex	NB	
	Anti-Reflective Coating D	QV	
	Trivex Transitions Signature w/		СМ
	DuraVision DriveSafe:		
	Progressive N—Plastic	NA	
	High Index Plastic 1.53-1.60/Trivex	NB	
	Photochromic	PP	
	Anti-Reflective Coating D	QV	
	Trivex Polarized w/ DuraVision Sun UV:		СМ
	Progressive N—Plastic	NA	
	High Index Plastic 1.53-1.60/Trivex	NB	
	Polarized	NP	
	Anti-Reflective Coating D	QV	
	Trivex Photochromic Polarized w/		CM
	DuraVision Sun UV:		
	Progressive N—Plastic	NA	
	High Index Plastic 1.53-1.60/Trivex	NB	
	Polarized	NP	
	Photochromic	PP	
	Anti-Reflective Coating D	QV	
ZEISS DriveSafe PAL	1.50 Plastic w/ DuraVision DriveSafe:		СМ
(Carl Zeiss Vision)	Progressive O—Plastic	OA	
,	Anti-Reflective Coating D	QV	
	1.50 Plastic PhotoFusion w/ DuraVision		СМ
	DriveSafe:		
	Progressive O—Plastic	OA	
	Photochromic	PP	
	Anti-Reflective Coating D	QV	
	1.50 Plastic Polarized w/ DuraVision Sun		СМ
	UV:	OA	- · · ·
	Progressive O—Plastic	OP	
	Polarized	QV	
	Anti-Reflective Coating D		
	, and remodere codding D		

4 50 Blockie Transitions Cinneture w/		CM
1.50 Plastic Transitions Signature w/		CM
DuraVision DriveSafe:		
Progressive O—Plastic	OA	
Photochromic	PP	
	QV	
Anti-Reflective Coating D	<b>₹</b> •	
1.60 High Index Plastic w/ DuraVision		CM
	OA	Olvi
DriveSafe:		
Progressive O—Plastic	OB	
High Index Plastic 1.53-1.60/Trivex	QV	
Anti-Reflective Coating D		
1.60 High Index Plastic PhotoFusion w/		CM
DuraVision DriveSafe:		
Progressive O—Plastic	OA	
High Index Plastic 1.53-1.60/Trivex	ОВ	
	PP	
Photochromic	QV	
Anti-Reflective Coating D	Q۷	
4.00 (1): 1.1.1. Block Tool (2)		CM
1.60 High Index Plastic Transitions		CM
Signature w/ DuraVision DriveSafe:		
Progressive O—Plastic	OA	
High Index Plastic 1.53-1.60/Trivex	OB	
Photochromic	PP	
	QV	
Anti-Reflective Coating D	QV	
4 C7 High Index Pleatie w/ Dure Vision		CM
1.67 High Index Plastic w/ DuraVision		CM
DriveSafe:		
Progressive O—Plastic	OA	
High Index Plastic 1.66/1.67	OH	
Anti-Reflective Coating D	QV	
1.67 High Index Plastic PhotoFusion w/		CM
DuraVision DriveSafe:		
Progressive O—Plastic	OA	
High Index Plastic 1.66/1.67	ОН	
Photochromic	PP	
	QV	
Anti-Reflective Coating D		
1.67 High Index Plastic Polarized w/		CM
DuraVision DriveSafe:		
	OA	
Progressive O—Plastic	OH	
High Index Plastic 1.66/1.67		
Polarized	OP	
Anti-Reflective Coating D	QV	
		СМ
1.67 High Index Plastic Transitions		CIVI
Signature w/ DuraVision DriveSafe:	O 4	
Progressive O—Plastic	OA	
High Index Plastic 1.66/1.67	ОН	
Photochromic	PP	
Anti-Reflective Coating D	QV	
1.74 High Index Plastic w/DuraVision		CM
DriveSafe:		
Progressive O—Plastic	OA	
	OJ	
High Index Plastic 1.70 & above	QV	
Anti-Reflective Coating D	Q V	

	Dalvasukansta w/ DunaVisian DrivaCafa		CM
	Polycarbonate w/ DuraVision DriveSafe:	OA	Civi
	Progressive O—Plastic	OD	
	Polycarbonate	QV	
	Anti-Reflective Coating D		
	Polycarbonate PhotoFusion w/ DuraVision DriveSafe:		СМ
	Progressive O—Plastic	OA	
	Polycarbonate	OD	
	Photochromic	PP	
	Anti-Reflective Coating D	QV	
			014
	Polycarbonate Polarized w/ DuraVision		СМ
	DriveSafe:	$\circ$	
	Progressive O—Plastic	OA	
	Polycarbonate	OD	
	Polarized	OP	
	Anti-Reflective Coating D	QV	
	Polycarbonate Transitions Signature w/		CM
	DuraVision DriveSafe:	OA	
	Progressive O—Plastic	OD	
	Polycarbonate	PP	
	Photochromic	QV	
	Anti-Reflective Coating D	Ų۷	
	Trivex w/ DuraVision DriveSafe:		CM
	Progressive O—Plastic	OA	
	High Index Plastic 1.53-1.60/Trivex	OB	
	Anti-Reflective Coating D	QV	
	Trivex Transitions Signature w/		СМ
	DuraVision DriveSafe:	0.4	
	Progressive O—Plastic	OA	
	High Index Plastic 1.53-1.60/Trivex	OB	
	Photochromic	PP	
	Anti-Reflective Coating D	QV	
	Trivex Polarized w/ DuraVision Sun UV:		СМ
	Progressive O—Plastic	OA	
	High Index Plastic 1.53-1.60/Trivex	OB	
	Polarized	OP	
	Anti-Reflective Coating D	QV	
	Trivex Photochromic Polarized w/		СМ
	DuraVision Sun UV:		
	Progressive O—Plastic	OA	
	High Index Plastic 1.53-1.60/Trivex	ОВ	
	Polarized	OP	
	Photochromic	PP	
	Anti-Reflective Coating D	QV	
ZEISS DriveSafe	Digital 1.50 Plastic w/ DuraVision		CM
	DriveSafe:	ВА	CIVI
Individual SV (Carl		QV	
Zeiss Vision)	Digial Aspheric - Plastic Anti-Reflective Coating D	⊙ v	
	Digital 1.50 Plastic PhotoFusion w/		CM
	DuraVision DriveSafe:		CIVI
	Digial Aspheric - Plastic	ВА	
	Photochromic	PP	
	Anti-Reflective Coating D	QV	
ì	/ that tollouve Coating D		

Digital 1.50 Plastic Polarized w/ Duravision Sun UV: Digial Aspheric - Plastic Polarized - Plastic A DA	
	СМ
Polarized Diactic A	
Anti-Reflective Coating D QV	
Digital 1.50 Plastic Transitions Signature w/	CM
DuraVision DriveSafe:	
Digial Aspheric - Plastic BA	
Photochromic PP	
Anti-Reflective Coating D QV	
Digital 1.56 Mid Index Plastic w/	CM
DuraVision DriveSafe:	
Digial Aspheric - Plastic BA	
High Index Plastic 1.53-1.60/Trivex  BB	
Anti-Reflective Coating D QV	
Digital 1.60 Plastic PhotoFusion w/	CM
DuraVision DriveSafe:	
Digial Aspheric - Plastic BA	
High Index Plastic 1.53-1.60/Trivex	
Photochromic PP	
Anti-Reflective Coating D QV	
Digital 1.60 Plastic Transitions Signature w/	СМ
DuraVision DriveSafe:	
Digial Aspheric - Plastic BA	
High Index Plastic 1.53-1.60/Trivex BB	
Photochromic	
Anti-Reflective Coating D QV	
Digital 1.67 Plastic w/ DuraVision	CM
DriveSafe:	
Digial Aspheric - Plastic BA	
High Index Plastic 1.66/1.67	
Anti-Reflective Coating D QV	
Digital 1.67 Plastic PhotoFusion w/	CM
DuraVision DriveSafe:	
Digial Aspheric - Plastic BA	
High Index Plastic 1.66/1.67	
1 Hotodillollillo	
Anti-Reflective Coating D QV	014
Anti-Reflective Coating D QV  Digital 1.67 High Index Plastic Transitions	CM
Anti-Reflective Coating D QV  Digital 1.67 High Index Plastic Transitions	СМ
Anti-Reflective Coating D QV  Digital 1.67 High Index Plastic Transitions Signature w/ DuraVision DriveSafe: BA	СМ
Anti-Reflective Coating D QV  Digital 1.67 High Index Plastic Transitions Signature w/ DuraVision DriveSafe: Digial Aspheric - Plastic  BH	СМ
Anti-Reflective Coating D QV  Digital 1.67 High Index Plastic Transitions Signature w/ DuraVision DriveSafe: Digial Aspheric - Plastic High Index Plastic 1.66/1.67  PP	СМ
Anti-Reflective Coating D  Digital 1.67 High Index Plastic Transitions Signature w/ DuraVision DriveSafe:  Digial Aspheric - Plastic High Index Plastic 1.66/1.67  PP	СМ
Anti-Reflective Coating D  Digital 1.67 High Index Plastic Transitions Signature w/ DuraVision DriveSafe:  Digial Aspheric - Plastic High Index Plastic 1.66/1.67 Photochromic Anti-Reflective Coating D	СМ
Anti-Reflective Coating D  Digital 1.67 High Index Plastic Transitions Signature w/ DuraVision DriveSafe:  Digial Aspheric - Plastic High Index Plastic 1.66/1.67 Photochromic Anti-Reflective Coating D  Digital 1.74 Plastic w/ DuraVision DriveSafe:	
Anti-Reflective Coating D  Digital 1.67 High Index Plastic Transitions Signature w/ DuraVision DriveSafe: BA Digial Aspheric - Plastic High Index Plastic 1.66/1.67 Photochromic Anti-Reflective Coating D  Digital 1.74 Plastic w/ DuraVision DriveSafe:	
Anti-Reflective Coating D  Digital 1.67 High Index Plastic Transitions Signature w/ DuraVision DriveSafe: BA Digial Aspheric - Plastic High Index Plastic 1.66/1.67 Photochromic Anti-Reflective Coating D  Digital 1.74 Plastic w/ DuraVision DriveSafe: Digial Aspheric - Plastic  BA  BA	
Anti-Reflective Coating D  Digital 1.67 High Index Plastic Transitions Signature w/ DuraVision DriveSafe: BA Digial Aspheric - Plastic High Index Plastic 1.66/1.67 Photochromic Anti-Reflective Coating D  Digital 1.74 Plastic w/ DuraVision DriveSafe: Digial Aspheric - Plastic BA	
Anti-Reflective Coating D  Digital 1.67 High Index Plastic Transitions Signature w/ DuraVision DriveSafe: BA Digial Aspheric - Plastic High Index Plastic 1.66/1.67 Photochromic Anti-Reflective Coating D  Digital 1.74 Plastic w/ DuraVision DriveSafe: Digial Aspheric - Plastic High Index Plastic 1.70 & Above Anti-Reflective Coating D  Digital Polycarbonate w/ DuraVision	
Anti-Reflective Coating D  Digital 1.67 High Index Plastic Transitions Signature w/ DuraVision DriveSafe: BA Digial Aspheric - Plastic High Index Plastic 1.66/1.67 Photochromic Anti-Reflective Coating D  Digital 1.74 Plastic w/ DuraVision DriveSafe: Digial Aspheric - Plastic High Index Plastic 1.70 & Above Anti-Reflective Coating D  Digital Polycarbonate w/ DuraVision DriveSafe:	СМ
Anti-Reflective Coating D  Digital 1.67 High Index Plastic Transitions Signature w/ DuraVision DriveSafe: BA Digial Aspheric - Plastic High Index Plastic 1.66/1.67 Photochromic Anti-Reflective Coating D  Digital 1.74 Plastic w/ DuraVision DriveSafe: Digial Aspheric - Plastic High Index Plastic 1.70 & Above Anti-Reflective Coating D  Digital Polycarbonate w/ DuraVision	СМ

Г	Distribution of Distribution of Distribution of Distribution of Distribution of Distribution of Distribution of Distribution of Distribution of Distribution of Distribution of Distribution of Distribution of Distribution of Distribution of Distribution of Distribution of Distribution of Distribution of Distribution of Distribution of Distribution of Distribution of Distribution of Distribution of Distribution of Distribution of Distribution of Distribution of Distribution of Distribution of Distribution of Distribution of Distribution of Distribution of Distribution of Distribution of Distribution of Distribution of Distribution of Distribution of Distribution of Distribution of Distribution of Distribution of Distribution of Distribution of Distribution of Distribution of Distribution of Distribution of Distribution of Distribution of Distribution of Distribution of Distribution of Distribution of Distribution of Distribution of Distribution of Distribution of Distribution of Distribution of Distribution of Distribution of Distribution of Distribution of Distribution of Distribution of Distribution of Distribution of Distribution of Distribution of Distribution of Distribution of Distribution of Distribution of Distribution of Distribution of Distribution of Distribution of Distribution of Distribution of Distribution of Distribution of Distribution of Distribution of Distribution of Distribution of Distribution of Distribution of Distribution of Distribution of Distribution of Distribution of Distribution of Distribution of Distribution of Distribution of Distribution of Distribution of Distribution of Distribution of Distribution of Distribution of Distribution of Distribution of Distribution of Distribution of Distribution of Distribution of Distribution of Distribution of Distribution of Distribution of Distribution of Distribution of Distribution of Distribution of Distribution of Distribution of Distribution of Distribution of Distribution of Distribution of Distribution of Distribution of Distribution o		CNA
	Digital Polycarbonate Photochromic w/		СМ
	DuraVision DriveSafe:	DD	
	Digial Aspheric - Polycarbonate	BD	
	Photochromic	PP	
	Anti-Reflective Coating D	QV	
	Digital Polycarbonate Polarized w/ Duravision Sun UV:		СМ
	Digial Aspheric - Polycarbonate	BD	
	Polarized - Plastic A	DA	
	Anti-Reflective Coating D	QV	
	Digital Polycarbonate Transitions Signature		СМ
	w/ DuraVision DriveSafe:		Civi
		BD	
	Digial Aspheric - Polycarbonate	PP	
	Photochromic		
	Anti-Reflective Coating D	QV	
	Digital Trivex w/ DuraVision DriveSafe:		CM
	Digial Aspheric - Plastic	BA	
	High Index Plastic 1.53-1.60/Trivex	BB	
	Anti-Reflective Coating D	QV	
	Digital Trivex Polarized w/ DuraVision		CM
	DriveSafe:		
	Digial Aspheric - Plastic	BA	
	Polarized - Plastic A	DA	
	High Index Plastic 1.53-1.60/Trivex	DB	
	Anti-Reflective Coating D	QV	
ZEISS EnergizeMe w/	Digital 1.50 Plastic:		LC
Duravision BlueProtect	Digial Aspheric - Plastic	ВА	LO
UV +0.65D, +0.40D (Carl	Anti-Reflective Coating D	QV	
Zeiss Vision)	Technical Add-On A	TA	
*DuraVision Sun UV		1A	
used on <b>Polarized</b>	Digital 1.50 Plastic:	D.4	LC
	Digial Aspheric - Plastic	BA	
instances	Anti-Reflective Coating D	QV	
	Technical Add-On A	TA	
	Digital 1.50 Plastic Transitions Signature:		LC
	Digial Aspheric - Plastic	BA	
	Photochromic	PP	
	Anti-Reflective Coating D	QV	
	Technical Add-On A	TA	
	Digital 1.60 High Index Plastic:		LC
	Digial Aspheric - Plastic	BA	
	High Index Plastic 1.53-1.60/Trivex	BB	
	Anti-Reflective Coating D	QV	
	Technical Add-On A	TA	
	Digital 1.60 High Index PhotoFusion:		LC
	Digial Aspheric - Plastic	ВА	
	High Index Plastic 1.53-1.60/Trivex	BB	
	Photochromic –Plastic B	PP	
	Anti-Reflective Coating D	QV	
	Technical Add-On A	TA	
	1 John Journal Off / L	173	

Digital 4 CO High Index Bloodie Transitions		1.0
Digital 1.60 High Index Plastic Transitions		LC
Signature:	D.4	
Digial Aspheric - Plastic	BA	
High Index Plastic 1.53-1.60/Trivex	BB	
Photochromic	PP	
Anti-Reflective Coating D	QV	
Technical Add-On A	TA	
Digital 1.67 High Index Plastic:		LC
Digial Aspheric - Plastic	BA	
High Index Plastic 1.66/1.67	BH	
Anti-Reflective Coating D	QV	
Technical Add-On A	TA	
Digital 1.67 High Index PhotoFusion:		LC
Digial Aspheric - Plastic	ВА	LO
High Index Plastic 1.66/1.67	BH	
	PP	
Photochromic Anti-Reflective Coating D	QV	
_		
Technical Add-On A	TA	
Digital 1.67 High Index Plastic Transitions		LC
Signature:		
Digial Aspheric - Plastic	BA	
High Index Plastic 1.66/1.67	BH	
Photochromic	PP	
Anti-Reflective Coating D	QV	
Technical Add-On A	TA	
Digital 1.67 High Index Plastic Polarized:		LC
Digial Aspheric - Plastic	BA	
Polarized - Plastic A	DA	
Polarized - High Index Plastic 1.66/1.67	DH	
Anti-Reflective Coating D	QV	
Technical Add-On A	TA	
	1/	
Digital 1.74 High Index Plastic:		LC
Digial Aspheric - Plastic	BA	
High Index Plastic 1.70 & Above	BJ	
Anti-Reflective Coating D	QV	
Technical Add-On A	TA	
Digital Polycarbonate:		LC
Digial Aspheric - Polycarbonate	BD	. —
Anti-Reflective Coating D	QV	
Technical Add-On A	TA	
	.,,	1.0
Digital Polycarbonate PhotoFusion:	DD	LC
Digial Aspheric - Polycarbonate	BD	
Photochromic	PP	
Anti-Reflective Coating D	QV	
Technical Add-On A	TA	
Digital Polycarbonate Transitions Signature:		LC
Digial Aspheric - Polycarbonate		
Photochromic	BD	
Anti-Reflective Coating D	PP	
Technical Add-On A	QV	
	UV	
	TA	

	lycarbonate Polarized:		LC
	heric - Polycarbonate	BD	
Polarized	- Plastic A	DA	
Anti-Refle	ctive Coating D	QV	
Technical		TA	
Digital Tri			LC
	heric - Plastic	BA	
	Representation Plastic 1.53-1.60/Trivex	BB	
Anti-Refle	ctive Coating D	QV	
Technical	Add-On A	TA	
Digital Tr	ivex Transitions Signature:		LC
		ВА	LO
	heric - Plastic		
	R Plastic 1.53-1.60/Trivex	BB	
Photochro		PP	
Anti-Refle	ctive Coating D	QV	
Technical	Add-On A	TA	
Digital Tr	ivex Polarized:		LC
		BA	_0
	heric - Plastic		
Polarized		DA	
	Representation (Plastic 1.53-1.60/Trivex	DB	
Anti-Refle	ctive Coating D	QV	
Technical	Add-On A	TA	
ZEISS Individual 1.50 Plas	etic:		CM
		NA	Civi
, –	ve N—Plastic	INA	
Vision) 1.50 Plas	stic PhotoFusion:		CM
Progressiv	e N—Plastic	NA	
Photochro		PP	
			014
	stic Polarized:		CM
Progressiv	/e N—Plastic	NA	
Polarized		NP	
1 50 Plac	stic Transitions Signature:		CM
		NA	OW
•	ve N—Plastic		
Photochro	mic	PP	
1.60 Plas	stic High Index:		CM
	/e N—Plastic	NA	
	Report Flaction (Plastic 1.53-1.60/Trivex	NB	
		.,,,	
	stic High Index:		CM
Progressiv	∕e N—Plastic	NA	
	R Plastic 1.66/1.67	NH	
High Index	R Plastic 1.66/1.67		CM
High Index	C Plastic 1.66/1.67	NH	СМ
High Index  1.67 Plas  Progressiv	c Plastic 1.66/1.67  stic High Index PhotoFusion: ve N—Plastic	NH NA	СМ
High Index  1.67 Plas  Progressiv High Index	c Plastic 1.66/1.67  ctic High Index PhotoFusion: ve N—Plastic c Plastic 1.66/1.67	NH NA NH	СМ
High Index  1.67 Plas  Progressiv	c Plastic 1.66/1.67  ctic High Index PhotoFusion: ve N—Plastic c Plastic 1.66/1.67	NH NA	СМ
High Index  1.67 Plas  Progressiv  High Index  Photochro	c Plastic 1.66/1.67 stic High Index PhotoFusion: ve N—Plastic c Plastic 1.66/1.67 mic	NH NA NH	
High Index  1.67 Plas  Progressiv  High Index  Photochro  1.67 High	c Plastic 1.66/1.67 stic High Index PhotoFusion: ve N—Plastic c Plastic 1.66/1.67 mic n Index Plastic Polarized:	NH NA NH PP	CM
High Index  1.67 Plas  Progressiv High Index Photochro  1.67 High Progressiv	c Plastic 1.66/1.67  stic High Index PhotoFusion: ve N—Plastic c Plastic 1.66/1.67 mic n Index Plastic Polarized: ve N—Plastic	NH NA NH PP	
High Index  1.67 Plas  Progressiv High Index Photochro  1.67 High Progressiv High Index	c Plastic 1.66/1.67 stic High Index PhotoFusion: ve N—Plastic c Plastic 1.66/1.67 mic n Index Plastic Polarized:	NH NA NH PP NA NH	
High Index  1.67 Plas  Progressiv High Index Photochro  1.67 High Progressiv	c Plastic 1.66/1.67  stic High Index PhotoFusion: ve N—Plastic c Plastic 1.66/1.67 mic n Index Plastic Polarized: ve N—Plastic	NH NA NH PP	
High Index  1.67 Plas  Progressiv High Index Photochro  1.67 High Progressiv High Index Polarized	c Plastic 1.66/1.67  stic High Index PhotoFusion: ye N—Plastic c Plastic 1.66/1.67 mic n Index Plastic Polarized: ye N—Plastic c Plastic 1.66/1.67	NH NA NH PP NA NH	
High Index  1.67 Plas  Progressiv High Index Photochro  1.67 High Progressiv High Index Polarized  1.67 Plas	c Plastic 1.66/1.67  stic High Index PhotoFusion:  ve N—Plastic c Plastic 1.66/1.67  mic n Index Plastic Polarized: ve N—Plastic c Plastic 1.66/1.67  stic High Index Transitions	NH NA NH PP NA NH	СМ
High Index  1.67 Plas  Progressiv High Index Photochro  1.67 High Progressiv High Index Polarized  1.67 Plas Signatur	c Plastic 1.66/1.67  stic High Index PhotoFusion:  ye N—Plastic c Plastic 1.66/1.67  mic n Index Plastic Polarized: ye N—Plastic c Plastic 1.66/1.67  stic High Index Transitions e / XTRActive:	NH NA NH PP  NA NH NP	СМ
High Index  1.67 Plas Progressiv High Index Photochro  1.67 High Progressiv High Index Polarized  1.67 Plas Signatur Progressiv	c Plastic 1.66/1.67  stic High Index PhotoFusion:  ye N—Plastic c Plastic 1.66/1.67  mic n Index Plastic Polarized: ye N—Plastic c Plastic 1.66/1.67  stic High Index Transitions e / XTRActive: ye N—Plastic	NH NA NH PP  NA NH NP	СМ
High Index  1.67 Plas Progressiv High Index Photochro  1.67 High Progressiv High Index Polarized  1.67 Plas Signatur Progressiv	c Plastic 1.66/1.67  ctic High Index PhotoFusion:  ve N—Plastic c Plastic 1.66/1.67  mic  n Index Plastic Polarized:  ve N—Plastic c Plastic 1.66/1.67  ctic High Index Transitions e / XTRActive:  ve N—Plastic c Plastic 1.66/1.67	NH NA NH PP  NA NH NP	СМ

	1.74 Plastic High Index w/ DuraVision		CM
	BlueProtect UV AR:		• • • • • • • • • • • • • • • • • • • •
	Progressive N—Plastic	NA	
	High Index Plastic 1.70 & above	NJ	
	Anti-Reflective Coating D	QV	
			CM
	Polycarbonate:	NIA	СМ
	Progressive N—Plastic	NA	
	Polycarbonate	ND	
	Polycarbonate PhotoFusion:		CM
	Progressive N—Plastic	NA	
	Polycarbonate	ND	
	Photochromic	PP	
	Polycarbonate Polarized:		СМ
	Progressive N—Plastic	NA	•
	Polycarbonate	ND	
	Polarized	NP	
		141	014
	Polycarbonate Transitions Signature / XTRActive:		СМ
	Progressive N—Plastic	NA	
	Polycarbonate	ND	
	Photochromic	PP	
	Trivex:		СМ
	Progressive N—Plastic	NA	OW
	High Index Plastic 1.53-1.60/Trivex	NB	
		115	014
	Trivex Transitions Signature:	NIA	СМ
	Progressive N—Plastic	NA	
	High Index Plastic 1.53-1.60/Trivex	NB	
	Photochromic	PP	
	Trivex Polarized:		CM
	Progressive N—Plastic	NA	
	High Index Plastic 1.53-1.60/Trivex	NB	
	Polarized	NP	
	Trivex Polarized Photochromic:		СМ
	Progressive N—Plastic	NA	<b>2</b>
	High Index Plastic 1.53-1.60/Trivex	NB	
	Polarized	NP	
	Photochromic	PP	
ZEISS Officelens	1.50 Plastic:		
<b>Book</b> (Carl Zeiss Vision)	Near Variable Focus - Plastic	IA	
,	1.60 High Index Plastic:		
	Near Variable Focus - Plastic	IA	
	NVF - High Index Plastic 1.53-1.60/Trivex	ΙΒ	
	1.67 High Index Plastic:		
	Near Variable Focus - Plastic	IA	
	High-Index Plastic 1.67		
	<u> </u>		
	Polycarbonate:	LA	
	Near Variable Focus - Plastic	IA	
	NVF - Polycarbonate	ID	
	Trivex:		
	Near Variable Focus - Plastic	IA	
	NVF - High Index Plastic 1.53-1.60/Trivex	IB	

ZEISS Officelens	1.50 Plastic:		
<b>Desk</b> (Carl Zeiss Vision)	Near Variable Focus - Plastic	IA	
	1.60 High Index Plastic: Near Variable Focus - Plastic NVF - High Index Plastic 1.53-1.60/Trivex	IA IB	
	1.67 High Index Plastic: Near Variable Focus - Plastic NVF - High-Index Plastic 1.67	IA II	
	Polycarbonate: Near Variable Focus - Plastic NVF - Polycarbonate	IA ID	
	<b>Trivex:</b> Near Variable Focus - Plastic NVF - High Index Plastic 1.53-1.60/Trivex	IA IB	
ZEISS Officelens Room (Carl Zeiss	1.50 Plastic: Near Variable Focus - Plastic	IA	
Vision)	<b>1.60 High Index Plastic:</b> Near Variable Focus - Plastic NVF - High Index Plastic 1.53-1.60/Trivex	IA IB	
	<b>1.67 High Index Plastic:</b> Near Variable Focus - Plastic NVF - High-Index Plastic 1.67	IA II	
	Polycarbonate: Near Variable Focus - Plastic NVF - Polycarbonate	IA ID	
	Trivex: Near Variable Focus - Plastic NVF - High Index Plastic 1.53-1.60/Trivex	IA IB	
Zeiss PhotoFusion	Photochromic	PP	
(Zeiss)	<b>Note:</b> PhotoFusion is available in many lens styl refer to the specific lens brand name for the appendancement code(s).		
	*PhotoFusion Blue is not available through the V formulary.	ision Care	
ZEISS Precision Pure/ Plus/Superb 15,	1.50 Plastic: Progressive O—Plastic	OA	СМ
17,19, 21 (Carl Zeiss Vision) (*ONLY Superb - Custom	1.50 Plastic PhotoFusion: Progressive O—Plastic Photochromic	OA PP	СМ
Measurements Optional  -CM Eligible)	1.50 Plastic Polarized: Progressive O—Plastic Polarized	OA OP	СМ
	1.50 Plastic Transitions Signature: Progressive O—Plastic Photochromic	OA PP	СМ
	1.50 Plastic Transitions Vantage: Progressive O—Plastic Polarized Photochromic	OA OP PP	СМ

	Polycarhonato Transitions Vantage:		CM
	Polycarbonate Transitions Vantage:	ΟΛ	Civi
	Progressive O—Plastic	OA	
	Polycarbonate	OD	
	Polarized	OP	
	Photochromic	PP	
	Trivex:		CM
	Progressive O—Plastic	OA	<del></del>
	High Index Plastic 1.53-1.60/Trivex	OB	
	Trivex Polarized:		CM
	Progressive O—Plastic	OA	
	High Index Plastic 1.53-1.60/Trivex	OB	
	Polarized	OP	
	Trivex Transitions Signature:		CM
	Progressive O—Plastic	OA	J
		OB	
	High Index Plastic 1.53-1.60/Trivex		
	Photochromic	PP	
	Trivex Tinted:		CM
	Progressive O—Plastic	OA	
	High Index Plastic 1.53-1.60/Trivex	ОВ	
	Plastic Dyes - Solid Color (Except Pink I & II)	MN	
ZEISS Progressive	1.50 Plastic:		СМ
_		KA	CIVI
Light D 14,18	Progressive K—Plastic	11/7	
(Carl Zeiss Vision)	1.50 Plastic PhotoFusion:		CM
	Progressive K—Plastic	KA	
	Photochromic	PP	
	1.50 Plastic Polarized:		CM
	Progressive K—Plastic	KA	
	Polarized	KP	
			CM
	1.56 Mid Index Plastic:	IZ A	СМ
	Progressive K—Plastic	KA	
	High Index Plastic 1.53-1.60/Trivex	KB	
	1.56 Mid Index Plastic PhotoFusion:		CM
	Progressive K—Plastic	KA	
	High Index Plastic 1.53-1.60/Trivex	KB	
	Photochromic	PP	
			CM
	1.67 High Index Plastic:	IZ A	СМ
	Progressive K—Plastic	KA	
	High Index Plastic 1.66/1.67	KH	
	1.67 High Index Plastic PhotoFusion:		CM
	Progressive K—Plastic	KA	
	High Index Plastic 1.66/1.67	KH	
	Photochromic	PP	
			СМ
	1.67 High Index Plastic Polarized:	KA	Olvi
	Progressive K—Plastic		
	High Index Plastic 1.66/1.67	KH	
	Polarized	KP	
	Polycarbonate:		CM
	Progressive K—Plastic	KA	
	Polycarbonate	KD	
	1 - 1 / 1 2 1 2 1 2 1 2 1 2 1 2 1 2 1 2 1 2		

	Polycorhonoto PhotoFusion		СМ
	Polycarbonate PhotoFusion:	IZΛ	Civi
	Progressive K—Plastic	KA	
	Polycarbonate	KD	
	Photochromic	PP	
	Polycarbonate Polarized:		СМ
	Progressive K—Plastic	KA	•
		KD	
	Polycarbonate	KD KP	
	Polarized	KP	
	Trivex:		CM
	Progressive K—Plastic	KA	
	High Index Plastic 1.53-1.60/Trivex	KB	
			014
	Trivex Transitions Signature:		CM
	Progressive K—Plastic	KA	
	High Index Plastic 1.53-1.60/Trivex	KB	
	Photochromic	PP	
			CM
	Polycarbonate Polarized:	IZΛ	CIVI
	Progressive K—Plastic	KA	
	High Index Plastic 1.53-1.60/Trivex	KB	
	Polarized	KP	
ZEISS Progressive	1.50 Plastic:		CM
_	Progressive J—Plastic	JA	J
Light H 14,16,18		<u> </u>	
(Carl Zeiss Vision)	1.50 Plastic PhotoFusion:		CM
	Progressive J—Plastic	JA	
	Photochromic	PP	
			CM
	1.50 Plastic Polarized:	1.4	CIVI
	Progressive J—Plastic	JA	
	Polarized	JP	
	1.56 Mid Index Plastic:		CM
	Progressive J—Plastic	JA	
		JB	
	High Index Plastic 1.53-1.60/Trivex	<u> </u>	
	1.56 Mid Index Plastic PhotoFusion:		CM
	Progressive J—Plastic	JA	
	High Index Plastic 1.53-1.60/Trivex	JB	
	Photochromic	PP	
			CM
	1.67 High Index Plastic:	1.4	СМ
	Progressive J—Plastic	JA	
	High Index Plastic 1.66/1.67	JH	
	1.67 High Index Plastic PhotoFusion:		СМ
	Progressive J—Plastic	JA	
		JH	
	High Index Plastic 1.66/1.67	PP	
	Photochromic	1 5	
	1.67 High Index Plastic Polarized:		CM
	Progressive J—Plastic	JA	
	High Index Plastic 1.66/1.67	JH	
	Polarized	JР	
			O14
	Polycarbonate:		СМ
	Progressive J—Plastic	JA	
	Polycarbonate	JD	
	Polycarbonate PhotoFusion:		СМ
		JA	Olvi
	Progressive J—Plastic	JD	
	Polycarbonate		
	Photochromic	PP	

	Polycarbonate Polarized:		CM
	Progressive J—Plastic	JA	OW
	Polycarbonate	JD	
	Polarized	JP	
	Trivex:		CM
		JA	Civi
	Progressive J—Plastic	JB	
	High Index Plastic 1.53-1.60/Trivex	<u> </u>	
	Trivex Transitions Signature:	1.0	CM
	Progressive J—Plastic	JA	
	High Index Plastic 1.53-1.60/Trivex	JB	
	Photochromic	PP	
	Trivex Polarized:		CM
	Progressive J—Plastic	JA	
	High Index Plastic 1.53-1.60/Trivex	JB	
	Polarized	JP	
ZEISS Progressive	1.50 Plastic:		CM
Light V	Progressive F—Plastic	FA	
(Carl Zeiss Vision)	1.50 Plastic PhotoFusion:		CM
	Progressive F—Plastic	FA	
	Photochromic	PP	
	1.50 Plastic Polarized:		СМ
	Progressive F—Plastic	FA	OW
	Polarized	FP	
			CM
	1.56 Mid Index Plastic:	ГΛ	СМ
	Progressive F—Plastic	FA FB	
	High Index Plastic 1.53-1.60/Trivex	ГБ	
	1.56 Mid Index Plastic PhotoFusion:		CM
	Progressive F—Plastic	FA	
	High Index Plastic 1.53-1.60/Trivex	FB	
	Photochromic	PP	
	1.67 High Index Plastic:		CM
	Progressive F—Plastic	FA	
	High Index Plastic 1.66/1.67	FH	
	1.67 High Index Plastic PhotoFusion:		CM
	Progressive F—Plastic	FA	
	High Index Plastic 1.66/1.67	FH	
	Photochromic	PP	
	1.67 High Index Plastic Polarized:		CM
	Progressive F—Plastic	FA	
	High Index Plastic 1.66/1.67	FH	
	Polarized	FP	
	Polycarbonate:		CM
	Progressive F—Plastic	FA	
	Polycarbonate	FD	
	Polycarbonate PhotoFusion:		CM
	Progressive F—Plastic	FA	J
	Polycarbonate	FD	
	Photochromic	PP	
	Polycarbonate Polarized:		СМ
	Progressive F—Plastic	FA	Civi
	Polycarbonate	FD	
	i diyodibolido	. –	
	Polarized	FP	

Trivex: Progressive F—Plastic High Index Plastic 1.53-1.60/Trivex	FA FB	СМ
Trivex Transitions Signature: Progressive F—Plastic High Index Plastic 1.53-1.60/Trivex Photochromic	FA FB PP	СМ
Trivex Polarized: Progressive F—Plastic High Index Plastic 1.53-1.60/Trivex Polarized	FA FB FP	СМ

#### Special Note

**CM – Custom Measurements Eligible** This progressive lens is customizable for the most precise prescription. Your practice can receive an additional fee when the frame wrap, pantoscopic tilt, and vertex distance measurements are submitted with your lab order via **eClaim** at **eyefinity.com**. Please refer to the VSP Signature Plan® and VSP Choice Plan® Lens Enhancements Charts for details.

**LC – Lab Choice** This product is not branded for VSP orders and is available as an unbranded or lab choice selection through the claim submission process. When these products are ordered, it is the lab's choice as to which product is provided. The doctor may not request a specific brand or product for these orders.

**Unavailable*** This lens/coating is not available for use with VSP benefits. If dispensed, VSP benefits can't be applied to the lens OR frame. This is a private transaction between you and the patient. Do not submit claims to VSP for payment.

## **PROPRIETARY LENS AND FRAME**

Effective August 14, 2019, Maui Jim joined the VSP Formulary and VSP Contract Lab Network; standard billing procedures apply. For dates of service on or before August 13, 2019, please follow the Proprietary Lens and Frame Procedures below for charging your patient. **NOTE:** Due to a known system issue, you'll need to submit these claims on paper.

Some proprietary products are available for use with VSP benefits under the Proprietary Lens and Frame Procedure. Please refer to the Guidelines below for information.

#### Guidelines

This isn't a complete list of products. Please refer to the Product Index for a complete list.

Description	Sample Products	Guidelines
Proprietary Genuine Brand Lens & Frame: Genuine brand name Rx lenses that must be sent to the frame company's lab or a non- VSP contract lab	Bollé Costa Del Mar Maui Jim (on or before 8/13/19) Oakley Panoptx Serengeti Suncloud Adlens Focuss (Adlens)	For products listed in the Product Index as a proprietary lens and frame, see Proprietary Lens and Frame Orders. Products not listed in the Product Index typically aren't covered. Call VSP at 800.615.1883 to verify coverage and receive billing instructions.
Reproductions of genuine brand name lenses, that are produced in a contract lab	Bollé Costa Del Mar Maui Jim Oakley Panoptx Serengeti Suncloud	Use a contract lab and applicable lens enhancement code(s).
Proprietary Frame Mounting: Any frame and lens mounting combination that can't be fabricated by a VSP contract lab	Click 12—lenses Eyephorics—lenses Kazuo Kawasaki—lenses Nikon Performance Packages Silhouette/Adidas—sport insert #A741 SwissFlex—lenses w/oval drill holes	For products listed in the Product Index as a proprietary lens and frame, see Proprietary Lens and Frame Orders.  Products not listed in the Product Index typically aren't covered. Call VSP at 800.615.1883 to verify coverage and receive billing instructions.

Description	Sample Products	Guidelines
Complicated lens/frame mounts that some contract labs can fabricate	Air Titanium—notched lenses Silhouette—rimless lenses Lindberg Optic Design—lenses Toki—rimless lenses	Use a contract lab and applicable lens enhancement code(s).
Fitovers, or frames made specifically to fit over a pair of prescription eyeglasses	Fitovers	Covered only when glazed with prescription lenses. If your patient has plano benefits, a frame with plano lenses can be used. Otherwise, fitovers aren't covered by VSP and handled privately.
Readers	Scojo Vision, LLC	Readers are only covered if the generic lenses supplied with the frame are replaced with custom prescription lenses at the time of purchase. Otherwise, they're not covered by VSP and should be handled as a private transaction.
Diving masks when Rx-able lenses are glued directly into the mask		This is not available for use with VSP benefits. If dispensed, VSP benefits can't be applied to the lens OR frame. This is a private transaction between you and the patient. Do not submit claims to VSP for payment.
General sports goggles with an adapter or insert in which a lab can fabricate and mount lenses relatively easily—Includes diving masks with an adapter.	Rec Specs Silhouette-Adidas	Please use a contract lab and all applicable lens enhancement code(s).
Clip-ons with frame, priced as one unit are considered a single frame.	See Patient Lens Enhancements Explanations.	Handle this frame as you would any other frame. Enter the wholesale single unit price in wholesale frame cost box. If the frame is unlisted, enter the acquisition cost in the wholesale frame cost box.
Clip-ons priced separately from frame.		These are not covered by VSP and constitute a private transaction between the doctor and patient.

## **Proprietary Lens and Frame Orders**

The two products available to process as a private order for proprietary lens and frame order are:

- Genuine brand name RX lenses that must be sent to the frame company's lab or a non-VSP contract lab.
- Frame and lens mounting that can't be fabricated at a VSP contract lab.

Check the Product Index to see if a product is available as a proprietary lens and frame.

## **Billing Procedures for Proprietary Lens and Frame Orders**

**Important!** This is only available for genuine brand name RX lenses that must be sent to the frame company's lab or a non-VSP contract lab and frame and lens mounting that can't be fabricated at a VSP contract lab.

Charge your patient 80% of your U&C fee, minus the lens allowance and your scheduled lens dispensing fee. Lens Enhancements normally covered for your patient aren't covered under Proprietary Lens and Frame process.

Note: Collect material, and/or lens copays as you normally would.

#### **CALCULATING PATIENT OUT-OF-POCKET EXPENSES**

- Determine your U&C fee for the lens.
- Deduct 20%.
- Subtract the RX lens allowance listed below
  - Single Vision: \$20Bifocal/Progressive: \$35
  - Trifocal: \$45
- Subtract your assigned lens-dispensing fee available on your Assigned Fee Report on **VSPOnline** at **eyefinity.com**.
- Add applicable copays.

The following table is an example you can use to calculate patient charges:

## Calculating Patient Charges on Proprietary Lens and Frame Orders

U&C fee for lens	\$
Deduct 20%	- \$
Subtotal	\$
Subtract VSP proprietary RX lens allowance	- \$
Subtract your assigned lens dispensing fee	- \$
Add any applicable copays collected from patient.	\$
Patient's out-of-pocket expense	\$

Calculate the patient's out-of-pocket expenses for frame as you normally would, according to section Providing Frames.

#### SUBMITTING PROPRIETARY LENS AND FRAME ORDER CLAIMS

#### **Electronic Claim Submission**

Order proprietary lens and frame through eClaim at eyefinity.com:

- Choose the vision type (single vision, bifocal, etc.) in the pull-down menu.
- Choose the material type (plastic, glass, etc.) in the pull-down menu.
- Select "Proprietary Genuine Brand Lens & Frame" or "Proprietary Frame Mounting" as the lens choice.
- Choose Non-VSP Lab (Private Invoice).
- Enter the following in Box 19 on the CMS-1500 form:
  - For a frame and lens mounting that is not available through a VSP contract lab: Type "Proprietary Order \$xxx.xx non VSP mounting + product name". The cost of the lenses should be pulled from the lab's private invoice and the product name should be the frame and lens product that was provided to the patient.
  - For a Genuine brand Rx lenses that are not available through a VSP contract lab: Type "Proprietary Order \$xxx.xx Genuine Brand Rx + product name" The cost of the lenses should be pulled from the lab's private invoice and the product name should be the frame and lens that was provided to the patient.
- Continue normal claim submission

Please keep a copy of the lab invoice for your files. We may ask for a copy if there's a question about your submission.

#### **Paper Claim Submission**

Submit your patient's claim form and the lab's private invoice to VSP.

Enter the following in Box 19 on the CMS-1500 form:

- For a frame and lens mounting that is not available through a VSP contract lab: Type "Proprietary Order \$xxx.xx - non VSP mounting + product name". The cost of the lenses should be pulled from the lab's private invoice and the product name should be the frame and lens product that was provided to the patient.
- For a Genuine brand Rx lenses that are not available through a VSP contract lab: Type "Proprietary Order \$xxx.xx - Genuine Brand Rx + product name" The cost of the lenses should be pulled from the lab's private invoice and the product name should be the frame and lens that was provided to the patient.

#### PROVIDER REIMBURSEMENT

We'll reimburse you for the lens allowance, in addition to your scheduled lens dispensing fee and other fees that may apply.

#### FIRST-TIME REDOS ON PROPRIETARY LENS AND FRAME ORDERS

First-time redos are a private transaction between you and the patient.

## **DOCTOR IN-OFFICE LENS ENHANCEMENTS**

You may provide the following lens enhancements in your office:

- Plastic Dyes—Pink I and II (IM)
- Plastic Dyes—Gradients (IP)
- Plastic Dyes—Solid Other Colors (IN)
- UV Protection (IV)

Please refer to Patient Lens Enhancements Explanations for rules related to each lens enhancement.

**Important!** Refer to the VSP In-Office Finishing Program section for information and requirements regarding finishing Signature or Choice single vision stock lenses in your office.

#### **Covered Lens Enhancements**

You'll be paid the lab fee, plus the service fee, and any tax that applies. Payment will appear under the CO (covered options) column of your statement. For UV protection provided in-office, please note the following:

- UV protection can't be added to lenses that inherently block UV.
- · Applicable ANSI standards must be met.
- Doctor-applied UV protection must block 98-100 percent of UVA/UVB rays.

#### Other Lens Enhancements

Charge your patient the correct Patient Copay in the VSP Lens Enhancements Chart. We won't deduct any lab charge backs from your check because you're providing the lab service for these items. When providing in-office lens enhancements, please note:

- Please carefully inspect any lenses before doing any work on them. If you damage a lens, you're responsible for replacing it.
- You may provide in-office lens enhancements (plastic dyes and UV protection) only if the lens
  enhancement is the last step in the fabrication process. For example, anti-reflective coating
  must be applied after a lens has been tinted. So the entire job, including the tint, will be done by
  the lab to avoid delays. If the lab must dye or UV-coat the lens, the lab will replace the doctor
  code(s) with its lab code(s) for payment.
- When a redo is required, you must provide the in-office lens enhancement again, regardless of fault. We also require labs to provide original lab-supplied lens enhancements on first-time redos.
- If the lab order information isn't completed properly, the lab may do the work and get payment for services. If the lab inadvertently provides services when the order information is completed correctly, you'll be paid.
- You're required to remit tax on in-office services, as appropriate.
- These In-office lens enhancements cannot be billed on IOF lenses.

**Important!** You must tell the lab that you're supplying in-office lens enhancements.

## **Billing for In-Office Lens Enhancements**

#### ON ECLAIM

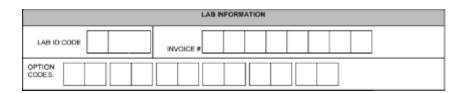
- Complete the Invoice Services page.
- If supplying a plastic dye, select the appropriate lens enhancement in the Tint Type field:
  - Plastic Dr Supplied—Gradient Color
  - Plastic Dr Supplied—Solid (except Pink 1 and 2)
  - Plastic Dr Supplied—Solid Pink 1 and 2
- If supplying a UV coating, select Doctor Supplied UV Coating in the UV coating field.
- The appropriate lab codes will be automatically generated.

#### ON PAPER

For appropriate payment, mark the following areas on the **Materials Invoice Form**:

1. In the **Lens Enhancement Code** boxes of the **Lab Information** section, enter the code(s) in the spaces provided:

#### **Example:**



**Note:** Only fill in the **Lab Information** section when you provide an approved in-office service. Please don't complete any other fields in this section; this space is designed for lab use.

2. Enter "Dr Sup" (Doctor Supplied) in the **Special Instructions** section to inform the lab you're providing the specified services. Also specify the lens tint color in the **Plastic Dyes** section or enter "UV" in the **Coatings** section for the record.

## **PROVIDING FRAMES**

VSP's material benefit is designed to provide corrective eyewear to members with visual needs. The minimum criteria for coverage is below. Unless your patient has plano coverage, plano or demo lenses may not be provided in a frame billed to VSP (exceptions apply; see Suncare Enhancement or Laser VisionCare: postoperative care). Providing frames with plano or demo lenses or providing demo lenses back to a patient for the purpose of placing them in a VSP covered frame is a violation of VSP's policy.

If the patient does not have plano coverage as described above, the patient must pay for the non-covered frame as an out-of-pocket expense if the frame will contain plano lenses.

**Note:** VSP will deny frame-only claims or frame claims with prescriptions that don't meet the VSP's minimum prescription criteria unless the patient is eligible for such materials under their plan benefit coverage.

VSP's minimum prescription criteria:

The combined power in any meridian is  $\pm 0.50$  diopters or greater in at least one eye or one of the following exceptions occurs:

- Necessary prism of 0.50 diopters or greater in at least one eye
- Anisometropia is 0.50 diopters or greater
- Cylinder power is ±0.50 diopters or greater

#### General guidelines when providing frames for VSP patients:

- Depending on lab policy, you can send the frame from your office to the lab, have the frame shipped directly from the manufacturer, or use a frame supplied by the lab.
- Unless your patient is eligible for plano lenses, only provide frames with prescription lenses in them that meet our minimum prescription criteria.
- Lenses that don't meet our minimum prescription criteria aren't covered by VSP and can't be dispensed to your patient in or with a VSP-covered frame.

#### **Out-of-Network Frames**

## **ASPEX EYEWEAR, INC. FRAMES**

Before Date of Service (DOS) 04/15/2019, VSP doesn't provide in-network coverage for frames manufactured and/or distributed by Aspex Eyewear, including, but not limited to, these collections:

- BMW
- Cargo
- Cool Clip
- Easyclip
- Easytwist
- Easytwist & Clip
- Empower
- Greg Norman
- Lincoln Road
- Magnetite
- Magnetwist
- Manhattan Design Studio

- Memoflex
- Pentax
- Takumi
- TurboFlex
- TurboSun

#### **Exclusions**

Cigna Vision, MetLife Vision, Medicaid, and Medicare plans are excluded from this out-of-network policy. Cigna Vision, MetLife Vision, Medicaid, and Medicare patients can use their in-network frame allowance towards Aspex frames.

#### **Patient Claim Submission**

For Date of Service before 04/15/2019, if the patient wishes to purchase an Aspex frame, charge the patient 80% of your U&C and instruct them to contact VSP to submit for out-of-network frame reimbursement.

#### **VSP Network Doctor Submission**

For Date of Service before 04/15/2019, you may also submit an out-of-network Assignment of Benefit (AOB) claim for out-of-network frame reimbursement on behalf of the patient if you wish.

To determine the patient's out-of-pocket expenses:

- Deduct 20% from the retail price of the frame.
- Apply the patient's VSP *out-of-network* frame allowance. (Call VSP at 800.615.1883 to obtain the patient's out-of-network frame allowance amount.)
- Balance-bill the remaining amount to the patient.

To submit the out-of-network frame claim to VSP:

- Bill the eye exam and covered lenses (if any) to VSP as usual and indicate that the frame is "Patient Supplied."
- On box 19 of the CMS-1500 Form, indicate "Unapproved Frame" or "Aspex Frame."
- Complete a paper CMS-1500 Form to VSP for the frame only and mail it to:

Vision Service Plan P.O. Box 385018 Birmingham, AL 35238-5018

You'll receive a separate check from VSP for the out-of-network frame reimbursement.

## Frames Companies/Lines

Frame companies listed on the **Frame Companies/Lines List** have completed our application and meet the following criteria:

- The manufacturer provides us and our doctors with current catalogs and wholesale price lists for their frames, or the manufacturer is listed in the *Frames*[®] catalog.
- Catalog price or manufacturer's wholesale price doesn't exceed a 25% markup over the typical acquisition price.

When billing us for listed frame companies/lines, please use the frame price indicated on the manufacturer's wholesale price list or the *Frames* catalog list as the wholesale cost. If the manufacturer is not listed on VSP's Frame Companies/Lines List, use your acquisition price when indicating the wholesale cost for in-network frames.

If you haven't populated a wholesale frame cost, your Explanation of Payment may show a claim message.

Keep invoices of frame purchases other than those on the Frame Companies/Lines List for at least six years (ten years for Medicare managed care program providers) or as required by federal/state law, from the date of its creation or the date when it last was in effect, whichever is greater. We may ask you for these invoices.

We include listed frame companies' entire collections unless otherwise noted.

The purpose of the VSP Frame Companies/Lines List is solely to ease the administration of wholesale frame calculations and provider reimbursement rates. The list does not specify or guarantee that any particular frame manufacturer or frame brand will be covered by VSP at in-network rates. Certain manufacturers and/or brands may be designated by VSP as "out-of-network" and will be reimbursed on an out-of-network basis; this only applies to manufacturers or brands specifically designated as "out-of-network" frames.

#### **Patient's Frame Allowance**

Under the VSP Signature Plan®, your patient's frame allowance is represented by a combination of the wholesale frame amount and corresponding retail amount for which your patient is covered. Although patients will only be informed of their retail allowance, they're covered for any in-network (or covered) frame less than or equal to their wholesale or retail allowance.

Effective January 1, 2014, most patients with a VSP Signature Plan will have an extra \$20 on top of their frame allowance when they select Marchon® or Altair® frames. Look for the wholesale and retail allowances for Marchon/Altair and all other frames indicated on the Patient Record Report at authorization. You'll be reimbursed based on the wholesale equivalent of the patient's retail allowance for Marchon and Altair frames.

Your patient can apply the frame allowance to any frame, listed or unlisted, (except for out-of-network frames in which case the patient's out-of-network frame allowance should be applied). If patients choose unlisted frames, use your acquisition cost instead of the *Frames* catalog price when submitting the "wholesale cost" to VSP.

There is no charge to patients for standard frame cases; however, you may charge patients for special orders or for deluxe frame cases.

VSP does not provide a dispensing fee when a patient-supplied frame is used and patients can't be charged any additional fees.

#### FRAME OVERAGES

Charge your patient according to our frame overage procedures. When patients choose frames exceeding both their wholesale and equivalent retail allowances, they're responsible for overages (any amount exceeding their retail frame allowance at 80% of your U&C). Don't charge your patient more than 80% of U&C for frame overage, plus sales tax if it applies.

Don't bill patients for standard costs to ship frames to you. Non-standard shipping costs are a private transaction between you and your patients. Tell patients what the cost will be before ordering frames.

Total charges to patients can't exceed the retail price of frames.

## FRAME COMPANIES/LINES

Frame companies on the Frame Companies/Lines List have completed our application and meet the following criteria:

- The manufacturer provides us and our doctors with current catalogs and wholesale price lists for their frames, or the manufacturer is listed in the "Frames" catalog.
- Catalog price or manufacturer's wholesale price doesn't exceed a 25% markup over your typical acquisition price.

When billing us for listed frame companies/lines, please use the frame price indicated on the manufacturer's wholesale price list, or the "Frames" catalog list as the wholesale cost. If the manufacturer is not listed on VSP's Frame Companies/Lines List, use your acquisition price when indicating the wholesale cost for in-network frames.

If you haven't populated a wholesale frame cost, your Explanation of Payment may show a claim denial message.

**Note:** Keep invoices of frame purchases other than those on the Frame Companies/Lines List for at least six years (ten years for Medicare managed care program providers) or as required by federal/state law, from the date of its creation or the date when it last was in effect, whichever is greater. We may ask you for these invoices.

The purpose of the VSP Frame Companies/Lines list is solely to ease the administration of wholesale frame calculations and provider reimbursement rates. The list does not specify or guarantee that any particular frame manufacturer or frame brand will be covered by VSP at in-network rates. Certain manufacturers and/or brands may be designated by VSP as "out-of-network" and will be reimbursed on an out-of-network basis; this only applies to manufacturers or brands specifically designated as "out-of-network" frames as listed in the **Providing Frames** section of the VSP Manual.

Entries don't imply endorsement, promotion, contracts, or any other relationship between VSP and listed companies. We'll include listed companies' entire collections unless otherwise noted.

1	23	F١	/ev	vea	r

A & A Optical Co., Inc.

A Child's View, Inc.

Aaron M. Poriss, Co.

Abba Optical, Inc.

Accent Eyewear, Inc.

Aden Ophthalmic Products*

Aim Optics

Alanco Optical

Alibi Optiks

Altair Eyewear

Antica

AOSafety®

AO® Sunwear USA, Inc.

Aoyama USA/International

Systech

Apex Sungear, LLC

Apollo Eye Gear

Apple Optical Co.

ARIA Advanced Eyewear

Aristar

Art Craft Optical Company,

Inc.*

Artisan Eyewear Design

Artistic Eye

Artoptic International Corp.

Ashley Barrett

Aspex +

Australian Optical Co.

R

B. Robinson Optical, Inc.

B.G.E.

**BBH Eyewear** 

Bella Italia

Ben-Glo Optical

**Benedict Optical** 

Best Image

Beverly Hills Polo Club

Bill Blass

Biovision, Inc.

Black Flys Eyewear

Blink Eyewear

**BOIC Eyewear** 

Bolle' America

Bonjour

Boston Eye Designs

BOZ

Bravo Eyewear

**Brendel Lunettes** 

Broadway Eyewear

Bruno Bernini, Inc.

Bucci, Inc.

#### С

C & E Vision Group CAC Optical, Inc. Cadore Moda

California Design Studio, Inc. Euro Designs Eyewear Heritage Collection (formerly International Eyewear, Inc.) Calvin Klein Eyewear Euro Eyewear, Inc. High Fashion Optical **Euro Vision Group** Canyon Eyewear Hobie Capital Eyes, LLC Europa International **HSU International** Capri Optics **Eurotrends Eyewear** Hudson Optical Corp.* Caravaggio Excel Eyewear Corp. Cases & Frames Wholesale **Exclusively Ours** 12I Moda Optical Suppliers Exit Eyewear I-Frame, Inc. Cazal Exportimar, Inc. **I-Dealoptics** CDS Evewear Eye Concept Optical Ltd. I-Goti Eyewear Charisma Eyewear, Inc. Eye Denmark I.X. Optical U.S.A. Charmant Inc., USA Eye on New York IC Optical, LLC Choice Optical Group Eye Q Eyewear Corporation IC Optics, Ltd. Claiborne Optics/Studio Eye Think Eyewear Collections ICON Eyewear Inc. Eyedeals Eyewear Clariti Eyewear, Inc. **ICP** Eyephorics (2.5)/Optica Italee ClearVision Optical Ideas Optical Group, Inc. **Eyes Cream Shades COCO Lunette International** Imagewear Eyesight Pacific, Inc. Colors in Optics, Ltd. Infinity Eyewear, Inc. Eyespace **Continental Optical Imports** Infooptica Eyestyles Continental Sales Co. Ink Optical Eyewear Designs Ltd. Costa Del Mar Innovative Eyewear for Revolution Cottet Morel Eyewear Face A Face, Inc. Inspecs USA (formerly Gone Coyote Vision, USA, Inc. Faconnable Eyewear Vision Group) Creative Group First Look Optic International Eyewear, Inc. **Creative Optics** Fisher Price/Clear Vision (CA) Crystal Clear Vision Group Fitovers** International Minds Crystal Eyewear **Flintstones** International Point of View Custom Optical Frames, Inc. **Focal Change Frames** Intervention Eyewear CXD Foko, Inc. Ira Mitchell Eyewear D Frame Club Irish Eyes Dakis Optical Company, Inc. Frame Management, Inc. it Eyewear Dakota Smith Eyewear Frames Plus Italian Eyes Dan's Optical Supplies Frameri J De Rigo USA Fratelli Lozza/Opti-Fashion J & B Optical Co., Inc. Diaco, Inc. J.F. Rey Eyewear **Diversified Ophthalmics** Gatling Optical Company Jai Kudo **Dupont Optics Company** Global Optique, Inc. Jason International Optical, **Gold Coast Imports** Inc. E'lite Optical Jersey Optical Gordon Optical Supply Eagle Eyewear, Inc. Great Western Optical Jonathan Cate Eyewear Eastern States Optical Guess?/Viva Jordan Eyewear, Inc. Elizabeth Arden JR Vision Group Н Emporium Buyers' Club Hallmark Optical

10/19 412

Hello Kitty/Fantas-Eyes, Inc.

Hart Specialties, Inc.

Kala Eyewear/Golden Gate

Optical USA

EnVida

e-SMITH eYeWeAR Inc.

Kasperek Optical, Inc.
Kazuo Kawasaki/Optica
Italee
KB Optics
Keezhan Eyewear/Kadima
USA

Kenmark Optical/Lancer Int'l Key Largo

Key Lunettes, Inc.

Kingmex International Corp.

Kio Yamato Koba Eyewear Koure Eyewear, Inc. Kover U.S.A., Inc. Kyoto Eyewear

L

L & L Optical

L & Y Optical Wholesale

LBI Company L'Amy, Inc.

L'Unique Optique, Inc.

L'Uomo La Difference La Prima Optics Lantis Optical

Lawrence Eyewear Mystique

Le Star Leisure Optiks LG Eyewear

Liberty American, Inc.

Liberty Optical Mfg. Co., Inc.* Lido West Eyewear, Inc.

Ligo

Limited Editions (except Ce-

Tru Collection)

Linea Roma/Vision Design Eyewear Inc.

Liz Claiborne Optics/Studio Collections

Liz Claiborne Sunglasses Logic Optics USA, Inc.

Logo Paris, Inc.

London Bridge Classics Look Occhiali SRL

Looking Good Eyewear Lotus Optical Ind, Corp. Luminaire Company Luxottica Group

М

M Par M

Marajo Eyewear Marchon

Marcolin
Marine Optical, Inc.

Marlin Industries

Marlyn Optical Co., Inc.

Martin Copeland

Masunaga Group, Inc.

MBI, LTD.

McGee Group, The Meridian Eyewear

Metzler International (USA),

Inc.

Micro Vision Optical Inc.

Microshapes

Milton Appel Co., Inc.

Minima

Minuteman Optical Corp.

Miracle Optics Mitani USA Inc. Miyazawa/EnVida

Modern Optical Ltd. (except Best B-Eyes & Modern

Times) Modo Eyewear Moja Design

Momentum Eyewear, Inc.

Montage Eyewear Montreaux Eyewear Morton Optical

Mountain Pond Eyewear

Multi Facets

N

Nantucket Eyewear/Precision

Optical

Nassau Vision Group Nautica Eyewear Neo Era Optics

Neostyle Eyewear Corp. Nevada Eyeworks, USA

New Era Optical

New Millennium Eyewear

Group, Inc.

New Trends Eyewear

New Vision Optique, LLC

New York Eye/Hart Specialties Co.

New York Optical Western

Hemisphere
Nicole Miller
Nikon Eyewear
Noble Optical
Northern Eyes, Inc.
Northwest Eyewear

Nutmeg Optical Supply, Inc.

0

Occhiali West
Ocean Optical Co.
O.G.I. Frames, Inc.
Omni Eyewear

Nouveau Eyewear

On-Guard Safety Corp.*

Opti-Fashion, Inc.
Optica Italee
Optical Dispensary

Optical Dispensary
Management
Optical Exchange

Optical Fashion Trade

Optical Trends
Optical Xpressions
Optics Industries
Optiline, Inc.
Optimate, Inc.

Optique Du Monde
Optique Classique
Optique Marquis

Ora Optical Otego Optical

Ownda Eyewear, Inc.

Oycos/Momentum Eyewear,

Inc.

**P**Panoptx
Pathway

Paul Michael Optical

Corporation
Perry Ellis
Phillips Safety*
Phoenix Optical, Inc.
Piazza Optical

Pierre Cardin
Pixel Optic, LLC
Portside Eyewear
Positive Eyewear
Prava Optics, Inc.
Premier Eyewear
Precious Metal Eyewear

Prestige Optics (Prestige line

only)

Prio Corporation
Priority Eyewear
Private Eyes
Private Label

Pro Design Eyewear, Inc.

Prodigy Eyewear Profiles Eyewear

#### R

R & R Imports

Rafaele

Rainbow World Optical

Supply, Inc.

Ralph Lauren Eyewear Real Eyes Optical Red 88 Eyewear Regency International

Regent Opticals, Inc.

Rem Optical Co.

Renditions Eyewear Group

Revolution Eyewear Revue International Rochester Optical Manufacturing Rodenstock

ROI

Royal Vision Int'l. Co.

Royce Int'l Eyewear (formerly

Dakota Eyewear) Rozin Optical

#### S

S.P.F. Optical, Inc.

Safilo USA SAMA Eyewear

Sanders Optical Co., Inc.

Sans Pareil, Inc. Savvy Eyewear

Scandanavian Frames, Inc.

Scojo Vision, LLC***

Score International, Inc.

See O₂ Frames, Inc. SEECO Eyewear Seiko Titanium

Serengeti Eyewear, Inc.

Shane Michael Sharp Optics Shefa, LLC Shuron Ltd. Siegel Optik

Signature Eyewear

Silhouette

Silver Dollar Optical Corp.

Smilen Eyewear
Sola Technologies
Solo Bambini
Sorrento Designs
Southern Optical
Spectacle Eyeworks
Spectrum Eyewear
Spectrum Optical
Spy Optic, Inc.

St. John/Studio Collections

St. Moritz

Standard Optics

Studio Collections (formerly

Wilshire Designs)
Styl-Rite Optical

Styloptic

Sunairess Eyewear

Suncloud

Superior Frame Line, Inc.
Supreme Optical Corporation

Symmetry Eyewear

Systech/International Systech Corp.

Т

Tart Optical
Enterprises/Bacara
Technol, Incorporated

Titmus*

Toki Eyewear/Masunaga

Group Inc.

Transworld Optical

Tura

**Tuscany Eyewear** 

#### U

U.S. Eyewear

U.S. Optical Frame Co.

U.S. Safety*

Ultra/Palm Optical Co., Inc. United Colors of Benetton

United Optical
Universal-Univis

Upscale Eyewear Company

**USA Optical** 

Uvex/Leisure Optiks

#### ٧

Vanni

Value Eyewear

Veneto

Venuti International

Vision America

Vision Concepts International

Inc. Viva

#### WXYZ

Welling International

Wiley X Eyewear*

Windsor Eyes (formerly

Windsor Optical/ Ambassador

Eyewear)

Wolverine/Kenmark/Lancer

International*

World Spectacles, Inc.

Wreckless Vision

Zeiss/Classic Optical

Zen Eyewear

Zimco Optics, Inc. (except

**Budget Collection**)

Zyloware

- * Safety Eyewear frame company.
- ** Included when prescription lenses are mounted or if your patient has plano benefits (frame with plano lenses can be used).
- *** Included only if the generic lenses supplied with the frame are replaced with custom prescription lenses at the time of purchase.
- ⁺ 04/15/2019 Date of Service and after.

## FIRST-TIME DOCTOR REDOS

The following doctor redo policies and procedures apply to all plans requiring the use of a contract lab. Acceptable first-time doctor redos **for lenses only** maybe done at your discretion without precertification:

- Your patient cannot be charged for redos required because you or your office staff made errors.
- A frame change alone is not an acceptable first-time redo (see Frame Changes, below).
- Second or subsequent requests for a lens redo are private transactions between you, the lab, and your patient.
- Providers are not paid any additional service fees when an additional covered lens enhancement is added to the lens redo.

## **In-Office Finishing Redos**

For Signature and Choice single vision stock lenses finished in your office through the VSP In-Office Finishing Program, refer to the VSP In-Office Finishing Program section for information and requirements regarding first-time doctor redos of these lenses.

## First-Time Doctor Redo Requirements and Limitations

The following criteria must be met to qualify as a first-time doctor redo:

- The same doctor and lab must be used for both the original and redo prescriptions.
- The redo must be requested within six months from the date of service.
- The redo is for lenses only.
- One of the following requirements is met:

Requirements	Limitations		
Acceptable first-time doctor redos require at least one of the following:	The lab will deny any doctor redo that falls within the following limitations:		
<ul> <li>Power changes (not including changes resulting in plano lenses)</li> <li>Axis changes</li> <li>Segment height/segment style changes due to non-adaptation (e.g., FT28 to Executive)</li> <li>Change in lens style (e.g., bifocal to trifocal, bifocal to single vision, or any other base lens change, except progressive to non-progressive lens</li> </ul>	<ul> <li>Request for a redo more than six months from the original date of service, unless the patient was physically unable to request the redo (see Redos After Six Months)</li> <li>Second or subsequent submission of a redo</li> <li>Change made by the patient in the frame size, shape, or style</li> <li>Addition or change made by the</li> </ul>		
<ul> <li>Errors in transcription (not including transcription errors involving tints, photochromics, coatings, or frames)</li> </ul>	<ul> <li>patient in tint or coating</li> <li>Materials lost, broken, or damaged by the patient</li> </ul>		
<ul> <li>Change in materials (e.g., glass to plastic, plastic to polycarbonate, plastic to high index plastic or glass, etc.)</li> </ul>			
<ul> <li>Changes in base curves</li> </ul>			

 Lenses covered by a manufacturer's non-adapt warranty (e.g., photochromics, aspheric lenses) are not considered a first-time doctor re-do. Resubmit lenses to the original lab for replacement consideration.

## **Redos for Progressive Lenses**

Redos on progressive lenses under our first-time doctor redo guidelines are not covered. These lenses must be covered under the lab's private progressive warranty or the manufacturer's progressive warranty, then applied to the same VSP patient in the form of replacement lenses. The same doctor must be used for both the original and redo prescriptions. Any redo on a progressive lens must be handled as a private transaction between the doctor, lab, and patient.

If the progressive lens is covered by a manufacturer's warranty or lab guarantee, submit the lens to the original lab on a private invoice for replacement consideration. Lens enhancements or materials not covered by the manufacturer or lab are a private transaction between you and your patient.

## **Submitting First-Time Doctor Redos on Lenses**

- 1. First-time doctor redos must be for lenses only and submitted within six months of the original order.
- 2. Order the redo from the same lab that made the original prescription. Complete the lab's private invoice, clearly indicating a "VSP Doctor Redo" is requested.
- 3. Submit the invoice to the lab with a copy of the original lab order form or Eyefinity Service Report and the patient's original lenses. If you submit an Eyefinity Service Report, please remove procedure and diagnosis information.
- 4. The lab will send the new lenses to you and keep the original lenses.
- Redo transactions are between you and the lab. No paperwork needs to be sent to us except for Covered Lens Enhancements.

#### Lens Enhancements

On acceptable first-time doctor redo prescriptions, we'll cover lens enhancements ordered on the original prescription. Follow the procedures below in cases where a new lens enhancement is added on a redo:

Covered Lens Enhancements	All Other Lens Enhancements
You'll be charged privately by the lab. Send a First-Time Redo Verification form with the lab's material invoice to us for reimbursement. There's no charge to your patient for adding a covered lens enhancement.	Charge your patient either the copay shown on the VSP Signature/VSP Choice Lens Enhancement Chart or your U&C fees (or "add- on" fees), whichever is lower. See Patient Lens Enhancements Fees Instructions for more
Note: Ordering additional covered lens enhancements as the only reason for a redo does not meet VSP's requirements. Refer to the First-Time Doctor Redo Requirements and Limitations section to ensure there's a valid reason for the first-time redo.	information. The lab will bill you directly for additional lens enhancements.

## **Frame Changes**

A frame change alone is not an acceptable condition for a first-time doctor redo. At least one of the requirements listed above must be met in order for a job to qualify as a first-time doctor redo. If such a valid redo reason exists, the patient may select another frame at that time.

Redo of lenses is not covered for frame changes due to your error or your patient's dissatisfaction with the style, shape, size, or fit. Any exchange of materials under these circumstances is a private transaction between you and your patient.

Lens redos may be approved if your patient has an allergic reaction to the material in the original frame. Call the Provider Services Support Line at **800.615.1883** to request redo of lenses in this case. If lenses are approved, the frame exchange is a private transaction between you and your patient.

#### **Doctor Redos After Six Months**

Doctor redos requested more than six months from the original date of service may be approved for a first-time doctor redo only if your patient was physically unable to visit your office to request the redo earlier (e.g., the patient was ill or out of town for an extended period). Call the Provider Services Support Line at **800.615.1883** to request redo of lenses in this case.

## **Change in Laboratory**

If you need to order a doctor redo from a different contract lab, you must submit the order to VSP**One**Columbus with a First-Time Doctor Redo Verification form indicating that the redo lab has changed. Clearly explain the reason(s) for the lab change on the verification form. We will only honor doctor redos at the VSPOne lab under the following circumstances:

- The original lab is out of business.
- The original lab could not redo the job because of a change in the original order (e.g., could not accommodate a brand or material change, etc.).
- The original lab cannot complete the job to your satisfaction.

**Important!** You must try to resolve the issue with the original lab under the first-time doctor redo program before we'll cover new lenses at a different lab.

## **CLIENT DETAILS**

## **ANTHEM BLUE CROSS**

Anthem Blue Cross has a Network Access Agreement with Vision Service Plan (VSP) to use their network of optometrists for the provision of applicable medical benefits for commercial PPO membership.

The medical services covered (click on the link at the end of this document) are specified in the network access agreement and cover various PPO products offered by Anthem Blue Cross, including but not limited to: Prudent Buyer PPO, Select PPO, EPO, Pathway/Individual Exchange/Covered California, Point-of-Service (POS). It also applies to the many Other Payors who lease or otherwise access the Anthem Blue Cross PPO network. Please note that not all PPO product names are listed, and those listed can change or appear slightly different on the member's ID card.

For questions regarding member participation, please contact the customer service phone number on the member ID card, or log on to Availity at **www.availity.com** to view eligibility, benefits and claim status (see below for additional information on eligibility). To reach BlueCard member customer service, call **800-676-BLUE (2583)** for Eligibility and Benefits or **800-444-2726** for Claims.

- You must participate with VSP to be considered a participating provider with Anthem Blue Cross PPO products.
- To join the VSP network, contact VSP at <a href="https://vspglobal.com/cms/doctors/be-a-vsp-doctor.html">https://vspglobal.com/cms/doctors/be-a-vsp-doctor.html</a> for an application.
- All changes such as tax ID, address, name, additions, closing practice, and terminations must go through VSP – not Anthem Blue Cross.
- VSP sends weekly updates to Anthem Blue Cross, to ensure an accurate listing of participating providers.
- Members can locate participating providers by visiting the Anthem Blue Cross Provider Finder tool at www.anthem.com/ca.
- For more information on Anthem Blue Cross policies and procedures, please access online through Availity at: www.availity.com, select Payer Spaces→Anthem Blue Cross→Education and Reference Center→Administrative Support→Professional Manual, to view the Anthem Blue Cross PPO (Prudent Buyer Plan) Operations Manual.

VSP providers who have agreed to participate under this network access agreement should refer to the Integrated Primary EyeCare Program in the Plans & Coverages section for more information.

Anthem Blue Cross PPO is a California health plan company, offering quality health care to millions of Californians in the individual market. Your participation in VSP's Integrated Primary EyeCare Program allows you to provide medical eyecare services to all eligible Anthem Blue Cross PPO members.

**Note:** Anthem Blue Cross PPO members may also be eligible for routine benefits through VSP, Blue Cross or other vision carriers. Please follow your standard process for obtaining eligibility, authorizations and submitting claims for routine services, and bill the appropriate insurance carrier.

## **Eligibility & Authorization**

Anthem Blue Cross has many different customer service centers for its members; they vary based on a patient's benefits, location or group. For questions about eligibility, paper claims and benefits, always check your patient's ID card for information and the contact phone number. It might help to note this phone number or keep a copy of the ID card in your patient's file. You can also log on to Availity at www.availity.com to view eligibility, benefits and claim status.

**NOTE:** Patients may have different ID cards. But the Anthem Blue Cross and "PPO" designations will always be on the cards to identify patients as Anthem Blue Cross PPO members.

#### Referral Process

Patients have direct access to any participating VSP Integrated Primary EyeCare provider. Participating providers are listed on the Anthem Blue Cross website under "Provider Finder."

**Note:** Integrated Primary EyeCare patients can only be referred to another doctor or refused service, if the service required is beyond the scope of your licensure.

## Reimbursement

Anthem Blue Cross handles reimbursement and pays claims in accordance with state and federal regulations, and contractual obligations. Reimbursement is based on the lesser of the billed amount or the maximum allowable reimbursement as shown on the fee schedule. Fees are subject to change with notification from VSP.

**Note:** The Anthem Blue Cross PPO Integrated Primary EyeCare Program provides medical eyecare services. Routine vision materials are not covered under this program. If a Blue Cross PPO member has routine vision coverage under their medical plan, you should bill Anthem Blue Cross for the routine vision exam and charge the member your Usual & Customary rates for the routine vision materials (glasses or elective contacts). The member can then submit a materials claim to Anthem Blue Cross for reimbursement. For Anthem Blue Cross members, refer to the back of the member's ID card for claims questions. for members For BlueCard members, call **800-676-BLUE (2583)** for Eligibility and Benefits or **800-444-2726** for Claims.

## **Submitting Claims**

Submit claims directly to Anthem Blue Cross through Eyefinity by adding "CA Blue Cross-Anthem Blue Cross" to your carrier list. Claims must be filed within 180 days of the date of service.

You can submit paper claims to the service center address listed on the back of the member's ID card.

Anthem Blue Cross Professional Fee Schedule, Effective January 1, 2019

## **ARCTIC SLOPE**

The following applies to Arctic Slope members who have the Access Indemnity Plan, with co-insurance payment. Refer to the Access Indemnity Plan Section for complete details about the plan.

## **Patient Eligibility**

The member is eligible to receive services and materials up to their plan maximum of \$500.

They are responsible for paying

- \$50 copay,
- 20% co-insurance (after copay is deducted).
- and any remaining costs once their allowance has been used.

#### **EXAM AND MATERIALS**

Arctic Slope members may use their \$500 benefit maximum within the eligibility period for:

- One routine exam AND/OR
- One pair of glasses (lens, lens enhancements and frame) OR
- One contact lens exam and up to an annual supply of contact lenses OR
- Laser VisionCare Services (PRK, LASIK, Custom LASIK using wavefront technology, Custom PRK, or IntraLase.

**Note:** The member must be eligible for an exam, lens, and frame to be eligible for LVC. LVC is in-lieu of exam, lens, frame, and contact lens benefits.

The services may be received on different dates of service during the same eligibility period. Phone 800.615.1883 for additional authorizations for remaining services and/or allowances.

## **Billing and Reimbursement**

The patient is responsible for paying a \$50 copay, a 20% co-insurance amount and any remaining costs after the allowance has been applied.

Calculate changes based on:

- 80% of U&C for exam services and glasses,
- and 85% of U&C for contact lens services.

To determine the patient's out-of-pocket expenses, calculate in this order:

- 8. Deduct the appropriate amounts from your U&C fees for the services and materials.
- 9. Subtract the patient's \$50 copay (collect the copay from the patient).
- 10. Calculate and subtract the patient's 20% co-insurance (collect the co-insurance from the patient).
- 11. Apply the patient's \$500 VSP allowance.
- 12. Collect any remaining balance from the patient (if applicable).

Here is an example to calculate the patient's charges for an exam and pair of glasses. (The indicated U&C fees are examples only).

Your U&C fee for the exam and glasses (lens, lens enhancements, and frame):	\$900
Deduct 20%:	-\$180
Adjusted Fee	\$720

Subtract the copay (paid by patient)	-\$50
Subtract the 20% co-insurance fee ( <b>paid by patient</b> ) (20% of \$670)	-\$134
Subtract the \$500 VSP allowance	-\$500
Remaining Balance (paid by patient)	\$36

To determine the patient's total out-of-pocket expense, add the copay, co-insurance, and remaining balance. In this example, the patient would pay \$220 (\$50 copay + \$134 co-insurance + \$36 remaining balance).

Your payment from VSP would be \$500 (the patient's VSP allowance).

# BCBSM-MESSA (Blue Cross Blue Shield of Michigan - MESSA)

Providers will be able to locate MESSA members in the VSP system using their full SSN or by searching by name, date of birth, and the last four digits of their SSN. Should MESSA members present their Blue Cross/MESSA insurance card, staff should use it as identification only. MESSA members' Enrollee ID's are not going to be used as an identifier in the system.

## **Coordination of Benefits (COB)**

Follow VSP's standard COB process. When paying secondary, please use the below COB secondary allowances.

#### MAXIMUM COB SECONDARY ALLOWANCES

	VSP-1	VSP-2	VSP-3	VSP-3 Plus	VSP-1 B	VSP-2 S	VSP-3 G	VSP-3 Plus P
Exam	\$38	\$38	\$38	\$38	\$38	\$38	\$38	\$38
Lenses	\$50	\$50	\$50	\$70	\$50	\$50	\$50	\$70
Frame	\$50	\$65	\$65	\$80	\$130	\$130	\$130	\$130
Deductible	\$35	\$24.50	None	None	\$35	\$24.50	None	None

#### **Plan Details**

Effective July 1, 2017, MESSA added 2 new Choice Plan offerings* "VSP-3 Plus 200 CL" wVSP-3 Plus P 250 CL" and has retired their Signature Plan "VSP-A". All other plans will stay the same.

*Please refer to the Choice PRM for plan benefit information.

Plan Name	Exam Copay	Materials Copay	Elective Contact Lens Allowance	Frame Allowance	Covered Lens Enhancements	Other Lens Enhancements
VSP-1	\$10	\$25	\$65 total; see Note #1	\$65 retail/ \$26 whisi.	Rimless drilling and grooving, Pink 1 or 2 tints.	Tints other than Pink 1 or 2, photochromics, oversize blanks, blended/progress ive lenses, and all items on the VSP Signature Plan Lens Enhancements Chart.
VSP-2	\$6.50	\$18	\$90 total; see Note #1	\$65 retail/ \$26 whlsl.	For both: Rimless drilling	For all: Anti-reflective or
VSP-3	None	None	\$115 total; see Note #1	\$65 retail/ \$26 whlsl.	and mounting, all tints, photochromics, oversize blanks, blended lenses (not progressive), polarized lenses.	mirror coating, thin-lite/hi-lite, hi- index lenses, progressives, polycarbonate lenses, scratch- resistant

VSP-3 Plus	None	None	Non-Disposables: Covered in full. Disposables: The allowance is \$200 total. Deduct 20% from the balance of the U&C fees for fitting, evaluation and first three months after applying the patient's allowance. See Note #4.	\$80 retail/ \$35 whisi.	Rimless drilling and mounting, all tints, photochromics, oversize blanks, blended and progressive lenses including smart-segs, polarized lenses.	coatings, edge coating/ groove painting, faceting, UV 400 coatings, roll, and polish.
VSP-A Retired 7/1/17	\$10	None	\$65	N/A; see Note #2.	N/A; see Note #2.	N/A; see Note #2.
VSP-1 B	\$10	\$25	\$85 total; see Note #3.	\$130 retail/\$50 whlsl.	Rimless drilling and mounting, Pink 1 or 2 tints.	Tints other than Pink 1 or 2, photochromics, oversize blanks, blended/progress ive, and polarized lenses.
VSP-2 S	\$6.50	\$18	\$110 total; see Note #3.	\$130 retail/\$50 whlsl.	For both: Rimless drilling and mounting, all	For all: Anti-reflective or mirror coating,
VSP-3 G	None	None	\$135 total; see Note #3.	\$130 retail	tints, photochromics, oversize blanks, blended lenses (not progressives), polarized lenses.	thin-lite/hi-lite, hi- index lenses, progressives, polycarbonate lenses, scratch- resistant coatings, edge
VSP-3 Plus P	None	None	Non-Disposables Covered in full. Disposables limited to a Total: contact lens plan with \$250 allowance, including routine exam, contact lens services, and materials; see Note #3 & Note #4.	\$130 retail/ \$50 whisi.	Rimless drilling and mounting, all tints, photochromics, oversize blanks, blended and progressive lenses (including smart-segs), polarized lenses.	coating/ groove painting, faceting, UV 400 coatings, roll, and polish.

**Important!** Exam and material copays don't apply to contact lenses. Don't collect these from your patient or deduct them from your patient's contact lens allowance.

#### **CLIENT DETAIL NOTES**

**Note #1:** Add your U&C fees for professional services & materials, then apply your patient's allowance. Deduct 20% from any remaining balance. For disposable contacts, only deduct 20% from the first three months' supply. This replaces the standard contact lens benefit of 85% of U&C for exam, fitting, and evaluation.

**Note #2:** Patients are responsible for lenses and frames, so please give them itemized receipts. They'll submit charges to us for reimbursement. For contact lenses, charge your U&C fee, minus the allowance.

Note #3: Standard contact lens benefit of 85% of U&C for exam, fitting, and evaluation.

**Note #4:** As defined by MESSA: Disposables are daily and 1-2 week disposables. Non-disposables are conventional and planned replacement (including monthly and quarterly). When billing for 1-24 units of Planned Replacement lenses, enter "Planned Replacement" in Box 19.

Please use HCPCs-specific codes when filing VSP claims through eClaim. The Contact Lens Type drop-down list has HCPCS-specific codes and descriptions consistent with industry standards.

## **Covered Contact Lens Type Codes**

HCPCS Description	Covered*
V2500—Hard/PMMA, spherical	2 or less
V2501—Hard/PMMA, toric or prism ballast	2 or less
V2502—Hard/PMMA, bifocal	2 or less
V2503—Hard/PMMA, color vision deficiency	2 or less
V2510—Gas permeable, spherical	2 or less
V2511—Gas permeable, toric, prism ballast	2 or less
V2512—Gas permeable, bifocal	2 or less
V2513—Gas permeable, extended wear	2 or less
V2520—Soft/hydrophilic, spherical	24 or less, see Note #4
V2521—Soft/hydrophilic, toric or prism ballast	24 or less, see Note #4
V2522—Soft/hydrophilic, bifocal	24 or less, see Note #4
V2523—Soft/hydrophilic, extended wear	24 or less, see Note #4
V2530—Scleral, gas impermeable per lens	2 or less
V2531—Scleral, gas permeable	2 or less
V2599—Other	2 or less

^{*}Number of units covered, up to the maximum. Don't balance-bill patients. An allowance applies if units are over this amount.

#### Other Lens Enhancements

If your patient chooses a lens enhancement that is covered with copay, charge your U&C fee for the Starter Plan or the patient copay for all other plans.

If you offer a special promotion or discount, charge whichever is lower: Your "special" fee or 80% of U&C. If you're charging the patient your "special" fee, explain that in "Special Instructions."

## **Elective Contact Lens Allowance**

Patients can use the Elective Contact Lens allowance only to pay for new or replacement contact lenses. The allowance doesn't cover lost or damaged lenses, except at covered intervals.

**Note:** Using the Elective Contact Lens allowance makes the patient ineligible for any other service or materials for that eligibility period.

The following items aren't covered and are private transaction between you and your patient:

• Contact lens insurance

Plano sunglasses

Contact lens care kit

- Supplies
- Follow-up visits (except those included in the initial fee)

## **CENTERPOINT ENERGY**

Centerpoint Energy participants residing in the State of Texas with diabetes are covered for diabetes care, education, and wellness management through UHC. DiabetesAmerica™ is one of the providers available in the UHC network.

#### **Referral Process**

Patients with diabetes may be referred to DiabetesAmerica or other providers in the UHC network. If you are referring to Diabetes America, please fax the referral to **888.627.2443**. Patients can also call **888.877.8427** or visit **diabetesamerica.com** to schedule an appointment.

#### **Covered Services**

Through DiabetesAmerica, Centerpoint Energy members can receive \$20 off of their copay.

DiabetesAmerica provides the following covered services for diabetic patients and their dependents 18 and over:

- · physician consultations,
- diabetes education at each visit with certified diabetes educators licensed dietitians,
- diabetes-related lab services onsite,
- and online services including:
  - online appointment scheduling,
  - personalized health records,
  - DiabetesAmerica retail pharmacy with free home delivery,
  - DiabetesAmerica cares: 24/7 support by phone by DiabetesAmerica staff.

For more information, visit diabetesamerica.com.


## **CLOUD PEAK ENERGY LLC CLIENT DETAILS**

The following applies to Cloud Peak Energy Resources LLC members only.

## **ProTec Safety Eyewear**

Cloud Peak Energy Resources LLC members are eligible for safety lenses every twelve months and a frame every 24 months. Refer to the ProTec Safety Plan section for complete Safety Eyecare information and details. Patients may present an ID card with the details of their plan:





#### **ADDITIONAL PAIR ELIGIBILITY**

Additionalpair of ProTec Safety lenses are also available every 12 months and a frame every 24 months through Interim Benefits.

**Important!** The patient could be eligible for additionalpair of safety glasses through Interim Benefits, even if they're not showing availability on **eyefinity.com**. Call VSP to confirm eligibility and receive an authorization.

#### **REPAIR & REPLACEMENT**

Cloud Peak members also have an additional interim benefit that includes repair or replacement of lenses and/or frame once every 12 months for any reason (broken, lost, stolen, etc.).

**Important!** Call VSP to receive an authorization for repair or replacement.

#### COPAYS

Don't collect any copays from the patient for ProTec Safety lenses, frames, or covered lens enhancements.

#### **COVERED LENS ENHANCEMENTS**

- Progressive lenses
- Polycarbonate lenses
- Photochromic lenses
- Solid and gradient tinting
- Anti-reflective coating

# COVENTRY HEALTH CARE OF VIRGINIA, COVENTRY HEALTH CARE OF WEST VIRGINIA, COVENTRY HEALTH AND LIFE INSURANCE COMPANY


#### **Authorizations**


Authorizations for all Coventry Health Care and Coventry Health and Life Insurance Company patients are valid for 15 days only.

#### **Member ID Numbers & ID Cards**

Coventry Health Care and Coventry Health and Life Insurance Company employees do not use Social Security Numbers (SSN) for patient identification. Member ID cards show the unique 11-digit identification numbers that are issued by Coventry Health Care and Coventry Health and Life Insurance Company.

#### Sample ID cards:





## **VSP Savings Statement**

Coventry Health Care and Coventry Health and Life Insurance Company patients cannot receive the automated VSP Savings Statement.

#### **Contact Lens Services**

For NBS Comment Codes: D619, D620, D621, D622, and D624

The patient is eligible to receive a covered in full contact lens exam (fitting and evaluation) after applicable copay. Please bill your U&C fees.

For NBS Comment Code: D623

**Important!** The contact lens material code must be billed with the fitting and evaluation code to ensure payment. If materials are not dispensed at the time of the fitting and evaluation, bill the contact lens material HCPCS that the patient is being fitted for with a \$0 amount.

## Based on the type of contact lenses prescribed:

Specialty Contact Lenses 15% discount off your usual & customary fee up to an allowance of \$40, minus applicable copay. Patient is responsible for remaining balance. Please bill your U&C fees.	Non-Specialty Contact Lenses Covered-in-full contact lens exam (fitting and evaluation 15% discount off your usual and customary fee) after a \$35 copay. Please bill your U&C fees.
V2501—Hard/PMMA, toric or prism ballast	V2500—Hard/PMMA, spherical
V2502—Hard/PMMA, bifocal	V2510—Gas permeable, spherical
V2503—Hard/PMMA, color vision deficiency	V2513—Gas permeable, extended wear
V2511—Gas permeable, toric, prism ballast	V2520—Soft/hydrophilic, spherical
V2512—Gas permeable, bifocal	V2523—Soft/hydrophilic, extended wear
V2521—Soft/hydrophilic, toric or prism ballast	
V2522—Soft/hydrophilic, bifocal	
V2530—Scleral, gas impermeable per lens	
V2531—Scleral, gas permeable	
V2599—Other	

## **ELECTIVE CONTACT LENS COPAYMENT EXCEPTION CLIENTS**

## **Eligibility**

This information applies only to clients with Elective Contact Lens (ECL) copay exceptions if the following comment is indicated on the authorization within the contact lens section. These clients require subtracting the copay from the total charged, rather than the allowance.

For complete ECL information, refer to "Contact Lens Plans" in the Plans & Coverages section.

**Comment code D385:** Copay applies to ECL. Subtract copay from total of discounted fitting and evaluation and U&C material charge. Apply your patient's allowance to the remaining balance. Refer to "VSP" Manuals on VSP *Online*, ECL Copay Exception Clients page in the Client Details section.

#### **EXAMPLES**

## Remaining balance is less than Contact Lens Allowance

1. Determine the total of your fitting & evaluation and U&C material charge.
------------------------------------------------------------------------------

Your U&C fee for contact lens materials:	\$50
Add 85% of your U&C fee for fitting and evaluation:	+\$30
Total:	\$80

#### 2. Subtract the copay from this total to determine the remaining balance.

Patient's copay: -\$20

Remaining balance:	\$60
3. Subtract the contact lens allowance from this total.	
Contact lens allowance (e.g., \$105)	-\$60
Remaining balance to charge to patient:	\$0

#### Remaining balance is more than Contact Lens Allowance

## 1. Determine the total of your fitting & evaluation and U&C material charge.

Your U&C fee for contact lens materials:	+\$95
Add 85% of your U&C fee for fitting and evaluation:	+\$50
Total:	\$145

## 2. Subtract the copay from this total to determine the remaining balance.

Patient's copay:	-\$20
Remaining balance:	\$125

#### 3. Subtract the contact lens allowance from this total.

Contact lens allowance (e.g., \$105)	-\$105
Remaining balance:	\$20

Note: Our online Savings Statement won't automatically calculate copays for these

# ELECTIVE CONTACT LENS COVERED IN FULL EXCEPTION CLIENTS

This information applies only to those clients with Elective Contact Lens (ECL) covered-in-full exceptions. These clients require that an annual supply of ECL contacts be covered in full to your patient.

For complete ECL information, refer to "Contact Lens Plans" in the Plans & Coverages section.

## **Submitting the Claim**

#### **EYE EXAM**

Use your patient's exam benefit to bill for the routine exam.

## **CONTACT LENS SERVICES**

Bill the right CPT code and your U&C fees for the contact lens services.

#### **CONTACT LENS MATERIALS**

Bill the right HCPCs code(s) for provided materials. Submit your U&C fees for materials and indicate the number of units (contact lenses) dispensed.

#### **CONTACT LENS TYPE**

Based on the number of units dispensed, indicate the correct type of lenses:

- 1–2 units: Conventional or non-disposable contacts
- 3–52 units: Planned replacement, month/quarter, or 14-day disposables
- 53–106 units: 7-day disposables
- 107–361+ units: 1-day disposables

#### Reimbursement

#### **VSP PAYMENT**

We'll pay you 85% of your contact lens service fees and your U&C fees for materials up to the maximum amount for the type of contact lenses provided. We'll pay separately for a routine exam.

#### COPAY

Collect copays from your patient.

#### **BALANCE BILLING**

Don't bill your patient for the contact lens services or the annual supply of contact lenses. You must accept payment from us as payment in full for services rendered and make no additional charge to the patient for covered services.

## HEXCEL CORP CLIENTS DETAILS (UTAH EMPLOYEES ONLY)

The following applies to Hexcel ProTec Safety® Plan coverage, only for employees who reside, or purchase their ProTec materials in the state of Utah, where there is a state sales tax for durable medical equipment (DME).

## **Dispensing Fee**

The standard dispensing fee for ProTec is \$25. We have increased the dispensing fee for these Utah employees, to \$35. This increase will cover the cost of sales tax on the glasses and covered lens enhancements. Please do not collect sales tax from the employee/member for any covered ProTec materials.

## HOMETOWN HEALTH PLAN INTEGRATED PRIMARY EYECARE

Members of Hometown Health Plan's HMO and PPO are covered under VSP's Integrated Primary EyeCare Program in the Plans & Coverages section for more information.

Please contact Hometown Health's Provider Relations department at **775.982.3233** to schedule an inservice to learn more about policies and procedures, obtain information on electronic claims submittal, and check member eligibility status.

#### **Important**

Centers for Medicare & Medicaid Services (CMS) require that Hometown Health (RenownHealth) make available to all providers of healthcare services for their members its Code of Conduct and Compliance Policies. This information can be accessed at <a href="https://www.hometownhealth.com/compliance-program/policies-and-procedures/">https://www.hometownhealth.com/compliance-program/policies-and-procedures/</a> and should be reviewed annually for the latest updates.

## **Eligibility & Authorization**

For questions about eligibility, paper claims and benefits, check your patient's ID card for information and the contact phone number. Keep a copy of the ID card in your patient's file.

#### SAMPLE ID CARDS



#### **Referral Process**

Patients have direct access to any participating VSP Integrated Primary EyeCare provider. Participating providers are listed on the Hometown Health website at <a href="https://www.hometownhealth.com">www.hometownhealth.com</a>. Services that are approved will be applied to the members' medical benefit.

**Note:** Integrated Primary EyeCare patients can only be referred to another doctor or refused service if the service required is beyond the scope of your licensure.

## Reimbursement

Hometown Health handles reimbursement and pays claims daily following state and federal regulations. Reimbursement is based on your current VSP contracted rates.

## **Submitting Claims**

Please refer to the patient's ID card from Hometown Health for directions on submitting claims.

Hometown Health Plan Schedule of Covered Services - Effective January 1, 2019

## **IDAHO POWER COMPANY CLIENT DETAILS**

The following applies to Idaho Power Company members' additional pair of safety coverage.

## **Authorization**

Idaho Power patients may fill out a questionnaire about their work environments and related safety requirements before their exam. A sample Safety Requirements Questionnaire is located in the **Tools and Forms** section of the **Manuals** on **VSPOnline** on **eyefinity.com**. Keep a copy of the questionnaire or the information it contains in your patient's record.

To obtain an authorization, contact our Provider Services Support Line at 800.615.1883.

## Copay

Collect a \$20 copay from patients.

## **Materials Coverage**

#### **LENSES**

Safety lenses are available to the member only. The following lens enhancements are covered:

- Polycarbonate
- Blended
- Photochromic
- Anti-reflective
- Solid and gradient tints
- Ultraviolet (UV) coating (required)

#### **FRAME**

Permanent side shields are required for all frames and are covered, up to the frame allowance, including frame and side shields.

The patient has a retail frame allowance of \$100 (wholesale allowance of \$38). If the member chooses a frame with a cost that exceeds both the wholesale and retail allowances, deduct 20% from the retail overage. Determine the patient's cost (if any) as you do today and collect any overages from patient.

#### Lab

Order safety lenses and frames for these clients from a lab capable of producing ANSI certified safety eyewear (see the National Contract Lab List).

## L3 TECHNOLOGIES

The following client details apply to L3 Technologies members only. Please refer to Safety EyeCare Plan in the Plans and Coverages section for complete Safety EyeCare information.

## **Eligibility**

Your patient must get a signed "Safety EyeCare Authorization Form" from L3 Technologies before scheduling an appointment. The patient must also fill out our VSP's Safety Requirements Questionnaire before getting an exam. Please put both forms in the patient's file.

#### **Authorization**

**Important!** L3 Technologies employees must provide a signed Safety Eyewear Authorization Form before they can receive safety services or materials even if they are eligible for safety benefits online.

There are two ways to get authorization:

- 1. Online: Log on to eyefinity.com, select **Get Authorization & Check Eligibility**, and then select **Member Search**.
- 2. **By phone:** Call VSP at **800.615.1883**. You'll need to provide the name of the L3 Technolgies supervisor who approved the benefit to our Customer Service Representative to get an authorization.

#### COPAY

No copay to collect from patients.

## **Providing Materials**

L3 Technologies members are eligible for one safety frame and Repair benefit at a \$25 wholesale/\$65 retail frame allowance.

The following limitations and requirements apply to L3 Technologies employees:

- Safety glasses are available to the employee only.
- Rose 1 & 2 tints are covered.
- Polycarbonate lenses are preferred and are covered.
- Permanent or removable side shields are required for all frames and are covered, up to the frame allowance, including frame and side shields.
- Frames for electricians must be made from non-metallic materials.
- Progressive lenses are covered for safety eyewear only if the patient's primary pair of glasses is also dispensed with Progressives.

## **NV ENERGY CLIENT DETAILS**

The following applies to NV Energy, formerly known as Nevada Energy Inc., members' additional pair of safety coverage. NV Energy also provides VSP Signature Plan and Computer VisionCare coverage.

#### **Authorization**

NV Energy patients may fill out a questionnaire about their work environments and related safety requirements before their exam. A sample Safety Requirements Questionnaire is located in the **Tools and Forms** section of the **Manuals** on **VSPOnline** on **eyefinity.com**. Keep a copy of the questionnaire or the information it contains in your patient's record.

To obtain an authorization, contact VSP at 800.615.1883.

## Copay

Collect a \$10 copay from patients.

## **Materials Coverage**

#### **LENSES**

Safety lenses are available to the employee only.

Polycarbonate lenses are preferred and covered.

Photochromic lenses are covered.

Progressive lenses are covered.

#### FRAME

The patient has a retail frame allowance of \$90 (wholesale allowance of \$35). If the member chooses a frame with a cost that exceeds both the wholesale and retail allowances, deduct 20% from the retail overage. Determine the patient's cost (if any) as you do today and collect any overages from patient.

#### Lab

Order safety lenses and frames for these clients from a lab capable of producing ANSI certified safety eyewear (see the National Contract Lab List).

## POST-CATARACT ENHANCEMENT CLIENTS

Coverage for post cataract enhancement services is indicated by the following comment: "Patient is eligible for exam and materials after cataract surgery. Call Customer Service."

Please call VSP at **800.615.1883** for an authorization. Verify copay and coverage details on the Patient Record Report.

## **Post-Cataract Services**

Our post-cataract services are based on national Medicare guidelines. Patients can get post-surgical exams and materials covered up to the plan allowance, minus any copays. Please call VSP for an authorization for post-cataract exams and materials. Pre-certification isn't required.

This isn't a medical benefit and doesn't cover postoperative/ambulatory care. The benefit only covers a comprehensive or intermediate exam and corrective materials needed after cataract removal or the lack of an IOL.

#### **ELIGIBILITY**

Aphakic with IOL (pseudophakia): Post-surgical exam and one pair of eyeglasses or contact lenses after each cataract surgery with IOL insertion (diagnosis code Z96.1) once per lifetime per operative eye.

Aphakic without IOL: In addition to the post-surgical exam, aphakic patients who do not have an IOL (aphakia diagnosis codes H27.00 - H27.03 or Q12.3) are covered for the following lenses or combination of lenses after each cataract surgery when visually necessary:

- · Bifocal lenses in frames; or
- Lenses in frames for distance vision and lenses in frames for near vision (two pairs of glasses); or
- Conventional contact lenses for distance vision, eyeglasses for near vision to wear with contact lenses, and eyeglasses to wear when the contact lenses have been removed.

#### LENS MATERIALS

The following lens enhancements may be covered following cataract extraction when visually necessary and documented by the treating doctor:

- Tints (V2744-V2745)
- Anti-reflective coating (V2750)
- UV lenses (V2755)
- Oversize lenses (V2780)
- Follow the instructions on the Patient Record Report for covered and non-covered lens enhancements

## **FRAMES**

Only standard frames are covered (V2020). Deluxe frames (V2025) aren't covered, but your patient may pay to upgrade frames. Tell patients about price differences in advance. They must sign an "Advanced Beneficiary Notice" agreeing to pay the extra charge.

#### NON-COVERED MATERIALS

If your patient chooses materials other than those covered, the cost of those materials is a private transaction between you and your patient. We don't cover replacement frames, eyeglasses, or contact lenses. Presbyopia-correcting intraocular lenses (IOLs) are also not covered.

## PRINCIPAL FINANCIAL GROUP

Retirees: Please refer to VSP Vision Savings Pass in the Client Details section for further information.

Current employees and dependents: Please refer to VSP Choice Plan and Exam Plus Plan for further information.

## **Eligibility**

Principal identifies members by a unique nine-digit ID number referred to as a member or privacy ID. Members can find this number on principal.com or on the Principal mobile app.

## **RAYTHEON COMPANY**

The following client details apply to Raytheon Company members only. Please refer to the Patient Record Report to confirm coordination or benefits restriction applies.

## **Coordination of Benefits (COB)**

Raytheon employee vision benefits are embedded within the member's medical policy. COB is not allowed with member's health plan and is only allowed with another vision plan.

If the health plan or Medicare is primary for:

- Exam Only: Bill us as primary for materials. Do not submit a coordination of benefits for the exam.
- **Exam and Material:** Coordination of benefits is not allowed for any portion of the exam or materials.

If another vision plan is primary, enter the vision carrier's name in Box 19.

• Example: "Primary vision carrier is XXXXXXX"

## **Visually Necessary Contact Lenses**

Bill Necessary Contact Lens claims resulting from injury to the eyes or cataract surgery to the patient's medical plan.

## **VSP ProTec Safety**

**Important!** Raytheon employees are covered under the VSP ProTec Safety plan.

The following client details apply to Raytheon Company members only. Please refer to the Safety Eyecare Plan in the Plans and Coverages section for complete Safety Eyecare information for these members.

## **Eligibility**

Before scheduling an appointment, Raytheon members must get a signed "Raytheon Company ProTec Eyewear Authorization Form" from Raytheon. Although not required, Raytheon members may also present the VSP Safety Requirements Questionnaire at the time of their exam. Please put all applicable forms in the patient's file.

#### **Authorization**

**Important!** Raytheon employees must provide a signed Raytheon Company ProTec Eyewear Authorization Form before they can receive safety services or materials even if they are eligible for safety benefits online.

There are two ways to get authorization:

- Online: Log on to eyefinity.com, select **Get Authorization & Check Eligibility**, and then select **Member Search.**
- **By phone:** Call VSP at **800.615.1883**. You'll need to provide the name of the Raytheon supervisor who approved the benefit to our Customer Service Representative to get an authorization.

#### **COPAY**

**Exam** – If the member doesn't have an exam benefit under their Raytheon Company Safety Plan, check under the Raytheon Company full service plan (Group #12099251) to issue an exam authorization with a \$10 copay.

**Important!** Most Raytheon employees will have their exam benefit under the Raytheon Company full service plan #12099251 and not under the Raytheon Company Safety Plan.

Materials - No copay.

## **Providing Materials**

Under the ProTec Safety Plan, Raytheon members are eligible for a fully covered safety frame from the ProTec Eyewear® frame kit and single-vision, lined bifocal, or trifocal polycarbonate lenses. Detachable side shields and a frame case are provided with each order through the participating labs.

The following limitations and requirements apply to Raytheon members:

- Safety glasses are available to the employee only.
- Polycarbonate lenses are preferred and covered.
- Permanent or removable side shields are required for all frames and are covered for ProTec Eyewear frames.
- If permanent side shields are required, it will be noted on the member's Raytheon Company ProTec Eyewear Authorization form. Note: When billing on eyefinity.com enter "permanent side shields" in Lab Special Instructions on Invoice Services page of eClaim.
- All ProTec Safety and Repair/Replace orders must be sent to participating labs.
- Frames for electricians must be made from non-metallic materials.

#### REPAIR/REPLACE BENEFITS

Raytheon employees must provide a signed "Raytheon Company Safety Eyewear Authorization Form" before they can receive repair/replacement safety services or materials.

After using their materials benefit under their ProTec Safety plan, Raytheon members have an additional Repair/Replace benefit for their safety eyewear which covers materials.

- Raytheon members are eligible for repair/replacement if their spectacle lenses or frames are broken or damaged.
- Eligible Raytheon members covered under this additional benefit are entitled to safety eyeglass lens and safety frame repair/replacement.
- Frame repair includes temples only, front only, hinge, and miscellaneous repairs.
- The repair benefit may also include replacement of a complete frame and/or basic lens based on your professional judgment.

The following limitations and requirements apply to Raytheon members:

- For Raytheon members that supply a non-ProTec Eyewear frame to have lenses replaced, order must be sent to participating labs.
- For Raytheon members that supply a non-ProTec Eyewear frame for repair/replacement, previous safety frame must be replaced with a selected ProTec Eyewear model.
- For new frames, Raytheon members must choose one of the 30 ANSI-approved frames from the ProTec Eyewear kit or online catalog which are fully covered.

## **TELEPHONE AND DATA SYSTEMS INC. (TDS)**

TDS members can use their material benefit on a non-prescription, ready-made pair of sunglasses in place of contact lenses or prescription lenses and frames.

## **Non-Prescription Sunglasses**

Coverage is valid for any ready-made, doctor-supplied sunglasses, and can be ordered if not available at the time of visit. Sunglasses can't be sent to a lab for lenses or have additional lens enhancements added. Any modification will make the sunglasses a non-covered item.

## **Submitting Claims**

When you submit claims for non-prescription sunglasses on eClaim, indicate the order as a "frame only" order.

## THE GREENBRIER COMPANIES INC

# PROTEC SAFETY MATERIALS ONLY AND STAND ALONE SAFETY BENEFITS

# PROTECT SAFETY MATERIALS ONLY: PROTEC SAFETY FIRST PAIR BENEFIT AND ELIGIBILITY

The Greenbrier Companies Inc members have a materials only benefit lens and frame plan.

Members are eligible for a first pair, safety lenses and frame once every 12 months beginning in January. Visit **eyefinity.com** for eligibility and authorization information. Refer to the ProTec Eyecare section for complete coverage and billing details.

## PROTEC SAFETY STAND ALONE: PROTEC SAFETY FIRST PAIR BENEFIT AND ELIGIBILITY

The Greenbrier Companies Inc members have exam, lens and frame plan.

Members are eligible for a first pair exam, safety lenses and frame once every 12 months beginning in January. Visit **eyefinity.com** for eligibility and authorization information. Refer to the ProTec Eyecare section for complete coverage and billing details.

#### FRAME DETAILS:

Gunderson members may only select from the following ProTec eyewear frames: Titmus SW07 T1

Greenbrier Rail Services members may only select from the following ProTec eyewear frames: OnGuard 095, Titmus BC104A Titmus SW06 and OnGuard071P.

#### PROTEC SAFETY SECOND PAIR BENEFIT AND ELIGIBILITY

Second pair of prescription safety lenses and frame is available once every 12 months beginning in January. When visiting **eyefinity.com** for eligibility, note that the ProTec Safety second pair benefit has special handling rules. Refer to the <u>Materials Coverage</u> section.

## **Authorization**

To obtain an authorization, contact VSP at 800.615.1883 or go to VSPOnline at eyefinity.com.

The Greenbrier Companies Inc. patients may fill out a questionnaire about their work environments and related safety requirements before their exam. A sample Safety Requirements Questionnaire is located in the **Tools and Forms** section of the **Manuals** on **VSPOnline** at **eyefinity.com**. Keep a copy of the questionnaire or the information it contains in your patient's record.

## Copay

Protec Safety Materials Only: Do not collect copay from patients

Protec Safety Stand Alone: Collect \$10 copay for safety exam

## **Materials Coverage**

#### **LENSES**

Safety lenses are available to the member only.

Progressive lenses are covered.

Polycarbonate lenses are preferred and covered.

Ultraviolet (UV) coating is required and covered.

#### **F**RAME

The patient has to choose the selected ProTec Eyewear frame listed above for both first and second pair.

#### Lab

The order will automatically route to VSP**One** Columbus or VSP**One** Sacramento. You may select VSP**One** lab.

## **TUCSON ELECTRIC POWER**

The following applies to Tucson Electric Power patients only. This information is intended to explain their unique first and second pair safety glasses benefits. Refer to the ProTec Safety Plan section for complete coverage and billing details.

## **ProTec Safety First Pair Benefit and Eligibility**

Tucson Electric Power members have a materials only ProTec Safety Plan. Members are eligible for a first pair of safety lenses and frame, which can either be clear or a tinted set of prescription safety glasses, once every 30 months. Visit eyefinity.com for eligibility and authorization information.

If the member has already obtained their first pair of safety glasses, call VSP at 800.615.1883, they could be eligible for a second pair of safety glasses.

## **ProTec Safety Second Pair Benefit and Eligibility**

Second pair of prescription ProTec Safety lenses and frame may be available, once every 30 months, and can also be either clear or tinted.

The second pair benefit doesn't automatically appear on eyefinity.com; call VSP at 800.615.1883 for eligibility and authorization information.

## **Respirator Lens Inserts**

Some patients may be eligible for prescription respirator lens inserts, once every 12 months. The inserts are supplied by Tucson Electric Power and the patient will bring the inserts with them at the time of their appointment.

The respirator lens inserts benefit doesn't automatically appear on eyefinity.com, call VSP at 800.615.1883 for eligibility and authorization information.

## **Providing Materials**

The following are a listing of covered lens enhancements:

- Progressives
- Polycarbonate lenses
- Solid and gradient tints
- · Scratch resistant coating
- Ultra violet coating

## Copays

Don't collect any copays from the patient.

## **UNION BENEFITS TRUST**

Interim benefits are available within 12 months of the last exam. Exam and lenses are covered if:

- Diopter changes >= .50 diopters, or
- Axis change >= 15 degrees, or
- Prism change >= .50 diopters, or
- Visual acuity improvement: at least one line on standard eye.

See Interim Benefits in the Plans and Coverages section for more information.

# **UNITED PARCEL SERVICE (UPS)**

## **Eligibility**

Some UPS members may are eligible for hard and soft daily-wear contacts under the Special Daily Wear Contact Lens Coverage are identified by the following comment code:

- P010: SPECIAL DAILY WEAR CONTACT LENS COVERAGE

Please use HCPCS-specific codes when filing VSP claims in eClaim. The Contact Lens Type drop-down list has HCPCS-specific codes and description consistent with industry standards.

## **Daily Wear Contact Lenses (Hard and Soft)**

Contact Lens Type	Covered	Covered Codes
Soft daily wear	Yes	V2520—2 units or less
Hard daily wear	Yes	V2500—2 units or less
Other	No—See Other Contact Lenses	N/A

Two units or less of daily-wear clear contact lenses should be handled as stated in "Covered Contacts Plans" under Contact Lens Plans in the Plans and Coverages section of the **Manual**.

### **Other Contact Lenses**

All other elective contact lenses, i.e., disposable, planned replacement, extended wear, bifocal, toric, or tinted daily wear, as well as rigid, gas-permeable daily wear, are covered through the Exam And plan. Refer to the Contact Lens Plans in the Plans and Coverages section of the **Manual** for more information.

## VSP GLOBAL® CLIENT DETAILS

## Materials coverage

#### FRAME

Patients may choose a Marchon® or Altair® frame, covered up to their frame allowance, plus an additional 20% off any amount exceeding the allowance.

If another frame is selected, charge the patient 80% of your U&C fees (or 70% of your U&C fees if the frame is selected on the same day as the eye exam). Select patient-supplied frame when submitting through eClaim.

If you don't carry certain Marchon or Altair frames you can still order them for VSP employees—simply follow these steps:

- Contact Marchon or Altair directly and indicate that you need a frame sent directly to the lab for a VSP employee:
  - Marchon 800.645.1300
  - Altair 800.505.5557
- You can also order Marchon or Altair frames through eClaim on **eyefinity.com** by selecting labsupplied; and the frame will be sent to your office once completed at the lab.
- If your patient wears multi-focal lenses, contact your lab or the frame manufacturer directly to obtain a frame for proper segment height measurements.

#### **LENS**

Patients who select progressive lenses and anti-reflective (AR) coatings are covered exclusively for UNITY® progressive lenses and UNITY® AR coatings and TechSheild Blue coatings. If the patient selects another brand of progressive lenses or AR coating, charge the fee listed in the VSP Signature Plan Patient Lens Enhancements Chart or your U&C, whichever is lower.

**Important!** Although the UNITY Performance Optics portfolio also includes single vision and computer vision lenses, these may not be fully covered. Please review the Dispensing and Patient Lens Enhancements section and charge the patient as you would any other VSP Signature Plan® patient.

# VULCAN MATERIALS CLIENT DETAILS (ALABAMA EMPLOYEES ONLY)

The following applies to Vulcan Materials ProTec Safety Plan coverage, only for employees who reside, or purchase their ProTec materials, in the state of **Alabama**, where there is a state sales tax for durable medical equipment (DME).

## **Dispensing Fee**

The standard dispensing fee for ProTec is \$25. We have increased the dispensing fee for these Alabama employees only to \$45. This increase will cover the cost of sales tax on the glasses and covered lens enhancements. Please do not collect sales tax from the employee/member for any covered ProTec materials.

## **POLICIES**

## **BUSINESS CONTINUITY PLAN**

We've established emergency recovery plans that'll go into effect immediately in the unlikely event our corporate office experiences a major disaster, such as a flood or earthquake. Follow the guidelines below in the event of a disaster.

## **Affected Support Services**

Major disasters could impact these authorization support systems:

- Electronic claim submission system
- Interactive Voice Response (IVR) system

## **Procedures to Follow During a Major Disaster**

Please follow these guidelines if a disaster impacts our corporate office:

- Call VSP at 800.615.1883 and follow the recorded instructions. We'll update them as needed.
- For procedural questions, check the appropriate section in this manual.
- Modified Authorizations—If the greeting instructs you to give "modified authorizations," please follow this procedure:
  - 1. Provide exam services to your patient. Explain that VSP's experiencing a business interruption and you can't obtain an authorization for services. Tell your patient that, unless you receive full authorization, they may have out-of-pocket expenses that you can't confirm until later.
  - 2. Have your patient sign a Patient Responsibility Statement. You can find an electronic copy under the Patient Education area in the Administration section on VSPOnline at eyefinity.com. Collect deductibles (if known).
  - 3. Complete your claim form, except for the "Authorization Number" field. We'll assign an authorization number when we process your claim. Please include all client information to help us process your claim. You'll get confirmation of patient deductibles on your future Explanation of Payment. Material services need standard authorization. They can't be billed on a modified authorization. Patients can pick out what they want, but don't order them until you can check eligibility. Before ordering, tell your patients about any out-of-pocket expenses they might have once you confirm coverage.

**Note:** To get authorizations during our recovery phase, please use the electronic claim submission system when it becomes available for you to get authorizations.

## COMPLAINTS AND GRIEVANCES

While VSP makes every attempt to resolve patient concerns quickly and to the patient's satisfaction, each VSP network doctor is responsible for ensuring office staff is aware of the VSP complaint process and provides a copy of the VSP Member Complaint/Grievance Form to patients when they ask. The Member Complaint/Grievance Form is available in English, Spanish, and Chinese, and can be found in the **Patient Education** area **Administration – Form Library** section on **VSPOnline** at **eyefinity.com**.

**NOTE:** For California residents see Complaints and Grievances under Patients' Rights and Responsibilities.

The objective of our Quality Assurance (QA) program is to make sure our doctors comply with our patient-care standards. These standards reflect requirements set by state and federal regulations and several entities, including government agencies (e.g., Centers for Medicare and Medicaid Services), medical/employer groups, and accreditation agencies (e.g., the National Committee for Quality Assurance).

Our QA program includes a clinical review of potential quality-of-care grievances. We require you to give a written explanation and relevant documentation if potential quality-of-care concerns are identified. A VSP clinical reviewer evaluates the complaint and informs you of the outcome by mail.

QA evaluates all potential quality-of-care complaints/grievances for individual doctor trends. Our reviewer can use information from past complaints during the review. The frequency and outcome of previous quality of care complaints/grievances may lead to improvement action up to and including termination from the VSP network.

#### **Patient Satisfaction**

We mail patient satisfaction surveys monthly or quarterly to a random sample of our patients who've seen VSP doctors. Most returned surveys reveal our patients are completely satisfied with services. But when one of our patients expresses a concern or complaint, we refer that to the appropriate department for review and resolution, following our policies and procedures described above.

## CREDENTIALING AND RECREDENTIALING

## **Program Overview**

VSP credentials its Network Providers in accordance with the standards and guidelines of the National Committee for Quality Assurance (NCQA), and other accrediting or regulatory agencies, as appropriate. The doctor network consists of Optometrists, Ophthalmologists and Doctors of Osteopathy and each is required to be an active participant in the Medicare program.

#### **CONFIDENTIALITY**

VSP maintains confidentiality of all information obtained for the purposes of credentialing and recredentialing VSP doctors. Only staff in Network Development, the Credentialing Committee and delegated entity(ies) have access to this confidential doctor information. VSP does not disclose confidential doctor information to any person or entity except with the written permission of the doctor or as otherwise permitted, required by contract or State and/or Federal law.

#### **DELEGATION OF PRIMARY SOURCE VERIFICATION**

VSP delegates the administrative activities of its credentialing to Aperture, Inc. an NCQA certified Credentialing Verification Organization (CVO).

In accordance with NCQA standards, Aperture verifies the presence and timelines of the following:

- Timeliness of current attestation
- All active state licenses
- Board certification of MDs and DOs
- Education and training
- DEA license as required by applicable State regulation
- CDS, if applicable
- Current individual doctor malpractice insurance coverage
- Malpractice claims history and/or sanctions
- Medicare/Medicaid sanctions via National Practitioner Database, (NPDB), Office of the Inspector General (OIG) and System for Award Management (SAM)
- State Medicaid enrollment including State Agency suspension, exclusions and terminations list, if applicable
- · Hospital privileges loss or limitation of privileges
- Work history for initial applications only—application or curriculum vitae
- Medicare opt out
- Query the SSA Master Death
- National Plan and Provider Enumeration System (NPPES) NPI number
- Office of Foreign Asset Control (OFAC)

#### **APPLICATION**

All applicant and existing doctors must complete and attest to the accuracy of their CAQH information and consent to the inspection of records and documents pertinent to the credentialing and recredentialing processes.

Doctors must complete the CAQH application, or State-mandated application, that includes a current and signed attestation of the following:

Physical and mental status

- Lack of impairment due to chemical dependency/substance abuse
- History of loss of license and/or felony convictions
- · History of loss or limitation of privileges or disciplinary activity
- Current malpractice insurance coverage
- The correctness and completeness of the application

#### **DOCTOR RIGHTS REGARDING APPLICATION**

Doctors have the right to request the status of their credentialing and recredentialing application. The doctor's rights and VSP contact information is included in the application packet. The doctor can request, in writing, to review and correct information obtained from outside sources for the purposes of initial credentialing and recredentialing.

#### **DOCTOR NOTIFICATION OF INFORMATION DISCREPANCY**

If the information submitted by the doctor varies substantially from the primary source verification and/or VSP network requirements, VSP or Aperture will make multiple contacts to inform the doctor via mail, facsimile, or phone call. Failure to correct the information may result in a denial and/or termination from the VSP network.

#### **DOCTOR FAILURE TO DISCLOSE ADVERSE INFORMATION**

VSP applicant and existing doctors must provide complete and accurate information. If the doctor fails to disclose adverse actions, Aperture will make multiple contacts with the doctor electronically, by facsimile.

#### **Non-Discrimination**

The Credentialing Committee members sign a non-discrimination agreement that remains in effect during their term as a Committee member. The statement attests that all decisions made by the committee are based on the doctor's credentials and VSP network participation criteria and not the doctor's age, gender, sexual orientation, race, ethnic/national identity, specialization or special services the doctor may provide.

#### CREDENTIALING AND RECREDENTIALING TIMEFRAMES

The credentialing and recredentialing process follows these timeframes:

- All source verification occurs within 180 calendar days of doctor signature date and Credentialing Committee date.
- Aperture notifies the applicant doctor electronically, by facsimile or by certified mail, return receipt requested within 30 calendar days of receipt if application is incomplete.
- VSP notifies applicant doctors of Credentialing Committee approval and all doctors of Credentialing Committee denial within 10 business days of Committee decision.
- Recredentialing of doctors occurs with thirty-six (36) months of prior credentialing date in accordance with state and federal requirements and NCQA guidelines.

**Note:** Timeframes are adjusted to meet State specific requirements. Verification concludes when the Credentialing Committee reaches the decision to approve or deny.

#### ADDITIONAL VSP NETWORK PARTICIPATION REQUIREMENTS

- All VSP services must be provided by a network doctor at a qualified office location. Each office location and doctor connected to the applicant doctor must be credentialed by VSP and meet network participation criteria.
- Each practice must have internet access to submit claims electronically and provide a valid e-mail address to receive communications from VSP.
- Each practice must be able to receive claim payment under one Tax Identification Number, electronically, via direct deposit.

## INSURANCE, LICENSURE AND CERTIFICATION

## **Insurance Requirement**

Our network doctors must maintain malpractice insurance coverage, in individual or group coverage, in an amount of not less than \$1,000,000 per occurrence and \$3,000,000 annual aggregate. However, if a doctor participates in an active state patient compensation fund or excess liability program and meets that particular state's fund/program requirements, that doctor will be exempt from maintaining VSP's malpractice insurance coverage requirements. Doctors must notify us within 10 days of any lapse in professional or general liability insurance coverage and indemnify us against damage or claims stemming from a lack of insurance coverage. Insurance verification is done during the credentialing and recredentialing processes.

## **Licensure and Certification**

Our network doctors must be licensed and in good standing as optometrists or ophthalmologists in the state(s) where they practice. We verify state licenses, state-controlled substance licenses (CDS) and federally controlled substance certificates (DEA) during the credentialing and recredentialing processes.

## THERAPEUTIC PHARMACEUTICAL AGENTS (TPA) CERTIFICATION: OPTOMETRISTS

Optometrists must be fully licensed and TPA certified.

#### **BOARD CERTIFICATION: OPHTHALMOLOGISTS**

All ophthalmologists must be board-certified by either the American Board of Ophthalmology (ABO), or the American Osteopathic Board of Ophthalmology and Otorhinolaryngology Certificate of Specialization (AOBOO).

A certificate from the American Osteopathic Colleges of Ophthalmology and Otolaryngology-Head and Neck Surgery isn't acceptable.

#### U.S. Drug Enforcement Administration Requirements

Ophthalmologists must maintain current authorization to prescribe medication following federal DEA and state requirements in each state where they see patients. In some states, optometrists must have current DEA licenses to get or maintain TPA certification and prescribe medicine to the fullest extent of that certification.

Some of our clients require optometrists to have DEA certificates. We support any such requirement.

### **Medicare**

Medicare participation is required of all VSP network doctors in order to comply with the implementation of the Centers for Medicare and Medicaid Services' (CMS) Medicare Advantage program. VSP doctors are required to provide evidence of participation at initial and re-credentialing.

## MEDICAID & MEDICARE COMPLIANCE

# Employing or Contracting with Excluded Individuals or Entities is Prohibited

Your agreement with VSP requires you to comply with all applicable requirements under state and federal laws and regulations. According to the U.S. Department of Health and Human Services, applicable requirements include the following:

You are responsible for ensuring that you do not employ or contract with excluded individuals or entities, whether in a physician practice, a clinic, or in any capacity or setting in which Federal health care programs may reimburse for the items or services furnished by those employees or contractors. This responsibility requires screening all current and prospective employees and contractors against OIG's List of Excluded Individuals and Entities. This online database can be accessed from OIG's Exclusion Web site. If you employ or contract with an excluded individual or entity and Federal health care program payment is made for items or services that person or entity furnishes, whether directly or indirectly, you may be subject to a civil monetary penalty and/or an obligation to repay any amounts attributable to the services of the excluded individual or entity.

For more information, see OIG's exclusion Web site available at http://oig.hhs.gov/fraud/exclusions.asp.

## **Recovery of Claims Overpayment**

VSP regularly monitors provider participation for Medicaid/Medicare. If a provider received payment from VSP during a time period when they were ineligible to participate in Medicaid/Medicare, VSP is required to recoup payment under Title XIX of the Social Security Act in accordance with 42, CFR, 438.608(d). This provision does not apply to any amount of recovery to be retained under False Claims Act cases or through other investigations.

# MEDICARE ADVANTAGE CONTRACT PROVISIONS TO THE NETWORK DOCTOR AGREEMENT

The Centers for Medicare and Medicaid Services (hereinafter "CMS") requires that specific terms and conditions be incorporated into the Agreement between a Medicare Advantage Organization, a First Tier Downstream or Related Entity to comply with the Medicare laws, regulations, and CMS instructions, including; and

Except as provided herein, all other provisions of the Agreement between Vision Service Plan ("VSP") and Network Doctor not inconsistent herein shall remain in full force and effect.

#### **DEFINITIONS:**

**Centers for Medicare and Medicaid Services** ("CMS"): the agency within the Department of Health and Human Services that administers the Medicare program.

**Downstream Entity**: any party that enters into a written arrangement, acceptable to CMS, with persons or entities involved with the MA benefit, below the level of the arrangement between an MA organization (or applicant) and a first-tier entity. These written arrangements continue down to the level of the Network Provider of both health and administrative services.

**First Tier Entity**: any party that enters into a written arrangement, acceptable to CMS, with an MA organization or applicant to provide administrative services or health care services for a Medicare eligible individual under the MA program.

**Medicare Advantage Plan** ("MA"): an alternative to the traditional Medicare program in which private plans run by health insurance companies provide health care benefits that eligible beneficiaries would otherwise receive directly from the Medicare program.

**Medicare Advantage Organization** ("MA organization"): a public or private entity organized and licensed by a State as a risk-bearing entity (with the exception of provider-sponsored organizations receiving waivers) that is certified by CMS as meeting the MA contract requirements.

**Provider**: (1) any individual who is engaged in the delivery of health care services in a State and is licensed or certified by the State to engage in that activity in the State; and (2) any entity that is engaged in the delivery of health care services in a State and is licensed or certified to deliver those services if such licensing or certification is required by State law or regulation.

**Related entity**: any entity that is related to the MA organization by common ownership or control and (1) performs some of the MA organization's management functions under contract or delegation; (2) furnishes services to Medicare enrollees under an oral or written agreement; or (3) leases real property or sells materials to the MA organization at a cost of more than \$2,500 during a contract period.

VSP and Network Doctor agree to the following:

- 1. Network Doctor agrees that Health and Human Services ("HHS"), the Comptroller General, or their designees have the right to audit, evaluate, and inspect any pertinent information for any particular contract period, including, but not limited to, any books, contracts, computer or other electronic systems (including medical records and documentation of the first tier, downstream, and entities related to CMS' contract with a Medicare Advantage Organization, ("MA") through 10 years from the final date of the final contract period of the contract entered into between VSP and the MA organization or from the date of completion of any audit, whichever is later. [42 C.F.R. §§ 422.504(i)(2)(i) and (ii)]
  - HHS, the Comptroller General, or their designees have the right to audit, evaluate, collect, and inspect any records under paragraph 1 of this contract provision directly from any first tier, downstream, or related entity. For records subject to review under paragraph 1, except in exceptional circumstances, CMS will provide notification to the MA organization that a direct request for information has been initiated. [42 C.F.R. §§422.504(i)(2)(ii) and (iii)]
- 2. Network Doctor will comply with the confidentiality and enrollee record accuracy requirements, including: (1) abiding by all Federal and State laws regarding confidentiality and disclosure of medical records, or other health and enrollment information, (2) ensuring that medical information is released only in accordance with applicable Federal or State law, or pursuant to court orders or subpoenas, (3) maintaining the records and information in an accurate and timely manner, and (4) ensuring timely access by enrollees to the records and information that pertain to them. [42 C.F.R. §§ 422.504(a)(13) and 422.118]
- 3. Enrollees will not be held liable for payment of any fees that are the legal obligation of VSP or the MA organization. [42 C.F.R. §§ 422.504(i)(3)(i) and 422.504(g)(1)(i)]
- 4. For all enrollees eligible for both Medicare and Medicaid, enrollees will not be held liable for cost sharing when VSP or the State is responsible for paying such amounts. Providers will be informed of Medicare and Medicaid benefits and rules for enrollees eligible for Medicare and Medicaid. The Network Doctor may not impose cost-sharing that exceeds the amount of cost-sharing that would be permitted with respect to the individual under title XIX, Medicaid, if the individual were not enrolled in such a plan. Providers will: (1) accept VSP payment as payment in full, or (2) bill the appropriate State source. [42 C.F.R. §§ 422.504(i)(3)(i) and 422.504(q)(1)(i)]
- 5. Any services or other activity performed in accordance with a contract or written agreement by VSP or the Network Doctor are consistent and comply with the MA organization's contractual obligations. [42 C.F.R. § 422.504(i)(3)(iii)]
- 6. Contracts or other written agreements between VSP the MA organization and providers must contain a prompt payment provision, the terms of which are developed and agreed to by the contracting parties. VSP is obligated to pay contracted providers under the terms of the contract between MA Organization/VSP and Network Doctor. [42 C.F.R. §§ 422.520(b)(1) and (2)]
- 7. Network Doctor and any related entity, contractor or subcontractor will comply with all applicable Medicare laws, regulations, and CMS instructions. [42 C.F.R. §§ 422.504(i)(4)(v)]
- 8. If any of the MA Organization's activities or responsibilities under its contract with CMS are delegated to VSP as a first tier, downstream, and related entity:

- (i) The MA Organization reserves the right to revoke the delegation activities and reporting requirements or to specify other remedies in instances where CMS or the MA Organization determines that such parties have not performed satisfactorily.
- (ii) The MA Organization will monitor the performance of the parties on an ongoing basis.
- (iii) The credentials of medical professionals affiliated with the party or parties will be either reviewed by the MA Organization or the credentialing process will be reviewed and approved by the MA Organization and the MA Organization must audit the credentialing process on an ongoing basis.
- (iv) If the MA organization delegates the selection of providers, the MA organization retains the right to approve, suspend, or terminate any such arrangement. [42 C.F.R. §§ 422.504(i)(4)(5)]

In the event that VSP, CMS, and/or MA determine that Network Doctor's performance under this MA Contract provision is not satisfactory, VSP, CMS, and/or MA may revoke Network Doctor's participation in the MA Program.

Except as provided in this Contract provision, all other provisions of the Agreement between Network Doctor and VSP not inconsistent with this Contract provision shall remain in full force and effect. This Contract provision shall remain in force as a separate but integral addition to the Agreement to ensure compliance with required CMS provisions, and shall continue concurrently with the term of the Agreement.

## PERSONS ELIGIBLE FOR MEDICARE AND MEDICAID

Pursuant to the Affordable Care Act, the Centers for Medicare & Medicaid Services (CMS) implemented a national duals demonstration program for people dually eligible for Medicare and Medicaid to test new service delivery and payment models. The program may be called MMP or Duals.

The MMP/Duals are implemented through private health plans contracting with CMS and the applicable state Medicaid agency. Agreements with providers and other third parties who contract with health plans (directly or indirectly) must comply with applicable VSP/MMP contract requirements.

VSP and Network Doctor agree to comply with the following requirements:

To agree that cost sharing for Dual-Eligible Members is limited to the Medicaid cost sharing limits; and that for those dual-eligible Members the Network Doctor will accept VSP, and/or MMP payment as payment-infull or will separately bill the appropriate state source for any amounts above the Medicaid cost sharing.

## **OFFICE STANDARDS**

## **VSP Network Participation Requirements**

- 1. Submit all eligible VSP claims through VSP's electronic claim submission system.
- 2. Use VSP contracted laboratories, as required based upon a patient's VSP plan type (except, this shall not apply to doctors who practice in states with laws that specifically prohibit a health plan such as VSP from requiring the provision of such services).
- 3. Provide and have, or be employed by another VSP doctor, who has majority ownership and complete control of on-site dispensing services program.
- 4. Owner doctors must provide routine vision care services a minimum of eight (8) hours per week in a combination of no more than two offices. Each office location must be staffed and open at least 16 hours per week. We do not have hour requirements for employee doctors.
- 5. Maintain and display a minimum inventory of 200 frames from approved frame manufacturers, including a minimum of 100 frames that fall within the average VSP frame allowance of \$150.
- 6. Provide contact lens care to VSP patients.
- 7. Provide 24-hour access to VSP patients, as well as have 24-hour access to instrumentation and materials. The 24-hour access to patients must include one or more of the following options:
  - (a) answering service,
  - (b) on-call service,
  - (c) pager/mobile phone or
  - (d) answering machine message providing the patient with instructions on how and where to obtain services from a VSP doctor, and instructions on what to do in case of a medical emergency.
  - All of these options must allow a patient to leave a message for a returned call back. All messages are required to be returned by a doctor, or qualified office personnel within one hour.
- 8. Provide service to patients who have the VSP Choice Plan (except, that this shall not apply to doctors who practice in states with laws that specifically prohibit a health plan such as VSP from requiring the provision of such services).
- 9. VSP's primary method of communication is e-mail. At least one network doctor's valid e-mail address is required for each Qualified Office Location. It is the network doctor's responsibility to maintain an up-to-date e-mail address to ensure receipt of important updates and critical information from VSP.

## **General Office Standards**

- 1. Provide access to a clean, properly working restroom, and have a sink with hot and cold running water available in or near the exam room.
- 2. Provide access to public transportation.
- 3. Provide access for handicapped patients, including doors wide enough for wheelchairs (minimum 32 inches), restrooms with handrails, and a handicapped parking space. The facility or office must be free of barriers that may prevent a handicapped/disabled person from receiving eye care services.
- 4. Provide a reception area with adequate lighting and office furnishings that are clean and in a good state of repair.
- 5. Maintain a pet-free environment, except as required by law.
- 6. Meet applicable local health and safety codes, including fire hazards, electrical wiring, and office floors that are clean and free of any hazardous obstacles.
- 7. Have convenient access to records of all patients seen within the last three years.
- 8. Maintain medical records and member information in a confidential, secured location not accessible to the public.
- 9. Maintain all VSP patient records and information according to the state law.
- 10. Efficiently process incoming telephone calls during business hours. A patient should be able to reach the doctor's office by phone within 30 seconds on the first attempt.

- 11. Efficiently process incoming telephone calls after business hours. A patient should be able to leave a message with an answering service within 45 seconds.
- 12. Make every effort to see the patient at his/her scheduled appointment time. The patient's waiting time should not exceed 30 minutes from that time.
- 13. Make appointment for services available depending on the patient's condition as follows:

**Routine Preventive Care:** Non-symptomatic, routine preventive eye exam within 30 calendar days. (**Note**: No authorization from VSP is required to refer patients to other VSP network doctors).

**Medical Care:** Routine eyecare within seven days.

**Urgent Care:** If call is received during office hours, and the doctor determines the need of the member to be urgent, member should be seen within 24 hours.

**Emergency Care:** When emergency treatment is necessary (as determined by the VSP doctor to be serious or life threatening), the patient is to be directed to the most appropriate emergency facility.

**Unscheduled Appointments:** Evaluated (triaged) by a doctor to determine the severity of the condition and disposition of the patient. Patients who need to be seen immediately are to be accommodated.

**Specialty Referral:** Within 14 calendar days from the time the primary care provider requests the referral.

If one of your patients is unable to obtain a timely referral, either you or your patient may call VSP or the Department of Managed Health Care Help Center at **1-888-HMO-2219** to obtain help.

- 14. Have online access to Manuals located on VSPOnline at eyefinity.com.
- 15. Have VSP complaint/grievance policy and patient resolution forms available to patients upon request.

## **Clinical Office Standards**

- 1. Have the minimum instrumentation necessary to provide routine and therapeutic services at the comprehensive level.
- 2. Maintain diagnostic and/or therapeutic pharmaceutical agents and an inventory of supporting contact lens solutions and care products that are not outdated or expired.
- 3. Keep all equipment and instruments in proper working order, including (but not limited to):

Biomicroscope (Slit Lamp)	Threshold Visual Fields Device, or Visual Field Testing Device (Minimum of a Tangent Screen)
Foreign Body Removal Instruments	Blood Pressure Measuring Device
Keratometer	Gonioprism
Lensometer	Lacrimal Dilators, Irrigators, Punctal Plugs
Phoropter	Ophthalmoscope
Tonometer	Volk or Hruby Type Lens

- 4. Maintain hygienically clean instruments and testing devices.
- 5. Keep antiseptic solutions, such as alcohol, on hand for cleaning faceguards and other areas of instrumentation that come into contact with patients.
- 6. Maintain good personal hygiene and professional demeanor.
- 7. Have diagnostic contact lenses available. These can't be expired.
- 8. Maintain contact lens wear and care instructional materials. Use an approved method of disinfecting diagnostic contact lenses.

## Office Standards for Infection Control and Safety

Infection control measures are to be used for decreasing the risk of transmission of microorganisms in patient care settings. VSP has adopted the recommendations/guidelines of the Centers for Disease Control (CDC) and the Association for Practitioners in Infection Control (APIC) as part of its provider office standards. A fundamental component of infection control is the concept of Universal Precautions, which involve the use of protective methods when taking care of patients.

The following measures make up the fundamentals of infection control:

## **Hand washing and Gloving**

Wash hands promptly and thoroughly between patient contacts and after contact with blood, body fluids, secretions, excretions, and equipment or articles used in the patient exam/care setting is one of the most effective measures to reduce the risk of transmitting organisms from one person to another, or from one site to another. Hand washing facilities is defined by OSHA as an adequate supply of clean (potable) running water, soap and single use towels (paper towels, roller towels, or hot air hand dryer acceptable).

Gloves are to be worn when appropriate, to provide barrier protection for the patient and doctor, and to reduce opportunities for the transmission of microorganisms between patients, doctors, and other office personnel. The failure to change gloves between patient contacts is an infection control hazard.

Wearing gloves does not replace the need for hand washing; hands should be washed immediately or as soon as feasible, after removal of gloves or other protective equipment.

## Cleaning, Disinfection and Sterilization of Patient Care Equipment

Disinfect all instrument surfaces that come into contact with patients by using standard methods such as the recommendations of the CDC (www.cdc.gov) and the APIC (www.apic.org).

## **Contact Lens Disinfection**

Use an approved method of disinfecting diagnostic gas permeable contact lenses. Heating at 70 to 80 degrees centigrade for 10 minutes is also an acceptable method of disinfection. Soft trial contact lenses should be disinfected with hydrogen peroxide.

## **Infectious Waste Disposal**

All infectious waste must be placed in appropriately labeled containers (a lined wastebasket with a lid or a sharps container where appropriate) and disposed of according to Federal, state, and local regulations. Infectious waste includes, but is not limited to:

- disposable gloves and gowns
- all sharp disposable instruments
- products used in patient care (e.g., tissue, gauze, etc.)

# Occupational Safety and Health Administration (OSHA) Blood Borne Pathogens Standard

Most optometry offices will not be exposed to blood borne pathogens; however, a copy of the OSHA Exposure to Blood Borne Pathogen Standard (29 CFR 1910.1030) can be obtained from the OSHA Publications Office, 200 Constitution Avenue, N.W., Washington, DC 20210, or at the Web site of the Labor Department's Occupational Safety and Health Administration (www.osha-slc.gov).

#### **Instrument Maintenance**

Instruments should be calibrated and maintained according to the manufacturers' directions. Keep a log of calibration, cleaning, and maintenance for each instrument.

#### Facility Safety

The office should be safe and accessible for all patients. Safety considerations include ensuring that all areas are free from physical hazards. Minimum standards include proper equipment and patient care material storage, clearly defined exit signs, and clear exit areas. The office is required to have an operational smoke detector and a fire extinguisher. Proper lighting in and around the office, including stairways and parking lots, is also an important safety consideration.

Offices are required to meet the Americans with Disabilities Act Accessibility Guidelines (ADAAG), which are available from the Department of Justice at **800.USA.ABLE**, or from the Access Board's Web site (www.access-board.gov).

# PROVIDER DISPUTE RESOLUTION PROCEDURE



# VISION SERVICE PLAN PROVIDER DISPUTE RESOLUTION PROCEDURE

#### I. OVERVIEW AND PURPOSE

#### Introduction

Vision Service Plan, a California not-for-profit corporation ("VSP"), is committed to providing high quality health care to its enrollees through VSP's network of contracted providers. As part of this commitment, VSP maintains a fast, fair and cost-effective dispute resolution mechanism that providers may use to resolve billing, payment, or contract disputes. This Dispute Resolution Procedure ("DRP") is available to both contracted and non-contracted providers for Quality Management disputes, Fraud and Abuse Claim disputes and Contract disputes. The separate policies for resolution of these different types of provider disputes are explained below. For all intents and purposes, the term "Providers" encompasses only those optometrists and/or ophthalmologists licensed to practice optometry in their respective state.

#### **Claims Payment Dispute**

Usual, customary and day-to-day claim payment disputes ("Claim Payment Dispute" or "CPD") arise when a Provider contests or denies a claim payment reimbursement, makes an appeal, or requests reconsideration of a claim or group of claims if those claim(s) have been denied, adjusted or contested. CPD's are not handled pursuant to this DRP. The CPD dispute will be processed pursuant to the requirements of Title 28, California Code of Regulations 1300.71.38 ("CCR 1300.71.38"). CPD's are managed under Claim Appeals in the Eligibility and Authorization Section of the VSP Provider Reference Manual ("PRM"), found online at eyefinity.com. Any CPD shall be handled and resolved by VSP without charge to the Provider. There is no right to appeal a CPD determination under this DRP, or by a challenge in court.

#### **Dispute Resolution Procedure Overview**

This **DRP**, is the process established to provide VSP and Providers with a fair and cost-effective process for the final determination of Fraud and Abuse Claim Disputes, Contract Disputes and Quality Management Disputes between VSP and any Provider. Such disputes shall be decided using this DRP, as may be modified from time to time and, accordingly, could be finally decided by an Arbitrator, and not any federal, state, or local court or agency. The DRP is not intended to waive any rights or claims afforded either party with the California Department of Managed Healthcare ("**DMHC**").

#### **Fraud and Abuse Claim Disputes**

The FBI has identified healthcare billing fraud as the fastest growing white-collar crime in America. Accordingly, California and many other states require licensed health plans, like VSP, to establish and maintain an active anti-fraud and abuse program. VSP's anti-fraud and abuse program operates largely through the Special Investigative Unit (SIU), which coordinates, investigates and assesses the appropriate course of action for incidents involving fraud and abuse. SIU investigations are done in conjunction with VSP's Director of Optometry, Medical Director, the Office of the General Counsel, and appropriate internal business partners. VSP seeks recovery of all damages and penalties permitted by law in any Fraud and Abuse Claim.

A fraud claim is one where a Provider knowingly makes or causes to be made a false or fraudulent claim for payment of a health care benefit ("**Fraud**"). An abuse claim is one where the Provider, through inadvertence or neglect, causes to be made a false claim without knowingly or intentionally misrepresenting facts but nonetheless obtains payment for health care services when payment was not in conformity with VSP's policies ("**Abuse**"). (collectively, "**Fraud and Abuse Claim**" or "**FAC**"). A FAC may originate from third-party reports, hotline reports, or data analysis. SIU investigations of a FAC may include an announced or unannounced Provider audit.

When VSP notifies a Provider that VSP has determined the Provider has submitted one or more Fraud and Abuse Claims, and the Provider disputes VSP's determination, the Provider must submit the dispute through VSP's DRP process. FAC disputes may lead to termination from VSP's network of contracted Providers.

#### **Contract Disputes**

Contract disputes between a contracted Provider and VSP concern disputes related to the interpretation, application, intent, termination and breach of the Network Doctor Agreement ("NDA"). VSP and contracted Providers must first submit a contract dispute through this DRP prior to filing a Demand for Arbitration. Unless otherwise stated in the Provider's NDA, exhaustion of the Provider Dispute Resolution/Written Submission process ("PDR") below is a prerequisite to pursuing binding arbitration. Contract disputes may lead to termination from VSP's network of contracted Providers.

## **Quality Management Disputes**

VSP maintains a quality management program that ensures Providers comply with their respective NDA and VSP's patient-care policies and procedures ("QM Program"). The QM Program is based on health care industry standards set by the American Medical Association ("AMA"), National Committee of Quality Assurance ("NCQA") and other state and federal guidelines. VSP's QM Program includes clinical peer review of patient medical records and quality of care grievances. Providers failing to meet the QM Program requirements are subject to corrective action up to and including termination from VSP's network of contracted Providers.

Providers receiving corrective action notifications and who dispute VSP's Quality Management findings, must submit the dispute through this DRP process. Unless otherwise stated in the Provider's NDA, exhaustion of the PDR process below is a prerequisite to pursuing binding arbitration.

Generally, such Quality Management disputes will address issues such as: Provider malpractice, professional misconduct, negative finding from a quality assurance medical record review or other peer review proceedings, audit disputes that result from negligent or mistaken billing or that are otherwise not in conformity with VSP's Policies, and criminal and civil wrongs committed by a Provider based on patient complaints or obtained from reporting from the National Practitioner Data Bank ("NPDB"), state/federal agencies and other third-party complaints ("QM Disputes").

#### **Confidentiality**

All facts, records, data and information used, acquired or exchanged in preparation for, submission, and hearings hereunder ("Materials") shall be used and maintained in strict confidence and shall not be disclosed to any third party. The Materials shall only be used by the parties to the extent necessary to carry out the purposes of the DRP. The Materials may be subject to subpoena or discovery as may be required by law. The confidentiality of the Materials shall survive the final actions, decisions, awards and any modification or termination of the NDA or DRP. The DRP is a proprietary document belonging solely to VSP. In no event shall the DRP be shared, distributed or published to any third party or filed in court without the prior written consent of VSP or appropriate court protective order. Silence in response to any request to disclose shall not be deemed as consent to any disclosure.

#### **Dispute Resolution Costs**

The Provider is not responsible for any administrative costs associated with either Provider Dispute Resolution or the Peer Review Process as more fully set forth below. Each party is responsible for their respective attorneys' fees and costs, if any, in all Provider Dispute Resolution and Peer Review proceedings.

### II. PROVIDER DISPUTE RESOLUTION ("PDR")/Written Submission

### Notice of Adverse Action / Right to Contest or Deny

If VSP intends to take adverse action against a Provider as provided above, VSP will send an Adverse Action Notice ("Notice") to the Provider. The Notice shall contain the following information:

- The action(s) or proposed action(s) that VSP intends to take against the Provider (e.g. restitution, probation, termination, etc.);
- A summary of the factual basis for the action(s) to be taken;
- That a Provider can dispute the Notice with instructions on how to commence dispute resolution;
- In Fraud and Abuse matters, where an audit was conducted pursuant to Health and Safety Code sections 1371, 1348 and other relevant statutes and regulations, a spreadsheet summary of the audit that identifies the claim number, name of the patient, the date of service and a clear explanation of the basis upon which VSP believes that the amount paid on the claim is in excess of the amount due, including interest and penalties on the claim. In addition, the Notice shall include the information required by Health and Safety Code section 1371, subdivision (b)(2) and any other information required by the associated regulations.

If VSP intends to terminate a Provider by removing them from the network and/or terminating their ability to submit claims, the Provider may remain on the VSP doctor network ("Network") and/or submit claims until a written determination of the dispute is made, as more fully set forth below. However, VSP, in its sole and absolute discretion, may terminate the Provider from the network and/or the right to submit claims immediately if there is reasonable cause to conclude any of the following:

- Provider's conduct presents a past or present risk of harm to any VSP patient ("Member");
- Provider's conduct presents an unacceptable quality of care issue to any Member;
- Provider's conduct constitutes intentional fraud, misrepresentation or gross indifference in the submission of true and accurate claims;
- Provider's conduct constitutes incompetence or willful indifference in treating a patient's visual or other health care needs;
- Provider's license or other lawful authority to practice has expired, been terminated or is in any other form of suspension, probation or conditional status;
- Provider has refused to allow an audit of his/her practice(s); or
- Other reasonable cause exists.

VSP's failure to immediately terminate Provider shall not create an inference that any one or all of the above situations have not occurred; shall not infer that termination is not warranted in the particular case; and shall not act as a waiver to prevent VSP from deciding to terminate Provider based on the Determination, at a later time.

For all Notices, the completion of this PDR process is a condition precedent to the commencement of either the peer review hearing or binding arbitration.

For purposes of this DRP, and unless otherwise provided, Notices are deemed made, and all produced documents are deemed "produced," when deposited in the U.S. mail, sent by email or by other means as agreed to in writing by the parties. The date of "receipt" will be five (5) working days after the date of

mailing, or, if emailed, the date the email was received. Should any deadline to produce fall on a weekend or holiday, the new deadline shall be the next business day.

### **Dispute Resolution Administrator**

The VSP Dispute Resolution Administrator ("**DRA**") manages all procedural DRP matters and communications between the Provider, VSP and the submissions made pursuant the DRP. The current DRA is Melanie Trammell. Her contact information is: VSP, Attn: Melanie Trammell, 3333 Quality Drive, MS 163, Rancho Cordova, CA 95670, email: melatr@vsp.com, phone: (916) 851-4092.

### **Submission of Dispute**

Upon receipt of a Notice, a Provider may contest or deny the Notice. To contest or deny the Notice, Provider shall send a Notice of Contest/Denial ("Contest/Denial") to the VSP DRA at the address identified in the Notice. The deadline for submission of a Contest/Denial is as follows:

- For a Notice regarding a Fraud and Abuse Claim Dispute, the Provider shall send the Contest/Denial within forty-five (45) working days of receipt of the Notice. A Notice shall be deemed uncontested if a Contest/Denial is not received within this time frame.
- For a Notice regarding any other dispute or challenge covered by this DRP, the Provider shall send the Contest/Denial within 365 calendar days of the Notice. However, VSP may impose an effective date of action within a Notice (other than one regarding a Fraud and Abuse Claim Dispute) that is less than the 365 calendar days if consistent with applicable law.

The Contest/Denial shall state and provide the factual and legal basis upon which the Provider believes that restitution and/or termination are not warranted. The Contest/Denial shall at a minimum include:

- the Provider's name, identification number and contact information;
- the name and contact information of legal counsel, if any;
- a clear identification of the claims from the audit that are disputed, the date(s) of service of each claim, and the basis of the contest or denial as to each claim;
- a clear explanation of the basis upon which the Provider believes that restitution, termination or other remedy sought by VSP and identified in the Notice is not warranted or in error; and
- if applicable, a clear statement of all legal issues being raised.

Providers shall submit with their Contest/Denial any and all documents (patient charts, exam records, financial documentation, lab invoices, patient statements, legal documentation, etc.), statements and other evidence that they believe supports the Contest/Denial. The Provider's Contest/Denial shall be Provider's sole opportunity to submit evidence in this process. Provider may amend the Contest/Denial within thirty (30) working days of notice from VSP, where VSP has determined that information is missing or otherwise incomplete. Where fraud and abuse claims are uncontested, VSP shall be entitled to offset the amounts disclosed in the Notice, but only after giving the Provider ten (10) working days' notice prior to withholding those disclosed amounts.

### **Acknowledgment of Dispute**

Upon receipt of Provider's Contest/Denial, VSP will acknowledge receipt of the Contest/Denial to the Network Doctor's address identified in the Contest/Denial (a) within two (2) working days of the date of receipt of an electronic Contest/Denial; or (b) within fifteen (15) working days of the date of receipt of a paper Contest/Denial.

#### **VSP's Response**

Within fifteen (15) working days of receipt of a complete Contest/Denial, VSP shall provide to the DRA, its written response to the Contest/Denial ("Response"). The Response shall include all documents,

statements or other evidence that support VSP's position as to the Contest/Denial and the damage or other remedy being sought. This shall be VSP's sole opportunity to submit evidence in this process.

#### **Written Determination**

A written determination ("**PDR Determination**") stating the pertinent facts and explaining the reasons for the determination shall be issued within forty-five (45) working days after the date of receipt of the Contest/Denial or amended Contest/Denial. A PDR Determination shall be final unless the Provider requests a Peer Review Hearing as more fully set forth below.

#### **Decision and Payment**

If the PDR Determination concludes that Provider owes VSP any monies, Provider shall pay any monies to VSP within fifteen (15) working days of issuance of the PDR Determination unless Provider requests additional resolution measures as detailed below. If VSP owes monies, interest or penalties to the Provider, VSP shall pay any outstanding amounts to Provider within fifteen (15) working days of the issuance of the Determination.

If Provider fails to reimburse VSP within the time above and has not requested further resolution, the PDR Determination shall be deemed final and VSP may withhold/offset Provider's current claims payments until the restitution is paid in full. Through the PDR Determination, Provider will be given fifteen (15) working days written notice of any intended withholding/offset.

Upon issuance of the PDR Determination, a Provider has the option to appeal to either a Peer Review Hearing or to a de novo review through binding arbitration ("**Arbitration**"). If a Provider requests a Peer Review Hearing, they may still appeal to Arbitration if unsatisfied with the outcome of the Peer Review Hearing. VSP may only appeal to Arbitration after a Provider has requested a Peer Review Hearing and a Panel Determination has been rendered. See below for further details.

### III. PEER REVIEW HEARING

### **Overview**

Providers unsatisfied with the result of the PDR may request a Peer Review Hearing ("**Hearing**") comprised of a panel of practicing Network Doctors. A request for or participation in a Hearing does not waive the Provider's future right to request binding arbitration.

### **Peer Review Hearing Panel**

The Chair of the Panel ("Panel Chair"), who is appointed by the Chairman of the Board of Directors, shall appoint two (2) optometrists who are also VSP network doctors to serve on the Peer Review Hearing Panel ("Panel"). The Panel Chair shall be in charge of the Hearing and shall make all determinations of the procedural conduct of the Hearing. No Panel member shall be in direct economic competition with the affected Provider, and no Panel member shall be in a position to gain direct financial benefit from the outcome of the Hearing. The fact that Panel members and Provider are on the same Provider panel or network shall not, standing alone, constitute direct economic competition within the meaning of this paragraph. Panel members shall be provided copies of all documents to be considered at the Hearing and may attend the Hearing in-person or by telephone conference.

### **Request for Peer Review Hearing**

Providers requesting a Hearing must submit a Peer Review Hearing Request ("Request") within fifteen (15) working days of receipt of the PDR Determination. The request must include whether the Provider intends to attend the Hearing in person or via teleconference, and if Provider will have Counsel in attendance.

#### **Acknowledgement of Request**

The DRA will acknowledge ("Acknowledgement") the request for a hearing within five (5) working days of its receipt. The Acknowledgement will include the date in which the Provider's matter will be heard and will lay out any accompanying deadlines which will occur before the hearing is to take place.

### **Submission of Additional Evidence/Request to Include Witnesses**

In addition to the initial documentation provided during PDR, both parties will have an opportunity to submit additional relevant evidence, including the right to request witness testimony at the Hearing, either in person or via teleconference. Additional evidence must be submitted to the DRA within fifteen (15) working days after receipt of the Acknowledgment. The decision to include additional submitted evidence or witnesses is in the sole discretion of the Panel Chair.

### **Court Reporter**

Either party, or the Panel, may arrange for a stenographic record of the proceeding to be kept by an independent certified court reporter ("Court Reporter"). The party requesting the use of a Court Reporter shall pay the expense of the original certified transcript ("Transcript"). The opposing party and the Panel shall be permitted to purchase a copy of the Transcript from the Court Reporter and shall only be required to pay the Court Reporter's usual and customary fee for a copy of the Transcript. If the Panel desires the use of a Court Reporter, the Court Reporter costs, including the costs of the transcript(s), shall be equally shared by the parties. The Court Reporter shall be physically present at the Hearing. With the exception of personal notes of the Hearing by the parties and their counsel, there shall be no audio, video or other recording of the Hearing of any kind.

### **Peer Review Hearing**

A. <u>Attendance/Response</u>. Provider and VSP shall attend the Hearing as designated and shall respond fully and completely, under oath, to all questions from members of the Panel. Either party may request to attend the Hearing in-person or by telephone conference.

B. <u>Legal Counsel</u>. Each party may be accompanied by legal counsel at the Hearing. However, only the parties to the case, VSP and the Provider, will be permitted to present their respective cases to the Panel. Unless the Panel Chair determines otherwise, during the Hearing, each party may offer an opening and closing statement, may question witnesses (if any) and introduce previously produced documents as evidence. As a peer-to-peer review, the Panel Chair may, and is encouraged to, facilitate a discussion of the evidence between the Provider and the members of the Panel. <u>Legal Counsel shall not be permitted to call or question witnesses or argue the merits of facts or issues during the course of the Hearing. Providers may consult with their Counsel during the course of the Hearing, but only insofar as it does not interrupt or delay the Hearing.</u>

At the close of Hearing, counsel for each party may give a closing statement that shall not exceed five (5) minutes, except as may be permitted by the Panel Chair. A closing statement shall be limited to the facts presented at the Hearing and shall not identify, address or include new evidence. Each party shall bear its own legal fees, costs and expenses.

In a Hearing where the Provider is a physician, and where the Request for Hearing contains issue(s) concerning a final proposed action for which reporting is required under California Business and Professions Code Section 805, and where the Provider is not represented by counsel in the Hearing, the Panel shall not be entitled to the presence of legal counsel at the Hearing.

C. <u>Hearing Management</u>. The Panel Chair, in his or her sole and absolute discretion, shall manage the Hearing and admission of evidence so as to timely consider the facts and address the issues to be heard.

D. <u>Scope of Evidence</u>. The rules of evidence and Code of Civil Procedure relating to the questioning of witnesses and presentation of evidence in court shall not apply to the Hearing. Evidence offered and admitted shall be directly relevant to the issues designated in the Request. Regardless of the issues identified and raised by the Request, the Panel shall not consider testimony, evidence or arguments challenging the validity, purpose or reasoning of the NDA or DRP. Any such testimony or other evidence will not be admitted or considered, regardless of its possible admissibility in a court of law or other tribunal. Any dispute regarding the NDA or this DRP shall, at either party's request, be submitted to binding Arbitration pursuant to Section IV below.

E. <u>Adjournment and Conclusion</u>. The Panel Chair may adjourn, reconvene or reopen the Hearing at the convenience of the Panel and/or the parties without special notice, and shall close the Hearing upon determining that the record is complete. The Panel shall, thereafter, conduct its private deliberations and render its decision in writing.

#### **Peer Review Panel Determination**

Within fifteen (15) working days after the close of the Hearing deliberations, the Panel shall issue to the parties a reasoned decision resolving the issues addressed in the Hearing ("Panel Determination") and provide notice of the right to request de novo review through binding arbitration. Subject to the right of either party to request Arbitration, the Panel Determination shall be final and binding and there shall be no further right by either party to appeal or otherwise challenge the Panel Determination to VSP's Board of Directors, in court or other forum.

#### **Decision and Payment**

If the Panel Determination concludes that Provider owes VSP any monies, Provider shall pay any monies to VSP within fifteen (15) working days of issuance of the Panel Determination. If VSP owes monies, interest or penalties to the Provider, VSP shall pay any outstanding amounts to Provider within fifteen (15) working days of the issuance of the Panel Determination.

If Provider fails to reimburse VSP within the time above, VSP may withhold/offset Provider's current claims payments until the restitution is paid in full. The Panel Determination shall give Provider fifteen (15) working days written notice of any intended withholding/offset.

A Peer Review Determination shall be final unless either party requests binding arbitration. Any payments due by either party shall be stayed in the event that either party elects to continue to arbitration.

### IV. DE NOVO REVIEW [BINDING ARBITRATION]

### Requesting De Novo Review-Binding Arbitration

At the request of either Provider or VSP, a Panel Determination may be appealed to final and binding arbitration with venue in Sacramento, California. Except as may be provided herein, either party may request Arbitration under this provision. Arbitration may be requested in the following circumstances:

- By the Provider upon receipt of a PDR Determination;
- By VSP or Provider upon receipt of a Panel Determination;
- By VSP or Provider in any controversy that relates to procedural/substantive issues of the DRP (section V below);
- By VSP or Provider in any and all other contests, denials or controversies which may arise that are not otherwise provided for herein;
- By VSP if Provider refuses to comply with a Notice, after having exhausted his/her rights to PDR and the Peer Review processes; or
- By VSP if Provider fails to comply with either the PDR or Panel Determinations and has failed to exhaust his/her remaining rights to Peer Review and/or Arbitration.

A Request for Arbitration ("**Request for Arbitration**") must be made within fifteen (15) working days of either a PDR or Panel Determination.

The Request for Arbitration shall be made to the DRA at the address stated above. The DRA shall submit the Request for Arbitration to JAMS, The Resolution Experts ("JAMS"). The Request for Arbitration shall include a copy of the Contest/Denial provided in the PDR process above, and a statement of all issues to be determined in the Arbitration.

The Arbitration shall be heard before one (1) neutral Arbitrator from JAMS, pursuant to the JAMS Streamlined Arbitration Rules & Procedures in effect at the time of the Request for Arbitration, ("JAMS Rules") unless otherwise agreed to in writing by the parties. The Arbitrator shall be a retired Judge, or a retired attorney with over 20 years of practice; with at least 15 years' experience in health care claims. To the extent that there are any revisions to the JAMS Rules, the rules in effect on the date of the commencement of Arbitration shall apply. To the extent that the JAMS Rules are deleted or otherwise extinguished, the Commercial Rules of JAMS shall apply, except that discovery shall be limited to a document exchange between the parties. In any Arbitration provided for herein, regardless of what the JAMS Rules reflect now or at any time in the future, there shall be no material, expert or other witness depositions, interrogatories or requests to admit, unless otherwise agreed to between the parties. The JAMS Rules can be found at https://www.jamsadr.com/rules-streamlined-arbitration.

If JAMS declines to conduct the Arbitration, the Arbitration instead shall be administered by the American Health Lawyers Association ("AHLA"), and pursuant to the JAMS Rules referenced above, unless otherwise agreed to by the parties.

If VSP intends to terminate the Provider as set forth in the Notice, and termination was upheld by either the PDR or Peer Determinations, the Provider may remain on the Network and submit claims until the Arbitrator issues its award as more fully set forth below. However, VSP in its sole and absolute discretion, may terminate the Provider and halt claims processing immediately as set forth above.

If Arbitration is not requested within the time and in the manner set forth herein, each of the parties shall be deemed to have accepted the PDR Determination and/or the Panel Determination, which shall become final, binding and conclusive; shall be effective immediately; shall not be subject to appeal or judicial review except to the limited extent provided by the FAA; and shall be confirmed and Judgment entered consistent therewith in the Sacramento County Superior Court, or any other court having competent jurisdiction. There shall be no right to seek further redress through any other legal action.

#### **Meet and Confer**

After requesting Arbitration, but before selection of an Arbitrator, the party requesting arbitration ("Claimant") shall propose final and binding terms of settlement ("Settlement Proposal") to the other party ("Respondent"). Respondent shall accept or reject the Settlement Proposal. If the Settlement Proposal is accepted by Respondent, the parties shall proceed to draft and execute a settlement agreement, forthwith. If Respondent rejects the Settlement Proposal, the case shall proceed to Arbitration. If Claimant obtains an arbitration award at Arbitration that is greater than the Settlement Proposal, the Claimant shall be deemed the prevailing party for purposes of an award of arbitration costs, plus an award of attorneys' fees, which attorneys' fees shall not exceed \$15,000. (California Civil Code Section 1717 shall not apply for purposes of determining the prevailing party.) If the Arbitrator's Award is less than the Settlement Proposal, Respondent shall be deemed the prevailing party for purposes of an award of arbitration costs, plus an award of attorneys' fees, which fees shall not exceed \$15,000. If Claimant fails or refuses to make a Settlement Proposal pursuant to this Section, Claimant shall be deemed to have waived his/her/its right to recover any attorney fees or arbitration costs regardless of the terms contained in the NDA or the fact that the Arbitration Award awards Claimant greater relief than Respondent.

#### **Arbitration Fees**

Each JAMS Arbitrator has their own schedule of fees applicable to Arbitrations. It is each party's responsibility to satisfy themselves as to the amount of such fees prior to selection of the Arbitrator. All fees shall be shared equally by VSP and Provider and shall be payable to JAMS promptly upon its request. If either party fails to pay their respective fees, the following shall apply:

- If Claimant fails to pay their share of fees, it shall be concluded that the Claimant has failed to agree to participate in the Arbitration process and the PDR Determination or Panel Determination shall become final and binding. There shall be no further right to appeal or to seek other redress; including challenge in court. The PDR Determination or Panel Determination shall become final and effective immediately. In such case, Respondent may proceed with the Arbitration at their sole cost and expense, and without the Claimant's participation, solely for the purpose of finalizing the PDR or Panel Determination as an Arbitration Award. No further involvement by Claimant shall be permitted.
- If Respondent fails to timely pay arbitration fees or costs in an arbitration, Claimant will have the right to pay and proceed with the Arbitration without the Respondent's participation. No further involvement by Respondent will be permitted.
- If Arbitration was requested by either party subsequent to a Section V dispute below and Claimant fails to timely pay its portion of the arbitration fees, the claim shall be deemed waived and shall be considered time-barred. There shall be no further right to arbitrate or to seek relief of any nature, in any forum.

#### Record

Any party, or the Arbitrator (at the parties shared expense), may arrange for a stenographic record of the proceeding to be kept by an independent Court Reporter. Any party wanting a record of the Arbitration shall give notice to the Arbitrator and the other party at least ten (10) days prior to the Arbitration. The party noticing the use of a Court Reporter shall pay the expense of the original transcript. The opposing party and the Arbitrator shall be permitted to purchase a copy of the transcript from the Court Reporter and shall only be required to pay the Court Reporter's usual and customary fee for a copy of the transcript. If the Arbitrator desires the use of a Court Reporter, the Court Reporter and transcript costs shall be equally shared by the parties. The Court Reporter shall be physically present at the Arbitration. With the exception of personal notes of the Arbitration by the parties and their counsel, there shall be no audio, video or other recording of the Arbitration of any kind.

### **Withdrawal**

At any time prior to submission to JAMS, the Request for Arbitration may be withdrawn by Claimant, with prejudice. Once an Arbitrator has been selected, no withdrawal will be permitted unless consented to in writing by Respondent and JAMS. Any fees then due and owing to JAMS shall be paid in full solely by the Claimant.

#### **Class Action Waiver**

Any Arbitration conducted herein will be conducted only on an individual basis by the Provider. Provider waives any and all rights, if any, to bring a class action Arbitration as to any dispute identified herein to include any other dispute related to the NDA and/or this DRP.

#### **Award**

The Arbitration Award shall be final, binding and conclusive, shall be effective immediately, shall not be subject to appeal or judicial review except to the limited extent provided by the Federal Arbitration Act ("FAA") and shall be enforceable in the Sacramento County Superior Court, or in any court with the requisite jurisdiction. The Arbitration Award shall be considered an Arbitration Award for purposes of confirming an award under California Code of Civil Procedure Section 1285, et. seq. The party seeking

confirmation of the Arbitration Award shall be entitled to recover attorney's fees and costs incurred in confirming the Arbitration Award.

### V. OTHER DISPUTES

### **Other Disputes**

Should any other dispute arise between VSP and a Provider, including breach of the confidentiality provisions included herein (including breach by any person acting for or on a party's behalf), the parties must first make a good faith effort to resolve the dispute. Notice of such dispute must be provided to the other party in writing ("Notice of Dispute"). If the parties are unable to reach a mutually agreeable resolution within twenty (20) working days of the party's receipt of the Notice of Dispute, the dispute shall be submitted to binding arbitration pursuant to the rules and procedures provided herein. A Request for Arbitration must be made within sixty (60) working days of receipt of the Notice of Dispute.

For all disputes under this Section V, any Arbitration Award shall be final, binding and conclusive, shall be effective immediately, shall not be subject to appeal or judicial review except to the limited extent provided by the FAA and shall be enforceable in the Sacramento County Superior Court, or in any other court having jurisdiction. The Arbitration Award shall be considered an Arbitration Award for purposes of confirming an award under California Code of Civil Procedure Section 1285, et. seq. The Arbitration Award may be entered in any court having jurisdiction. The party seeking confirmation of the Arbitration Award shall be entitled to recover attorney's fees and costs incurred in confirming the Arbitration Award.

#### VI. GENERAL PROVISIONS

Except as may be required by law, no VSP agent or employee is authorized to make material changes or alterations to this DRP without first obtaining approval from VSP's Board of Directors or another Committee or Officer appointed thereby. Absent exigent circumstances or as required by law, any material alteration to this DRP shall go into effect upon thirty (30) calendar days' notice to Provider through the usual means of communication. Fraud and Abuse Claims Disputes, Contract Disputes and Quality Management disputes shall be handled pursuant to the DRP in effect at the time of submission of the Contest/Denial as set forth herein. A Request for Arbitration shall be handled pursuant to the DRP in effect at the time that the Request for Arbitration is made.

If any provision of this DRP is held by an Arbitrator to be invalid, void or unenforceable, the remaining provisions will continue in full force and effect without being impaired or invalidated in any way. Any such determination will only be operative with respect to the Provider that is a party to that Arbitration proceeding. Any ambiguity or conflicting provision of the DRP shall be interpreted so as to give full meaning to the intent and purpose of the DRP.

The provisions of the DRP shall survive termination of the effective NDA.

### PATIENTS' RIGHTS AND RESPONSIBILITIES

We're committed to mutually respectful relationships between patients and doctors. We expect these relationships will lead to effective healthcare while recognizing people are individuals who all have different needs. We explain our expectations and set up guidelines for cooperation between patients, doctors, and clients. Patients can find this information at **vsp.com**.

## Our patients have the right to be treated with consideration, dignity, respect and to have VSP doctors:

- Provide complete information about their eye care and any proposed procedures and alternatives regardless of cost or benefit coverage.
- Allow patients to control decisions about their eye care treatment.
- Provide 24-hour access for ocular emergencies.
- Maintain privacy and confidentiality regarding their care.
- Make appropriate preventive health services available.
- Give prompt and reasonable responses to questions and requests.
- Provide information regarding their services and qualifications.
- Provide the VSP grievance procedures if there is dissatisfaction with services.
- Obtain input regarding services and assist them with any problems.

### Our patients have the responsibility to follow preventative eye care guidelines, and:

- Check the health care benefits and exclusions of their coverage.
- Establish and maintain a relationship with their primary eye care provider.
- Give eye care providers complete and accurate information needed in order to care for them.
- Notify eyecare provider if they are going to be late or need to reschedule an appointment.
- Know the cost (co-payment, deductible, co-insurance) of their care.
- Carry out the treatment plan agreed upon with their eye care provider or primary care physician.
- Know how to access urgent, emergency and out-of-area medical eye care services.

### American Sign Language (ASL) Interpreter Requests

Under the Americans with Disabilities Act of 1990, eye doctors and other health care providers are required under this federal law to provide American Sign Language (ASL) interpreter services, at no cost to the patient, to patients who need and request ASL interpreter services.

If you or a member of your staff are ASL-fluent, you may, of course, communicate with hearing-impaired patients in that manner. If neither you nor a member of your staff have fluency in ASL, make arrangements for an ASL face-to-face interpreter to assist at no cost to the patient or to you. If you need help finding an ASL interpreter, you may contact VSP Customer Care at **800.615.1883**.

### **VSP Members Language Assistance Program**

VSP provides Cultural Competency training on the Training & Support section of VSPOnline. Several resources addressing topics of interpretation services, better communication, health literacy and census information is available in addition to the training modules.

VSP has implemented a Language Assistance Program (LAP) to provide linguistic services to enrollees who prefer to conduct their affairs in a language other than English including the availability of free interpreter services at the time of an appointment for patients who request them.

#### **DOCUMENT TRANSLATION**

VSP, as a California plan, regulated by the Department of Managed Care (DMHC), has identified Spanish and Chinese as our California Language Assistance Program threshold languages for translated /written documents.

Members who prefer their VSP member materials in a language other than English can receive free translation of VSP member documents, including alternative formats such as Braille, large format and audio. You may contact VSP Customer Care at **800.615.1883** for more information.

VSP also has a member website available in Spanish. You can direct members who prefer to read VSP's website in Spanish to **es.vsp.com** to view all member information, including finding a doctor.

#### INTERPRETATION

VSP provides telephone interpretation services to any VSP member who prefers to communicate with VSP about their benefits in a language other than English, including TTY/TDD for those who are hearing impaired. In addition to our threshold languages of Spanish and Chinese, VSP provides telephone interpretation for almost all other languages as well.

VSP members who want to discuss their benefits in another language or want to request a translated VSP document can call VSP at **800.877.7195** and indicate their language need. Members can also visit vsp.com to see a list of VSP practices where language(s) other than English are spoken.

You are required to keep your office(s) language capabilities current so members know where they can receive services in languages other than English. We encourage you to review practice information quarterly on VSPOnline at eyefinity.

Practices must keep in mind that family, friends, and minor children are considered untrained health interpreters. Using family, friends, and minor children poses a problem with patient privacy. In addition, family may impose their view of the patient and their health that can lead to less than the highest quality care desired. To request face-to-face interpretation services at no cost to you or your patient, contact VSP customer Care at **800.615.1883**.

**Note:** If a patient insists that the provider or staff communicate with bilingual family or friends, document in the member patient record that the VSP member refuses interpreter services and/or uses friend or family to interpret.

#### **DOCUMENTATION**

The following items should be documented in the patient's medical record and/or patient history form:

- Patient's preferred written and spoken language
- Refusal of interpreter (if applicable)
- Use of interpreter and who (family member, minor, friend, doctor, office staff, or trained professional interpreter)
- Patient requests to have interpretation services

It is suggested to also document the patient's race and ethnicity with an option for the patient not disclose this information.

#### **COMPLAINTS AND GRIEVANCES**

We make every attempt to resolve patient concerns quickly and to their satisfaction. Doctors are responsible for making sure their staff knows our complaint process and gives our complaint/grievance form to patients when they ask. You can find master copies of these forms on **VSPOnline** at **eyefinity.com**. The **VSP Member Complaint/Grievance Form** is available in **English**, Spanish, and Chinese.

#### **VSP Members Privacy and Confidentiality**

Individuals experiencing actual or threatened violence frequently establish new addresses and phone numbers to protect their health and safety.

VSP Vision Service Plan will provide Privacy and Confidentiality for Victims of Violence and Endangered Individuals. Upon notification VSP will accommodate a reasonable request for a covered individual to receive communications of claims-related information from VSP by alternative means or at an alternative address.

Without the express consent of the requestor, VSP shall **not** disclose to the policyholder or another insured covered under the policy: (1) the address, phone number, or any other personally identifying information of the covered individual or any child residing with the covered individual; (2) the nature of the health care services provided to the covered individual; (3) the name, address, and phone number of the provider of the covered health care services; or (4) any other information from which there is a reasonable basis to believe the foregoing information could be obtained.

Inform the patient that they may request privacy and confidentiality by following these steps:

- 1. Download the Confidential Communication Request here
- 2. Print and complete the form
- 3. Mail it to:

VSP Legal Department 3333 Quality Drive, MS 16H Rancho Cordova, CA, 95670

4. Fax to: 916.851.4851 or

Email: RegulatoryManagement3@vsp.com, or

6. Call VSP at **800.877.7195** if you require assistance in completing the form.

For more information on domestic violence services, refer patient to the National Domestic Violence Hotline at: **800.799.7233** or TTY **800.787.3224**.

### **CONTACT INFORMATION**

Refer patients to VSP at **800.877.7195** or vsp.com if they ask about their Protected Health Information in regard to:

- Restrictions on the use or disclosure of Protected Health Information
- Amendments to Protected Health Information
- Revoking authorizations
- Explaining use or disclosure of Protected Health Information
- Copies of Protected Health Information

### **SERVICES SUBJECT TO REVIEW/AUDIT**

All of Network Doctor's performance data, services and materials provided to VSP Patients, and claims submitted to VSP, are subject to review and audit. Upon request, and at their own expense, a Network Doctor must furnish patient records, in the time frame requested, to VSP of any or all Enrollees for whom claims have been submitted to VSP for payment. Network Doctor shall fully cooperate with any VSP review or audit activity, including, without limitation, in-office audits and inspections, business audits, special investigation audits, medical record reviews and all similar VSP investigative or quality assurance efforts. For quality and authentication purposes. Network Doctor understands and agrees that some audits may be unannounced. Network Doctor shall not refuse to permit an audit because an audit was not announced in advance, may be disruptive or for any other reason. Should Network Doctor refuse to permit an audit for any reason, Network Doctor may be subject to termination for failure to comply with the Network Doctor Agreement and/or restitution in an amount to be determined by VSP. Network Doctor agrees to cooperate with, abide by, and adhere to, all rulings of any VSP quality assurance or peer review committee. All records, data and information acquired by or prepared for any VSP quality assurance or peer review committee shall be held in confidence, except to the extent necessary to carry out the purposes of such review activities, and shall not be subject to subpoena or discovery, except as may be required by law or as otherwise required in the Agreement.

The confidentiality requirements set forth above, shall survive the expiration or termination of the Network Doctor Agreement Network Doctor further agrees that upon request, Network Doctor will timely furnish case records to VSP of any or all Enrollees for whom claims have been submitted, and that VSP may use any information so obtained for statistical, actuarial, scientific, peer review or other reasonable purposes, including applicable state and federal law requirements, provided that no professional confidence shall be breached thereby. Network Doctor also agrees that utilization and claims information may be released to MCOs and peer review groups. The confidentiality of VSP Patient medical information shall not be compromised. Network Doctor shall reimburse VSP in a timely manner for its reasonable out-of-pocket expenses and costs incurred in audit(s)/inspection(s) resulting in restitution due to improper billing. These costs shall include the reasonable market value of the time spent by Special Investigative Unit or Provider Quality auditors for travel to and from the practice being audited, for recovery of necessary records, to conduct the audit, and the reasonable market value of the time spent to review and finalize the audit results.

### FINANCIAL RECORDS

While VSP encourages the use of the Well Vision Savings Statement to show VSP's value to the patient, it does not constitute an acceptable financial record for audit purposes. In accordance with VSP policy, all financial records must be itemized.

### **CONTACT LENSES**

Itemized financial records must be kept for all VSP patients and must include the following for visually necessary, covered and elective contact lenses:

- Patient name
- Date of service
- CL brand
- Type
- · Quantity and date dispensed
- U&C cost for services (fitting and evaluation)
- U&C cost for materials
- Amount billed to insurance
- Amount paid by the patient

Method of payment

Under the Visually Necessary Contact Lens plan benefit, the patient is only charged the appropriate copayment, but you must still keep itemized records as noted above.

When billing VSP for contact lenses, you must keep a list of U&C fees and costs for services and materials for reference. This must be shown to any VSP Representative upon request.

#### **GLASSES**

Itemized financial records must be kept for all VSP patients and must include the following for glasses:

- Patient name
- · Date of service
- Lens type
- Lens options
- Frame make, model and retail cost
- Date dispensed
- Amount billed to insurance
- Amount paid by the patient
- Method of payment

Failure to keep and provide itemized records for any services or materials rendered may result in the denial of payment for billed services and materials.

### **QUALITY ASSURANCE PROGRAM**

### **Program Overview**

Our Quality Assurance (QA) program partners with you to deliver the highest quality eye care to VSP patients. The program also educates you and your staff about our QA policies and procedures. This program follows state and federal regulations and guidelines from accrediting organizations like the National Committee for Quality Assurance (NCQA).

**Note:** Our Quality Assurance department protects patient records, confidentiality, and all proprietary information. For more information, refer to VSP's Privacy Procedures.

### **Quality Assurance Medical-Record Review**

Medical record reviews involve an internal mail-in review or an on-site office review. QA requests only VSP patient records during these reviews. Electronic-record documentation is acceptable if findings are included. We use clinical peer reviewers trained in our policies and procedures to assess and grade reviews.

Patient medical records are submitted to VSP and reviewed by OD/MD auditors who verify the exam and treatment for each patient follows established criteria and is properly documented.

### **Review Levels**

Medical record reviews have up to three levels and may occur at any time. Each level requires ten, randomly selected VSP patient records. The patient names are chosen from claims billed in your name. A patient record with a different doctor noted as the one who performed the exam will not be reviewed and may impact the result of your review.

A peer reviewer accesses each record based on VSP's exam and documentation standards and returns the results to the QA administrator who informs you of the review outcome. A QA contact name is provided and you may call at any time for clarification of the review results.

### **EDUCATIONAL REVIEW (ROUTINE REVIEW)**

The first review you'll receive is a routine educational review. The review is assessed for a pass or non-pass and the results are communicated to you.

If you pass this educational review, no follow up review or financial assessment will occur.

A non-passing outcome will result in a First Formal review in approximately six months. This timeframe allows correction of the initial identified discrepancies.

### FIRST FORMAL REVIEW

You will receive a First Formal review, requiring another ten VSP patient medical records, when you do not pass the prior educational review.

If you pass this First Formal, no follow up review or financial assessment will occur.

A non-passing outcome results in a financial assessment for each record with discrepancies at a maximum of \$100.00. A Second Formal follow up review will occur in approximately six months. This timeframe allows the doctor to correct identified discrepancies.

### **SECOND FORMAL REVIEW**

You will receive a Second Formal review, requiring another ten VSP patient medical records, when you do not pass the prior First Formal review. This is the last review level to demonstrate you meet VSP's exam and documentation standards.

A \$500.00 fee is assessed and collected at the time of the Second Formal review.

If you pass this Second Formal, no other follow up review or additional financial assessment will occur.

Non-passing outcomes, at a minimum, lead to higher financial assessments for records with discrepancies based on the doctor's 12-month claim volume and may result in a recommendation for possible contract termination from our network.

### **QUALITY MANAGEMENT PROGRAM**

### **Program Overview**

VSP has a comprehensive Quality Management (QM) and Quality Improvement (QI) Program that presents a framework for ensuring quality eye care for members accessing VSP's doctors. The QM/QI Program Description defines the goals, scope, structure, function and other components for the QM/QI Program at VSP.

### Scope

### **PURPOSE**

VSP's QM/QI Program ensures quality vision and eye health care to members accessing VSP's doctors. The program is designed to objectively and systematically monitor and evaluate the quality and appropriateness of care and services. We strive to continuously pursue opportunities for improvement and problem resolution.

#### **POLICY**

It is the policy of the organization to ensure:

- Compliance with VSP approved policies and procedures for the QM/QI process
- Adherence to guidelines, standards and criteria set by government, accrediting agencies, and other regulatory agencies as appropriate
- The QM/QI Program accommodates the contractual requirements and benefit design of each client/health plan

#### **GOALS**

The goals of the QM/QI program include, but are not limited to, the following:

- To develop, implement and coordinate all activities that are designed to improve the processes by which care and services are delivered
- To provide tools, resources and training for staff involved in quality of care processes with clinician oversight and quidance
- To identify inappropriate practice patterns and opportunities to improve patient care
- To evaluate the effectiveness of implemented changes in order to continuously improve the quality
  of care and service provided by VSP and doctors to VSP customers (members, clients, and health
  plans)
- To ensure that there are documented mechanisms to evaluate the effects of the QM/QI Programs utilizing member and doctor satisfaction data
- To ensure that QM/QI policies and procedures are reviewed, revised and approved, as needed, by the QM Committee
- To utilize efficient and appropriate communication channels to deliver QM information to appropriate individuals
- To facilitate documentation, reporting and follow-up of Credentialing and QM/QI activities in order to facilitate excellence in vision care services and outcomes.

### **Quality Improvement Process**

#### **OVERVIEW**

The QI process includes documented policies and procedures utilized in monitoring, reviewing and improving care and services provided to VSP members by VSP doctors. VSP may use applicable provider data for quality improvement activities.

### **POLICY**

The QM/QI policy review occurs annually and is revised as needed. Procedural revisions and revisions with clinical impact are reviewed and approved by the QM Committee. VSP's clients and regulatory agencies receive material revisions to the policy or procedures, as required.

#### PATIENT SAFETY

Patient safety is reviewed and addressed. Interventions are identified and implemented. Patient safety activities include, but are not limited to:

- Potential Quality of Care Complaints/Grievances
- Credentialing/Recredentialing
- QA Doctor Reviews
- Clinical Practice Guidelines / algorithms
- Member Surveys

### **QI WORK PLAN**

The QI Work Plan is approved by the Board of Directors annually. Quarterly updates to the work plan reflect progress on QM/QI activities and are evaluated annually. The QM Committee reviews the updates and evaluations before forwarding to the Board of Directors.

#### **IMPROVEMENT ACTIVITIES**

Development, implementation and review activities include, but are not limited to the following:

#### **Potential Quality of Care Complaints and Grievances**

- Doctor Trends
- Complaint type trends
- Credentialing/Recredentialing and Professional Review
- Doctor Improvement Action Plan

#### Member, Client and VSP Doctor Satisfaction

- QA Report/Evaluations
- QA Doctor Reviews
- Company Satisfaction Survey Results

### Risk Management

- Clinical Practice Guidelines and Algorithms
- Assessment of New Technology

#### **Benefit Utilization**

• Identification of outlier practice patterns that may identify under or over utilization

### EYE HEALTH MANAGEMENT PROGRAM®

The VSP Eye Health Management Program focuses on early detection of chronic conditions through an eye exam. It integrates your medical findings in a HIPAA-compliant manner with the healthcare system to provide holistic care to patients.

When you report patient conditions, VSP can demonstrate to clients, health plans, and disease management companies the full scope of services you provide, and reinforce the role of vision care as a key component of overall health care. VSP also helps health plans increase their HEDIS and Star quality ratings by reporting annual eye exams received by patients with diabetes. Additionally, VSP uses this information to direct patients with diabetes back to your office annually for their dilated eye exam.

### **Benefits to Your Practice**

- Promotes and quantifies optometry's participation in medical care.
- Helps facilitate medical care for your patients.
- Brings patients into your office and helps keep them there.
- Helps your practice earn more money.

### **Reimbursement Opportunity**

By reporting chronic health conditions to VSP, we'll reimburse you for the additional education and services you provide to patients.

For each patient identified, you can earn:

- \$5 for reporting diabetes and/or diabetic retinopathy.
- \$2 for reporting hypertension and/or high cholesterol.

**Note:** Payment won't exceed \$5 and isn't cumulative. If a \$5 condition and a \$2 condition are checked, then \$5 is paid. If two \$2 conditions are checked, \$2 is paid. The patient's medical record must indicate any condition reported on a claim.

Please refer to the following section for more information on the Eye Health Management Program.

 Eligibility and Authorization Submitting Claims/Timelines

Patient condition reporting just got easier. Follow these simple steps.

- Before seeing the patient, print the Patient Record Report or place a sticky note on each patient file.
- During the exam, check the appropriate patient condition box(es) on the Patient Record Report or sticky note.
- Use the information from the Patient Record Report or sticky note to submit a WellVision Exam[®] claim.

**Note:** The Patient Record Report now includes an Eye Health Management® section, making it even easier to collect and report patient conditions.

### **Eye Health Management Program Data Requirement**

**Doctors are required to report patient conditions through** eClaim, practice management software, or paper, and will be monitored as part of the Quality Assurance (QA) Program. Eye Health Management

results will be provided in the QA Review Summary. Outcomes identifying the need for improvement will require the doctor's acknowledgement of the results and an improvement action plan.

Below are the guidelines for submitting claims with patient condition(s)

- **Diabetes.** Check this box or enter diagnosis codes for patients who either self-reported having diabetes or are taking medications specifically for diabetes.
- **Diabetic Retinopathy.** Check this box or enter diagnosis codes when your patient has diabetic retinopathy, regardless of whether the patient has been diagnosed with diabetes. If the patient has been diagnosed with diabetes, also check the diabetes box or enter diagnosis codes.
- **Hypertension.** Check this box or enter diagnosis codes for patients who either self-reported being diagnosed with hypertension or those who are taking medications specifically for hypertension.
- **High Cholesterol.** Check this box or enter diagnosis codes for patients who either self- reported being diagnosed with high cholesterol or those who are taking medications specifically for high cholesterol.
- Glaucoma. Enter diagnosis codes for patients who have been diagnosed with glaucoma at any time, including the current visit
- ARMD. (Age-related Macular Degeneration). Enter diagnosis codes for patients who have been diagnosed with ARMD at any time, including the current visit.

Check the patient's conditions (diabetes, diabetic retinopathy, hypertension, high cholesterol) using the check boxes on eClaim or enter diagnosis codes. Report glaucoma, age-related macular degeneration, and other conditions using diagnosis codes.

Diabetes	Diabetes Retinopathy
E10.10 - E10.9	E10.311 - E10.3599
E11.00 - E11.9	E11.311 - E11.3599
E13.00 - E13.9	E13.311 - E13.3599
	H21.1X1 - H21.1X9
Glaucoma	Age-related Macular
	Degeneration
H40.001 - H40.009	H35.30
H40.011 - H40.019	H35.3110 - H35.3114
H40.021 - H40.029	H35.3120 - H35.3124
H40.051 - H40.059	H35.3130 - H35.3134
H40.061 - H40.069	H35.3190 - H35.3194
H40.10X0 - H40.10X4	H35.3210 - H35.3214
H40.1110 - H40.1194	H35.3220 - H35.3224
H40.1210 - H40.1294	H35.3230 - H35.3234
H40.1310 - H40.1394	H35.3290 - H35.3294
H40.1410 - H40.1494	H35.33
H40.151 - H40.159	H35.341 - H35.349
H40.20X0 - H40.20X4	H35.351 - H35.359
H40.211 - H40.219	High Cholesterol
H40.2210 - H40.2294	E78.00
H40.231 - H40.239	E78.01
H40.241 - H40.249	E78.1
H40.30X0 - H40.33X4	E78.2
H40.40X0 - H40.43X4	E78.3

H40.50X0 - H40.53X4	E78.41
H40.60X0 - H40.63X4	E78.49
H40.811 - H40.839	E78.5
H40.89	Hypertension
H40.9	H35.031-H35.039
H42	110
Q15.0	197.3

### Claims Submission

Reimbursement will apply to all VSP Signature Plan® and VSP Choice Plan® claims that include a WellVision Exam® (in network) and one or more reported patient condition.

Additional reimbursement applies to VSP Signature Plan® and VSP Choice Plan® claims only that are billed with one of the following exam codes: 92002, 92004, 92012, 92014, S0620, or S0621.

# VSP Payment Guidelines for Coordination of Benefits (COB) Claims between a Medical Health Plan or Medicare and VSP Plans

The patient's chief complaint or presenting symptoms determines the primary diagnosis on the claim. If the primary diagnosis is a medical eye condition, you may bill the patient's medical insurance as primary and coordinate benefits with VSP as secondary. Some major medical plans cover annual eye exams for patients with conditions such as diabetes, regardless of whether they present with medical symptoms or just for their annual eye exam. However, if the medical plan is going to be billed, it is extremely important to explain this to the patient in the exam room before the patient is escorted to the front desk for check out.

If the patient has no medical chief complaint and the medical plan does not cover routine/annual eye exams, bill VSP.

**Note:** Proper documentation of the patient's chief complaint, medical condition(s), related eye symptoms, and high-risk medications should all be recorded in the presenting reasons for the patient's visit.

For further details, refer to the Provider Reference Manual for VSP's COB guidelines.

### REIMBURSEMENT

### VSP's Doctor Payment System

For the VSP Signature Plan® and VSP Choice Plan® we reimburse doctors according to a unique fee payment methodology. Our goals are to pay doctors as fairly as we can while, at the same time, provide an eyecare plan to clients at a competitive price.

We pay professional fees for the VSP Signature Plan® and VSP Choice Plan® exams (diagnostic services) and lens and frame dispensing services. Refer to the VSP Signature Plan in the **Plans and Coverages** section for more information.

### Filing Doctors' Fees

Doctors' usual and customary (U&C) fees are first filed with VSP during the Credentialing process. VSP uses this information to determine each doctor's payable fees for providing services to VSP patients.

### **Assigned Fee Reports**

Assigned Fee Reports (AFRs) reflect the doctor-submitted U&Cs and VSP-determined payable amounts for exams, basic lens, and frame services based on VSP Plan type. Access your Assigned Fee Report for your practice on **VSPOnline** at **eyefinity.com** by clicking the **View Fees** link under **Practice/Doctor Updates** in the **Administration** area.

#### SIGNATURE NETWORK

Your VSP Signature Plan reimbursement schedule is contained in your **Assigned Fee Report** on **VSPOnline**. Check here to see your reported U&Cs and VSP-determined payable amounts for exams, basic lens, and frame services.

### **CHOICE NETWORK**

Your VSP Choice Plan reimbursement schedule is contained in your Assigned Fee Report on **VSPOnline**. Check here to see your reported U&Cs and VSP-determined payable amounts for exams, basic lens, and frame services.

#### **OTHER NETWORKS**

Our VSP Advantage and Medicaid Plans have fee schedules for each state. View fee schedules for plans you participate with by accessing the appropriate **Manual** on **VSPOnline**.

### **Maximum Allowances**

Our Board of Directors establishes maximum amounts that can be reimbursed for exams and for lens and frame services in each geographic region. The board reviews these confidential amounts when applicable.

### Progressive Lenses (Signature, Choice and Advantage)

You will receive your bifocal dispensing fee PLUS a service fee for progressive lenses. If covered, both the bifocal dispensing and applicable service fee are paid by VSP. For all other progressives, see **Lens Enhancements Charges Report** for information on patient charges.

### **Payments**

We deposit payment to your bank account via Electronic Funds Transfer (EFT) following your state's established pay schedule and include payment for claims turned in and received during specified pay periods. An Explanation of Payments (EOP) itemizing the claims paid with checks and post statements is available to view on **VSPOnline**.

**Important!** All VSP payments will be made by EFT, also known as direct deposit. Network doctors must be enrolled in order to receive payment. Doctors can enroll their practice online

or by contacting Customer Service at 800.615.1883.

### **Cutoff Dates**

Our payment schedule includes cutoff dates; claims need to be processed by these dates for them to be paid on your next check. Cutoffs usually fall five to 10 days before the last day of the payment period. We can't guarantee internal processing time, but claims turned in at least five working days before the cutoff usually are paid on the upcoming check.

### Claims Not on the Explanation of Payment (EOP) Statement

If payment for a claim doesn't appear on your check, it could be because:

- The wrong doctor ID number was used.
- We need more information.
- We got the claim after the deadline, so it'll be included on your next check.
- We haven't received the claim.
- We're auditing the claim or lab invoice.

For claims that have gone unpaid more than two months, copy the "Doctor's Copy" of the claim and mail it with a note explaining the situation. Please mail that to VSP's Member Claims Processing Department at the same address you send your VSP claims.

**Important!** Please clearly print your doctor ID number on the claim copy so pay isn't further delayed.

### **Payment Errors**

If you see a payment error, write us within five days after your EFT is deposited. Please include copies of your EOP and the "Doctor's Copy" of the claim so we can review the claim. For more information, please call VSP at **800.615.1883**.

### USE OF THE VSP® NAME AND LOGO

According to either the Network Doctor Agreement on file with VSP, or the Limited License Agreement entered into between you and VSP, VSP granted you a nonexclusive, nontransferable, limited and revocable license to use the mark "VSP" and the registered VSP logo(s) in accordance with the guidelines set forth in this PRM, and in connection with, the your activities in providing eyecare services and materials ("Limited License".) This Limited License is only valid upon VSP's receipt of a Network Doctor Agreement signed by you and upon VSP's final credentialing approval of you.

### How to Use The VSP Name and Logo

You can use the registered service mark "VSP®" and our registered logo (the "VSP Marks") as long as you have a valid Network Doctor Agreement and/or Limited License Agreement with VSP.

The Limited License granted to you permits you to use the VSP Marks for advertising inside your office or on your website. Use on social media or external advertising in any form requires VSP's consent. You may not use the VSP Marks on any permanent exterior signage.

### Which Logo Should I Use?

Download one from VSPOnline at eyefinity.com.

### How to Use the VSP Name

Always include the ® symbol on the first reference to VSP in text, showing that it's a registered service mark. For example:

- VSP® members welcome
- VSP® network provider
- VSP® Vision Care

### Use of VSP's Name and Logo

Follow these guidelines to ensure you stay in compliance with other VSP specifications, policies, and applicable approvals.

#### **SMALLER ADS AND PROMOTIONS**

These types of ads and promotions do not require VSP review and pre-approval before they run:

- Business cards or letterhead (only if promoting "VSP® members welcome")
- Value or promotional pack discount mailings
- In-office supplies (e.g., posters, brochures)
- Print and online ads (e.g., Yellow Pages, newspaper, practice website)
- Marketing and promotional materials (e.g., reminders and referral mailings, newsletters)

### LARGER, MASS MEDIA ADS, AND PROMOTIONS

Larger signs, ads or promotions require VSP approval before installation or being made visible to the public. Complete an Ad Approval Request form and submit it to VSP with the plans and specifications of your sign or ad.

**Note:** Check state regulatory and professional associations for more information on laws and regulations which govern optometric or other medical professional advertising. All exterior signage must comply with any local laws and regulations, as well as rules and regulations of any commercial center where you are located.

### Things to Remember:

Only use the full-color, all-white, or all-black logo provided.

- On color paper, use only the all-white or all-black logo. For Yellow Pages and newspaper advertisements, use the all-black logo only.
- Don't duplicate the logo stock typefaces or modify the logo in any way.
- The logo and all text within the logo, including the "Vision care for life" tagline, must be legible.
- When using the VSP logo on your website, you can link it to **vsp.com**.
- When using the logo in your print or online materials, you can proportionately resize it, but it can't be any smaller than one-half inch in height.
- The space around the logo should be free from other graphics or messages.
- The minimum clear space around the logo must be equal to the height of the "p" in VSP.
- Always consult your designer/printer to ensure correct formatting.

### The Following Actions are Restricted

- Don't include the VSP logo on any sign that includes anything other than the doctor's name and or name of the optometry practice.
- Don't use the VSP logo with slogans, messages, pricing, or written statements or promises.
- Don't use the VSP name or logo in advertisements that contain any statement of price or offer of discounts (e.g., \$25% off, "free sunglasses with any purchase," or "two pairs of glasses for the price of one.")
- Don't send mail to employees of a VSP client.
- Don't use the term "Vision Service plan" (rather, use VSP or VSP Vision Care when referring to your network participation).
- Don't use the VSP name and/or logo more than twice in a single media (e.g., the same advertisement, newsletter article, mailing, etc.)
- Don't refer to clients contracted with VSP (e.g., "Employees of ABC Inc. are accepted here.")

### A Few Words from Our Legal Department

The marks "VSP," "Vision Service Plan," "Vision care for life", and "VSP Vision Care" are registered or common law marks owned by VSP. Unauthorized use of these marks may violate your Agreement with VSP.

Violation of your signed Agreement could result in monetary penalties, the revocation of your license agreement and/or VSP terminating its contract with you.

If your contract with VSP is terminated, you must immediately remove all references to your VSP network participation.

For questions or more information, please call **800.615.1883** or email: providernetworkdevelopment@vsp.com.

### **VSP's PRIVACY COMMITMENT**

### **Our Privacy Commitment**

All VSP employees, upon employment, get privacy and security training and agree to abide by our "Confidentiality of Information" policy. Our policy explains the importance of protecting the confidentiality of

medical records, personal information, insurance claims and other materials. Violating this policy can lead to disciplinary action up to and including termination.

Medical Directors, Optometry Directors, Clinical Consultants, and Clinical Committee Members also get Privacy and Security training. They must sign a Conflict of Interest and Confidentiality Statement.

Any patient specific or Protected Health Information is confidential. This information is shared only with people who have a need to know and authority to get such information, as explained above.

We'll only use and disclose patient Protected Health Information when needed to coordinate vision care treatment, to disclose information to the patient's employer/plan sponsor to the extent permitted by law, for payment and healthcare operations, or as required or permitted by law.

Our legal department reviews any court order or subpoena for disclosure of confidential information to determine the order's legitimacy, the reason for disclosure, and limitations on information disclosed.

All patient information is stored for the amount of time required by law and company policy in locked files accessible only for the above reasons.

System stored patient information is protected by system security measures block unauthorized access. We've also implemented security policies and procedures required by HIPAA. We currently employ industry-standard, system-security measures to protect electronically stored and transmitted information.

Our network doctors' offices must maintain confidentiality and guard patients' Protected Health Information against loss, defacement, tampering, or use by unauthorized people. The contracted doctor's office must maintain a policy of confidentiality for patient medical record information.

If we uncover a confidentiality violation by a network doctor, either through an onsite visit or a complaint/grievance, our Quality Assurance Committee and our staff determine steps needed to restore confidentiality. We consult our Human Resources department if one of our employees was involved in violating confidentiality.

Our Notice of Privacy Practices will be provided to any member, client, or network doctor on request.

### Confidentiality and Security on vsp.com

We respect the privacy of our website users. We don't collect personal information from anyone who simply visits our website.

Patients who enter personal information should know all communication between their computers and our Web servers is encrypted using secured server technology (SSL). Our secure server software is the industry standard and among the best software available today for secure transactions.

•

### VSP's Fraud, Waste and Abuse Policy

VSP considers insurance fraud and abuse as professionally unacceptable and criminal behavior and takes every precaution to ensure such activities are detected, eliminated, and referred to appropriate governmental authorities. VSP will vigorously pursue all fraudulent and abusive activities and supports all efforts to combat such practices by enforcing the following measures concerning, but not limited to, the health care provider, contract laboratories, VSP employees, clients, agents, and patients.

### **Program Components**

The components of our Fraud, Waste and Abuse Business Plan are:

- The Fraud, Waste and Abuse Policy
- Education
- Prevention and Internal Controls
- Detection
- Investigation
- Sanctions and Disciplinary Action
- Full Cooperation with Law Enforcement and Regulatory Authorities
- Reporting
- Applicable Regulations and Laws

### **Education**

VSP recognizes that the best defense against becoming a victim of fraudulent or abusive behavior is an educated work force capable of preventing, detecting and eliminating such activities. VSP is dedicated to providing appropriate education and training in this area. Company-wide training of all employees will cover the following topics:

- VSP's Fraud and Abuse Policy
- The true costs of insurance fraud and how it directly affects them
- Definition of what constitutes fraud and abuse, including money laundering
- Indicators of fraudulent and abusive activities
- Reporting of suspected fraud and abuse
- Roles and responsibilities of the Special Investigative Unit (SIU)
- Responsibilities of each employee in reporting suspected or known fraudulent or abusive activities

Education and training for providers, contract laboratories, clients, agents, and patients concerning fraud and abuse will consist of:

- Definition of what constitutes fraud and abuse
- Indicators of fraudulent and abusive activities
- Repercussions of fraud and abuse
- Reporting of suspected fraud and abuse

### **Prevention and Internal Controls**

VSP will maintain a comprehensive system of internal controls designed to prevent and detect occurrences of fraud and abuse. The system of internal controls will consist of:

- An organizational structure which segregates functions of claims processing, claims recording, and claims payment as well as maintenance of patient and provider membership tables and provider and laboratory fee tables
- Procedures incorporated into the manual work flow to maximize the probability that questionable claims will be identified and investigated
- System checks that identify all claims which meet pre-set indicators and criteria that are known to be outside the norm of our industry standards and services
- Provider peer review processes and procedures
- Internal claim audits of a statistically valid sampling
- A system of supervisor accountability for the review and approval of their unit's actions

### **Detection**

Well-trained personnel are able to routinely spot indicators of fraud and abuse. VSP's SIU will coordinate all information received and lead any investigations regarding the detection and reporting of fraudulent and abusive activities.

Detection of fraud or abuse can come from the following areas:

### **CLAIMS PROCESSORS**

- All claims processors will be familiar with the indicators of fraud and abuse
- Suspicious claims will be reviewed to determine if any misrepresentation has occurred
- Pertinent information will be documented
- Any fraudulent or abusive claim submissions will be forwarded to the SIU for appropriate action

### **CLAIMS AUDITORS**

- The claims auditors will continuously review reimbursement claims received during the normal course of daily audits with the purpose of identifying fraud and abuse
- The claims auditors will be made available to perform special reviews of any situation where fraud or abuse is suspected

### **CUSTOMER CARE REPRESENTATIVES**

- All customer care representatives will be familiar with the indicators of fraud and abuse
- Calls concerning provider fraud and abuse will be documented and the information forwarded to the SIU.
- All non-provider calls concerning fraud and abuse will be documented and the information forwarded to the SIU.

### QUALITY MANAGEMENT SPECIALISTS

- All quality management specialists will be familiar with the indicators of fraud and abuse.
- Any potential fraud or abuse issues that are identified during a quality assurance review will be forwarded directly to the SIU.

### SIU

- The SIU will routinely run reports against our claims systems to identify activities that are uncharacteristic of our industry.
- Abnormal utilization patterns will be researched and appropriate action taken.

#### **HOTLINE**

- An Anti-Fraud Hotline has been made available for all parties (providers, contract laboratories, employees, clients, agents, and patients) to report any suspected fraud or abuse.
- The toll-free number is 800.877.7236.

### Investigation

All cases of suspected fraudulent or abusive activities employed/practiced by providers, contract laboratories, VSP employees, agents, clients, or patients will be fully investigated with the involvement of the SIU and VSP Legal Counsel as needed. The following items will be considered to be a part of the investigation:

- Information gathering
- Claim validity
- Scope of the investigation
- Ability to prosecute
- Ability to recover monies owed
- On-site investigations conducted by VSP personnel
- Use of outside investigators and experts

### **Sanctions and Disciplinary Action**

Fraudulent and/or abusive billing practices could result, without limitation, in the following sanctions and/or disciplinary actions:

- Providers—suspension or removal from the VSP doctor network, assessment and collection of
  restitution, assessment and collection of reasonable audit costs and expenses, referral to the
  appropriate state's governing Board of Optometry, Board of Ophthalmology, or Medical Boards,
  referral to the appropriate state's law enforcement or other government agency(ies) and reporting to
  the National Practitioner Data Bank and/or other appropriate data reporting agency
- Contract Laboratories—suspension or removal from the approved listing of VSP laboratories and restitution collected
- VSP employees—termination and restitution collected
- Agents—suspension or removal as VSP agent, restitution collected, and referral to the appropriate state's governing Insurance Department

Upon the expiration or termination of the VSP Network Doctor Agreement, a doctor will no longer be or be considered a VSP Network Doctor. From the date of expiration or termination onward, unless the parties otherwise agree in a separate writing, the doctor, in any capacity, unless prohibited or limited by law, will: (a) no longer directly or indirectly submit any VSP patient claims for reimbursement to VSP for any purpose, (b) directly or indirectly advertise or indicate in any manner or in any way that he/she is a VSP Network Doctor, affiliated with or authorized by VSP and/or a VSP out of network provider, or any variation thereof, (c) act as, or hold himself/herself out to the public to be, a VSP Network Doctor and/or a VSP out of network provider, or any variation thereof and/or (d) submit any VSP patient claims for reimbursement to VSP as an out of network provider. The doctor will promptly advise all VSP patients that as of the date of expiration or termination, he/she no longer is a participant on the VSP doctor network. The doctor shall not issue/make any disparaging, slanderous and/or libelous remarks regarding/concerning VSP and its business to any VSP client, VSP patient and/or any third party for any reason whatsoever.

### Full Cooperation with Law Enforcement and Regulatory Authorities

In cases where sufficient evidence is gathered to indicate that fraudulent activity has in fact occurred, VSP's Corporate Legal Counsel will coordinate actions with law enforcement agencies as well as be

prepared to initiate civil litigation in furtherance of all anti-fraud objectives. VSP will cooperate fully with all law enforcement agencies in the subsequent prosecution of fraudulent activities.

### Reporting

The SIU will collect data and maintain documentation of investigations to provide support for Company actions. Cases under review or turned over to law enforcement for prosecution will be documented and reported to the Corporate Compliance Officer quarterly. The Corporate Compliance Officer will report the quarterly results to the Finance Committee of the Board. To meet standards of compliance, the SIU will report to states and requesting clients as required. The Company will also evaluate the effectiveness of its anti-fraud and abuse efforts on an annual basis.

### **Applicable Regulations and Laws**

VSP helps administer many Federal and State healthcare programs such as Medicare and Medicaid that apply the following laws and regulations:

#### **ANTI-KICKBACK STATUTE**

Prohibits anyone from knowingly and willfully soliciting or receiving anything of value in return for referring healthcare goods or services for which payment may be made in whole or in part under a federal health care program. The penalties are severe. If a person or entity is found guilty of violating the statute, a fine of up to \$25,000 or imprisonment of up to five years may be imposed.

Certain provider activities are "safe harbors" that are outlined in the law.

In addition to the Federal Anti-Kickback Statute, many states have adopted state anti-kickback statutes. Many of these statutes have the same elements and penalties as the Federal Anti-Kickback Statue.

#### FEDERAL PHYSICIAN SELF-REFERRAL

Prohibits a physician (or immediate family member) who has a financial relationship with an entity from making a referral to that entity for furnishing a designated health service (DHS) for which Medicare or Medicaid would otherwise pay. Congress provided for a number of exceptions to this prohibition and gave CMS the authority to create additional exceptions.

### FEDERAL FALSE CLAIM ACT

Federal False Claim Act prohibits any individual or business from submitting, or causing someone else to submit, to the government a false or fraudulent claim payment. These false claims acts apply to all types of goods, services and government contracting, and have been particularly effective in combating healthcare fraud. The fines for filing a false claim includes up to three times the government damage plus \$5,500 to \$11,000 per false claim.

In addition to the Federal False Claim Act, many states have adopted state false claim statutes. Many of these statutes have the same elements and penalties as the Federal False Claim Act.

# VSP ELECTRONIC FUNDS TRANSFER AND EXPLANATION OF PAYMENT POLICIES

### **EFT Requirement**

All VSP network doctors must be enrolled in Electronic Funds Transfer (EFT), also known as direct deposit. Doctors can enroll their practice online or call **800.615.1883**.

### **Electronic EOP Requirement**

Printed Explanation of Payment (EOP) documents will not be mailed. EOPs are accessible through **eyefinity.com**. Call **800.615.1883** for assistance accessing your online EOP.

### **VSP Savings Statement**

It is recommended that VSP doctors use the VSP Savings Statement with VSP patients. Studies show patients are more satisfied when they get a statement during an office visit.

**Note:** You may use your own version of a savings statement (i.e., OfficeMate's patient fee slip); provided it contains similar information to the VSP Savings Statement reinforcing the value the patient receives from their coverage.

An automated version of the VSP Savings Statement is available when doctors submit a patient's claim through the Eyefinity® eClaim system. The statement is automatically completed based on a patient's claim information entered into eClaim and is available through the Report Window on **eyefinity.com**.

To help offices use the automated VSP Savings Statement, we've also implemented several new requirements:

- A patient signature is no longer required on the statement.
- If you dispense contact lenses or glasses, the automated statement can be provided when a patient picks up materials.
- Doctors don't need to keep a copy of patients' completed statements.

If patients don't order materials, please give them VSP Savings Statements during the office visit.

Doctors can get blank copies of the statement in the "Tools and Forms" section or under "Working with VSP" on **VSPOnline** at **eyefinity.com**. Doctors may give a paper copy to patients if they choose.

You can show you gave a savings statement by choosing the right check box when submitting claims through Eyefinity's eClaim system.

At this time, patients in the following plans and programs shouldn't get savings statements:

- Medicaid and SCHIPS
- VSP Primary EyeCare PlanSM
- VSP Diabetic Eyecare ProgramSM
- VSP Diabetic Eyecare Plus ProgramSM
- VSP Laser VisionCareSM
- Vision Therapy
- Repair

# VSP Signature Plan® Lens Enhancements Chart



### Effective July 1, 2018

Use this chart to determine what to charge patients and reconcile your VSP® Vision Care Explanation of Payment.

### Copay

All lens enhancements are covered after a copay. Charge patient the listed copay or your usual and customary fee (U&C), whichever is lower.

### **Charge Back**

This is the amount charged to you for lab fees. You won't be charged for covered lens enhancements.

#### **Service Fee**

You'll receive the listed service fee. VSP will reimburse this fee for covered lens enhancements. For other enhancements, this will be included in the copay you collect from the patient.

# **VSP Signature Plan**

Charge patients the listed patient copay or your U&C fee, whichever is lower.

Asphe	erical and Spherical Lens Styles		Single Vision		Multifocal		
Code	Lens Enhancement Description	Charge Back	Service Fee	Patient Copay	Charge Back	Service Fee	Patient Copay
AA	Aspheric Plastic 1.50	\$10	\$13	\$23	\$14	\$14	\$28
AB	High-index Plastic 1.53-1.60/Trivex	\$29	\$22	\$51	\$33	\$22	\$55
AH	High-index Plastic 1.66/1.67	\$48	\$28	\$76	\$58	\$32	\$90
AJ	High-index Plastic 1.70 & Above	\$68	\$34	\$102			
AD	Polycarbonate	\$10	\$13	\$23	\$14	\$14	\$28
AE	(Lab Use Only)						
AF	High-index Glass 1.60-1.80 (Clear)	\$35	\$20	\$55	\$85	\$42	\$127

Digital	Digital Aspheric Lens Styles		Single Vision			Multifocal		
Code	Lens Enhancement Description	Charge Back	Service Fee	Patient Copay	Charge Back	Service Fee	Patient Copay	
BA	Digital Aspheric Lenses – Plastic	\$19	\$14	\$33	\$26	\$14	\$40	
BA + BB	Digital Aspheric Lenses – High-index Plastic 1.53-1.60/Trivex	\$16	\$11	\$33 + \$27	\$16	\$11	\$40 + \$27	
BA + BH	Digital Aspheric Lenses – High-index Plastic 1.66/1.67	\$37	\$19	\$33 + \$56	\$40	\$25	\$40 + \$65	
BA + BJ	Digital Aspheric Lenses - High-index Plastic 1.70 & Above	\$57	\$25	\$33 + \$82				
BD	Digital Aspheric Lenses – Polycarbonate	\$19	\$14	\$33	\$26	\$14	\$40	

Occup	pational Lens Styles		Single Vision	n		Multifocal	
Code	Lens Enhancement Description	Charge Back	Service Fee	Patient Copay	Charge Back	Service Fee	Patient Copay
CA	(Lab Use Only)						
CE	(Lab Use Only)						

Polariz	zed Lens Styles		Single Vision	n	Multifocal		
Code	Lens Enhancement Description	Charge Back	Service Fee	Patient Copay	Charge Back	Service Fee	Patient Copay
DA	Polarized Lenses – Plastic A	\$36	\$17	\$53	\$48	\$23	\$71
DA + DB	Polarized Lenses – High-index Plastic 1.53-1.60/Trivex	\$47	\$23	\$53 + \$70	\$59	\$29	\$71 + \$88
DA + DH	Polarized Lenses – High-index Plastic 1.66/1.67	\$55	\$27	\$53 + \$82			
DA + DD	Polarized Lenses – Polycarbonate	\$13	\$14	\$53 + \$27	\$13	\$14	\$71 + \$27
DE	Polarized/Laminated Lenses – Glass	\$49	\$23	\$72	\$63	\$30	\$93

Bifoca	l Lens Styles (Mark bifocal box.)		Single Vision	n	Multifocal		
Code	Lens Enhancement Description	Charge Back	Service Fee	Patient Copay	Charge Back	Service Fee	Patient Copay
IA	Near Variable Focus – Plastic				\$26	\$20	\$46
IA + IB	Near Variable Focus - High-index Plastic 1.53-1.60				\$11	\$10	\$46 + \$21
IA + II	Near Variable Focus - High-index Plastic 1.66/1.67				\$27	\$18	\$46 + \$45
IA + ID	Near Variable Focus – Polycarbonate				\$7	\$10	\$46 + \$17
GA	Blended Bifocal - Plastic				\$14	\$13	\$27

Plastic	c Dyes		Single Vision		Multifocal		
Code	Lens Enhancement Description	Charge Back	Service Fee	Patient Copay	Charge Back	Service Fee	Patient Copay
MM	(Lab Use Only)						
MN	Plastic Dyes - Solid Color (Except Pink I & II)	\$5	\$8	\$13	\$5	\$8	\$13
MP	Plastic Dyes – Gradient	\$7	\$8	\$15	\$7	\$8	\$15

## **VSP Signature Plan**

Charge patients the listed patient copay or your U&C fee, whichever is lower.

Glass	Tints and Color Coatings		Single Visio	n	Multifocal		
Code	Lens Enhancement Description	Charge Back	Service Fee	Patient Copay	Charge Back	Service Fee	Patient Copay
MQ	(Lab Use Only)						
MR	Glass Tints Solid (Except Pink I & II & Yellow)	\$16	\$14	\$30	\$24	\$17	\$41
MS	Glass Color Coatings – Solid	\$22	\$16	\$38	\$22	\$16	\$38
MT	Glass Color Coatings – Gradient	\$25	\$17	\$42	\$25	\$17	\$42

Photo	chromics		Single Vision	n	Multifocal		al	
Code	Lens Enhancement Description	Charge Back	Service Fee	Patient Copay	Charge Back	Service Fee	Patient Copay	
PM	Photochromics – Glass	\$15	\$14	\$29	\$23	\$14	\$37	
PP	Photochromics – Plastic	\$42	\$20	\$62	\$51	\$25	\$76	
^PP	Photochromics – Mid-index	\$42	\$20	\$62	\$51	\$25	\$76	

Other	Other Coatings		Single Vision			Multifocal		
Code	Lens Enhancement Description	Charge Back	Service Fee	Patient Copay	Charge Back	Service Fee	Patient Copay	
QM	Anti-reflective Coating A	\$21	\$16	\$37	\$21	\$16	\$37	
QN	Anti-reflective Coating B	\$34	\$17	\$51	\$34	\$17	\$51	
QT	Anti-reflective Coating C	\$41	\$20	\$61	\$41	\$20	\$61	
QV	Anti-reflective Coating D	\$52	\$23	\$75	\$52	\$23	\$75	
QP	Mirror – Solid & Single Gradient (Includes Base Color)	\$26	\$18	\$44	\$26	\$18	\$44	
QR	Ski Type (Includes Base Tint and Backside Color)	\$30	\$20	\$50	\$30	\$20	\$50	
QQ	Scratch-resistant Coating A – Factory Applied	\$7	\$8	\$15	\$7	\$8	\$15	
QS	Scratch-resistant Coating B – Other Approved Coatings	\$15	\$14	\$29	\$15	\$14	\$29	

Overs	ize		Single Vision	1	Multifocal		
Code	Lens Enhancement Description	Charge Back	Service Fee	Patient Copay	Charge Back	Service Fee	Patient Copay
RM	Frames Stamped 61mm Eye Size or Greater - Plastic	\$5	\$5	\$10	\$6	\$6	\$12
RN	Frames Stamped 61mm Eye Size or Greater - Glass	\$7	\$5	\$12	\$10	\$6	\$16

Miscellaneous		Single Vision			Multifocal		
Code	Lens Enhancement Description	Charge Back	Service Fee	Patient Copay	Charge Back	Service Fee	Patient Copay
SP	High-luster Edge Polish	\$6	\$8	\$14	\$6	\$8	\$14
SQ	Edge Coating	\$17	\$15	\$32	\$17	\$15	\$32
SR	Faceted Lenses (Includes Polishing)	\$41	\$20	\$61	\$41	\$20	\$61
SV	UV Protection	\$6	\$8	\$14	\$6	\$8	\$14
BV	UV Protection - Backside	\$7	\$3	\$10	\$7	\$3	\$10
TA	Technical Addon	\$8	\$2	\$10			
SH	(Lab Use Only)						
ST	(Lab Use Only)						
SW	(Lab Use Only)						

Doctor Supplied		Single Vision			Multifocal		
Code	Lens Enhancement Description	Charge Back	Service Fee	Patient Copay	Charge Back	Service Fee	Patient Copay
IM	Plastic Dyes - Solid Color (Pink I & II)	\$5			\$5		
IN	Plastic Dyes - Solid Color (Except Pink I & II)	\$5	\$8	\$13	\$5	\$8	\$13
IP	Plastic Dyes - Gradient	\$7	\$8	\$15	\$7	\$8	\$15
IV	UV Protection	\$6	\$8	\$14	\$6	\$8	\$14

## **VSP Signature Plan**

Charge patients the listed patient copay or your U&C fee, whichever is lower.

Progressive						
Code	Lens Enhancement Description	Charge Back	Service Fee ²	Patient Copay		
СМ	Custom Measurements (on Eligible Progressive N or O) Lenses	\$2	\$8	\$10		
NA	Progressive N - Plastic	\$95	\$65	\$160		
NA + NB	Progressive N - High-index Plastic 1.53-1.60/Trivex	\$25	\$17	\$160 + \$42		
NA + NH	Progressive N - High-index Plastic 1.66/1.67	\$48	\$24	\$160 + \$72		
NA + NJ	Progressive N - High-index Plastic 1.70 & Above	\$77	\$38	\$160 + \$115		
NA + ND	Progressive N - Polycarbonate	\$15	\$15	\$160 + \$30		
NA + NP	Progressive N – Polarized	\$51	\$25	\$160 + \$76		
OA	Progressive O – Plastic	\$75	\$45	\$120		
OA + OB	Progressive O - High-index Plastic 1.53-1.60/Trivex	\$25	\$17	\$120 + \$42		
OA + OH	Progressive O - High-index Plastic 1.66/1.67	\$48	\$24	\$120 + \$72		
OA + OJ	Progressive O - High-index Plastic 1.70 & Above	\$77	\$38	\$120 + \$115		
OA + OD	Progressive O - Polycarbonate	\$15	\$15	\$120 + \$30		
OA + OP	Progressive O – Polarized	\$51	\$25	\$120 + \$76		
FA	Progressive F – Plastic	\$54	\$36	\$90		
FA + FB	Progressive F - High-index Plastic 1.53-1.60/Trivex	\$25	\$17	\$90 + \$42		
FA + FH	Progressive F - High-index Plastic 1.66/1.67	\$48	\$24	\$90 + \$72		
FA + FJ	Progressive F - High-index Plastic 1.70 & Above	\$77	\$38	\$90 + \$115		
FA + FD	Progressive F – Polycarbonate	\$15	\$15	\$90 + \$30		
FA + FP	Progressive F – Polarized	\$51	\$25	\$90 + \$76		
FE	Progressive F – Glass/High-index Glass (Clear)	\$59	\$36	\$95		
JA	Progressive J – Plastic	\$46	\$34	\$80		
JA + JB	Progressive J - High-index Plastic 1.53-1.60/Trivex	\$25	\$17	\$80 + \$42		
JA + JH	Progressive J - High-index Plastic 1.66/1.67	\$48	\$24	\$80 + \$72		
JA + JJ	Progressive J - High-index Plastic 1.70 & Above	\$77	\$38	\$80 + \$115		
JA + JD	Progressive J - Polycarbonate	\$15	\$15	\$80 + \$30		
JA + JP	Progressive J – Polarized	\$51	\$25	\$80 + \$76		
JE	Progressive J – Glass/High-index Glass (Clear)	\$56	\$34	\$90		
KA	Progressive K - Plastic	\$30	\$20	\$50		
KA + KB	Progressive K – High-index Plastic 1.53-1.60/Trivex	\$25	\$17	\$50 + \$42		
KA + KH	Progressive K - High-index Plastic 1.66/1.67	\$48	\$24	\$50 + \$72		
KA + KJ	Progressive K - High-index Plastic 1.70 & Above	\$77	\$38	\$50 + \$115		
KA + KD	Progressive K - Polycarbonate	\$15	\$15	\$50 + \$30		
KA + KP	Progressive K – Polarized	\$51	\$25	\$50 + \$76		
KE	Progressive K - Glass/High-index Glass (Clear)	\$50	\$20	\$70		

⁺This lens enhancement code is always charged in conjunction with its base lens enhancement code [shaded], e.g., KD is charged with KA.

Please note: For children or handicapped patients, there is no Service Fee for covered polycarbonate lenses when dispensed.

Progressive Categories ³ as of 7/1/2018						
	N	Autograph III*, Hoyalux iD LifeStyle/2*, UNITY® Via Elite*, Varilux Physio Enhanced Fit/W3+ Fit*, Varilux X Fit Technology*, ZEISS DriveSafe Individual*, ZEISS Individual 2*				
Custom	0	Autograph II+*, Kodak Unique, Shamir Intouch, synchrony Performance HDV, UNITY Via Plus/Mobile/Wrap*, Varilux Comfort W2+ Fit*, Varilux Physio Enhanced/W3+*, Varilux X Design Technology*, ZEISS Precision				
Duaminum	F	KODAK Digital Precise, Shamir Spectrum+, synchrony Performance HD, UNITY Via, Varilux Comfort 2 DRx/Enhanced/W2+, Varilux Physio/DRx, ZEISS GT2, ZEISS Choice				
Premium	J	Ethos Plus, Hoyalux GP Wide, Ideal Advanced, Kodak Precise/PB/Short, Shamir Element, synchrony Easy Adapt, Varilux Comfort 2, Varilux Ellipse				
Standard	K	Accolade, Adaptar, Amplitude/Mini/BKS, Ethos, Image, Kodak Concise, Natural/Digital, Navigator, Ovation, SmallFit, synchrony Easy View/HD, VIP				

^{3.} If a lens is not shown, please refer to the Product Index in the Manuals on VSPOnline at eyefinity.com.

^{2.} The Service Fee for progressives is paid in addition to your VSP Signature Plan bifocal dispensing fee.

^{*}This progressive lens is customizable for the most precise prescription. You'll receive the additional CM service fee when the frame wrap, pantoscopic tilt, and vertex distance measurements are submitted with your lab order via **eClaim** at **eyefinity.com**. All three measurements are required. Refer to the **Product Index** in your **VSPManual** for additional eligible lenses.

